

KENTUCKY: BY THE NUMBERS

~ Tobacco Change Update ~

Knott County





University of Kentucky, College of Agriculture

October, 2000

Kentucky is the most tobacco-dependent state in the United States. Of the 20 most tobacco-dependent counties in the nation, 17 are located in our state, most of which are located in areas with limited opportunities for off-farm employment. In light of recent changes in this sector, this update provides data comparing tobacco farms and production from the 1992 and most recent 1997 Agricultural Censuses. For more information, see "Overview of Kentucky's Tobacco Economy" by Will Snell and Stephan Goetz at http://www.ca.uky.edu/agc/pubs/aec/aec83/aec83.htm

Tobacco Farms	County	State
Number of Tobacco Farms (1997)	0	44,967
Number of Tobacco Farms (1992)	1	59373
Percent Change in Number of Tobacco Farms (1992-1997)	-100.0%	-24.3
Tobacco Farms as a Percent of all Farms (1997)	0.0%	54.7%
Tobacco Farms as a Percent of all Farms (1992)	3.4%	65.8%
Tobacco Production		
Number of Acres in Tobacco Farms (1997)	0	255,053
Number of Acres in Tobacco Farms (1992)	data n/a	268,140
Percent Change in the Number of Acres in Tobacco Farms (1992-1997)	data n/a	-4.9
Pounds of Tobacco Produced (1992)	0	505,257,589
Pounds of Tobacco Produced (1997)	data n/a	542,000,404
Percent Change in the Pounds of Tobacco Produced (1992-1997)	data n/a	-6.8%

These data are from the 1992 and 1997 Agriculture Censuses. More data are available from the National Agricultural Statistics Service website at

http://www.nass.usda.gov/census

Data can also be obtained from the Government Information Sharing Project website at http://govinfo.kerr.orst.edu/

For additional data on tobacco in Kentucky see also the Tobacco Economics Online website:

http://www.uky.edu/Agriculture/TobaccoEcon/

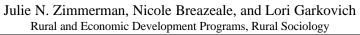
SEED (Social and Economic Education for Development) is a program of the Kentucky Cooperative Extension Service at the University of Kentucky. Faculty draw on the resources of the Social and Natural Resources Information Laboratory and professional contacts at the University of Kentucky, other agencies, and community programs throughout the country. For more information contact your local Cooperative Extension office or Dr. Richard C. Maurer, SEED, 500 Garrigus Building, University of Kentucky, Lexington, KY 40546 or call (606) 257-7582.



KENTUCKY: BY THE NUMBERS

~ Tobacco Change Update ~

Knox County





University of Kentucky, College of Agriculture

October, 2000

Kentucky is the most tobacco-dependent state in the United States. Of the 20 most tobacco-dependent counties in the nation, 17 are located in our state, most of which are located in areas with limited opportunities for off-farm employment. In light of recent changes in this sector, this update provides data comparing tobacco farms and production from the 1992 and most recent 1997 Agricultural Censuses. For more information, see "Overview of Kentucky's Tobacco Economy" by Will Snell and Stephan Goetz at http://www.ca.uky.edu/agc/pubs/aec/aec83/aec83.htm

Tobacco Farms	County	State
Number of Tobacco Farms (1997)	139	44,967
Number of Tobacco Farms (1992)	216	59373
Percent Change in Number of Tobacco Farms (1992-1997)	-35.6%	-24.3
Tobacco Farms as a Percent of all Farms (1997)	43.2%	54.7%
Tobacco Farms as a Percent of all Farms (1992)	57.4%	65.8%
Tobacco Production		
Number of Acres in Tobacco Farms (1997)	499	255,053
Number of Acres in Tobacco Farms (1992)	576	268,140
Percent Change in the Number of Acres in Tobacco Farms (1992-1997)	-13.4%	-4.9
Pounds of Tobacco Produced (1992)	865,917	505,257,589
Pounds of Tobacco Produced (1997)	921,798	542,000,404
Percent Change in the Pounds of Tobacco Produced (1992-1997)	-6.1%	-6.8%

These data are from the 1992 and 1997 Agriculture Censuses. More data are available from the National Agricultural Statistics Service website at

http://www.nass.usda.gov/census

Data can also be obtained from the Government Information Sharing Project website at http://govinfo.kerr.orst.edu/

For additional data on tobacco in Kentucky see also the Tobacco Economics Online website:

http://www.uky.edu/Agriculture/TobaccoEcon/

SEED (Social and Economic Education for Development) is a program of the Kentucky Cooperative Extension Service at the University of Kentucky. Faculty draw on the resources of the Social and Natural Resources Information Laboratory and professional contacts at the University of Kentucky, other agencies, and community programs throughout the country. For more information contact your local Cooperative Extension office or Dr. Richard C. Maurer, SEED, 500 Garrigus Building, University of Kentucky, Lexington, KY 40546 or call (606) 257-7582.



KENTUCKY: BY THE NUMBERS

~ Tobacco Change Update ~

Larue County





University of Kentucky, College of Agriculture

October, 2000

Kentucky is the most tobacco-dependent state in the United States. Of the 20 most tobacco-dependent counties in the nation, 17 are located in our state, most of which are located in areas with limited opportunities for off-farm employment. In light of recent changes in this sector, this update provides data comparing tobacco farms and production from the 1992 and most recent 1997 Agricultural Censuses. For more information, see "Overview of Kentucky's Tobacco Economy" by Will Snell and Stephan Goetz at http://www.ca.uky.edu/agc/pubs/aec/aec83/aec83.htm

Tobacco Farms	County	State
Number of Tobacco Farms (1997)	421	44,967
Number of Tobacco Farms (1992)	602	59373
Percent Change in Number of Tobacco Farms (1992-1997)	-30.1%	-24.3
Tobacco Farms as a Percent of all Farms (1997)	52.2%	54.7%
Tobacco Farms as a Percent of all Farms (1992)	66.4%	65.8%
Tobacco Production		
Number of Acres in Tobacco Farms (1997)	1,617	255,053
Number of Acres in Tobacco Farms (1992)	1,928	268,140
Percent Change in the Number of Acres in Tobacco Farms (1992-1997)	-16.1%	-4.9
Pounds of Tobacco Produced (1992)	3,438,113	505,257,589
Pounds of Tobacco Produced (1997)	3,576,687	542,000,404
Percent Change in the Pounds of Tobacco Produced (1992-1997)	-3.9%	-6.8%

These data are from the 1992 and 1997 Agriculture Censuses. More data are available from the National Agricultural Statistics Service website at

http://www.nass.usda.gov/census

Data can also be obtained from the Government Information Sharing Project website at http://govinfo.kerr.orst.edu/

For additional data on tobacco in Kentucky see also the Tobacco Economics Online website:

http://www.uky.edu/Agriculture/TobaccoEcon/

SEED (Social and Economic Education for Development) is a program of the Kentucky Cooperative Extension Service at the University of Kentucky. Faculty draw on the resources of the Social and Natural Resources Information Laboratory and professional contacts at the University of Kentucky, other agencies, and community programs throughout the country. For more information contact your local Cooperative Extension office or Dr. Richard C. Maurer, SEED, 500 Garrigus Building, University of Kentucky, Lexington, KY 40546 or call (606) 257-7582.



KENTUCKY: BY THE NUMBERS

~ Tobacco Change Update ~

Laurel County





University of Kentucky, College of Agriculture

October, 2000

Kentucky is the most tobacco-dependent state in the United States. Of the 20 most tobacco-dependent counties in the nation, 17 are located in our state, most of which are located in areas with limited opportunities for off-farm employment. In light of recent changes in this sector, this update provides data comparing tobacco farms and production from the 1992 and most recent 1997 Agricultural Censuses. For more information, see "Overview of Kentucky's Tobacco Economy" by Will Snell and Stephan Goetz at http://www.ca.uky.edu/agc/pubs/aec/aec83/aec83.htm

Tobacco Farms	County	State
Number of Tobacco Farms (1997)	702	44,967
Number of Tobacco Farms (1992)	951	59373
Percent Change in Number of Tobacco Farms (1992-1997)	-26.2%	-24.3
Tobacco Farms as a Percent of all Farms (1997)	64.8%	54.7%
Tobacco Farms as a Percent of all Farms (1992)	76.0%	65.8%
Tobacco Production		
Number of Acres in Tobacco Farms (1997)	2,332	255,053
Number of Acres in Tobacco Farms (1992)	2,764	268,140
Percent Change in the Number of Acres in Tobacco Farms (1992-1997)	-15.6%	-4.9
Pounds of Tobacco Produced (1992)	4,222,161	505,257,589
Pounds of Tobacco Produced (1997)	4,835,172	542,000,404
Percent Change in the Pounds of Tobacco Produced (1992-1997)	-12.7%	-6.8%

These data are from the 1992 and 1997 Agriculture Censuses. More data are available from the National Agricultural Statistics Service website at

http://www.nass.usda.gov/census

Data can also be obtained from the Government Information Sharing Project website at http://govinfo.kerr.orst.edu/

For additional data on tobacco in Kentucky see also the Tobacco Economics Online website:

http://www.uky.edu/Agriculture/TobaccoEcon/

SEED (Social and Economic Education for Development) is a program of the Kentucky Cooperative Extension Service at the University of Kentucky. Faculty draw on the resources of the Social and Natural Resources Information Laboratory and professional contacts at the University of Kentucky, other agencies, and community programs throughout the country. For more information contact your local Cooperative Extension office or Dr. Richard C. Maurer, SEED, 500 Garrigus Building, University of Kentucky, Lexington, KY 40546 or call (606) 257-7582.



KENTUCKY: BY THE NUMBERS

~ Tobacco Change Update ~

Lawrence County





University of Kentucky, College of Agriculture

October, 2000

Kentucky is the most tobacco-dependent state in the United States. Of the 20 most tobacco-dependent counties in the nation, 17 are located in our state, most of which are located in areas with limited opportunities for off-farm employment. In light of recent changes in this sector, this update provides data comparing tobacco farms and production from the 1992 and most recent 1997 Agricultural Censuses. For more information, see "Overview of Kentucky's Tobacco Economy" by Will Snell and Stephan Goetz at http://www.ca.uky.edu/agc/pubs/aec/aec83/aec83.htm

Tobacco Farms	County	State
Number of Tobacco Farms (1997)	158	44,967
Number of Tobacco Farms (1992)	219	59373
Percent Change in Number of Tobacco Farms (1992-1997)	-27.9%	-24.3
Tobacco Farms as a Percent of all Farms (1997)	53.2%	54.7%
Tobacco Farms as a Percent of all Farms (1992)	64.0%	65.8%
Tobacco Production		
Number of Acres in Tobacco Farms (1997)	488	255,053
Number of Acres in Tobacco Farms (1992)	584	268,140
Percent Change in the Number of Acres in Tobacco Farms (1992-1997)	-16.4%	-4.9
Pounds of Tobacco Produced (1992)	764,668	505,257,589
Pounds of Tobacco Produced (1997)	962,231	542,000,404
Percent Change in the Pounds of Tobacco Produced (1992-1997)	-20.5%	-6.8%

These data are from the 1992 and 1997 Agriculture Censuses. More data are available from the National Agricultural Statistics Service website at

http://www.nass.usda.gov/census

Data can also be obtained from the Government Information Sharing Project website at http://govinfo.kerr.orst.edu/

For additional data on tobacco in Kentucky see also the Tobacco Economics Online website:

http://www.uky.edu/Agriculture/TobaccoEcon/

SEED (Social and Economic Education for Development) is a program of the Kentucky Cooperative Extension Service at the University of Kentucky. Faculty draw on the resources of the Social and Natural Resources Information Laboratory and professional contacts at the University of Kentucky, other agencies, and community programs throughout the country. For more information contact your local Cooperative Extension office or Dr. Richard C. Maurer, SEED, 500 Garrigus Building, University of Kentucky, Lexington, KY 40546 or call (606) 257-7582.



KENTUCKY: BY THE NUMBERS

~ Tobacco Change Update ~

Lee County

Julie N. Zimmerman, Nicole Breazeale, and Lori Garkovich Rural and Economic Development Programs, Rural Sociology



University of Kentucky, College of Agriculture

October, 2000

Kentucky is the most tobacco-dependent state in the United States. Of the 20 most tobacco-dependent counties in the nation, 17 are located in our state, most of which are located in areas with limited opportunities for off-farm employment. In light of recent changes in this sector, this update provides data comparing tobacco farms and production from the 1992 and most recent 1997 Agricultural Censuses. For more information, see "Overview of Kentucky's Tobacco Economy" by Will Snell and Stephan Goetz at http://www.ca.uky.edu/agc/pubs/aec/aec83/aec83.htm

Tobacco Farms	County	State
Number of Tobacco Farms (1997)	105	44,967
Number of Tobacco Farms (1992)	128	59373
Percent Change in Number of Tobacco Farms (1992-1997)	-18.0%	-24.3
Tobacco Farms as a Percent of all Farms (1997)	65.2%	54.7%
Tobacco Farms as a Percent of all Farms (1992)	67.7%	65.8%
Tobacco Production		
Number of Acres in Tobacco Farms (1997)	394	255,053
Number of Acres in Tobacco Farms (1992)	388	268,140
Percent Change in the Number of Acres in Tobacco Farms (1992-1997)	1.5%	-4.9
Pounds of Tobacco Produced (1992)	545,300	505,257,589
Pounds of Tobacco Produced (1997)	582,315	542,000,404
Percent Change in the Pounds of Tobacco Produced (1992-1997)	-6.4%	-6.8%

These data are from the 1992 and 1997 Agriculture Censuses. More data are available from the National Agricultural Statistics Service website at

http://www.nass.usda.gov/census

Data can also be obtained from the Government Information Sharing Project website at http://govinfo.kerr.orst.edu/

For additional data on tobacco in Kentucky see also the Tobacco Economics Online website:

http://www.uky.edu/Agriculture/TobaccoEcon/


SEED (Social and Economic Education for Development) is a program of the Kentucky Cooperative Extension Service at the University of Kentucky. Faculty draw on the resources of the Social and Natural Resources Information Laboratory and professional contacts at the University of Kentucky, other agencies, and community programs throughout the country. For more information contact your local Cooperative Extension office or Dr. Richard C. Maurer, SEED, 500 Garrigus Building, University of Kentucky, Lexington, KY 40546 or call (606) 257-7582.



KENTUCKY: BY THE NUMBERS

~ Tobacco Change Update ~

Leslie County





University of Kentucky, College of Agriculture

October, 2000

Kentucky is the most tobacco-dependent state in the United States. Of the 20 most tobacco-dependent counties in the nation, 17 are located in our state, most of which are located in areas with limited opportunities for off-farm employment. In light of recent changes in this sector, this update provides data comparing tobacco farms and production from the 1992 and most recent 1997 Agricultural Censuses. For more information, see "Overview of Kentucky's Tobacco Economy" by Will Snell and Stephan Goetz at http://www.ca.uky.edu/agc/pubs/aec/aec83/aec83.htm

Tobacco Farms	County	State
Number of Tobacco Farms (1997)	10	44,967
Number of Tobacco Farms (1992)	12	59373
Percent Change in Number of Tobacco Farms (1992-1997)	-16.7%	-24.3
Tobacco Farms as a Percent of all Farms (1997)	58.8%	54.7%
Tobacco Farms as a Percent of all Farms (1992)	60.0%	65.8%
Tobacco Production		
Number of Acres in Tobacco Farms (1997)	28	255,053
Number of Acres in Tobacco Farms (1992)	25	268,140
Percent Change in the Number of Acres in Tobacco Farms (1992-1997)	12.0%	-4.9
Pounds of Tobacco Produced (1992)	52,441	505,257,589
Pounds of Tobacco Produced (1997)	30,903	542,000,404
Percent Change in the Pounds of Tobacco Produced (1992-1997)	69.7%	-6.8%

These data are from the 1992 and 1997 Agriculture Censuses. More data are available from the National Agricultural Statistics Service website at

http://www.nass.usda.gov/census

Data can also be obtained from the Government Information Sharing Project website at http://govinfo.kerr.orst.edu/

For additional data on tobacco in Kentucky see also the Tobacco Economics Online website:

http://www.uky.edu/Agriculture/TobaccoEcon/

SEED (Social and Economic Education for Development) is a program of the Kentucky Cooperative Extension Service at the University of Kentucky. Faculty draw on the resources of the Social and Natural Resources Information Laboratory and professional contacts at the University of Kentucky, other agencies, and community programs throughout the country. For more information contact your local Cooperative Extension office or Dr. Richard C. Maurer, SEED, 500 Garrigus Building, University of Kentucky, Lexington, KY 40546 or call (606) 257-7582.



University of Kentucky, College of Agriculture

KENTUCKY: BY THE NUMBERS

~ Tobacco Change Update ~

Letcher County





Kentucky is the most tobacco-dependent state in the United States. Of the 20 most tobacco-dependent counties in the nation, 17 are located in our state, most of which are located in areas with limited opportunities for off-farm employment. In light of recent changes in this sector, this update provides data comparing tobacco farms and production from the 1992 and most recent 1997 Agricultural Censuses. For more information, see "Overview of Kentucky's Tobacco Economy" by Will Snell and Stephan Goetz at http://www.ca.uky.edu/agc/pubs/aec/aec83/aec83.htm

Tobacco Farms	County	State
Number of Tobacco Farms (1997)	1	44,967
Number of Tobacco Farms (1992)	1	59373
Percent Change in Number of Tobacco Farms (1992-1997)	0.0%	-24.3
Tobacco Farms as a Percent of all Farms (1997)	3.2%	54.7%
Tobacco Farms as a Percent of all Farms (1992)	3.3%	65.8%
Tobacco Production		
Number of Acres in Tobacco Farms (1997)	data n/a	255,053
Number of Acres in Tobacco Farms (1992)	data n/a	268,140
Percent Change in the Number of Acres in Tobacco Farms (1992-1997)	data n/a	-4.9
Pounds of Tobacco Produced (1992)	data n/a	505,257,589
Pounds of Tobacco Produced (1997)	data n/a	542,000,404
Percent Change in the Pounds of Tobacco Produced (1992-1997)	data n/a	-6.8%

These data are from the 1992 and 1997 Agriculture Censuses. More data are available from the National Agricultural Statistics Service website at

http://www.nass.usda.gov/census

Data can also be obtained from the Government Information Sharing Project website at http://govinfo.kerr.orst.edu/

For additional data on tobacco in Kentucky see also the Tobacco Economics Online website:

http://www.uky.edu/Agriculture/TobaccoEcon/

SEED (Social and Economic Education for Development) is a program of the Kentucky Cooperative Extension Service at the University of Kentucky. Faculty draw on the resources of the Social and Natural Resources Information Laboratory and professional contacts at the University of Kentucky, other agencies, and community programs throughout the country. For more information contact your local Cooperative Extension office or Dr. Richard C. Maurer, SEED, 500 Garrigus Building, University of Kentucky, Lexington, KY 40546 or call (606) 257-7582.



KENTUCKY: BY THE NUMBERS

~ Tobacco Change Update ~

Lewis County





University of Kentucky, College of Agriculture

October, 2000

Kentucky is the most tobacco-dependent state in the United States. Of the 20 most tobacco-dependent counties in the nation, 17 are located in our state, most of which are located in areas with limited opportunities for off-farm employment. In light of recent changes in this sector, this update provides data comparing tobacco farms and production from the 1992 and most recent 1997 Agricultural Censuses. For more information, see "Overview of Kentucky's Tobacco Economy" by Will Snell and Stephan Goetz at http://www.ca.uky.edu/agc/pubs/aec/aec83/aec83.htm

Tobacco Farms	County	State
Number of Tobacco Farms (1997)	621	44,967
Number of Tobacco Farms (1992)	793	59373
Percent Change in Number of Tobacco Farms (1992-1997)	-21.7%	-24.3
Tobacco Farms as a Percent of all Farms (1997)	80.2%	54.7%
Tobacco Farms as a Percent of all Farms (1992)	87.2%	65.8%
Tobacco Production		
Number of Acres in Tobacco Farms (1997)	3,188	255,053
Number of Acres in Tobacco Farms (1992)	3,188	268,140
Percent Change in the Number of Acres in Tobacco Farms (1992-1997)	0.0%	-4.9
Pounds of Tobacco Produced (1992)	5,874,896	505,257,589
Pounds of Tobacco Produced (1997)	5,983,576	542,000,404
Percent Change in the Pounds of Tobacco Produced (1992-1997)	-1.8%	-6.8%

These data are from the 1992 and 1997 Agriculture Censuses. More data are available from the National Agricultural Statistics Service website at

http://www.nass.usda.gov/census

Data can also be obtained from the Government Information Sharing Project website at http://govinfo.kerr.orst.edu/

For additional data on tobacco in Kentucky see also the Tobacco Economics Online website:

http://www.uky.edu/Agriculture/TobaccoEcon/

SEED (Social and Economic Education for Development) is a program of the Kentucky Cooperative Extension Service at the University of Kentucky. Faculty draw on the resources of the Social and Natural Resources Information Laboratory and professional contacts at the University of Kentucky, other agencies, and community programs throughout the country. For more information contact your local Cooperative Extension office or Dr. Richard C. Maurer, SEED, 500 Garrigus Building, University of Kentucky, Lexington, KY 40546 or call (606) 257-7582.



KENTUCKY: BY THE NUMBERS

~ Tobacco Change Update ~

Lincoln County





October, 2000

University of Kentucky, College of Agriculture

Kentucky is the most tobacco-dependent state in the United States. Of the 20 most tobacco-dependent counties in the nation, 17 are located in our state, most of which are located in areas with limited opportunities for off-farm employment. In light of recent changes in this sector, this update provides data comparing tobacco farms and production from the 1992 and most recent 1997 Agricultural Censuses. For more information, see "Overview of Kentucky's Tobacco Economy" by Will Snell and Stephan Goetz at http://www.ca.uky.edu/agc/pubs/aec/aec83/aec83.htm

Tobacco Farms	County	State
Number of Tobacco Farms (1997)	843	44,967
Number of Tobacco Farms (1992)	1,089	59373
Percent Change in Number of Tobacco Farms (1992-1997)	-22.6%	-24.3
Tobacco Farms as a Percent of all Farms (1997)	67.0%	54.7%
Tobacco Farms as a Percent of all Farms (1992)	75.4%	65.8%
Tobacco Production		
Number of Acres in Tobacco Farms (1997)	4,007	255,053
Number of Acres in Tobacco Farms (1992)	4,200	268,140
Percent Change in the Number of Acres in Tobacco Farms (1992-1997)	-4.6%	-4.9
Pounds of Tobacco Produced (1992)	8,175,005	505,257,589
Pounds of Tobacco Produced (1997)	8,420,773	542,000,404
Percent Change in the Pounds of Tobacco Produced (1992-1997)	-2.9%	-6.8%

These data are from the 1992 and 1997 Agriculture Censuses. More data are available from the National Agricultural Statistics Service website at

http://www.nass.usda.gov/census

Data can also be obtained from the Government Information Sharing Project website at http://govinfo.kerr.orst.edu/

For additional data on tobacco in Kentucky see also the Tobacco Economics Online website:

http://www.uky.edu/Agriculture/TobaccoEcon/


SEED (Social and Economic Education for Development) is a program of the Kentucky Cooperative Extension Service at the University of Kentucky. Faculty draw on the resources of the Social and Natural Resources Information Laboratory and professional contacts at the University of Kentucky, other agencies, and community programs throughout the country. For more information contact your local Cooperative Extension office or Dr. Richard C. Maurer, SEED, 500 Garrigus Building, University of Kentucky, Lexington, KY 40546 or call (606) 257-7582.



KENTUCKY: BY THE NUMBERS

~ Tobacco Change Update ~

Livingston County





University of Kentucky, College of Agriculture

October, 2000

Kentucky is the most tobacco-dependent state in the United States. Of the 20 most tobacco-dependent counties in the nation, 17 are located in our state, most of which are located in areas with limited opportunities for off-farm employment. In light of recent changes in this sector, this update provides data comparing tobacco farms and production from the 1992 and most recent 1997 Agricultural Censuses. For more information, see "Overview of Kentucky's Tobacco Economy" by Will Snell and Stephan Goetz at http://www.ca.uky.edu/agc/pubs/aec/aec83/aec83.htm

Tobacco Farms	County	State
Number of Tobacco Farms (1997)	1	44,967
Number of Tobacco Farms (1992)	4	59373
Percent Change in Number of Tobacco Farms (1992-1997)	-75.0%	-24.3
Tobacco Farms as a Percent of all Farms (1997)	0.2%	54.7%
Tobacco Farms as a Percent of all Farms (1992)	1.1%	65.8%
Tobacco Production		
Number of Acres in Tobacco Farms (1997)	data n/a	255,053
Number of Acres in Tobacco Farms (1992)	9	268,140
Percent Change in the Number of Acres in Tobacco Farms (1992-1997)	data n/a	-4.9
Pounds of Tobacco Produced (1992)	data n/a	505,257,589
Pounds of Tobacco Produced (1997)	14,000	542,000,404
Percent Change in the Pounds of Tobacco Produced (1992-1997)	data n/a	-6.8%

These data are from the 1992 and 1997 Agriculture Censuses. More data are available from the National Agricultural Statistics Service website at

http://www.nass.usda.gov/census

Data can also be obtained from the Government Information Sharing Project website at http://govinfo.kerr.orst.edu/

For additional data on tobacco in Kentucky see also the Tobacco Economics Online website:

http://www.uky.edu/Agriculture/TobaccoEcon/

SEED (Social and Economic Education for Development) is a program of the Kentucky Cooperative Extension Service at the University of Kentucky. Faculty draw on the resources of the Social and Natural Resources Information Laboratory and professional contacts at the University of Kentucky, other agencies, and community programs throughout the country. For more information contact your local Cooperative Extension office or Dr. Richard C. Maurer, SEED, 500 Garrigus Building, University of Kentucky, Lexington, KY 40546 or call (606) 257-7582.



KENTUCKY: BY THE NUMBERS

~ Tobacco Change Update ~

Logan County





University of Kentucky, College of Agriculture

October, 2000

Kentucky is the most tobacco-dependent state in the United States. Of the 20 most tobacco-dependent counties in the nation, 17 are located in our state, most of which are located in areas with limited opportunities for off-farm employment. In light of recent changes in this sector, this update provides data comparing tobacco farms and production from the 1992 and most recent 1997 Agricultural Censuses. For more information, see "Overview of Kentucky's Tobacco Economy" by Will Snell and Stephan Goetz at http://www.ca.uky.edu/agc/pubs/aec/aec83/aec83.htm

Tobacco Farms	County	State
Number of Tobacco Farms (1997)	447	44,967
Number of Tobacco Farms (1992)	642	59373
Percent Change in Number of Tobacco Farms (1992-1997)	-30.4%	-24.3
Tobacco Farms as a Percent of all Farms (1997)	37.2%	54.7%
Tobacco Farms as a Percent of all Farms (1992)	52.2%	65.8%
Tobacco Production		
Number of Acres in Tobacco Farms (1997)	3,100	255,053
Number of Acres in Tobacco Farms (1992)	3,413	268,140
Percent Change in the Number of Acres in Tobacco Farms (1992-1997)	-9.2%	-4.9
Pounds of Tobacco Produced (1992)	6,615,533	505,257,589
Pounds of Tobacco Produced (1997)	7,162,501	542,000,404
Percent Change in the Pounds of Tobacco Produced (1992-1997)	-7.6%	-6.8%

These data are from the 1992 and 1997 Agriculture Censuses. More data are available from the National Agricultural Statistics Service website at

http://www.nass.usda.gov/census

Data can also be obtained from the Government Information Sharing Project website at http://govinfo.kerr.orst.edu/

For additional data on tobacco in Kentucky see also the Tobacco Economics Online website:

http://www.uky.edu/Agriculture/TobaccoEcon/

SEED (Social and Economic Education for Development) is a program of the Kentucky Cooperative Extension Service at the University of Kentucky. Faculty draw on the resources of the Social and Natural Resources Information Laboratory and professional contacts at the University of Kentucky, other agencies, and community programs throughout the country. For more information contact your local Cooperative Extension office or Dr. Richard C. Maurer, SEED, 500 Garrigus Building, University of Kentucky, Lexington, KY 40546 or call (606) 257-7582.



KENTUCKY: BY THE NUMBERS

~ Tobacco Change Update ~

Lyon County





University of Kentucky, College of Agriculture

October, 2000

Kentucky is the most tobacco-dependent state in the United States. Of the 20 most tobacco-dependent counties in the nation, 17 are located in our state, most of which are located in areas with limited opportunities for off-farm employment. In light of recent changes in this sector, this update provides data comparing tobacco farms and production from the 1992 and most recent 1997 Agricultural Censuses. For more information, see "Overview of Kentucky's Tobacco Economy" by Will Snell and Stephan Goetz at http://www.ca.uky.edu/agc/pubs/aec/aec83/aec83.htm

Tobacco Farms	County	State
Number of Tobacco Farms (1997)	68	44,967
Number of Tobacco Farms (1992)	115	59373
Percent Change in Number of Tobacco Farms (1992-1997)	-40.9%	-24.3
Tobacco Farms as a Percent of all Farms (1997)	27.3%	54.7%
Tobacco Farms as a Percent of all Farms (1992)	47.1%	65.8%
Tobacco Production		
Number of Acres in Tobacco Farms (1997)	454	255,053
Number of Acres in Tobacco Farms (1992)	580	268,140
Percent Change in the Number of Acres in Tobacco Farms (1992-1997)	-21.7%	-4.9
Pounds of Tobacco Produced (1992)	966,896	505,257,589
Pounds of Tobacco Produced (1997)	1,242,859	542,000,404
Percent Change in the Pounds of Tobacco Produced (1992-1997)	-22.2%	-6.8%

These data are from the 1992 and 1997 Agriculture Censuses. More data are available from the National Agricultural Statistics Service website at

http://www.nass.usda.gov/census

Data can also be obtained from the Government Information Sharing Project website at http://govinfo.kerr.orst.edu/

For additional data on tobacco in Kentucky see also the Tobacco Economics Online website:

http://www.uky.edu/Agriculture/TobaccoEcon/


SEED (Social and Economic Education for Development) is a program of the Kentucky Cooperative Extension Service at the University of Kentucky. Faculty draw on the resources of the Social and Natural Resources Information Laboratory and professional contacts at the University of Kentucky, other agencies, and community programs throughout the country. For more information contact your local Cooperative Extension office or Dr. Richard C. Maurer, SEED, 500 Garrigus Building, University of Kentucky, Lexington, KY 40546 or call (606) 257-7582.



KENTUCKY: BY THE NUMBERS

~ Tobacco Change Update ~

McCracken County





University of Kentucky, College of Agriculture

October, 2000

Kentucky is the most tobacco-dependent state in the United States. Of the 20 most tobacco-dependent counties in the nation, 17 are located in our state, most of which are located in areas with limited opportunities for off-farm employment. In light of recent changes in this sector, this update provides data comparing tobacco farms and production from the 1992 and most recent 1997 Agricultural Censuses. For more information, see "Overview of Kentucky's Tobacco Economy" by Will Snell and Stephan Goetz at http://www.ca.uky.edu/agc/pubs/aec/aec83/aec83.htm

Tobacco Farms	County	State
Number of Tobacco Farms (1997)	103	44,967
Number of Tobacco Farms (1992)	149	59373
Percent Change in Number of Tobacco Farms (1992-1997)	-30.9%	-24.3
Tobacco Farms as a Percent of all Farms (1997)	22.5%	54.7%
Tobacco Farms as a Percent of all Farms (1992)	36.9%	65.8%
Tobacco Production		
Number of Acres in Tobacco Farms (1997)	497	255,053
Number of Acres in Tobacco Farms (1992)	589	268,140
Percent Change in the Number of Acres in Tobacco Farms (1992-1997)	-15.6%	-4.9
Pounds of Tobacco Produced (1992)	950,673	505,257,589
Pounds of Tobacco Produced (1997)	1,206,937	542,000,404
Percent Change in the Pounds of Tobacco Produced (1992-1997)	-21.2%	-6.8%

These data are from the 1992 and 1997 Agriculture Censuses. More data are available from the National Agricultural Statistics Service website at

http://www.nass.usda.gov/census

Data can also be obtained from the Government Information Sharing Project website at http://govinfo.kerr.orst.edu/

For additional data on tobacco in Kentucky see also the Tobacco Economics Online website:

http://www.uky.edu/Agriculture/TobaccoEcon/

SEED (Social and Economic Education for Development) is a program of the Kentucky Cooperative Extension Service at the University of Kentucky. Faculty draw on the resources of the Social and Natural Resources Information Laboratory and professional contacts at the University of Kentucky, other agencies, and community programs throughout the country. For more information contact your local Cooperative Extension office or Dr. Richard C. Maurer, SEED, 500 Garrigus Building, University of Kentucky, Lexington, KY 40546 or call (606) 257-7582.



KENTUCKY: BY THE NUMBERS

~ Tobacco Change Update ~

McCreary County





University of Kentucky, College of Agriculture

October, 2000

Kentucky is the most tobacco-dependent state in the United States. Of the 20 most tobacco-dependent counties in the nation, 17 are located in our state, most of which are located in areas with limited opportunities for off-farm employment. In light of recent changes in this sector, this update provides data comparing tobacco farms and production from the 1992 and most recent 1997 Agricultural Censuses. For more information, see "Overview of Kentucky's Tobacco Economy" by Will Snell and Stephan Goetz at http://www.ca.uky.edu/agc/pubs/aec/aec83/aec83.htm

Tobacco Farms	County	State
Number of Tobacco Farms (1997)	17	44,967
Number of Tobacco Farms (1992)	30	59373
Percent Change in Number of Tobacco Farms (1992-1997)	-43.3%	-24.3
Tobacco Farms as a Percent of all Farms (1997)	15.7%	54.7%
Tobacco Farms as a Percent of all Farms (1992)	26.3%	65.8%
Tobacco Production		
Number of Acres in Tobacco Farms (1997)	43	255,053
Number of Acres in Tobacco Farms (1992)	62	268,140
Percent Change in the Number of Acres in Tobacco Farms (1992-1997)	-30.6%	-4.9
Pounds of Tobacco Produced (1992)	52,638	505,257,589
Pounds of Tobacco Produced (1997)	95,172	542,000,404
Percent Change in the Pounds of Tobacco Produced (1992-1997)	-44.7%	-6.8%

These data are from the 1992 and 1997 Agriculture Censuses. More data are available from the National Agricultural Statistics Service website at

http://www.nass.usda.gov/census

Data can also be obtained from the Government Information Sharing Project website at http://govinfo.kerr.orst.edu/

For additional data on tobacco in Kentucky see also the Tobacco Economics Online website:

http://www.uky.edu/Agriculture/TobaccoEcon/

SEED (Social and Economic Education for Development) is a program of the Kentucky Cooperative Extension Service at the University of Kentucky. Faculty draw on the resources of the Social and Natural Resources Information Laboratory and professional contacts at the University of Kentucky, other agencies, and community programs throughout the country. For more information contact your local Cooperative Extension office or Dr. Richard C. Maurer, SEED, 500 Garrigus Building, University of Kentucky, Lexington, KY 40546 or call (606) 257-7582.



KENTUCKY: BY THE NUMBERS

~ Tobacco Change Update ~

McLean County





University of Kentucky, College of Agriculture

October, 2000

Kentucky is the most tobacco-dependent state in the United States. Of the 20 most tobacco-dependent counties in the nation, 17 are located in our state, most of which are located in areas with limited opportunities for off-farm employment. In light of recent changes in this sector, this update provides data comparing tobacco farms and production from the 1992 and most recent 1997 Agricultural Censuses. For more information, see "Overview of Kentucky's Tobacco Economy" by Will Snell and Stephan Goetz at http://www.ca.uky.edu/agc/pubs/aec/aec83/aec83.htm

Tobacco Farms	County	State
Number of Tobacco Farms (1997)	197	44,967
Number of Tobacco Farms (1992)	260	59373
Percent Change in Number of Tobacco Farms (1992-1997)	-24.2%	-24.3
Tobacco Farms as a Percent of all Farms (1997)	46.7%	54.7%
Tobacco Farms as a Percent of all Farms (1992)	56.8%	65.8%
Tobacco Production		
Number of Acres in Tobacco Farms (1997)	941	255,053
Number of Acres in Tobacco Farms (1992)	1,198	268,140
Percent Change in the Number of Acres in Tobacco Farms (1992-1997)	-21.5%	-4.9
Pounds of Tobacco Produced (1992)	1,833,382	505,257,589
Pounds of Tobacco Produced (1997)	2,649,933	542,000,404
Percent Change in the Pounds of Tobacco Produced (1992-1997)	-30.8%	-6.8%

These data are from the 1992 and 1997 Agriculture Censuses. More data are available from the National Agricultural Statistics Service website at

http://www.nass.usda.gov/census

Data can also be obtained from the Government Information Sharing Project website at http://govinfo.kerr.orst.edu/

For additional data on tobacco in Kentucky see also the Tobacco Economics Online website:

http://www.uky.edu/Agriculture/TobaccoEcon/

SEED (Social and Economic Education for Development) is a program of the Kentucky Cooperative Extension Service at the University of Kentucky. Faculty draw on the resources of the Social and Natural Resources Information Laboratory and professional contacts at the University of Kentucky, other agencies, and community programs throughout the country. For more information contact your local Cooperative Extension office or Dr. Richard C. Maurer, SEED, 500 Garrigus Building, University of Kentucky, Lexington, KY 40546 or call (606) 257-7582.



KENTUCKY: BY THE NUMBERS

~ Tobacco Change Update ~

Madison County





University of Kentucky, College of Agriculture

October, 2000

Kentucky is the most tobacco-dependent state in the United States. Of the 20 most tobacco-dependent counties in the nation, 17 are located in our state, most of which are located in areas with limited opportunities for off-farm employment. In light of recent changes in this sector, this update provides data comparing tobacco farms and production from the 1992 and most recent 1997 Agricultural Censuses. For more information, see "Overview of Kentucky's Tobacco Economy" by Will Snell and Stephan Goetz at http://www.ca.uky.edu/agc/pubs/aec/aec83/aec83.htm

Tobacco Farms	County	State
Number of Tobacco Farms (1997)	956	44,967
Number of Tobacco Farms (1992)	1,168	59373
Percent Change in Number of Tobacco Farms (1992-1997)	-18.2%	-24.3
Tobacco Farms as a Percent of all Farms (1997)	66.2%	54.7%
Tobacco Farms as a Percent of all Farms (1992)	74.2%	65.8%
Tobacco Production		
Number of Acres in Tobacco Farms (1997)	6,251	255,053
Number of Acres in Tobacco Farms (1992)	6,880	268,140
Percent Change in the Number of Acres in Tobacco Farms (1992-1997)	-9.1%	-4.9
Pounds of Tobacco Produced (1992)	11,710,083	505,257,589
Pounds of Tobacco Produced (1997)	14,061,300	542,000,404
Percent Change in the Pounds of Tobacco Produced (1992-1997)	-16.7%	-6.8%

These data are from the 1992 and 1997 Agriculture Censuses. More data are available from the National Agricultural Statistics Service website at

http://www.nass.usda.gov/census

Data can also be obtained from the Government Information Sharing Project website at http://govinfo.kerr.orst.edu/

For additional data on tobacco in Kentucky see also the Tobacco Economics Online website:

http://www.uky.edu/Agriculture/TobaccoEcon/

SEED (Social and Economic Education for Development) is a program of the Kentucky Cooperative Extension Service at the University of Kentucky. Faculty draw on the resources of the Social and Natural Resources Information Laboratory and professional contacts at the University of Kentucky, other agencies, and community programs throughout the country. For more information contact your local Cooperative Extension office or Dr. Richard C. Maurer, SEED, 500 Garrigus Building, University of Kentucky, Lexington, KY 40546 or call (606) 257-7582.



KENTUCKY: BY THE NUMBERS

~ Tobacco Change Update ~

Magoffin County





University of Kentucky, College of Agriculture

October, 2000

Kentucky is the most tobacco-dependent state in the United States. Of the 20 most tobacco-dependent counties in the nation, 17 are located in our state, most of which are located in areas with limited opportunities for off-farm employment. In light of recent changes in this sector, this update provides data comparing tobacco farms and production from the 1992 and most recent 1997 Agricultural Censuses. For more information, see "Overview of Kentucky's Tobacco Economy" by Will Snell and Stephan Goetz at http://www.ca.uky.edu/agc/pubs/aec/aec83/aec83.htm

Tobacco Farms	County	State
Number of Tobacco Farms (1997)	286	44,967
Number of Tobacco Farms (1992)	357	59373
Percent Change in Number of Tobacco Farms (1992-1997)	-19.9%	-24.3
Tobacco Farms as a Percent of all Farms (1997)	76.7%	54.7%
Tobacco Farms as a Percent of all Farms (1992)	81.7%	65.8%
Tobacco Production		
Number of Acres in Tobacco Farms (1997)	916	255,053
Number of Acres in Tobacco Farms (1992)	991	268,140
Percent Change in the Number of Acres in Tobacco Farms (1992-1997)	-7.6%	-4.9
Pounds of Tobacco Produced (1992)	1,397,672	505,257,589
Pounds of Tobacco Produced (1997)	1,402,516	542,000,404
Percent Change in the Pounds of Tobacco Produced (1992-1997)	-0.3%	-6.8%

These data are from the 1992 and 1997 Agriculture Censuses. More data are available from the National Agricultural Statistics Service website at

http://www.nass.usda.gov/census

Data can also be obtained from the Government Information Sharing Project website at http://govinfo.kerr.orst.edu/

For additional data on tobacco in Kentucky see also the Tobacco Economics Online website:

http://www.uky.edu/Agriculture/TobaccoEcon/

SEED (Social and Economic Education for Development) is a program of the Kentucky Cooperative Extension Service at the University of Kentucky. Faculty draw on the resources of the Social and Natural Resources Information Laboratory and professional contacts at the University of Kentucky, other agencies, and community programs throughout the country. For more information contact your local Cooperative Extension office or Dr. Richard C. Maurer, SEED, 500 Garrigus Building, University of Kentucky, Lexington, KY 40546 or call (606) 257-7582.



KENTUCKY: BY THE NUMBERS

~ Tobacco Change Update ~

Marion County





University of Kentucky, College of Agriculture

October, 2000

Kentucky is the most tobacco-dependent state in the United States. Of the 20 most tobacco-dependent counties in the nation, 17 are located in our state, most of which are located in areas with limited opportunities for off-farm employment. In light of recent changes in this sector, this update provides data comparing tobacco farms and production from the 1992 and most recent 1997 Agricultural Censuses. For more information, see "Overview of Kentucky's Tobacco Economy" by Will Snell and Stephan Goetz at http://www.ca.uky.edu/agc/pubs/aec/aec83/aec83.htm

Tobacco Farms	County	State
Number of Tobacco Farms (1997)	658	44,967
Number of Tobacco Farms (1992)	841	59373
Percent Change in Number of Tobacco Farms (1992-1997)	-21.8%	-24.3
Tobacco Farms as a Percent of all Farms (1997)	66.9%	54.7%
Tobacco Farms as a Percent of all Farms (1992)	74.6%	65.8%
Tobacco Production		
Number of Acres in Tobacco Farms (1997)	3,239	255,053
Number of Acres in Tobacco Farms (1992)	3,161	268,140
Percent Change in the Number of Acres in Tobacco Farms (1992-1997)	2.5%	-4.9
Pounds of Tobacco Produced (1992)	6,811,575	505,257,589
Pounds of Tobacco Produced (1997)	6,531,754	542,000,404
Percent Change in the Pounds of Tobacco Produced (1992-1997)	4.3%	-6.8%

These data are from the 1992 and 1997 Agriculture Censuses. More data are available from the National Agricultural Statistics Service website at

http://www.nass.usda.gov/census

Data can also be obtained from the Government Information Sharing Project website at http://govinfo.kerr.orst.edu/

For additional data on tobacco in Kentucky see also the Tobacco Economics Online website:

http://www.uky.edu/Agriculture/TobaccoEcon/

SEED (Social and Economic Education for Development) is a program of the Kentucky Cooperative Extension Service at the University of Kentucky. Faculty draw on the resources of the Social and Natural Resources Information Laboratory and professional contacts at the University of Kentucky, other agencies, and community programs throughout the country. For more information contact your local Cooperative Extension office or Dr. Richard C. Maurer, SEED, 500 Garrigus Building, University of Kentucky, Lexington, KY 40546 or call (606) 257-7582.



KENTUCKY: BY THE NUMBERS

~ Tobacco Change Update ~

Marshall County





University of Kentucky, College of Agriculture

October, 2000

Kentucky is the most tobacco-dependent state in the United States. Of the 20 most tobacco-dependent counties in the nation, 17 are located in our state, most of which are located in areas with limited opportunities for off-farm employment. In light of recent changes in this sector, this update provides data comparing tobacco farms and production from the 1992 and most recent 1997 Agricultural Censuses. For more information, see "Overview of Kentucky's Tobacco Economy" by Will Snell and Stephan Goetz at http://www.ca.uky.edu/agc/pubs/aec/aec83/aec83.htm

Tobacco Farms	County	State
Number of Tobacco Farms (1997)	64	44,967
Number of Tobacco Farms (1992)	103	59373
Percent Change in Number of Tobacco Farms (1992-1997)	-37.9%	-24.3
Tobacco Farms as a Percent of all Farms (1997)	9.5%	54.7%
Tobacco Farms as a Percent of all Farms (1992)	18.1%	65.8%
Tobacco Production		
Number of Acres in Tobacco Farms (1997)	230	255,053
Number of Acres in Tobacco Farms (1992)	419	268,140
Percent Change in the Number of Acres in Tobacco Farms (1992-1997)	-45.1%	-4.9
Pounds of Tobacco Produced (1992)	478,165	505,257,589
Pounds of Tobacco Produced (1997)	689,297	542,000,404
Percent Change in the Pounds of Tobacco Produced (1992-1997)	-30.6%	-6.8%

These data are from the 1992 and 1997 Agriculture Censuses. More data are available from the National Agricultural Statistics Service website at

http://www.nass.usda.gov/census

Data can also be obtained from the Government Information Sharing Project website at http://govinfo.kerr.orst.edu/

For additional data on tobacco in Kentucky see also the Tobacco Economics Online website:

http://www.uky.edu/Agriculture/TobaccoEcon/

SEED (Social and Economic Education for Development) is a program of the Kentucky Cooperative Extension Service at the University of Kentucky. Faculty draw on the resources of the Social and Natural Resources Information Laboratory and professional contacts at the University of Kentucky, other agencies, and community programs throughout the country. For more information contact your local Cooperative Extension office or Dr. Richard C. Maurer, SEED, 500 Garrigus Building, University of Kentucky, Lexington, KY 40546 or call (606) 257-7582.



KENTUCKY: BY THE NUMBERS

~ Tobacco Change Update ~

Martin County





University of Kentucky, College of Agriculture

October, 2000

Kentucky is the most tobacco-dependent state in the United States. Of the 20 most tobacco-dependent counties in the nation, 17 are located in our state, most of which are located in areas with limited opportunities for off-farm employment. In light of recent changes in this sector, this update provides data comparing tobacco farms and production from the 1992 and most recent 1997 Agricultural Censuses. For more information, see "Overview of Kentucky's Tobacco Economy" by Will Snell and Stephan Goetz at http://www.ca.uky.edu/agc/pubs/aec/aec83/aec83.htm

Tobacco Farms	County	State
Number of Tobacco Farms (1997)	0	44,967
Number of Tobacco Farms (1992)	2	59373
Percent Change in Number of Tobacco Farms (1992-1997)	-100.0%	-24.3
Tobacco Farms as a Percent of all Farms (1997)	0.0%	54.7%
Tobacco Farms as a Percent of all Farms (1992)	8.7%	65.8%
Tobacco Production		
Number of Acres in Tobacco Farms (1997)	0	255,053
Number of Acres in Tobacco Farms (1992)	data n/a	268,140
Percent Change in the Number of Acres in Tobacco Farms (1992-1997)	data n/a	-4.9
Pounds of Tobacco Produced (1992)	0	505,257,589
Pounds of Tobacco Produced (1997)	data n/a	542,000,404
Percent Change in the Pounds of Tobacco Produced (1992-1997)	data n/a	-6.8%

These data are from the 1992 and 1997 Agriculture Censuses. More data are available from the National Agricultural Statistics Service website at

http://www.nass.usda.gov/census

Data can also be obtained from the Government Information Sharing Project website at http://govinfo.kerr.orst.edu/

For additional data on tobacco in Kentucky see also the Tobacco Economics Online website:

http://www.uky.edu/Agriculture/TobaccoEcon/

SEED (Social and Economic Education for Development) is a program of the Kentucky Cooperative Extension Service at the University of Kentucky. Faculty draw on the resources of the Social and Natural Resources Information Laboratory and professional contacts at the University of Kentucky, other agencies, and community programs throughout the country. For more information contact your local Cooperative Extension office or Dr. Richard C. Maurer, SEED, 500 Garrigus Building, University of Kentucky, Lexington, KY 40546 or call (606) 257-7582.



KENTUCKY: BY THE NUMBERS

~ Tobacco Change Update ~

Mason County





University of Kentucky, College of Agriculture

October, 2000

Kentucky is the most tobacco-dependent state in the United States. Of the 20 most tobacco-dependent counties in the nation, 17 are located in our state, most of which are located in areas with limited opportunities for off-farm employment. In light of recent changes in this sector, this update provides data comparing tobacco farms and production from the 1992 and most recent 1997 Agricultural Censuses. For more information, see "Overview of Kentucky's Tobacco Economy" by Will Snell and Stephan Goetz at http://www.ca.uky.edu/agc/pubs/aec/aec83/aec83.htm

Tobacco Farms	County	State
Number of Tobacco Farms (1997)	614	44,967
Number of Tobacco Farms (1992)	748	59373
Percent Change in Number of Tobacco Farms (1992-1997)	-17.9%	-24.3
Tobacco Farms as a Percent of all Farms (1997)	81.8%	54.7%
Tobacco Farms as a Percent of all Farms (1992)	84.3%	65.8%
Tobacco Production		
Number of Acres in Tobacco Farms (1997)	5,833	255,053
Number of Acres in Tobacco Farms (1992)	5,501	268,140
Percent Change in the Number of Acres in Tobacco Farms (1992-1997)	6.0%	-4.9
Pounds of Tobacco Produced (1992)	11,357,907	505,257,589
Pounds of Tobacco Produced (1997)	11,915,849	542,000,404
Percent Change in the Pounds of Tobacco Produced (1992-1997)	-4.7%	-6.8%

These data are from the 1992 and 1997 Agriculture Censuses. More data are available from the National Agricultural Statistics Service website at

http://www.nass.usda.gov/census

Data can also be obtained from the Government Information Sharing Project website at http://govinfo.kerr.orst.edu/

For additional data on tobacco in Kentucky see also the Tobacco Economics Online website:

http://www.uky.edu/Agriculture/TobaccoEcon/

SEED (Social and Economic Education for Development) is a program of the Kentucky Cooperative Extension Service at the University of Kentucky. Faculty draw on the resources of the Social and Natural Resources Information Laboratory and professional contacts at the University of Kentucky, other agencies, and community programs throughout the country. For more information contact your local Cooperative Extension office or Dr. Richard C. Maurer, SEED, 500 Garrigus Building, University of Kentucky, Lexington, KY 40546 or call (606) 257-7582.



KENTUCKY: BY THE NUMBERS

~ Tobacco Change Update ~

Meade County





University of Kentucky, College of Agriculture

October, 2000

Kentucky is the most tobacco-dependent state in the United States. Of the 20 most tobacco-dependent counties in the nation, 17 are located in our state, most of which are located in areas with limited opportunities for off-farm employment. In light of recent changes in this sector, this update provides data comparing tobacco farms and production from the 1992 and most recent 1997 Agricultural Censuses. For more information, see "Overview of Kentucky's Tobacco Economy" by Will Snell and Stephan Goetz at http://www.ca.uky.edu/agc/pubs/aec/aec83/aec83.htm

Tobacco Farms	County	State
Number of Tobacco Farms (1997)	350	44,967
Number of Tobacco Farms (1992)	493	59373
Percent Change in Number of Tobacco Farms (1992-1997)	-29.0%	-24.3
Tobacco Farms as a Percent of all Farms (1997)	41.6%	54.7%
Tobacco Farms as a Percent of all Farms (1992)	56.0%	65.8%
Tobacco Production		
Number of Acres in Tobacco Farms (1997)	895	255,053
Number of Acres in Tobacco Farms (1992)	1,334	268,140
Percent Change in the Number of Acres in Tobacco Farms (1992-1997)	-32.9%	-4.9
Pounds of Tobacco Produced (1992)	1,896,987	505,257,589
Pounds of Tobacco Produced (1997)	2,776,831	542,000,404
Percent Change in the Pounds of Tobacco Produced (1992-1997)	-31.7%	-6.8%

These data are from the 1992 and 1997 Agriculture Censuses. More data are available from the National Agricultural Statistics Service website at

http://www.nass.usda.gov/census

Data can also be obtained from the Government Information Sharing Project website at http://govinfo.kerr.orst.edu/

For additional data on tobacco in Kentucky see also the Tobacco Economics Online website:

http://www.uky.edu/Agriculture/TobaccoEcon/

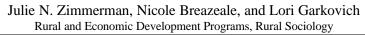
SEED (Social and Economic Education for Development) is a program of the Kentucky Cooperative Extension Service at the University of Kentucky. Faculty draw on the resources of the Social and Natural Resources Information Laboratory and professional contacts at the University of Kentucky, other agencies, and community programs throughout the country. For more information contact your local Cooperative Extension office or Dr. Richard C. Maurer, SEED, 500 Garrigus Building, University of Kentucky, Lexington, KY 40546 or call (606) 257-7582.



KENTUCKY: BY THE NUMBERS

~ Tobacco Change Update ~

Menifee County





University of Kentucky, College of Agriculture

October, 2000

Kentucky is the most tobacco-dependent state in the United States. Of the 20 most tobacco-dependent counties in the nation, 17 are located in our state, most of which are located in areas with limited opportunities for off-farm employment. In light of recent changes in this sector, this update provides data comparing tobacco farms and production from the 1992 and most recent 1997 Agricultural Censuses. For more information, see "Overview of Kentucky's Tobacco Economy" by Will Snell and Stephan Goetz at http://www.ca.uky.edu/agc/pubs/aec/aec83/aec83.htm

Tobacco Farms	County	State
Number of Tobacco Farms (1997)	256	44,967
Number of Tobacco Farms (1992)	327	59373
Percent Change in Number of Tobacco Farms (1992-1997)	-21.7%	-24.3
Tobacco Farms as a Percent of all Farms (1997)	74.0%	54.7%
Tobacco Farms as a Percent of all Farms (1992)	82.4%	65.8%
Tobacco Production		
Number of Acres in Tobacco Farms (1997)	918	255,053
Number of Acres in Tobacco Farms (1992)	1,139	268,140
Percent Change in the Number of Acres in Tobacco Farms (1992-1997)	-19.4%	-4.9
Pounds of Tobacco Produced (1992)	1,626,149	505,257,589
Pounds of Tobacco Produced (1997)	2,122,717	542,000,404
Percent Change in the Pounds of Tobacco Produced (1992-1997)	-23.4%	-6.8%

These data are from the 1992 and 1997 Agriculture Censuses. More data are available from the National Agricultural Statistics Service website at

http://www.nass.usda.gov/census

Data can also be obtained from the Government Information Sharing Project website at http://govinfo.kerr.orst.edu/

For additional data on tobacco in Kentucky see also the Tobacco Economics Online website:

http://www.uky.edu/Agriculture/TobaccoEcon/

SEED (Social and Economic Education for Development) is a program of the Kentucky Cooperative Extension Service at the University of Kentucky. Faculty draw on the resources of the Social and Natural Resources Information Laboratory and professional contacts at the University of Kentucky, other agencies, and community programs throughout the country. For more information contact your local Cooperative Extension office or Dr. Richard C. Maurer, SEED, 500 Garrigus Building, University of Kentucky, Lexington, KY 40546 or call (606) 257-7582.



KENTUCKY: BY THE NUMBERS

~ Tobacco Change Update ~

Mercer County





October, 2000

University of Kentucky, College of Agriculture

Kentucky is the most tobacco-dependent state in the United States. Of the 20 most tobacco-dependent counties in the nation, 17 are located in our state, most of which are located in areas with limited opportunities for off-farm employment. In light of recent changes in this sector, this update provides data comparing tobacco farms and production from the 1992 and most recent 1997 Agricultural Censuses. For more information, see "Overview of Kentucky's Tobacco Economy" by Will Snell and Stephan Goetz at http://www.ca.uky.edu/agc/pubs/aec/aec83/aec83.htm

Tobacco Farms	County	State
Number of Tobacco Farms (1997)	522	44,967
Number of Tobacco Farms (1992)	675	59373
Percent Change in Number of Tobacco Farms (1992-1997)	-22.7%	-24.3
Tobacco Farms as a Percent of all Farms (1997)	53.5%	54.7%
Tobacco Farms as a Percent of all Farms (1992)	62.2%	65.8%
Tobacco Production		
Number of Acres in Tobacco Farms (1997)	4,177	255,053
Number of Acres in Tobacco Farms (1992)	4,230	268,140
Percent Change in the Number of Acres in Tobacco Farms (1992-1997)	-1.3%	-4.9
Pounds of Tobacco Produced (1992)	7,780,377	505,257,589
Pounds of Tobacco Produced (1997)	8,732,892	542,000,404
Percent Change in the Pounds of Tobacco Produced (1992-1997)	-10.9%	-6.8%

These data are from the 1992 and 1997 Agriculture Censuses. More data are available from the National Agricultural Statistics Service website at

http://www.nass.usda.gov/census

Data can also be obtained from the Government Information Sharing Project website at http://govinfo.kerr.orst.edu/

For additional data on tobacco in Kentucky see also the Tobacco Economics Online website:

http://www.uky.edu/Agriculture/TobaccoEcon/

SEED (Social and Economic Education for Development) is a program of the Kentucky Cooperative Extension Service at the University of Kentucky. Faculty draw on the resources of the Social and Natural Resources Information Laboratory and professional contacts at the University of Kentucky, other agencies, and community programs throughout the country. For more information contact your local Cooperative Extension office or Dr. Richard C. Maurer, SEED, 500 Garrigus Building, University of Kentucky, Lexington, KY 40546 or call (606) 257-7582.



KENTUCKY: BY THE NUMBERS

~ Tobacco Change Update ~

Metcalfe County





University of Kentucky, College of Agriculture

October, 2000

Kentucky is the most tobacco-dependent state in the United States. Of the 20 most tobacco-dependent counties in the nation, 17 are located in our state, most of which are located in areas with limited opportunities for off-farm employment. In light of recent changes in this sector, this update provides data comparing tobacco farms and production from the 1992 and most recent 1997 Agricultural Censuses. For more information, see "Overview of Kentucky's Tobacco Economy" by Will Snell and Stephan Goetz at http://www.ca.uky.edu/agc/pubs/aec/aec83/aec83.htm

Tobacco Farms	County	State
Number of Tobacco Farms (1997)	691	44,967
Number of Tobacco Farms (1992)	841	59373
Percent Change in Number of Tobacco Farms (1992-1997)	-17.8%	-24.3
Tobacco Farms as a Percent of all Farms (1997)	72.7%	54.7%
Tobacco Farms as a Percent of all Farms (1992)	78.8%	65.8%
Tobacco Production		
Number of Acres in Tobacco Farms (1997)	3,171	255,053
Number of Acres in Tobacco Farms (1992)	3,244	268,140
Percent Change in the Number of Acres in Tobacco Farms (1992-1997)	-2.3%	-4.9
Pounds of Tobacco Produced (1992)	5,771,685	505,257,589
Pounds of Tobacco Produced (1997)	6,210,624	542,000,404
Percent Change in the Pounds of Tobacco Produced (1992-1997)	-7.1%	-6.8%

These data are from the 1992 and 1997 Agriculture Censuses. More data are available from the National Agricultural Statistics Service website at

http://www.nass.usda.gov/census

Data can also be obtained from the Government Information Sharing Project website at http://govinfo.kerr.orst.edu/

For additional data on tobacco in Kentucky see also the Tobacco Economics Online website:

http://www.uky.edu/Agriculture/TobaccoEcon/

SEED (Social and Economic Education for Development) is a program of the Kentucky Cooperative Extension Service at the University of Kentucky. Faculty draw on the resources of the Social and Natural Resources Information Laboratory and professional contacts at the University of Kentucky, other agencies, and community programs throughout the country. For more information contact your local Cooperative Extension office or Dr. Richard C. Maurer, SEED, 500 Garrigus Building, University of Kentucky, Lexington, KY 40546 or call (606) 257-7582.



KENTUCKY: BY THE NUMBERS

~ Tobacco Change Update ~

Monroe County

Julie N. Zimmerman, Nicole Breazeale, and Lori Garkovich Rural and Economic Development Programs, Rural Sociology



University of Kentucky, College of Agriculture

October, 2000

Kentucky is the most tobacco-dependent state in the United States. Of the 20 most tobacco-dependent counties in the nation, 17 are located in our state, most of which are located in areas with limited opportunities for off-farm employment. In light of recent changes in this sector, this update provides data comparing tobacco farms and production from the 1992 and most recent 1997 Agricultural Censuses. For more information, see "Overview of Kentucky's Tobacco Economy" by Will Snell and Stephan Goetz at http://www.ca.uky.edu/agc/pubs/aec/aec83/aec83.htm

Tobacco Farms	County	State
Number of Tobacco Farms (1997)	551	44,967
Number of Tobacco Farms (1992)	716	59373
Percent Change in Number of Tobacco Farms (1992-1997)	-23.0%	-24.3
Tobacco Farms as a Percent of all Farms (1997)	56.6%	54.7%
Tobacco Farms as a Percent of all Farms (1992)	67.4%	65.8%
Tobacco Production		
Number of Acres in Tobacco Farms (1997)	2,224	255,053
Number of Acres in Tobacco Farms (1992)	2,274	268,140
Percent Change in the Number of Acres in Tobacco Farms (1992-1997)	-2.2%	-4.9
Pounds of Tobacco Produced (1992)	4,230,548	505,257,589
Pounds of Tobacco Produced (1997)	4,225,061	542,000,404
Percent Change in the Pounds of Tobacco Produced (1992-1997)	0.1%	-6.8%

These data are from the 1992 and 1997 Agriculture Censuses. More data are available from the National Agricultural Statistics Service website at

http://www.nass.usda.gov/census

Data can also be obtained from the Government Information Sharing Project website at http://govinfo.kerr.orst.edu/

For additional data on tobacco in Kentucky see also the Tobacco Economics Online website:

http://www.uky.edu/Agriculture/TobaccoEcon/

SEED (Social and Economic Education for Development) is a program of the Kentucky Cooperative Extension Service at the University of Kentucky. Faculty draw on the resources of the Social and Natural Resources Information Laboratory and professional contacts at the University of Kentucky, other agencies, and community programs throughout the country. For more information contact your local Cooperative Extension office or Dr. Richard C. Maurer, SEED, 500 Garrigus Building, University of Kentucky, Lexington, KY 40546 or call (606) 257-7582.



KENTUCKY: BY THE NUMBERS

~ Tobacco Change Update ~

Montgomery County

Julie N. Zimmerman, Nicole Breazeale, and Lori Garkovich Rural and Economic Development Programs, Rural Sociology



University of Kentucky, College of Agriculture

October, 2000

Kentucky is the most tobacco-dependent state in the United States. Of the 20 most tobacco-dependent counties in the nation, 17 are located in our state, most of which are located in areas with limited opportunities for off-farm employment. In light of recent changes in this sector, this update provides data comparing tobacco farms and production from the 1992 and most recent 1997 Agricultural Censuses. For more information, see "Overview of Kentucky's Tobacco Economy" by Will Snell and Stephan Goetz at http://www.ca.uky.edu/agc/pubs/aec/aec83/aec83.htm

Tobacco Farms	County	State
Number of Tobacco Farms (1997)	541	44,967
Number of Tobacco Farms (1992)	617	59373
Percent Change in Number of Tobacco Farms (1992-1997)	-12.3%	-24.3
Tobacco Farms as a Percent of all Farms (1997)	73.7%	54.7%
Tobacco Farms as a Percent of all Farms (1992)	79.9%	65.8%
Tobacco Production		
Number of Acres in Tobacco Farms (1997)	4,146	255,053
Number of Acres in Tobacco Farms (1992)	3,958	268,140
Percent Change in the Number of Acres in Tobacco Farms (1992-1997)	4.7%	-4.9
Pounds of Tobacco Produced (1992)	7,996,895	505,257,589
Pounds of Tobacco Produced (1997)	8,437,252	542,000,404
Percent Change in the Pounds of Tobacco Produced (1992-1997)	-5.2%	-6.8%

These data are from the 1992 and 1997 Agriculture Censuses. More data are available from the National Agricultural Statistics Service website at

http://www.nass.usda.gov/census

Data can also be obtained from the Government Information Sharing Project website at http://govinfo.kerr.orst.edu/

For additional data on tobacco in Kentucky see also the Tobacco Economics Online website:

http://www.uky.edu/Agriculture/TobaccoEcon/

SEED (Social and Economic Education for Development) is a program of the Kentucky Cooperative Extension Service at the University of Kentucky. Faculty draw on the resources of the Social and Natural Resources Information Laboratory and professional contacts at the University of Kentucky, other agencies, and community programs throughout the country. For more information contact your local Cooperative Extension office or Dr. Richard C. Maurer, SEED, 500 Garrigus Building, University of Kentucky, Lexington, KY 40546 or call (606) 257-7582.



KENTUCKY: BY THE NUMBERS

~ Tobacco Change Update ~

Morgan County





University of Kentucky, College of Agriculture

October, 2000

Kentucky is the most tobacco-dependent state in the United States. Of the 20 most tobacco-dependent counties in the nation, 17 are located in our state, most of which are located in areas with limited opportunities for off-farm employment. In light of recent changes in this sector, this update provides data comparing tobacco farms and production from the 1992 and most recent 1997 Agricultural Censuses. For more information, see "Overview of Kentucky's Tobacco Economy" by Will Snell and Stephan Goetz at http://www.ca.uky.edu/agc/pubs/aec/aec83/aec83.htm

Tobacco Farms	County	State
Number of Tobacco Farms (1997)	576	44,967
Number of Tobacco Farms (1992)	676	59373
Percent Change in Number of Tobacco Farms (1992-1997)	-14.8%	-24.3
Tobacco Farms as a Percent of all Farms (1997)	82.5%	54.7%
Tobacco Farms as a Percent of all Farms (1992)	86.0%	65.8%
Tobacco Production		
Number of Acres in Tobacco Farms (1997)	2,500	255,053
Number of Acres in Tobacco Farms (1992)	2,420	268,140
Percent Change in the Number of Acres in Tobacco Farms (1992-1997)	3.3%	-4.9
Pounds of Tobacco Produced (1992)	4,226,723	505,257,589
Pounds of Tobacco Produced (1997)	4,289,896	542,000,404
Percent Change in the Pounds of Tobacco Produced (1992-1997)	-1.5%	-6.8%

These data are from the 1992 and 1997 Agriculture Censuses. More data are available from the National Agricultural Statistics Service website at

http://www.nass.usda.gov/census

Data can also be obtained from the Government Information Sharing Project website at http://govinfo.kerr.orst.edu/

For additional data on tobacco in Kentucky see also the Tobacco Economics Online website:

http://www.uky.edu/Agriculture/TobaccoEcon/

SEED (Social and Economic Education for Development) is a program of the Kentucky Cooperative Extension Service at the University of Kentucky. Faculty draw on the resources of the Social and Natural Resources Information Laboratory and professional contacts at the University of Kentucky, other agencies, and community programs throughout the country. For more information contact your local Cooperative Extension office or Dr. Richard C. Maurer, SEED, 500 Garrigus Building, University of Kentucky, Lexington, KY 40546 or call (606) 257-7582.



KENTUCKY: BY THE NUMBERS

~ Tobacco Change Update ~

Muhlenburg County





University of Kentucky, College of Agriculture

October, 2000

Kentucky is the most tobacco-dependent state in the United States. Of the 20 most tobacco-dependent counties in the nation, 17 are located in our state, most of which are located in areas with limited opportunities for off-farm employment. In light of recent changes in this sector, this update provides data comparing tobacco farms and production from the 1992 and most recent 1997 Agricultural Censuses. For more information, see "Overview of Kentucky's Tobacco Economy" by Will Snell and Stephan Goetz at http://www.ca.uky.edu/agc/pubs/aec/aec83/aec83.htm

Tobacco Farms	County	State
Number of Tobacco Farms (1997)	156	44,967
Number of Tobacco Farms (1992)	216	59373
Percent Change in Number of Tobacco Farms (1992-1997)	-27.8%	-24.3
Tobacco Farms as a Percent of all Farms (1997)	27.9%	54.7%
Tobacco Farms as a Percent of all Farms (1992)	35.8%	65.8%
Tobacco Production		
Number of Acres in Tobacco Farms (1997)	921	255,053
Number of Acres in Tobacco Farms (1992)	998	268,140
Percent Change in the Number of Acres in Tobacco Farms (1992-1997)	-7.7%	-4.9
Pounds of Tobacco Produced (1992)	1,839,080	505,257,589
Pounds of Tobacco Produced (1997)	2,014,216	542,000,404
Percent Change in the Pounds of Tobacco Produced (1992-1997)	-8.7%	-6.8%

These data are from the 1992 and 1997 Agriculture Censuses. More data are available from the National Agricultural Statistics Service website at

http://www.nass.usda.gov/census

Data can also be obtained from the Government Information Sharing Project website at http://govinfo.kerr.orst.edu/

For additional data on tobacco in Kentucky see also the Tobacco Economics Online website:

http://www.uky.edu/Agriculture/TobaccoEcon/

SEED (Social and Economic Education for Development) is a program of the Kentucky Cooperative Extension Service at the University of Kentucky. Faculty draw on the resources of the Social and Natural Resources Information Laboratory and professional contacts at the University of Kentucky, other agencies, and community programs throughout the country. For more information contact your local Cooperative Extension office or Dr. Richard C. Maurer, SEED, 500 Garrigus Building, University of Kentucky, Lexington, KY 40546 or call (606) 257-7582.