

#### KENTUCKY: BY THE NUMBERS

# ~ Tobacco Change Update ~

# **Adair County**





University of Kentucky, College of Agriculture

October, 2000

Kentucky is the most tobacco-dependent state in the United States. Of the 20 most tobacco-dependent counties in the nation, 17 are located in our state, most of which are located in areas with limited opportunities for off-farm employment. In light of recent changes in this sector, this update provides data comparing tobacco farms and production from the 1992 and most recent 1997 Agricultural Censuses. For more information, see "Overview of Kentucky's Tobacco Economy" by Will Snell and Stephan Goetz at http://www.ca.uky.edu/agc/pubs/aec/aec83/aec83.htm

Tobacco Farms	<b>County</b>	<b>State</b>
Number of Tobacco Farms (1997)	840	44,967
Number of Tobacco Farms (1992)	1,136	59373
Percent Change in Number of Tobacco Farms (1992-1997)	-26.1%	-24.3
Tobacco Farms as a Percent of all Farms (1997)	62.2%	54.7%
Tobacco Farms as a Percent of all Farms (1992)	76.7%	65.8%
Tobacco Production		
Number of Acres in Tobacco Farms (1997)	2,921	255,053
Number of Acres in Tobacco Farms (1992)	3,095	268,140
Percent Change in the Number of Acres in Tobacco Farms (1992-1997)	-5.6%	-4.9
Pounds of Tobacco Produced (1992)	5,560,665	505,257,589
Pounds of Tobacco Produced (1997)	5,475,347	542,000,404
Percent Change in the Pounds of Tobacco Produced (1992-1997)	1.6%	-6.8%

These data are from the 1992 and 1997 Agriculture Censuses. More data are available from the National Agricultural Statistics Service website at

#### http://www.nass.usda.gov/census

Data can also be obtained from the Government Information Sharing Project website at <a href="http://govinfo.kerr.orst.edu/">http://govinfo.kerr.orst.edu/</a>

For additional data on tobacco in Kentucky see also the Tobacco Economics Online website:

http://www.uky.edu/Agriculture/TobaccoEcon/

**SEED (Social and Economic Education for Development)** is a program of the Kentucky Cooperative Extension Service at the University of Kentucky. Faculty draw on the resources of the Social and Natural Resources Information Laboratory and professional contacts at the University of Kentucky, other agencies, and community programs throughout the country. For more information contact your local Cooperative Extension office or Dr. Richard C. Maurer, SEED, 500 Garrigus Building, University of Kentucky, Lexington, KY 40546 or call (606) 257-7582.



#### KENTUCKY: BY THE NUMBERS

# ~ Tobacco Change Update ~

# **Allen County**





University of Kentucky, College of Agriculture

October, 2000

Kentucky is the most tobacco-dependent state in the United States. Of the 20 most tobacco-dependent counties in the nation, 17 are located in our state, most of which are located in areas with limited opportunities for off-farm employment. In light of recent changes in this sector, this update provides data comparing tobacco farms and production from the 1992 and most recent 1997 Agricultural Censuses. For more information, see "Overview of Kentucky's Tobacco Economy" by Will Snell and Stephan Goetz at http://www.ca.uky.edu/agc/pubs/aec/aec83/aec83.htm

Tobacco Farms	<b>County</b>	<b>State</b>
Number of Tobacco Farms (1997)	494	44,967
Number of Tobacco Farms (1992)	669	59373
Percent Change in Number of Tobacco Farms (1992-1997)	-26.2%	-24.3
Tobacco Farms as a Percent of all Farms (1997)	45.0%	54.7%
Tobacco Farms as a Percent of all Farms (1992)	56.4%	65.8%
Tobacco Production		
Number of Acres in Tobacco Farms (1997)	1,937	255,053
Number of Acres in Tobacco Farms (1992)	1,998	268,140
Percent Change in the Number of Acres in Tobacco Farms (1992-1997)	-3.1%	-4.9
Pounds of Tobacco Produced (1992)	3,501,103	505,257,589
Pounds of Tobacco Produced (1997)	3,669,387	542,000,404
Percent Change in the Pounds of Tobacco Produced (1992-1997)	-4.6%	-6.8%

These data are from the 1992 and 1997 Agriculture Censuses. More data are available from the National Agricultural Statistics Service website at

#### http://www.nass.usda.gov/census

Data can also be obtained from the Government Information Sharing Project website at http://govinfo.kerr.orst.edu/

For additional data on tobacco in Kentucky see also the Tobacco Economics Online website:

http://www.uky.edu/Agriculture/TobaccoEcon/

**SEED (Social and Economic Education for Development)** is a program of the Kentucky Cooperative Extension Service at the University of Kentucky. Faculty draw on the resources of the Social and Natural Resources Information Laboratory and professional contacts at the University of Kentucky, other agencies, and community programs throughout the country. For more information contact your local Cooperative Extension office or Dr. Richard C. Maurer, SEED, 500 Garrigus Building, University of Kentucky, Lexington, KY 40546 or call (606) 257-7582.



#### KENTUCKY: BY THE NUMBERS

### ~ Tobacco Change Update ~

# **Anderson County**





University of Kentucky, College of Agriculture

October, 2000

Kentucky is the most tobacco-dependent state in the United States. Of the 20 most tobacco-dependent counties in the nation, 17 are located in our state, most of which are located in areas with limited opportunities for off-farm employment. In light of recent changes in this sector, this update provides data comparing tobacco farms and production from the 1992 and most recent 1997 Agricultural Censuses. For more information, see "Overview of Kentucky's Tobacco Economy" by Will Snell and Stephan Goetz at http://www.ca.uky.edu/agc/pubs/aec/aec83/aec83.htm

Tobacco Farms	<b>County</b>	<b>State</b>
Number of Tobacco Farms (1997)	323	44,967
Number of Tobacco Farms (1992)	505	59373
Percent Change in Number of Tobacco Farms (1992-1997)	-36.0%	-24.3
Tobacco Farms as a Percent of all Farms (1997)	46.7%	54.7%
Tobacco Farms as a Percent of all Farms (1992)	65.8%	65.8%
Tobacco Production		
Number of Acres in Tobacco Farms (1997)	1,707	255,053
Number of Acres in Tobacco Farms (1992)	2,220	268,140
Percent Change in the Number of Acres in Tobacco Farms (1992-1997)	-23.1%	-4.9
Pounds of Tobacco Produced (1992)	3,356,291	505,257,589
Pounds of Tobacco Produced (1997)	3,958,293	542,000,404
Percent Change in the Pounds of Tobacco Produced (1992-1997)	-15.2%	-6.8%

These data are from the 1992 and 1997 Agriculture Censuses. More data are available from the National Agricultural Statistics Service website at

#### http://www.nass.usda.gov/census

Data can also be obtained from the Government Information Sharing Project website at http://govinfo.kerr.orst.edu/

For additional data on tobacco in Kentucky see also the Tobacco Economics Online website:

http://www.uky.edu/Agriculture/TobaccoEcon/

**SEED (Social and Economic Education for Development)** is a program of the Kentucky Cooperative Extension Service at the University of Kentucky. Faculty draw on the resources of the Social and Natural Resources Information Laboratory and professional contacts at the University of Kentucky, other agencies, and community programs throughout the country. For more information contact your local Cooperative Extension office or Dr. Richard C. Maurer, SEED, 500 Garrigus Building, University of Kentucky, Lexington, KY 40546 or call (606) 257-7582.



#### KENTUCKY: BY THE NUMBERS

### ~ Tobacco Change Update ~

### **Ballard County**





University of Kentucky, College of Agriculture

October, 2000

Kentucky is the most tobacco-dependent state in the United States. Of the 20 most tobacco-dependent counties in the nation, 17 are located in our state, most of which are located in areas with limited opportunities for off-farm employment. In light of recent changes in this sector, this update provides data comparing tobacco farms and production from the 1992 and most recent 1997 Agricultural Censuses. For more information, see "Overview of Kentucky's Tobacco Economy" by Will Snell and Stephan Goetz at http://www.ca.uky.edu/agc/pubs/aec/aec83/aec83.htm

Tobacco Farms	<b>County</b>	<b>State</b>
Number of Tobacco Farms (1997)	213	44,967
Number of Tobacco Farms (1992)	284	59373
Percent Change in Number of Tobacco Farms (1992-1997)	-25.0%	-24.3
Tobacco Farms as a Percent of all Farms (1997)	44.2%	54.7%
Tobacco Farms as a Percent of all Farms (1992)	61.2%	65.8%
Tobacco Production		
Number of Acres in Tobacco Farms (1997)	1,621	255,053
Number of Acres in Tobacco Farms (1992)	1,506	268,140
Percent Change in the Number of Acres in Tobacco Farms (1992-1997)	7.6%	-4.9
Pounds of Tobacco Produced (1992)	3,287,415	505,257,589
Pounds of Tobacco Produced (1997)	3,290,876	542,000,404
Percent Change in the Pounds of Tobacco Produced (1992-1997)	-0.1%	-6.8%

These data are from the 1992 and 1997 Agriculture Censuses. More data are available from the National Agricultural Statistics Service website at

#### http://www.nass.usda.gov/census

Data can also be obtained from the Government Information Sharing Project website at http://govinfo.kerr.orst.edu/

For additional data on tobacco in Kentucky see also the Tobacco Economics Online website:

http://www.uky.edu/Agriculture/TobaccoEcon/

**SEED (Social and Economic Education for Development)** is a program of the Kentucky Cooperative Extension Service at the University of Kentucky. Faculty draw on the resources of the Social and Natural Resources Information Laboratory and professional contacts at the University of Kentucky, other agencies, and community programs throughout the country. For more information contact your local Cooperative Extension office or Dr. Richard C. Maurer, SEED, 500 Garrigus Building, University of Kentucky, Lexington, KY 40546 or call (606) 257-7582.



#### KENTUCKY: BY THE NUMBERS

### ~ Tobacco Change Update ~

### **Barren County**





University of Kentucky, College of Agriculture

October, 2000

Kentucky is the most tobacco-dependent state in the United States. Of the 20 most tobacco-dependent counties in the nation, 17 are located in our state, most of which are located in areas with limited opportunities for off-farm employment. In light of recent changes in this sector, this update provides data comparing tobacco farms and production from the 1992 and most recent 1997 Agricultural Censuses. For more information, see "Overview of Kentucky's Tobacco Economy" by Will Snell and Stephan Goetz at http://www.ca.uky.edu/agc/pubs/aec/aec83/aec83.htm

Tobacco Farms	<b>County</b>	<b>State</b>
Number of Tobacco Farms (1997)	1,223	44,967
Number of Tobacco Farms (1992)	1,605	59373
Percent Change in Number of Tobacco Farms (1992-1997)	-23.8%	-24.3
Tobacco Farms as a Percent of all Farms (1997)	61.2%	54.7%
Tobacco Farms as a Percent of all Farms (1992)	72.9%	65.8%
Tobacco Production		
Number of Acres in Tobacco Farms (1997)	6,262	255,053
Number of Acres in Tobacco Farms (1992)	6,248	268,140
Percent Change in the Number of Acres in Tobacco Farms (1992-1997)	0.2%	-4.9
Pounds of Tobacco Produced (1992)	12,128,691	505,257,589
Pounds of Tobacco Produced (1997)	12,443,649	542,000,404
Percent Change in the Pounds of Tobacco Produced (1992-1997)	-2.5%	-6.8%

These data are from the 1992 and 1997 Agriculture Censuses. More data are available from the National Agricultural Statistics Service website at

#### http://www.nass.usda.gov/census

Data can also be obtained from the Government Information Sharing Project website at <a href="http://govinfo.kerr.orst.edu/">http://govinfo.kerr.orst.edu/</a>

For additional data on tobacco in Kentucky see also the Tobacco Economics Online website:

http://www.uky.edu/Agriculture/TobaccoEcon/

**SEED (Social and Economic Education for Development)** is a program of the Kentucky Cooperative Extension Service at the University of Kentucky. Faculty draw on the resources of the Social and Natural Resources Information Laboratory and professional contacts at the University of Kentucky, other agencies, and community programs throughout the country. For more information contact your local Cooperative Extension office or Dr. Richard C. Maurer, SEED, 500 Garrigus Building, University of Kentucky, Lexington, KY 40546 or call (606) 257-7582.



#### KENTUCKY: BY THE NUMBERS

### ~ Tobacco Change Update ~

### **Bath County**





University of Kentucky, College of Agriculture

October, 2000

Kentucky is the most tobacco-dependent state in the United States. Of the 20 most tobacco-dependent counties in the nation, 17 are located in our state, most of which are located in areas with limited opportunities for off-farm employment. In light of recent changes in this sector, this update provides data comparing tobacco farms and production from the 1992 and most recent 1997 Agricultural Censuses. For more information, see "Overview of Kentucky's Tobacco Economy" by Will Snell and Stephan Goetz at http://www.ca.uky.edu/agc/pubs/aec/aec83/aec83.htm

Tobacco Farms	<b>County</b>	<b>State</b>
Number of Tobacco Farms (1997)	611	44,967
Number of Tobacco Farms (1992)	714	59373
Percent Change in Number of Tobacco Farms (1992-1997)	-14.4%	-24.3
Tobacco Farms as a Percent of all Farms (1997)	76.5%	54.7%
Tobacco Farms as a Percent of all Farms (1992)	82.6%	65.8%
Tobacco Production		
Number of Acres in Tobacco Farms (1997)	4,585	255,053
Number of Acres in Tobacco Farms (1992)	4,447	268,140
Percent Change in the Number of Acres in Tobacco Farms (1992-1997)	3.1%	-4.9
Pounds of Tobacco Produced (1992)	8,382,315	505,257,589
Pounds of Tobacco Produced (1997)	9,271,731	542,000,404
Percent Change in the Pounds of Tobacco Produced (1992-1997)	-9.6%	-6.8%

These data are from the 1992 and 1997 Agriculture Censuses. More data are available from the National Agricultural Statistics Service website at

#### http://www.nass.usda.gov/census

Data can also be obtained from the Government Information Sharing Project website at <a href="http://govinfo.kerr.orst.edu/">http://govinfo.kerr.orst.edu/</a>

For additional data on tobacco in Kentucky see also the Tobacco Economics Online website:

http://www.uky.edu/Agriculture/TobaccoEcon/

**SEED (Social and Economic Education for Development)** is a program of the Kentucky Cooperative Extension Service at the University of Kentucky. Faculty draw on the resources of the Social and Natural Resources Information Laboratory and professional contacts at the University of Kentucky, other agencies, and community programs throughout the country. For more information contact your local Cooperative Extension office or Dr. Richard C. Maurer, SEED, 500 Garrigus Building, University of Kentucky, Lexington, KY 40546 or call (606) 257-7582.



#### KENTUCKY: BY THE NUMBERS

# ~ Tobacco Change Update ~

### **Bell County**





University of Kentucky, College of Agriculture

October, 2000

Kentucky is the most tobacco-dependent state in the United States. Of the 20 most tobacco-dependent counties in the nation, 17 are located in our state, most of which are located in areas with limited opportunities for off-farm employment. In light of recent changes in this sector, this update provides data comparing tobacco farms and production from the 1992 and most recent 1997 Agricultural Censuses. For more information, see "Overview of Kentucky's Tobacco Economy" by Will Snell and Stephan Goetz at http://www.ca.uky.edu/agc/pubs/aec/aec83/aec83.htm

Tobacco Farms	<b>County</b>	<b>State</b>
Number of Tobacco Farms (1997)	0	44,967
Number of Tobacco Farms (1992)	3	59373
Percent Change in Number of Tobacco Farms (1992-1997)	-100.0%	-24.3
Tobacco Farms as a Percent of all Farms (1997)	0.0%	54.7%
Tobacco Farms as a Percent of all Farms (1992)	4.9%	65.8%
Tobacco Production		
Number of Acres in Tobacco Farms (1997)	0	255,053
Number of Acres in Tobacco Farms (1992)	2	268,140
Percent Change in the Number of Acres in Tobacco Farms (1992-1997)	-100.0%	-4.9
Pounds of Tobacco Produced (1992)	0	505,257,589
Pounds of Tobacco Produced (1997)	3,852	542,000,404
Percent Change in the Pounds of Tobacco Produced (1992-1997)	-100.0%	-6.8%

These data are from the 1992 and 1997 Agriculture Censuses. More data are available from the National Agricultural Statistics Service website at

#### http://www.nass.usda.gov/census

Data can also be obtained from the Government Information Sharing Project website at <a href="http://govinfo.kerr.orst.edu/">http://govinfo.kerr.orst.edu/</a>

For additional data on tobacco in Kentucky see also the Tobacco Economics Online website:

http://www.uky.edu/Agriculture/TobaccoEcon/

**SEED (Social and Economic Education for Development)** is a program of the Kentucky Cooperative Extension Service at the University of Kentucky. Faculty draw on the resources of the Social and Natural Resources Information Laboratory and professional contacts at the University of Kentucky, other agencies, and community programs throughout the country. For more information contact your local Cooperative Extension office or Dr. Richard C. Maurer, SEED, 500 Garrigus Building, University of Kentucky, Lexington, KY 40546 or call (606) 257-7582.



#### KENTUCKY: BY THE NUMBERS

# ~ Tobacco Change Update ~

### **Boone County**





University of Kentucky, College of Agriculture

October, 2000

Kentucky is the most tobacco-dependent state in the United States. Of the 20 most tobacco-dependent counties in the nation, 17 are located in our state, most of which are located in areas with limited opportunities for off-farm employment. In light of recent changes in this sector, this update provides data comparing tobacco farms and production from the 1992 and most recent 1997 Agricultural Censuses. For more information, see "Overview of Kentucky's Tobacco Economy" by Will Snell and Stephan Goetz at http://www.ca.uky.edu/agc/pubs/aec/aec83/aec83.htm

Tobacco Farms	<b>County</b>	<b>State</b>
Number of Tobacco Farms (1997)	392	44,967
Number of Tobacco Farms (1992)	524	59373
Percent Change in Number of Tobacco Farms (1992-1997)	-25.2%	-24.3
Tobacco Farms as a Percent of all Farms (1997)	56.7%	54.7%
Tobacco Farms as a Percent of all Farms (1992)	65.7%	65.8%
Tobacco Production		
Number of Acres in Tobacco Farms (1997)	2,000	255,053
Number of Acres in Tobacco Farms (1992)	1,934	268,140
Percent Change in the Number of Acres in Tobacco Farms (1992-1997)	3.4%	-4.9
Pounds of Tobacco Produced (1992)	4,198,228	505,257,589
Pounds of Tobacco Produced (1997)	4,067,085	542,000,404
Percent Change in the Pounds of Tobacco Produced (1992-1997)	3.2%	-6.8%

These data are from the 1992 and 1997 Agriculture Censuses. More data are available from the National Agricultural Statistics Service website at

#### http://www.nass.usda.gov/census

Data can also be obtained from the Government Information Sharing Project website at http://govinfo.kerr.orst.edu/

For additional data on tobacco in Kentucky see also the Tobacco Economics Online website:

http://www.uky.edu/Agriculture/TobaccoEcon/

**SEED (Social and Economic Education for Development)** is a program of the Kentucky Cooperative Extension Service at the University of Kentucky. Faculty draw on the resources of the Social and Natural Resources Information Laboratory and professional contacts at the University of Kentucky, other agencies, and community programs throughout the country. For more information contact your local Cooperative Extension office or Dr. Richard C. Maurer, SEED, 500 Garrigus Building, University of Kentucky, Lexington, KY 40546 or call (606) 257-7582.



#### KENTUCKY: BY THE NUMBERS

### ~ Tobacco Change Update ~

# **Bourbon County**





University of Kentucky, College of Agriculture

October, 2000

Kentucky is the most tobacco-dependent state in the United States. Of the 20 most tobacco-dependent counties in the nation, 17 are located in our state, most of which are located in areas with limited opportunities for off-farm employment. In light of recent changes in this sector, this update provides data comparing tobacco farms and production from the 1992 and most recent 1997 Agricultural Censuses. For more information, see "Overview of Kentucky's Tobacco Economy" by Will Snell and Stephan Goetz at http://www.ca.uky.edu/agc/pubs/aec/aec83/aec83.htm

Tobacco Farms	<b>County</b>	<b>State</b>
Number of Tobacco Farms (1997)	587	44,967
Number of Tobacco Farms (1992)	760	59373
Percent Change in Number of Tobacco Farms (1992-1997)	-22.8%	-24.3
Tobacco Farms as a Percent of all Farms (1997)	64.5%	54.7%
Tobacco Farms as a Percent of all Farms (1992)	74.1%	65.8%
Tobacco Production		
Number of Acres in Tobacco Farms (1997)	7,420	255,053
Number of Acres in Tobacco Farms (1992)	7,769	268,140
Percent Change in the Number of Acres in Tobacco Farms (1992-1997)	-4.5%	-4.9
Pounds of Tobacco Produced (1992)	14,702,378	505,257,589
Pounds of Tobacco Produced (1997)	17,440,776	542,000,404
Percent Change in the Pounds of Tobacco Produced (1992-1997)	-15.7%	-6.8%

These data are from the 1992 and 1997 Agriculture Censuses. More data are available from the National Agricultural Statistics Service website at

#### http://www.nass.usda.gov/census

Data can also be obtained from the Government Information Sharing Project website at <a href="http://govinfo.kerr.orst.edu/">http://govinfo.kerr.orst.edu/</a>

For additional data on tobacco in Kentucky see also the Tobacco Economics Online website:

http://www.uky.edu/Agriculture/TobaccoEcon/

**SEED (Social and Economic Education for Development)** is a program of the Kentucky Cooperative Extension Service at the University of Kentucky. Faculty draw on the resources of the Social and Natural Resources Information Laboratory and professional contacts at the University of Kentucky, other agencies, and community programs throughout the country. For more information contact your local Cooperative Extension office or Dr. Richard C. Maurer, SEED, 500 Garrigus Building, University of Kentucky, Lexington, KY 40546 or call (606) 257-7582.



#### KENTUCKY: BY THE NUMBERS

### ~ Tobacco Change Update ~

### **Boyd County**





University of Kentucky, College of Agriculture

October, 2000

Kentucky is the most tobacco-dependent state in the United States. Of the 20 most tobacco-dependent counties in the nation, 17 are located in our state, most of which are located in areas with limited opportunities for off-farm employment. In light of recent changes in this sector, this update provides data comparing tobacco farms and production from the 1992 and most recent 1997 Agricultural Censuses. For more information, see "Overview of Kentucky's Tobacco Economy" by Will Snell and Stephan Goetz at http://www.ca.uky.edu/agc/pubs/aec/aec83/aec83.htm

Tobacco Farms	<b>County</b>	<b>State</b>
Number of Tobacco Farms (1997)	19	44,967
Number of Tobacco Farms (1992)	20	59373
Percent Change in Number of Tobacco Farms (1992-1997)	-5.0%	-24.3
Tobacco Farms as a Percent of all Farms (1997)	9.2%	54.7%
Tobacco Farms as a Percent of all Farms (1992)	9.4%	65.8%
Tobacco Production		
Number of Acres in Tobacco Farms (1997)	52	255,053
Number of Acres in Tobacco Farms (1992)	52	268,140
Percent Change in the Number of Acres in Tobacco Farms (1992-1997)	0.0%	-4.9
Pounds of Tobacco Produced (1992)	58,353	505,257,589
Pounds of Tobacco Produced (1997)	77,867	542,000,404
Percent Change in the Pounds of Tobacco Produced (1992-1997)	-25.1%	-6.8%

These data are from the 1992 and 1997 Agriculture Censuses. More data are available from the National Agricultural Statistics Service website at

#### http://www.nass.usda.gov/census

Data can also be obtained from the Government Information Sharing Project website at http://govinfo.kerr.orst.edu/

For additional data on tobacco in Kentucky see also the Tobacco Economics Online website:

http://www.uky.edu/Agriculture/TobaccoEcon/

**SEED (Social and Economic Education for Development)** is a program of the Kentucky Cooperative Extension Service at the University of Kentucky. Faculty draw on the resources of the Social and Natural Resources Information Laboratory and professional contacts at the University of Kentucky, other agencies, and community programs throughout the country. For more information contact your local Cooperative Extension office or Dr. Richard C. Maurer, SEED, 500 Garrigus Building, University of Kentucky, Lexington, KY 40546 or call (606) 257-7582.



#### KENTUCKY: BY THE NUMBERS

# ~ Tobacco Change Update ~

### **Boyle County**





University of Kentucky, College of Agriculture

October, 2000

Kentucky is the most tobacco-dependent state in the United States. Of the 20 most tobacco-dependent counties in the nation, 17 are located in our state, most of which are located in areas with limited opportunities for off-farm employment. In light of recent changes in this sector, this update provides data comparing tobacco farms and production from the 1992 and most recent 1997 Agricultural Censuses. For more information, see "Overview of Kentucky's Tobacco Economy" by Will Snell and Stephan Goetz at http://www.ca.uky.edu/agc/pubs/aec/aec83/aec83.htm

Tobacco Farms	<b>County</b>	<b>State</b>
Number of Tobacco Farms (1997)	395	44,967
Number of Tobacco Farms (1992)	522	59373
Percent Change in Number of Tobacco Farms (1992-1997)	-24.3%	-24.3
Tobacco Farms as a Percent of all Farms (1997)	58.7%	54.7%
Tobacco Farms as a Percent of all Farms (1992)	70.4%	65.8%
Tobacco Production		
Number of Acres in Tobacco Farms (1997)	2,712	255,053
Number of Acres in Tobacco Farms (1992)	2,826	268,140
Percent Change in the Number of Acres in Tobacco Farms (1992-1997)	-4.0%	-4.9
Pounds of Tobacco Produced (1992)	5,311,134	505,257,589
Pounds of Tobacco Produced (1997)	5,558,264	542,000,404
Percent Change in the Pounds of Tobacco Produced (1992-1997)	-4.4%	-6.8%

These data are from the 1992 and 1997 Agriculture Censuses. More data are available from the National Agricultural Statistics Service website at

#### http://www.nass.usda.gov/census

Data can also be obtained from the Government Information Sharing Project website at <a href="http://govinfo.kerr.orst.edu/">http://govinfo.kerr.orst.edu/</a>

For additional data on tobacco in Kentucky see also the Tobacco Economics Online website:

http://www.uky.edu/Agriculture/TobaccoEcon/

**SEED (Social and Economic Education for Development)** is a program of the Kentucky Cooperative Extension Service at the University of Kentucky. Faculty draw on the resources of the Social and Natural Resources Information Laboratory and professional contacts at the University of Kentucky, other agencies, and community programs throughout the country. For more information contact your local Cooperative Extension office or Dr. Richard C. Maurer, SEED, 500 Garrigus Building, University of Kentucky, Lexington, KY 40546 or call (606) 257-7582.



#### KENTUCKY: BY THE NUMBERS

# ~ Tobacco Change Update ~

### **Bracken County**





University of Kentucky, College of Agriculture

October, 2000

Kentucky is the most tobacco-dependent state in the United States. Of the 20 most tobacco-dependent counties in the nation, 17 are located in our state, most of which are located in areas with limited opportunities for off-farm employment. In light of recent changes in this sector, this update provides data comparing tobacco farms and production from the 1992 and most recent 1997 Agricultural Censuses. For more information, see "Overview of Kentucky's Tobacco Economy" by Will Snell and Stephan Goetz at http://www.ca.uky.edu/agc/pubs/aec/aec83/aec83.htm

Tobacco Farms	<b>County</b>	<b>State</b>
Number of Tobacco Farms (1997)	488	44,967
Number of Tobacco Farms (1992)	558	59373
Percent Change in Number of Tobacco Farms (1992-1997)	-12.5%	-24.3
Tobacco Farms as a Percent of all Farms (1997)	74.4%	54.7%
Tobacco Farms as a Percent of all Farms (1992)	79.4%	65.8%
Tobacco Production		
Number of Acres in Tobacco Farms (1997)	3,954	255,053
Number of Acres in Tobacco Farms (1992)	3,621	268,140
Percent Change in the Number of Acres in Tobacco Farms (1992-1997)	9.2%	-4.9
Pounds of Tobacco Produced (1992)	8,492,533	505,257,589
Pounds of Tobacco Produced (1997)	7,910,844	542,000,404
Percent Change in the Pounds of Tobacco Produced (1992-1997)	7.4%	-6.8%

These data are from the 1992 and 1997 Agriculture Censuses. More data are available from the National Agricultural Statistics Service website at

#### http://www.nass.usda.gov/census

Data can also be obtained from the Government Information Sharing Project website at <a href="http://govinfo.kerr.orst.edu/">http://govinfo.kerr.orst.edu/</a>

For additional data on tobacco in Kentucky see also the Tobacco Economics Online website:

http://www.uky.edu/Agriculture/TobaccoEcon/

**SEED (Social and Economic Education for Development)** is a program of the Kentucky Cooperative Extension Service at the University of Kentucky. Faculty draw on the resources of the Social and Natural Resources Information Laboratory and professional contacts at the University of Kentucky, other agencies, and community programs throughout the country. For more information contact your local Cooperative Extension office or Dr. Richard C. Maurer, SEED, 500 Garrigus Building, University of Kentucky, Lexington, KY 40546 or call (606) 257-7582.



#### KENTUCKY: BY THE NUMBERS

# ~ Tobacco Change Update ~

### **Breathitt County**





University of Kentucky, College of Agriculture

October, 2000

Kentucky is the most tobacco-dependent state in the United States. Of the 20 most tobacco-dependent counties in the nation, 17 are located in our state, most of which are located in areas with limited opportunities for off-farm employment. In light of recent changes in this sector, this update provides data comparing tobacco farms and production from the 1992 and most recent 1997 Agricultural Censuses. For more information, see "Overview of Kentucky's Tobacco Economy" by Will Snell and Stephan Goetz at http://www.ca.uky.edu/agc/pubs/aec/aec83/aec83.htm

Tobacco Farms	<b>County</b>	<b>State</b>
Number of Tobacco Farms (1997)	151	44,967
Number of Tobacco Farms (1992)	229	59373
Percent Change in Number of Tobacco Farms (1992-1997)	-34.1%	-24.3
Tobacco Farms as a Percent of all Farms (1997)	78.2%	54.7%
Tobacco Farms as a Percent of all Farms (1992)	83.0%	65.8%
Tobacco Production		
Number of Acres in Tobacco Farms (1997)	461	255,053
Number of Acres in Tobacco Farms (1992)	741	268,140
Percent Change in the Number of Acres in Tobacco Farms (1992-1997)	-37.8%	-4.9
Pounds of Tobacco Produced (1992)	635,027	505,257,589
Pounds of Tobacco Produced (1997)	1,068,047	542,000,404
Percent Change in the Pounds of Tobacco Produced (1992-1997)	-40.5%	-6.8%

These data are from the 1992 and 1997 Agriculture Censuses. More data are available from the National Agricultural Statistics Service website at

#### http://www.nass.usda.gov/census

Data can also be obtained from the Government Information Sharing Project website at http://govinfo.kerr.orst.edu/

For additional data on tobacco in Kentucky see also the Tobacco Economics Online website:

http://www.uky.edu/Agriculture/TobaccoEcon/

**SEED (Social and Economic Education for Development)** is a program of the Kentucky Cooperative Extension Service at the University of Kentucky. Faculty draw on the resources of the Social and Natural Resources Information Laboratory and professional contacts at the University of Kentucky, other agencies, and community programs throughout the country. For more information contact your local Cooperative Extension office or Dr. Richard C. Maurer, SEED, 500 Garrigus Building, University of Kentucky, Lexington, KY 40546 or call (606) 257-7582.



#### KENTUCKY: BY THE NUMBERS

# ~ Tobacco Change Update ~

# **Breckinridge County**





University of Kentucky, College of Agriculture

October, 2000

Kentucky is the most tobacco-dependent state in the United States. Of the 20 most tobacco-dependent counties in the nation, 17 are located in our state, most of which are located in areas with limited opportunities for off-farm employment. In light of recent changes in this sector, this update provides data comparing tobacco farms and production from the 1992 and most recent 1997 Agricultural Censuses. For more information, see "Overview of Kentucky's Tobacco Economy" by Will Snell and Stephan Goetz at http://www.ca.uky.edu/agc/pubs/aec/aec83/aec83.htm

Tobacco Farms	<b>County</b>	<b>State</b>
Number of Tobacco Farms (1997)	900	44,967
Number of Tobacco Farms (1992)	1,160	59373
Percent Change in Number of Tobacco Farms (1992-1997)	-22.4%	-24.3
Tobacco Farms as a Percent of all Farms (1997)	65.3%	54.7%
Tobacco Farms as a Percent of all Farms (1992)	78.8%	65.8%
Tobacco Production		
Number of Acres in Tobacco Farms (1997)	4,079	255,053
Number of Acres in Tobacco Farms (1992)	4,435	268,140
Percent Change in the Number of Acres in Tobacco Farms (1992-1997)	-8.0%	-4.9
Pounds of Tobacco Produced (1992)	8,124,415	505,257,589
Pounds of Tobacco Produced (1997)	9,120,338	542,000,404
Percent Change in the Pounds of Tobacco Produced (1992-1997)	-10.9%	-6.8%

These data are from the 1992 and 1997 Agriculture Censuses. More data are available from the National Agricultural Statistics Service website at

#### http://www.nass.usda.gov/census

Data can also be obtained from the Government Information Sharing Project website at <a href="http://govinfo.kerr.orst.edu/">http://govinfo.kerr.orst.edu/</a>

For additional data on tobacco in Kentucky see also the Tobacco Economics Online website:

http://www.uky.edu/Agriculture/TobaccoEcon/

**SEED (Social and Economic Education for Development)** is a program of the Kentucky Cooperative Extension Service at the University of Kentucky. Faculty draw on the resources of the Social and Natural Resources Information Laboratory and professional contacts at the University of Kentucky, other agencies, and community programs throughout the country. For more information contact your local Cooperative Extension office or Dr. Richard C. Maurer, SEED, 500 Garrigus Building, University of Kentucky, Lexington, KY 40546 or call (606) 257-7582.



#### KENTUCKY: BY THE NUMBERS

### ~ Tobacco Change Update ~

### **Bullitt County**





University of Kentucky, College of Agriculture

October, 2000

Kentucky is the most tobacco-dependent state in the United States. Of the 20 most tobacco-dependent counties in the nation, 17 are located in our state, most of which are located in areas with limited opportunities for off-farm employment. In light of recent changes in this sector, this update provides data comparing tobacco farms and production from the 1992 and most recent 1997 Agricultural Censuses. For more information, see "Overview of Kentucky's Tobacco Economy" by Will Snell and Stephan Goetz at http://www.ca.uky.edu/agc/pubs/aec/aec83/aec83.htm

Tobacco Farms	<b>County</b>	<b>State</b>
Number of Tobacco Farms (1997)	172	44,967
Number of Tobacco Farms (1992)	273	59373
Percent Change in Number of Tobacco Farms (1992-1997)	-37.0%	-24.3
Tobacco Farms as a Percent of all Farms (1997)	30.5%	54.7%
Tobacco Farms as a Percent of all Farms (1992)	45.6%	65.8%
Tobacco Production		
Number of Acres in Tobacco Farms (1997)	648	255,053
Number of Acres in Tobacco Farms (1992)	777	268,140
Percent Change in the Number of Acres in Tobacco Farms (1992-1997)	-16.6%	-4.9
Pounds of Tobacco Produced (1992)	1,208,573	505,257,589
Pounds of Tobacco Produced (1997)	1,563,813	542,000,404
Percent Change in the Pounds of Tobacco Produced (1992-1997)	-22.7%	-6.8%

These data are from the 1992 and 1997 Agriculture Censuses. More data are available from the National Agricultural Statistics Service website at

#### http://www.nass.usda.gov/census

Data can also be obtained from the Government Information Sharing Project website at http://govinfo.kerr.orst.edu/

For additional data on tobacco in Kentucky see also the Tobacco Economics Online website:

http://www.uky.edu/Agriculture/TobaccoEcon/

**SEED (Social and Economic Education for Development)** is a program of the Kentucky Cooperative Extension Service at the University of Kentucky. Faculty draw on the resources of the Social and Natural Resources Information Laboratory and professional contacts at the University of Kentucky, other agencies, and community programs throughout the country. For more information contact your local Cooperative Extension office or Dr. Richard C. Maurer, SEED, 500 Garrigus Building, University of Kentucky, Lexington, KY 40546 or call (606) 257-7582.



#### KENTUCKY: BY THE NUMBERS

### ~ Tobacco Change Update ~

### **Butler County**





University of Kentucky, College of Agriculture

October, 2000

Kentucky is the most tobacco-dependent state in the United States. Of the 20 most tobacco-dependent counties in the nation, 17 are located in our state, most of which are located in areas with limited opportunities for off-farm employment. In light of recent changes in this sector, this update provides data comparing tobacco farms and production from the 1992 and most recent 1997 Agricultural Censuses. For more information, see "Overview of Kentucky's Tobacco Economy" by Will Snell and Stephan Goetz at http://www.ca.uky.edu/agc/pubs/aec/aec83/aec83.htm

Tobacco Farms	<b>County</b>	<b>State</b>
Number of Tobacco Farms (1997)	156	44,967
Number of Tobacco Farms (1992)	227	59373
Percent Change in Number of Tobacco Farms (1992-1997)	-31.3%	-24.3
Tobacco Farms as a Percent of all Farms (1997)	22.3%	54.7%
Tobacco Farms as a Percent of all Farms (1992)	33.8%	65.8%
Tobacco Production		
Number of Acres in Tobacco Farms (1997)	467	255,053
Number of Acres in Tobacco Farms (1992)	673	268,140
Percent Change in the Number of Acres in Tobacco Farms (1992-1997)	-30.6%	-4.9
Pounds of Tobacco Produced (1992)	932,120	505,257,589
Pounds of Tobacco Produced (1997)	1,140,083	542,000,404
Percent Change in the Pounds of Tobacco Produced (1992-1997)	-18.2%	-6.8%

These data are from the 1992 and 1997 Agriculture Censuses. More data are available from the National Agricultural Statistics Service website at

#### http://www.nass.usda.gov/census

Data can also be obtained from the Government Information Sharing Project website at http://govinfo.kerr.orst.edu/

For additional data on tobacco in Kentucky see also the Tobacco Economics Online website:

http://www.uky.edu/Agriculture/TobaccoEcon/

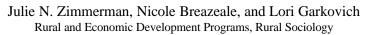
**SEED (Social and Economic Education for Development)** is a program of the Kentucky Cooperative Extension Service at the University of Kentucky. Faculty draw on the resources of the Social and Natural Resources Information Laboratory and professional contacts at the University of Kentucky, other agencies, and community programs throughout the country. For more information contact your local Cooperative Extension office or Dr. Richard C. Maurer, SEED, 500 Garrigus Building, University of Kentucky, Lexington, KY 40546 or call (606) 257-7582.



#### KENTUCKY: BY THE NUMBERS

### ~ Tobacco Change Update ~

# **Caldwell County**





University of Kentucky, College of Agriculture

October, 2000

Kentucky is the most tobacco-dependent state in the United States. Of the 20 most tobacco-dependent counties in the nation, 17 are located in our state, most of which are located in areas with limited opportunities for off-farm employment. In light of recent changes in this sector, this update provides data comparing tobacco farms and production from the 1992 and most recent 1997 Agricultural Censuses. For more information, see "Overview of Kentucky's Tobacco Economy" by Will Snell and Stephan Goetz at http://www.ca.uky.edu/agc/pubs/aec/aec83/aec83.htm

Tobacco Farms	<b>County</b>	<b>State</b>
Number of Tobacco Farms (1997)	154	44,967
Number of Tobacco Farms (1992)	228	59373
Percent Change in Number of Tobacco Farms (1992-1997)	-32.5%	-24.3
Tobacco Farms as a Percent of all Farms (1997)	25.3%	54.7%
Tobacco Farms as a Percent of all Farms (1992)	42.7%	65.8%
Tobacco Production		
Number of Acres in Tobacco Farms (1997)	962	255,053
Number of Acres in Tobacco Farms (1992)	987	268,140
Percent Change in the Number of Acres in Tobacco Farms (1992-1997)	-2.5%	-4.9
Pounds of Tobacco Produced (1992)	2,064,274	505,257,589
Pounds of Tobacco Produced (1997)	2,170,960	542,000,404
Percent Change in the Pounds of Tobacco Produced (1992-1997)	-4.9%	-6.8%

These data are from the 1992 and 1997 Agriculture Censuses. More data are available from the National Agricultural Statistics Service website at

#### http://www.nass.usda.gov/census

Data can also be obtained from the Government Information Sharing Project website at http://govinfo.kerr.orst.edu/

For additional data on tobacco in Kentucky see also the Tobacco Economics Online website:

http://www.uky.edu/Agriculture/TobaccoEcon/

**SEED (Social and Economic Education for Development)** is a program of the Kentucky Cooperative Extension Service at the University of Kentucky. Faculty draw on the resources of the Social and Natural Resources Information Laboratory and professional contacts at the University of Kentucky, other agencies, and community programs throughout the country. For more information contact your local Cooperative Extension office or Dr. Richard C. Maurer, SEED, 500 Garrigus Building, University of Kentucky, Lexington, KY 40546 or call (606) 257-7582.



#### KENTUCKY: BY THE NUMBERS

### ~ Tobacco Change Update ~

# **Calloway County**





University of Kentucky, College of Agriculture

October, 2000

Kentucky is the most tobacco-dependent state in the United States. Of the 20 most tobacco-dependent counties in the nation, 17 are located in our state, most of which are located in areas with limited opportunities for off-farm employment. In light of recent changes in this sector, this update provides data comparing tobacco farms and production from the 1992 and most recent 1997 Agricultural Censuses. For more information, see "Overview of Kentucky's Tobacco Economy" by Will Snell and Stephan Goetz at http://www.ca.uky.edu/agc/pubs/aec/aec83/aec83.htm

Tobacco Farms	<b>County</b>	<b>State</b>
Number of Tobacco Farms (1997)	287	44,967
Number of Tobacco Farms (1992)	351	59373
Percent Change in Number of Tobacco Farms (1992-1997)	-18.2%	-24.3
Tobacco Farms as a Percent of all Farms (1997)	38.3%	54.7%
Tobacco Farms as a Percent of all Farms (1992)	50.6%	65.8%
Tobacco Production		
Number of Acres in Tobacco Farms (1997)	2,031	255,053
Number of Acres in Tobacco Farms (1992)	1,632	268,140
Percent Change in the Number of Acres in Tobacco Farms (1992-1997)	24.4%	-4.9
Pounds of Tobacco Produced (1992)	5,352,926	505,257,589
Pounds of Tobacco Produced (1997)	3,720,944	542,000,404
Percent Change in the Pounds of Tobacco Produced (1992-1997)	43.9%	-6.8%

These data are from the 1992 and 1997 Agriculture Censuses. More data are available from the National Agricultural Statistics Service website at

#### http://www.nass.usda.gov/census

Data can also be obtained from the Government Information Sharing Project website at <a href="http://govinfo.kerr.orst.edu/">http://govinfo.kerr.orst.edu/</a>

For additional data on tobacco in Kentucky see also the Tobacco Economics Online website:

http://www.uky.edu/Agriculture/TobaccoEcon/

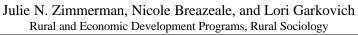
**SEED (Social and Economic Education for Development)** is a program of the Kentucky Cooperative Extension Service at the University of Kentucky. Faculty draw on the resources of the Social and Natural Resources Information Laboratory and professional contacts at the University of Kentucky, other agencies, and community programs throughout the country. For more information contact your local Cooperative Extension office or Dr. Richard C. Maurer, SEED, 500 Garrigus Building, University of Kentucky, Lexington, KY 40546 or call (606) 257-7582.



#### KENTUCKY: BY THE NUMBERS

# ~ Tobacco Change Update ~

### **Campbell County**





University of Kentucky, College of Agriculture

October, 2000

Kentucky is the most tobacco-dependent state in the United States. Of the 20 most tobacco-dependent counties in the nation, 17 are located in our state, most of which are located in areas with limited opportunities for off-farm employment. In light of recent changes in this sector, this update provides data comparing tobacco farms and production from the 1992 and most recent 1997 Agricultural Censuses. For more information, see "Overview of Kentucky's Tobacco Economy" by Will Snell and Stephan Goetz at http://www.ca.uky.edu/agc/pubs/aec/aec83/aec83.htm

Tobacco Farms	<b>County</b>	<b>State</b>
Number of Tobacco Farms (1997)	155	44,967
Number of Tobacco Farms (1992)	205	59373
Percent Change in Number of Tobacco Farms (1992-1997)	-24.4%	-24.3
Tobacco Farms as a Percent of all Farms (1997)	30.8%	54.7%
Tobacco Farms as a Percent of all Farms (1992)	38.5%	65.8%
Tobacco Production		
Number of Acres in Tobacco Farms (1997)	457	255,053
Number of Acres in Tobacco Farms (1992)	531	268,140
Percent Change in the Number of Acres in Tobacco Farms (1992-1997)	-13.9%	-4.9
Pounds of Tobacco Produced (1992)	1,020,416	505,257,589
Pounds of Tobacco Produced (1997)	1,120,704	542,000,404
Percent Change in the Pounds of Tobacco Produced (1992-1997)	-8.9%	-6.8%

These data are from the 1992 and 1997 Agriculture Censuses. More data are available from the National Agricultural Statistics Service website at

#### http://www.nass.usda.gov/census

Data can also be obtained from the Government Information Sharing Project website at <a href="http://govinfo.kerr.orst.edu/">http://govinfo.kerr.orst.edu/</a>

For additional data on tobacco in Kentucky see also the Tobacco Economics Online website:

http://www.uky.edu/Agriculture/TobaccoEcon/

**SEED (Social and Economic Education for Development)** is a program of the Kentucky Cooperative Extension Service at the University of Kentucky. Faculty draw on the resources of the Social and Natural Resources Information Laboratory and professional contacts at the University of Kentucky, other agencies, and community programs throughout the country. For more information contact your local Cooperative Extension office or Dr. Richard C. Maurer, SEED, 500 Garrigus Building, University of Kentucky, Lexington, KY 40546 or call (606) 257-7582.



#### KENTUCKY: BY THE NUMBERS

### ~ Tobacco Change Update ~

### **Carlisle County**





University of Kentucky, College of Agriculture

October, 2000

Kentucky is the most tobacco-dependent state in the United States. Of the 20 most tobacco-dependent counties in the nation, 17 are located in our state, most of which are located in areas with limited opportunities for off-farm employment. In light of recent changes in this sector, this update provides data comparing tobacco farms and production from the 1992 and most recent 1997 Agricultural Censuses. For more information, see "Overview of Kentucky's Tobacco Economy" by Will Snell and Stephan Goetz at http://www.ca.uky.edu/agc/pubs/aec/aec83/aec83.htm

Tobacco Farms	<b>County</b>	<b>State</b>
Number of Tobacco Farms (1997)	81	44,967
Number of Tobacco Farms (1992)	119	59373
Percent Change in Number of Tobacco Farms (1992-1997)	-31.9%	-24.3
Tobacco Farms as a Percent of all Farms (1997)	25.1%	54.7%
Tobacco Farms as a Percent of all Farms (1992)	37.2%	65.8%
Tobacco Production		
Number of Acres in Tobacco Farms (1997)	419	255,053
Number of Acres in Tobacco Farms (1992)	436	268,140
Percent Change in the Number of Acres in Tobacco Farms (1992-1997)	-3.9%	-4.9
Pounds of Tobacco Produced (1992)	1,021,281	505,257,589
Pounds of Tobacco Produced (1997)	928,301	542,000,404
Percent Change in the Pounds of Tobacco Produced (1992-1997)	10.0%	-6.8%

These data are from the 1992 and 1997 Agriculture Censuses. More data are available from the National Agricultural Statistics Service website at

#### http://www.nass.usda.gov/census

Data can also be obtained from the Government Information Sharing Project website at <a href="http://govinfo.kerr.orst.edu/">http://govinfo.kerr.orst.edu/</a>

For additional data on tobacco in Kentucky see also the Tobacco Economics Online website:

http://www.uky.edu/Agriculture/TobaccoEcon/

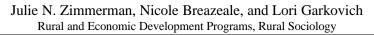
**SEED (Social and Economic Education for Development)** is a program of the Kentucky Cooperative Extension Service at the University of Kentucky. Faculty draw on the resources of the Social and Natural Resources Information Laboratory and professional contacts at the University of Kentucky, other agencies, and community programs throughout the country. For more information contact your local Cooperative Extension office or Dr. Richard C. Maurer, SEED, 500 Garrigus Building, University of Kentucky, Lexington, KY 40546 or call (606) 257-7582.



#### KENTUCKY: BY THE NUMBERS

### ~ Tobacco Change Update ~

# **Carroll County**





University of Kentucky, College of Agriculture

Kentucky is the most tobacco-dependent state in the United States. Of the 20 most tobaccodependent counties in the nation, 17 are located in our state, most of which are located in areas with limited opportunities for off-farm employment. In light of recent changes in this sector, this update provides data comparing tobacco farms and production from the 1992 and most recent 1997 Agricultural Censuses. For more information, see "Overview of Kentucky's Tobacco Economy" by Will Snell and Stephan Goetz at http://www.ca.uky.edu/agc/pubs/aec/aec83/aec83.htm

Tobacco Farms	<b>County</b>	<b>State</b>
Number of Tobacco Farms (1997)	234	44,967
Number of Tobacco Farms (1992)	292	59373
Percent Change in Number of Tobacco Farms (1992-1997)	-19.9%	-24.3
Tobacco Farms as a Percent of all Farms (1997)	72.2%	54.7%
Tobacco Farms as a Percent of all Farms (1992)	80.0%	65.8%
Tobacco Production		
Number of Acres in Tobacco Farms (1997)	2,018	255,053
Number of Acres in Tobacco Farms (1992)	1,976	268,140
Percent Change in the Number of Acres in Tobacco Farms (1992-1997)	2.1%	-4.9
Pounds of Tobacco Produced (1992)	3,977,397	505,257,589
Pounds of Tobacco Produced (1997)	3,944,982	542,000,404
Percent Change in the Pounds of Tobacco Produced (1992-1997)	0.8%	-6.8%

These data are from the 1992 and 1997 Agriculture Censuses. More data are available from the National Agricultural Statistics Service website at

#### http://www.nass.usda.gov/census

Data can also be obtained from the Government Information Sharing Project website at http://govinfo.kerr.orst.edu/

For additional data on tobacco in Kentucky see also the Tobacco Economics Online website:

http://www.uky.edu/Agriculture/TobaccoEcon/

SEED (Social and Economic Education for Development) is a program of the Kentucky Cooperative Extension Service at the University of Kentucky. Faculty draw on the resources of the Social and Natural Resources Information Laboratory and professional contacts at the University of Kentucky, other agencies, and community programs throughout the country. For more information contact your local Cooperative Extension office or Dr. Richard C. Maurer, SEED, 500 Garrigus Building, University of Kentucky, Lexington, KY 40546 or call (606) 257-7582.



#### KENTUCKY: BY THE NUMBERS

### ~ Tobacco Change Update ~

### **Carter County**





University of Kentucky, College of Agriculture

October, 2000

Kentucky is the most tobacco-dependent state in the United States. Of the 20 most tobacco-dependent counties in the nation, 17 are located in our state, most of which are located in areas with limited opportunities for off-farm employment. In light of recent changes in this sector, this update provides data comparing tobacco farms and production from the 1992 and most recent 1997 Agricultural Censuses. For more information, see "Overview of Kentucky's Tobacco Economy" by Will Snell and Stephan Goetz at http://www.ca.uky.edu/agc/pubs/aec/aec83/aec83.htm

Tobacco Farms	<b>County</b>	<b>State</b>
Number of Tobacco Farms (1997)	564	44,967
Number of Tobacco Farms (1992)	750	59373
Percent Change in Number of Tobacco Farms (1992-1997)	-24.8%	-24.3
Tobacco Farms as a Percent of all Farms (1997)	64.7%	54.7%
Tobacco Farms as a Percent of all Farms (1992)	76.1%	65.8%
Tobacco Production		
Number of Acres in Tobacco Farms (1997)	1,963	255,053
Number of Acres in Tobacco Farms (1992)	2,273	268,140
Percent Change in the Number of Acres in Tobacco Farms (1992-1997)	-13.6%	-4.9
Pounds of Tobacco Produced (1992)	3,433,190	505,257,589
Pounds of Tobacco Produced (1997)	4,185,755	542,000,404
Percent Change in the Pounds of Tobacco Produced (1992-1997)	-18.0%	-6.8%

These data are from the 1992 and 1997 Agriculture Censuses. More data are available from the National Agricultural Statistics Service website at

#### http://www.nass.usda.gov/census

Data can also be obtained from the Government Information Sharing Project website at <a href="http://govinfo.kerr.orst.edu/">http://govinfo.kerr.orst.edu/</a>

For additional data on tobacco in Kentucky see also the Tobacco Economics Online website:

http://www.uky.edu/Agriculture/TobaccoEcon/

**SEED (Social and Economic Education for Development)** is a program of the Kentucky Cooperative Extension Service at the University of Kentucky. Faculty draw on the resources of the Social and Natural Resources Information Laboratory and professional contacts at the University of Kentucky, other agencies, and community programs throughout the country. For more information contact your local Cooperative Extension office or Dr. Richard C. Maurer, SEED, 500 Garrigus Building, University of Kentucky, Lexington, KY 40546 or call (606) 257-7582.



#### KENTUCKY: BY THE NUMBERS

### ~ Tobacco Change Update ~

# **Casey County**





University of Kentucky, College of Agriculture

October, 2000

Kentucky is the most tobacco-dependent state in the United States. Of the 20 most tobacco-dependent counties in the nation, 17 are located in our state, most of which are located in areas with limited opportunities for off-farm employment. In light of recent changes in this sector, this update provides data comparing tobacco farms and production from the 1992 and most recent 1997 Agricultural Censuses. For more information, see "Overview of Kentucky's Tobacco Economy" by Will Snell and Stephan Goetz at http://www.ca.uky.edu/agc/pubs/aec/aec83/aec83.htm

Tobacco Farms	<b>County</b>	<b>State</b>
Number of Tobacco Farms (1997)	909	44,967
Number of Tobacco Farms (1992)	1,135	59373
Percent Change in Number of Tobacco Farms (1992-1997)	-19.9%	-24.3
Tobacco Farms as a Percent of all Farms (1997)	68.2%	54.7%
Tobacco Farms as a Percent of all Farms (1992)	76.2%	65.8%
Tobacco Production		
Number of Acres in Tobacco Farms (1997)	3,972	255,053
Number of Acres in Tobacco Farms (1992)	3,600	268,140
Percent Change in the Number of Acres in Tobacco Farms (1992-1997)	10.3%	-4.9
Pounds of Tobacco Produced (1992)	7,463,931	505,257,589
Pounds of Tobacco Produced (1997)	6,474,432	542,000,404
Percent Change in the Pounds of Tobacco Produced (1992-1997)	15.3%	-6.8%

These data are from the 1992 and 1997 Agriculture Censuses. More data are available from the National Agricultural Statistics Service website at

#### http://www.nass.usda.gov/census

Data can also be obtained from the Government Information Sharing Project website at http://govinfo.kerr.orst.edu/

For additional data on tobacco in Kentucky see also the Tobacco Economics Online website:

http://www.uky.edu/Agriculture/TobaccoEcon/

**SEED (Social and Economic Education for Development)** is a program of the Kentucky Cooperative Extension Service at the University of Kentucky. Faculty draw on the resources of the Social and Natural Resources Information Laboratory and professional contacts at the University of Kentucky, other agencies, and community programs throughout the country. For more information contact your local Cooperative Extension office or Dr. Richard C. Maurer, SEED, 500 Garrigus Building, University of Kentucky, Lexington, KY 40546 or call (606) 257-7582.



#### KENTUCKY: BY THE NUMBERS

### ~ Tobacco Change Update ~

# **Christian County**





University of Kentucky, College of Agriculture

October, 2000

Kentucky is the most tobacco-dependent state in the United States. Of the 20 most tobacco-dependent counties in the nation, 17 are located in our state, most of which are located in areas with limited opportunities for off-farm employment. In light of recent changes in this sector, this update provides data comparing tobacco farms and production from the 1992 and most recent 1997 Agricultural Censuses. For more information, see "Overview of Kentucky's Tobacco Economy" by Will Snell and Stephan Goetz at http://www.ca.uky.edu/agc/pubs/aec/aec83/aec83.htm

Tobacco Farms	<b>County</b>	<b>State</b>
Number of Tobacco Farms (1997)	496	44,967
Number of Tobacco Farms (1992)	730	59373
Percent Change in Number of Tobacco Farms (1992-1997)	-32.1%	-24.3
Tobacco Farms as a Percent of all Farms (1997)	42.8%	54.7%
Tobacco Farms as a Percent of all Farms (1992)	62.3%	65.8%
Tobacco Production		
Number of Acres in Tobacco Farms (1997)	4,441	255,053
Number of Acres in Tobacco Farms (1992)	4,355	268,140
Percent Change in the Number of Acres in Tobacco Farms (1992-1997)	2.0%	-4.9
Pounds of Tobacco Produced (1992)	9,591,207	505,257,589
Pounds of Tobacco Produced (1997)	9,067,522	542,000,404
Percent Change in the Pounds of Tobacco Produced (1992-1997)	5.8%	-6.8%

These data are from the 1992 and 1997 Agriculture Censuses. More data are available from the National Agricultural Statistics Service website at

#### http://www.nass.usda.gov/census

Data can also be obtained from the Government Information Sharing Project website at <a href="http://govinfo.kerr.orst.edu/">http://govinfo.kerr.orst.edu/</a>

For additional data on tobacco in Kentucky see also the Tobacco Economics Online website:

http://www.uky.edu/Agriculture/TobaccoEcon/

**SEED (Social and Economic Education for Development)** is a program of the Kentucky Cooperative Extension Service at the University of Kentucky. Faculty draw on the resources of the Social and Natural Resources Information Laboratory and professional contacts at the University of Kentucky, other agencies, and community programs throughout the country. For more information contact your local Cooperative Extension office or Dr. Richard C. Maurer, SEED, 500 Garrigus Building, University of Kentucky, Lexington, KY 40546 or call (606) 257-7582.



#### KENTUCKY: BY THE NUMBERS

### ~ Tobacco Change Update ~

# **Clark County**





University of Kentucky, College of Agriculture

October, 2000

Kentucky is the most tobacco-dependent state in the United States. Of the 20 most tobacco-dependent counties in the nation, 17 are located in our state, most of which are located in areas with limited opportunities for off-farm employment. In light of recent changes in this sector, this update provides data comparing tobacco farms and production from the 1992 and most recent 1997 Agricultural Censuses. For more information, see "Overview of Kentucky's Tobacco Economy" by Will Snell and Stephan Goetz at http://www.ca.uky.edu/agc/pubs/aec/aec83/aec83.htm

Tobacco Farms	<b>County</b>	<b>State</b>
Number of Tobacco Farms (1997)	461	44,967
Number of Tobacco Farms (1992)	640	59373
Percent Change in Number of Tobacco Farms (1992-1997)	-28.0%	-24.3
Tobacco Farms as a Percent of all Farms (1997)	54.4%	54.7%
Tobacco Farms as a Percent of all Farms (1992)	66.3%	65.8%
Tobacco Production		
Number of Acres in Tobacco Farms (1997)	4,311	255,053
Number of Acres in Tobacco Farms (1992)	4,784	268,140
Percent Change in the Number of Acres in Tobacco Farms (1992-1997)	-9.9%	-4.9
Pounds of Tobacco Produced (1992)	8,712,734	505,257,589
Pounds of Tobacco Produced (1997)	10,085,866	542,000,404
Percent Change in the Pounds of Tobacco Produced (1992-1997)	-13.6%	-6.8%

These data are from the 1992 and 1997 Agriculture Censuses. More data are available from the National Agricultural Statistics Service website at

#### http://www.nass.usda.gov/census

Data can also be obtained from the Government Information Sharing Project website at <a href="http://govinfo.kerr.orst.edu/">http://govinfo.kerr.orst.edu/</a>

For additional data on tobacco in Kentucky see also the Tobacco Economics Online website:

http://www.uky.edu/Agriculture/TobaccoEcon/

**SEED (Social and Economic Education for Development)** is a program of the Kentucky Cooperative Extension Service at the University of Kentucky. Faculty draw on the resources of the Social and Natural Resources Information Laboratory and professional contacts at the University of Kentucky, other agencies, and community programs throughout the country. For more information contact your local Cooperative Extension office or Dr. Richard C. Maurer, SEED, 500 Garrigus Building, University of Kentucky, Lexington, KY 40546 or call (606) 257-7582.



#### KENTUCKY: BY THE NUMBERS

### ~ Tobacco Change Update ~

# **Clay County**





University of Kentucky, College of Agriculture

October, 2000

Kentucky is the most tobacco-dependent state in the United States. Of the 20 most tobacco-dependent counties in the nation, 17 are located in our state, most of which are located in areas with limited opportunities for off-farm employment. In light of recent changes in this sector, this update provides data comparing tobacco farms and production from the 1992 and most recent 1997 Agricultural Censuses. For more information, see "Overview of Kentucky's Tobacco Economy" by Will Snell and Stephan Goetz at http://www.ca.uky.edu/agc/pubs/aec/aec83/aec83.htm

Tobacco Farms	<b>County</b>	<b>State</b>
Number of Tobacco Farms (1997)	318	44,967
Number of Tobacco Farms (1992)	450	59373
Percent Change in Number of Tobacco Farms (1992-1997)	-29.3%	-24.3
Tobacco Farms as a Percent of all Farms (1997)	79.1%	54.7%
Tobacco Farms as a Percent of all Farms (1992)	88.1%	65.8%
Tobacco Production		
Number of Acres in Tobacco Farms (1997)	1,510	255,053
Number of Acres in Tobacco Farms (1992)	1,616	268,140
Percent Change in the Number of Acres in Tobacco Farms (1992-1997)	-6.6%	-4.9
Pounds of Tobacco Produced (1992)	2,454,026	505,257,589
Pounds of Tobacco Produced (1997)	2,650,745	542,000,404
Percent Change in the Pounds of Tobacco Produced (1992-1997)	-7.4%	-6.8%

These data are from the 1992 and 1997 Agriculture Censuses. More data are available from the National Agricultural Statistics Service website at

#### http://www.nass.usda.gov/census

Data can also be obtained from the Government Information Sharing Project website at http://govinfo.kerr.orst.edu/

For additional data on tobacco in Kentucky see also the Tobacco Economics Online website:

http://www.uky.edu/Agriculture/TobaccoEcon/

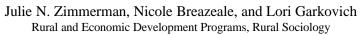
**SEED (Social and Economic Education for Development)** is a program of the Kentucky Cooperative Extension Service at the University of Kentucky. Faculty draw on the resources of the Social and Natural Resources Information Laboratory and professional contacts at the University of Kentucky, other agencies, and community programs throughout the country. For more information contact your local Cooperative Extension office or Dr. Richard C. Maurer, SEED, 500 Garrigus Building, University of Kentucky, Lexington, KY 40546 or call (606) 257-7582.



#### KENTUCKY: BY THE NUMBERS

### ~ Tobacco Change Update ~

### **Clinton County**





University of Kentucky, College of Agriculture

October, 2000

Kentucky is the most tobacco-dependent state in the United States. Of the 20 most tobacco-dependent counties in the nation, 17 are located in our state, most of which are located in areas with limited opportunities for off-farm employment. In light of recent changes in this sector, this update provides data comparing tobacco farms and production from the 1992 and most recent 1997 Agricultural Censuses. For more information, see "Overview of Kentucky's Tobacco Economy" by Will Snell and Stephan Goetz at http://www.ca.uky.edu/agc/pubs/aec/aec83/aec83.htm

Tobacco Farms	<b>County</b>	<b>State</b>
Number of Tobacco Farms (1997)	434	44,967
Number of Tobacco Farms (1992)	549	59373
Percent Change in Number of Tobacco Farms (1992-1997)	-20.9%	-24.3
Tobacco Farms as a Percent of all Farms (1997)	67.9%	54.7%
Tobacco Farms as a Percent of all Farms (1992)	73.5%	65.8%
Tobacco Production		
Number of Acres in Tobacco Farms (1997)	1,329	255,053
Number of Acres in Tobacco Farms (1992)	1,435	268,140
Percent Change in the Number of Acres in Tobacco Farms (1992-1997)	-7.4%	-4.9
Pounds of Tobacco Produced (1992)	2,502,911	505,257,589
Pounds of Tobacco Produced (1997)	2,590,934	542,000,404
Percent Change in the Pounds of Tobacco Produced (1992-1997)	-3.4%	-6.8%

These data are from the 1992 and 1997 Agriculture Censuses. More data are available from the National Agricultural Statistics Service website at

#### http://www.nass.usda.gov/census

Data can also be obtained from the Government Information Sharing Project website at http://govinfo.kerr.orst.edu/

For additional data on tobacco in Kentucky see also the Tobacco Economics Online website:

http://www.uky.edu/Agriculture/TobaccoEcon/

**SEED (Social and Economic Education for Development)** is a program of the Kentucky Cooperative Extension Service at the University of Kentucky. Faculty draw on the resources of the Social and Natural Resources Information Laboratory and professional contacts at the University of Kentucky, other agencies, and community programs throughout the country. For more information contact your local Cooperative Extension office or Dr. Richard C. Maurer, SEED, 500 Garrigus Building, University of Kentucky, Lexington, KY 40546 or call (606) 257-7582.



#### KENTUCKY: BY THE NUMBERS

### ~ Tobacco Change Update ~

### **Crittenden County**





October, 2000

University of Kentucky, College of Agriculture

Kentucky is the most tobacco-dependent state in the United States. Of the 20 most tobacco-dependent counties in the nation, 17 are located in our state, most of which are located in areas with limited opportunities for off-farm employment. In light of recent changes in this sector, this update provides data comparing tobacco farms and production from the 1992 and most recent 1997 Agricultural Censuses. For more information, see "Overview of Kentucky's Tobacco Economy" by Will Snell and Stephan Goetz at http://www.ca.uky.edu/agc/pubs/aec/aec83/aec83.htm

Tobacco Farms	<b>County</b>	<b>State</b>
Number of Tobacco Farms (1997)	2	44,967
Number of Tobacco Farms (1992)	2	59373
Percent Change in Number of Tobacco Farms (1992-1997)	0.0%	-24.3
Tobacco Farms as a Percent of all Farms (1997)	0.3%	54.7%
Tobacco Farms as a Percent of all Farms (1992)	0.4%	65.8%
Tobacco Production		
Number of Acres in Tobacco Farms (1997)	data n/a	255,053
Number of Acres in Tobacco Farms (1992)	data n/a	268,140
Percent Change in the Number of Acres in Tobacco Farms (1992-1997)	data n/a	-4.9
Pounds of Tobacco Produced (1992)	data n/a	505,257,589
Pounds of Tobacco Produced (1997)	data n/a	542,000,404
Percent Change in the Pounds of Tobacco Produced (1992-1997)	data n/a	-6.8%

These data are from the 1992 and 1997 Agriculture Censuses. More data are available from the National Agricultural Statistics Service website at

#### http://www.nass.usda.gov/census

Data can also be obtained from the Government Information Sharing Project website at <a href="http://govinfo.kerr.orst.edu/">http://govinfo.kerr.orst.edu/</a>

For additional data on tobacco in Kentucky see also the Tobacco Economics Online website:

http://www.uky.edu/Agriculture/TobaccoEcon/

**SEED (Social and Economic Education for Development)** is a program of the Kentucky Cooperative Extension Service at the University of Kentucky. Faculty draw on the resources of the Social and Natural Resources Information Laboratory and professional contacts at the University of Kentucky, other agencies, and community programs throughout the country. For more information contact your local Cooperative Extension office or Dr. Richard C. Maurer, SEED, 500 Garrigus Building, University of Kentucky, Lexington, KY 40546 or call (606) 257-7582.



#### KENTUCKY: BY THE NUMBERS

### ~ Tobacco Change Update ~

# **Cumberland County**





University of Kentucky, College of Agriculture October, 2000

Kentucky is the most tobacco-dependent state in the United States. Of the 20 most tobacco-dependent counties in the nation, 17 are located in our state, most of which are located in areas with limited opportunities for off-farm employment. In light of recent changes in this sector, this update provides data comparing tobacco farms and production from the 1992 and most recent 1997 Agricultural Censuses. For more information, see "Overview of Kentucky's Tobacco Economy" by Will Snell and Stephan Goetz at http://www.ca.uky.edu/agc/pubs/aec/aec83/aec83.htm

Tobacco Farms	<b>County</b>	<b>State</b>
Number of Tobacco Farms (1997)	369	44,967
Number of Tobacco Farms (1992)	502	59373
Percent Change in Number of Tobacco Farms (1992-1997)	-26.5%	-24.3
Tobacco Farms as a Percent of all Farms (1997)	70.4%	54.7%
Tobacco Farms as a Percent of all Farms (1992)	77.6%	65.8%
Tobacco Production		
Number of Acres in Tobacco Farms (1997)	1,383	255,053
Number of Acres in Tobacco Farms (1992)	1,755	268,140
Percent Change in the Number of Acres in Tobacco Farms (1992-1997)	-21.2%	-4.9
Pounds of Tobacco Produced (1992)	2,405,747	505,257,589
Pounds of Tobacco Produced (1997)	2,803,208	542,000,404
Percent Change in the Pounds of Tobacco Produced (1992-1997)	-14.2%	-6.8%

These data are from the 1992 and 1997 Agriculture Censuses. More data are available from the National Agricultural Statistics Service website at

#### http://www.nass.usda.gov/census

Data can also be obtained from the Government Information Sharing Project website at <a href="http://govinfo.kerr.orst.edu/">http://govinfo.kerr.orst.edu/</a>

For additional data on tobacco in Kentucky see also the Tobacco Economics Online website:

http://www.uky.edu/Agriculture/TobaccoEcon/

**SEED (Social and Economic Education for Development)** is a program of the Kentucky Cooperative Extension Service at the University of Kentucky. Faculty draw on the resources of the Social and Natural Resources Information Laboratory and professional contacts at the University of Kentucky, other agencies, and community programs throughout the country. For more information contact your local Cooperative Extension office or Dr. Richard C. Maurer, SEED, 500 Garrigus Building, University of Kentucky, Lexington, KY 40546 or call (606) 257-7582.