

To better reflect the growing diversity in our country, the 2000 Census changed how people could report their race. For the first time, people could report if they were a member of more than one racial category. Hispanic origin refers to ethnicity, a distinct concept from race, and thus is counted separately. "Kentucky: By the Numbers" is available online at http://www.ca.uky.edu/snarl.

April, 2002

	<u>County</u>	<u>State</u>
Total Population	37,477	4,041,769
Number of People Reporting One Race Only	37,242	3,999,326
Percent of Population Reporting One Race Only	99.4%	98.9%
White only	34,792	3,640,889
Percent of all People Reporting One Race Only who are White	93.4%	91.0%
African American Only	2,064	295,994
Percent of all People Reporting One Race Only who are African American	5.5%	7.4%
American Indian or Alaska Native Only	48	8,616
Asian-Only	193	29,744
Hawaiian & Other Pacific Islander Only	7	1,460
Some Other Race	138	22,623
Number of People Reporting Two or More Races	235	42,443
Percent of all People Reporting Two or More Races	0.6%	1.1%
Hispanic or Latino of any Race	395	59,939
Not Hispanic	37,082	3,981,830
Percent of all People that are Hispanic or Latino of any Race	1.1%	1.5%

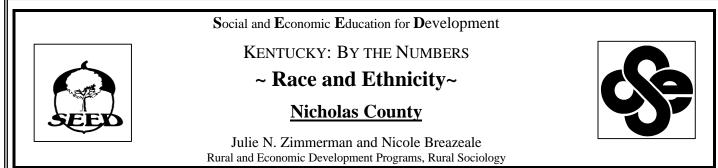
were downloaded the Kentucky State Data Center at

http://cbpa.louisville.edu/ksdc/

Additional data and information on the 2000 Census and are available from the U.S. Census Bureau website at

http://www.census.gov/

**SEED** (Social and Economic Education for Development) is a program of the Kentucky Cooperative Extension Service at the University of Kentucky. Faculty draw on the resources of the Social and Natural Resources Information Laboratory and professional contacts at the University of Kentucky, other agencies, and community programs throughout the country. For more information contact your local Cooperative Extension office or Dr. Richard C. Maurer, SEED, 500 Garrigus Building, University of Kentucky, Lexington, KY 40546 or call (859) 257-7582.



To better reflect the growing diversity in our country, the 2000 Census changed how people could report their race. For the first time, people could report if they were a member of more than one racial category. Hispanic origin refers to ethnicity, a distinct concept from race, and thus is counted separately. "Kentucky: By the Numbers" is available online at http://www.ca.uky.edu/snarl.

April, 2002

	<u>County</u>	<u>State</u>
Total Population	6,813	4,041,769
Number of People Reporting One Race Only	6,796	3,999,326
Percent of Population Reporting One Race Only	99.8%	98.9%
White only	6,698	3,640,889
Percent of all People Reporting One Race Only who are White	98.6%	91.0%
African American Only	57	295,994
Percent of all People Reporting One Race Only who are African American	0.8%	7.4%
American Indian or Alaska Native Only	17	8,616
Asian-Only	8	29,744
Hawaiian & Other Pacific Islander Only	0	1,460
Some Other Race	16	22,623
Number of People Reporting Two or More Races	17	42,443
Percent of all People Reporting Two or More Races	0.2%	1.1%
Hispanic or Latino of any Race	37	59,939
Not Hispanic	6,776	3,981,830
Percent of all People that are Hispanic or Latino of any Race	0.5%	1.5%

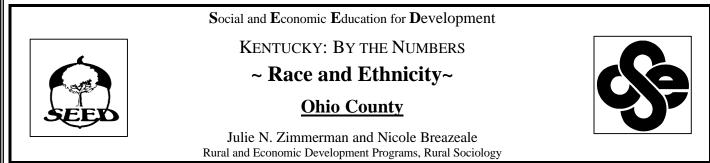
were downloaded the Kentucky State Data Center at

http://cbpa.louisville.edu/ksdc/

Additional data and information on the 2000 Census and are available from the U.S. Census Bureau website at

http://www.census.gov/

**SEED** (Social and Economic Education for Development) is a program of the Kentucky Cooperative Extension Service at the University of Kentucky. Faculty draw on the resources of the Social and Natural Resources Information Laboratory and professional contacts at the University of Kentucky, other agencies, and community programs throughout the country. For more information contact your local Cooperative Extension office or Dr. Richard C. Maurer, SEED, 500 Garrigus Building, University of Kentucky, Lexington, KY 40546 or call (859) 257-7582.



To better reflect the growing diversity in our country, the 2000 Census changed how people could report their race. For the first time, people could report if they were a member of more than one racial category. Hispanic origin refers to ethnicity, a distinct concept from race, and thus is counted separately. "Kentucky: By the Numbers" is available online at http://www.ca.uky.edu/snarl.

April, 2002

	<u>County</u>	<u>State</u>
Total Population	22,916	4,041,769
Number of People Reporting One Race Only	22,762	3,999,326
Percent of Population Reporting One Race Only	99.3%	98.9%
White only	22,391	3,640,889
Percent of all People Reporting One Race Only who are White	98.4%	91.0%
African American Only	171	295,994
Percent of all People Reporting One Race Only who are African American	0.8%	7.4%
American Indian or Alaska Native Only	43	8,616
Asian-Only	46	29,744
Hawaiian & Other Pacific Islander Only	8	1,460
Some Other Race	103	22,623
Number of People Reporting Two or More Races	154	42,443
Percent of all People Reporting Two or More Races	0.7%	1.1%
Hispanic or Latino of any Race	231	59,939
Not Hispanic	22,685	3,981,830
Percent of all People that are Hispanic or Latino of any Race	1.0%	1.5%

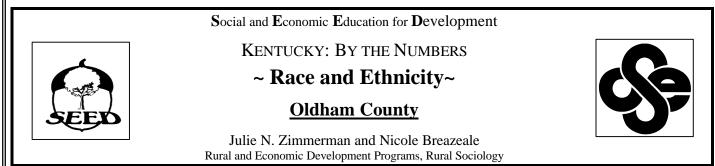
were downloaded the Kentucky State Data Center at

http://cbpa.louisville.edu/ksdc/

Additional data and information on the 2000 Census and are available from the U.S. Census Bureau website at

http://www.census.gov/

**SEED** (Social and Economic Education for Development) is a program of the Kentucky Cooperative Extension Service at the University of Kentucky. Faculty draw on the resources of the Social and Natural Resources Information Laboratory and professional contacts at the University of Kentucky, other agencies, and community programs throughout the country. For more information contact your local Cooperative Extension office or Dr. Richard C. Maurer, SEED, 500 Garrigus Building, University of Kentucky, Lexington, KY 40546 or call (859) 257-7582.



To better reflect the growing diversity in our country, the 2000 Census changed how people could report their race. For the first time, people could report if they were a member of more than one racial category. Hispanic origin refers to ethnicity, a distinct concept from race, and thus is counted separately. "Kentucky: By the Numbers" is available online at http://www.ca.uky.edu/snarl.

April, 2002

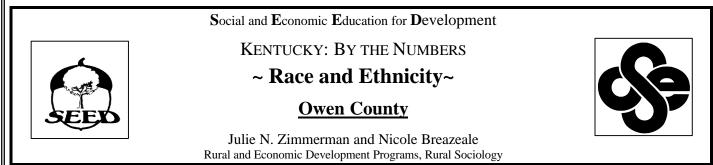
	<u>County</u>	<u>State</u>
Total Population	46,178	4,041,769
Number of People Reporting One Race Only	45,732	3,999,326
Percent of Population Reporting One Race Only	99.0%	98.9%
White only	43,230	3,640,889
Percent of all People Reporting One Race Only who are White	94.5%	91.0%
African American Only	1,943	295,994
Percent of all People Reporting One Race Only who are African American	4.2%	7.4%
American Indian or Alaska Native Only	98	8,616
Asian-Only	201	29,744
Hawaiian & Other Pacific Islander Only	6	1,460
Some Other Race	254	22,623
Number of People Reporting Two or More Races	446	42,443
Percent of all People Reporting Two or More Races	1.0%	1.1%
Hispanic or Latino of any Race	602	59,939
Not Hispanic	45,576	3,981,830
Percent of all People that are Hispanic or Latino of any Race	1.3%	1.5%

http://cbpa.louisville.edu/ksdc/

Additional data and information on the 2000 Census and are available from the U.S. Census Bureau website at

http://www.census.gov/

**SEED** (Social and Economic Education for Development) is a program of the Kentucky Cooperative Extension Service at the University of Kentucky. Faculty draw on the resources of the Social and Natural Resources Information Laboratory and professional contacts at the University of Kentucky, other agencies, and community programs throughout the country. For more information contact your local Cooperative Extension office or Dr. Richard C. Maurer, SEED, 500 Garrigus Building, University of Kentucky, Lexington, KY 40546 or call (859) 257-7582.



To better reflect the growing diversity in our country, the 2000 Census changed how people could report their race. For the first time, people could report if they were a member of more than one racial category. Hispanic origin refers to ethnicity, a distinct concept from race, and thus is counted separately. "Kentucky: By the Numbers" is available online at http://www.ca.uky.edu/snarl.

April, 2002

	<u>County</u>	<u>State</u>
Total Population	10,547	4,041,769
Number of People Reporting One Race Only	10,457	3,999,326
Percent of Population Reporting One Race Only	99.1%	98.9%
White only	10,234	3,640,889
Percent of all People Reporting One Race Only who are White	97.9%	91.0%
African American Only	119	295,994
Percent of all People Reporting One Race Only who are African American	1.1%	7.4%
American Indian or Alaska Native Only	29	8,616
Asian-Only	24	29,744
Hawaiian & Other Pacific Islander Only	2	1,460
Some Other Race	49	22,623
Number of People Reporting Two or More Races	90	42,443
Percent of all People Reporting Two or More Races	0.9%	1.1%
Hispanic or Latino of any Race	105	59,939
Not Hispanic	10,442	3,981,830
Percent of all People that are Hispanic or Latino of any Race	1.0%	1.5%

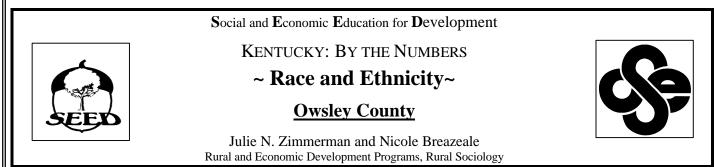
were downloaded the Kentucky State Data Center at

http://cbpa.louisville.edu/ksdc/

Additional data and information on the 2000 Census and are available from the U.S. Census Bureau website at

http://www.census.gov/

SEED (Social and Economic Education for Development) is a program of the Kentucky Cooperative Extension Service at the University of Kentucky. Faculty draw on the resources of the Social and Natural Resources Information Laboratory and professional contacts at the University of Kentucky, other agencies, and community programs throughout the country. For more information contact your local Cooperative Extension office or Dr. Richard C. Maurer, SEED, 500 Garrigus Building, University of Kentucky, Lexington, KY 40546 or call (859) 257-7582.



To better reflect the growing diversity in our country, the 2000 Census changed how people could report their race. For the first time, people could report if they were a member of more than one racial category. Hispanic origin refers to ethnicity, a distinct concept from race, and thus is counted separately. "Kentucky: By the Numbers" is available online at http://www.ca.uky.edu/snarl.

April, 2002

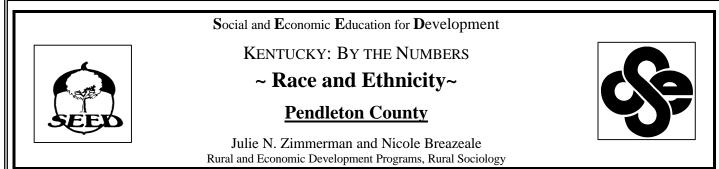
	<u>County</u>	<u>State</u>
Total Population	4,858	4,041,769
Number of People Reporting One Race Only	4,832	3,999,326
Percent of Population Reporting One Race Only	99.5%	98.9%
White only	4,820	3,640,889
Percent of all People Reporting One Race Only who are White	99.8%	91.0%
African American Only	5	295,994
Percent of all People Reporting One Race Only who are African American	0.1%	7.4%
American Indian or Alaska Native Only	3	8,616
Asian-Only	2	29,744
Hawaiian & Other Pacific Islander Only	1	1,460
Some Other Race	1	22,623
Number of People Reporting Two or More Races	26	42,443
Percent of all People Reporting Two or More Races	0.5%	1.1%
Hispanic or Latino of any Race	35	59,939
Not Hispanic	4,823	3,981,830
Percent of all People that are Hispanic or Latino of any Race	0.7%	1.5%

http://cbpa.louisville.edu/ksdc/

Additional data and information on the 2000 Census and are available from the U.S. Census Bureau website at

http://www.census.gov/

**SEED** (Social and Economic Education for Development) is a program of the Kentucky Cooperative Extension Service at the University of Kentucky. Faculty draw on the resources of the Social and Natural Resources Information Laboratory and professional contacts at the University of Kentucky, other agencies, and community programs throughout the country. For more information contact your local Cooperative Extension office or Dr. Richard C. Maurer, SEED, 500 Garrigus Building, University of Kentucky, Lexington, KY 40546 or call (859) 257-7582.



To better reflect the growing diversity in our country, the 2000 Census changed how people could report their race. For the first time, people could report if they were a member of more than one racial category. Hispanic origin refers to ethnicity, a distinct concept from race, and thus is counted separately. "Kentucky: By the Numbers" is available online at http://www.ca.uky.edu/snarl.

April, 2002

	<u>County</u>	<u>State</u>
Total Population	14,390	4,041,769
Number of People Reporting One Race Only	14,326	3,999,326
Percent of Population Reporting One Race Only	99.6%	98.9%
White only	14,159	3,640,889
Percent of all People Reporting One Race Only who are White	98.8%	91.0%
African American Only	71	295,994
Percent of all People Reporting One Race Only who are African American	0.5%	7.4%
American Indian or Alaska Native Only	28	8,616
Asian-Only	16	29,744
Hawaiian & Other Pacific Islander Only	1	1,460
Some Other Race	51	22,623
Number of People Reporting Two or More Races	64	42,443
Percent of all People Reporting Two or More Races	0.4%	1.1%
Hispanic or Latino of any Race	97	59,939
Not Hispanic	14,293	3,981,830
Percent of all People that are Hispanic or Latino of any Race	0.7%	1.5%

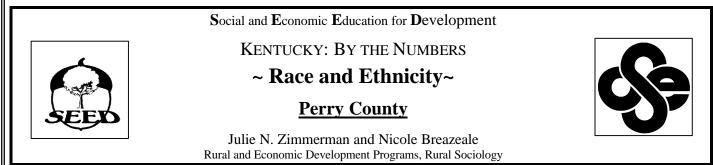
were downloaded the Kentucky State Data Center at

http://cbpa.louisville.edu/ksdc/

Additional data and information on the 2000 Census and are available from the U.S. Census Bureau website at

http://www.census.gov/

**SEED** (Social and Economic Education for Development) is a program of the Kentucky Cooperative Extension Service at the University of Kentucky. Faculty draw on the resources of the Social and Natural Resources Information Laboratory and professional contacts at the University of Kentucky, other agencies, and community programs throughout the country. For more information contact your local Cooperative Extension office or Dr. Richard C. Maurer, SEED, 500 Garrigus Building, University of Kentucky, Lexington, KY 40546 or call (859) 257-7582.



To better reflect the growing diversity in our country, the 2000 Census changed how people could report their race. For the first time, people could report if they were a member of more than one racial category. Hispanic origin refers to ethnicity, a distinct concept from race, and thus is counted separately. "Kentucky: By the Numbers" is available online at http://www.ca.uky.edu/snarl.

April, 2002

	<u>County</u>	<u>State</u>
Total Population	29,390	4,041,769
Number of People Reporting One Race Only	29,265	3,999,326
Percent of Population Reporting One Race Only	99.6%	98.9%
White only	28,609	3,640,889
Percent of all People Reporting One Race Only who are White	97.8%	91.0%
African American Only	482	295,994
Percent of all People Reporting One Race Only who are African American	1.6%	7.4%
American Indian or Alaska Native Only	15	8,616
Asian-Only	143	29,744
Hawaiian & Other Pacific Islander Only	4	1,460
Some Other Race	12	22,623
Number of People Reporting Two or More Races	125	42,443
Percent of all People Reporting Two or More Races	0.4%	1.1%
Hispanic or Latino of any Race	154	59,939
Not Hispanic	29,236	3,981,830
Percent of all People that are Hispanic or Latino of any Race	0.5%	1.5%

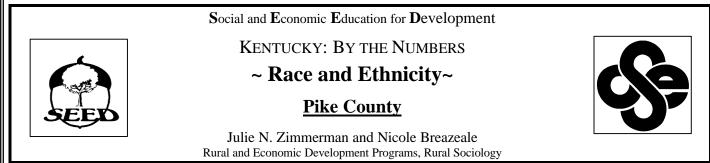
were downloaded the Kentucky State Data Center at

http://cbpa.louisville.edu/ksdc/

Additional data and information on the 2000 Census and are available from the U.S. Census Bureau website at

http://www.census.gov/

**SEED** (Social and Economic Education for Development) is a program of the Kentucky Cooperative Extension Service at the University of Kentucky. Faculty draw on the resources of the Social and Natural Resources Information Laboratory and professional contacts at the University of Kentucky, other agencies, and community programs throughout the country. For more information contact your local Cooperative Extension office or Dr. Richard C. Maurer, SEED, 500 Garrigus Building, University of Kentucky, Lexington, KY 40546 or call (859) 257-7582.



To better reflect the growing diversity in our country, the 2000 Census changed how people could report their race. For the first time, people could report if they were a member of more than one racial category. Hispanic origin refers to ethnicity, a distinct concept from race, and thus is counted separately. "Kentucky: By the Numbers" is available online at http://www.ca.uky.edu/snarl.

April, 2002

	<u>County</u>	<u>State</u>
Total Population	68,736	4,041,769
Number of People Reporting One Race Only	68,354	3,999,326
Percent of Population Reporting One Race Only	99.4%	98.9%
White only	67,599	3,640,889
Percent of all People Reporting One Race Only who are White	98.9%	91.0%
African American Only	312	295,994
Percent of all People Reporting One Race Only who are African American	0.5%	7.4%
American Indian or Alaska Native Only	74	8,616
Asian-Only	280	29,744
Hawaiian & Other Pacific Islander Only	20	1,460
Some Other Race	69	22,623
Number of People Reporting Two or More Races	382	42,443
Percent of all People Reporting Two or More Races	0.6%	1.1%
Hispanic or Latino of any Race	450	59,939
Not Hispanic	68,286	3,981,830
Percent of all People that are Hispanic or Latino of any Race	0.7%	1.5%

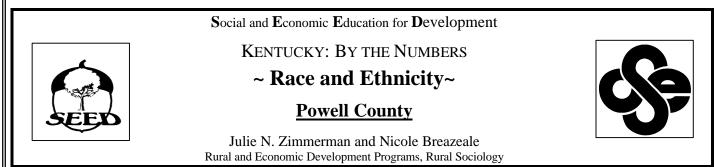
were downloaded the Kentucky State Data Center at

http://cbpa.louisville.edu/ksdc/

Additional data and information on the 2000 Census and are available from the U.S. Census Bureau website at

http://www.census.gov/

SEED (Social and Economic Education for Development) is a program of the Kentucky Cooperative Extension Service at the University of Kentucky. Faculty draw on the resources of the Social and Natural Resources Information Laboratory and professional contacts at the University of Kentucky, other agencies, and community programs throughout the country. For more information contact your local Cooperative Extension office or Dr. Richard C. Maurer, SEED, 500 Garrigus Building, University of Kentucky, Lexington, KY 40546 or call (859) 257-7582.



To better reflect the growing diversity in our country, the 2000 Census changed how people could report their race. For the first time, people could report if they were a member of more than one racial category. Hispanic origin refers to ethnicity, a distinct concept from race, and thus is counted separately. "Kentucky: By the Numbers" is available online at http://www.ca.uky.edu/snarl.

April, 2002

	<u>County</u>	<u>State</u>
Total Population	13,237	4,041,769
Number of People Reporting One Race Only	13,160	3,999,326
Percent of Population Reporting One Race Only	99.4%	98.9%
White only	13,046	3,640,889
Percent of all People Reporting One Race Only who are White	99.1%	91.0%
African American Only	82	295,994
Percent of all People Reporting One Race Only who are African American	0.6%	7.4%
American Indian or Alaska Native Only	16	8,616
Asian-Only	7	29,744
Hawaiian & Other Pacific Islander Only	0	1,460
Some Other Race	9	22,623
Number of People Reporting Two or More Races	77	42,443
Percent of all People Reporting Two or More Races	0.6%	1.1%
Hispanic or Latino of any Race	88	59,939
Not Hispanic	13,149	3,981,830
Percent of all People that are Hispanic or Latino of any Race	0.7%	1.5%

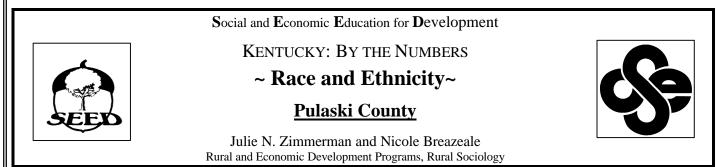
were downloaded the Kentucky State Data Center at

http://cbpa.louisville.edu/ksdc/

Additional data and information on the 2000 Census and are available from the U.S. Census Bureau website at

http://www.census.gov/

**SEED** (Social and Economic Education for Development) is a program of the Kentucky Cooperative Extension Service at the University of Kentucky. Faculty draw on the resources of the Social and Natural Resources Information Laboratory and professional contacts at the University of Kentucky, other agencies, and community programs throughout the country. For more information contact your local Cooperative Extension office or Dr. Richard C. Maurer, SEED, 500 Garrigus Building, University of Kentucky, Lexington, KY 40546 or call (859) 257-7582.



To better reflect the growing diversity in our country, the 2000 Census changed how people could report their race. For the first time, people could report if they were a member of more than one racial category. Hispanic origin refers to ethnicity, a distinct concept from race, and thus is counted separately. "Kentucky: By the Numbers" is available online at http://www.ca.uky.edu/snarl.

April, 2002

	<u>County</u>	<u>State</u>
Total Population	56,217	4,041,769
Number of People Reporting One Race Only	55,839	3,999,326
Percent of Population Reporting One Race Only	99.3%	98.9%
White only	54,798	3,640,889
Percent of all People Reporting One Race Only who are White	98.1%	91.0%
African American Only	604	295,994
Percent of all People Reporting One Race Only who are African American	1.1%	7.4%
American Indian or Alaska Native Only	123	8,616
Asian-Only	208	29,744
Hawaiian & Other Pacific Islander Only	9	1,460
Some Other Race	97	22,623
Number of People Reporting Two or More Races	378	42,443
Percent of all People Reporting Two or More Races	0.7%	1.1%
Hispanic or Latino of any Race	454	59,939
Not Hispanic	55,763	3,981,830
Percent of all People that are Hispanic or Latino of any Race	0.8%	1.5%

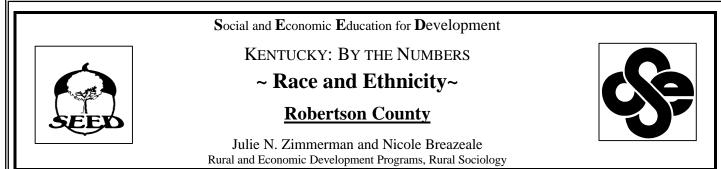
were downloaded the Kentucky State Data Center at

http://cbpa.louisville.edu/ksdc/

Additional data and information on the 2000 Census and are available from the U.S. Census Bureau website at

http://www.census.gov/

**SEED** (Social and Economic Education for Development) is a program of the Kentucky Cooperative Extension Service at the University of Kentucky. Faculty draw on the resources of the Social and Natural Resources Information Laboratory and professional contacts at the University of Kentucky, other agencies, and community programs throughout the country. For more information contact your local Cooperative Extension office or Dr. Richard C. Maurer, SEED, 500 Garrigus Building, University of Kentucky, Lexington, KY 40546 or call (859) 257-7582.



To better reflect the growing diversity in our country, the 2000 Census changed how people could report their race. For the first time, people could report if they were a member of more than one racial category. Hispanic origin refers to ethnicity, a distinct concept from race, and thus is counted separately. "Kentucky: By the Numbers" is available online at http://www.ca.uky.edu/snarl.

April, 2002

	<u>County</u>	<u>State</u>
Total Population	2,266	4,041,769
Number of People Reporting One Race Only	2,242	3,999,326
Percent of Population Reporting One Race Only	98.9%	98.9%
White only	2,235	3,640,889
Percent of all People Reporting One Race Only who are White	99.7%	91.0%
African American Only	1	295,994
Percent of all People Reporting One Race Only who are African American	0.0%	7.4%
American Indian or Alaska Native Only	1	8,616
Asian-Only	0	29,744
Hawaiian & Other Pacific Islander Only	0	1,460
Some Other Race	5	22,623
Number of People Reporting Two or More Races	24	42,443
Percent of all People Reporting Two or More Races	1.1%	1.1%
Hispanic or Latino of any Race	21	59,939
Not Hispanic	2,245	3,981,830
Percent of all People that are Hispanic or Latino of any Race	0.9%	1.5%

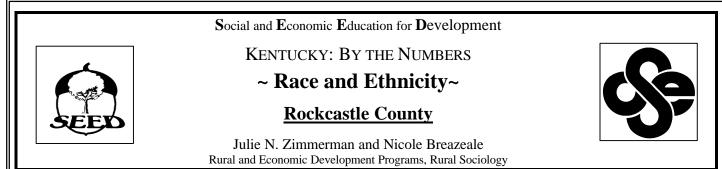
were downloaded the Kentucky State Data Center at

http://cbpa.louisville.edu/ksdc/

Additional data and information on the 2000 Census and are available from the U.S. Census Bureau website at

http://www.census.gov/

**SEED** (Social and Economic Education for Development) is a program of the Kentucky Cooperative Extension Service at the University of Kentucky. Faculty draw on the resources of the Social and Natural Resources Information Laboratory and professional contacts at the University of Kentucky, other agencies, and community programs throughout the country. For more information contact your local Cooperative Extension office or Dr. Richard C. Maurer, SEED, 500 Garrigus Building, University of Kentucky, Lexington, KY 40546 or call (859) 257-7582.



To better reflect the growing diversity in our country, the 2000 Census changed how people could report their race. For the first time, people could report if they were a member of more than one racial category. Hispanic origin refers to ethnicity, a distinct concept from race, and thus is counted separately. "Kentucky: By the Numbers" is available online at http://www.ca.uky.edu/snarl.

April, 2002

	<u>County</u>	<u>State</u>
Total Population	16,582	4,041,769
Number of People Reporting One Race Only	16,477	3,999,326
Percent of Population Reporting One Race Only	99.4%	98.9%
White only	16,385	3,640,889
Percent of all People Reporting One Race Only who are White	99.4%	91.0%
African American Only	23	295,994
Percent of all People Reporting One Race Only who are African American	0.1%	7.4%
American Indian or Alaska Native Only	40	8,616
Asian-Only	21	29,744
Hawaiian & Other Pacific Islander Only	1	1,460
Some Other Race	7	22,623
Number of People Reporting Two or More Races	105	42,443
Percent of all People Reporting Two or More Races	0.6%	1.1%
Hispanic or Latino of any Race	102	59,939
Not Hispanic	16,480	3,981,830
Percent of all People that are Hispanic or Latino of any Race	0.6%	1.5%

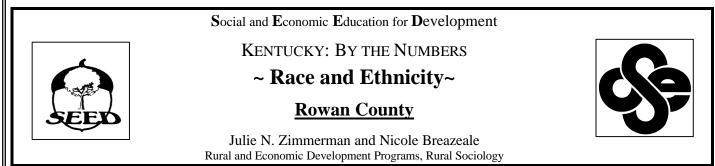
These data are from the 2000 Census and were downloaded the Kentucky State Data Center at

http://cbpa.louisville.edu/ksdc/

Additional data and information on the 2000 Census and are available from the U.S. Census Bureau website at

http://www.census.gov/

**SEED** (Social and Economic Education for Development) is a program of the Kentucky Cooperative Extension Service at the University of Kentucky. Faculty draw on the resources of the Social and Natural Resources Information Laboratory and professional contacts at the University of Kentucky, other agencies, and community programs throughout the country. For more information contact your local Cooperative Extension office or Dr. Richard C. Maurer, SEED, 500 Garrigus Building, University of Kentucky, Lexington, KY 40546 or call (859) 257-7582.



To better reflect the growing diversity in our country, the 2000 Census changed how people could report their race. For the first time, people could report if they were a member of more than one racial category. Hispanic origin refers to ethnicity, a distinct concept from race, and thus is counted separately. "Kentucky: By the Numbers" is available online at http://www.ca.uky.edu/snarl.

April, 2002

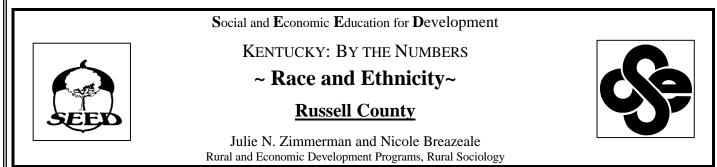
	<u>County</u>	<u>State</u>
Total Population	22,094	4,041,769
Number of People Reporting One Race Only	21,879	3,999,326
Percent of Population Reporting One Race Only	99.0%	98.9%
White only	21,205	3,640,889
Percent of all People Reporting One Race Only who are White	96.9%	91.0%
African American Only	345	295,994
Percent of all People Reporting One Race Only who are African American	1.6%	7.4%
American Indian or Alaska Native Only	46	8,616
Asian-Only	197	29,744
Hawaiian & Other Pacific Islander Only	3	1,460
Some Other Race	83	22,623
Number of People Reporting Two or More Races	215	42,443
Percent of all People Reporting Two or More Races	1.0%	1.1%
Hispanic or Latino of any Race	235	59,939
Not Hispanic	21,859	3,981,830
Percent of all People that are Hispanic or Latino of any Race	1.1%	1.5%

http://cbpa.louisville.edu/ksdc/

Additional data and information on the 2000 Census and are available from the U.S. Census Bureau website at

http://www.census.gov/

**SEED** (Social and Economic Education for Development) is a program of the Kentucky Cooperative Extension Service at the University of Kentucky. Faculty draw on the resources of the Social and Natural Resources Information Laboratory and professional contacts at the University of Kentucky, other agencies, and community programs throughout the country. For more information contact your local Cooperative Extension office or Dr. Richard C. Maurer, SEED, 500 Garrigus Building, University of Kentucky, Lexington, KY 40546 or call (859) 257-7582.



To better reflect the growing diversity in our country, the 2000 Census changed how people could report their race. For the first time, people could report if they were a member of more than one racial category. Hispanic origin refers to ethnicity, a distinct concept from race, and thus is counted separately. "Kentucky: By the Numbers" is available online at http://www.ca.uky.edu/snarl.

April, 2002

	<u>County</u>	<u>State</u>
Total Population	16,315	4,041,769
Number of People Reporting One Race Only	16,218	3,999,326
Percent of Population Reporting One Race Only	99.4%	98.9%
White only	16,044	3,640,889
Percent of all People Reporting One Race Only who are White	98.9%	91.0%
African American Only	95	295,994
Percent of all People Reporting One Race Only who are African American	0.6%	7.4%
American Indian or Alaska Native Only	19	8,616
Asian-Only	23	29,744
Hawaiian & Other Pacific Islander Only	3	1,460
Some Other Race	34	22,623
Number of People Reporting Two or More Races	97	42,443
Percent of all People Reporting Two or More Races	0.6%	1.1%
Hispanic or Latino of any Race	140	59,939
Not Hispanic	16,175	3,981,830
Percent of all People that are Hispanic or Latino of any Race	0.9%	1.5%

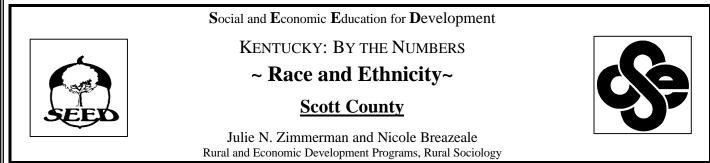
were downloaded the Kentucky State Data Center at

http://cbpa.louisville.edu/ksdc/

Additional data and information on the 2000 Census and are available from the U.S. Census Bureau website at

http://www.census.gov/

SEED (Social and Economic Education for Development) is a program of the Kentucky Cooperative Extension Service at the University of Kentucky. Faculty draw on the resources of the Social and Natural Resources Information Laboratory and professional contacts at the University of Kentucky, other agencies, and community programs throughout the country. For more information contact your local Cooperative Extension office or Dr. Richard C. Maurer, SEED, 500 Garrigus Building, University of Kentucky, Lexington, KY 40546 or call (859) 257-7582.



To better reflect the growing diversity in our country, the 2000 Census changed how people could report their race. For the first time, people could report if they were a member of more than one racial category. Hispanic origin refers to ethnicity, a distinct concept from race, and thus is counted separately. "Kentucky: By the Numbers" is available online at http://www.ca.uky.edu/snarl.

April, 2002

	<u>County</u>	<u>State</u>
Total Population	33,061	4,041,769
Number of People Reporting One Race Only	32,689	3,999,326
Percent of Population Reporting One Race Only	98.9%	98.9%
White only	30,397	3,640,889
Percent of all People Reporting One Race Only who are White	93.0%	91.0%
African American Only	1,769	295,994
Percent of all People Reporting One Race Only who are African American	5.4%	7.4%
American Indian or Alaska Native Only	85	8,616
Asian-Only	164	29,744
Hawaiian & Other Pacific Islander Only	2	1,460
Some Other Race	272	22,623
Number of People Reporting Two or More Races	372	42,443
Percent of all People Reporting Two or More Races	1.1%	1.1%
Hispanic or Latino of any Race	531	59,939
Not Hispanic	32,530	3,981,830
Percent of all People that are Hispanic or Latino of any Race	1.6%	1.5%

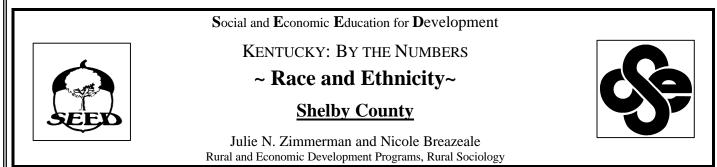
were downloaded the Kentucky State Data Center at

http://cbpa.louisville.edu/ksdc/

Additional data and information on the 2000 Census and are available from the U.S. Census Bureau website at

http://www.census.gov/

**SEED** (Social and Economic Education for Development) is a program of the Kentucky Cooperative Extension Service at the University of Kentucky. Faculty draw on the resources of the Social and Natural Resources Information Laboratory and professional contacts at the University of Kentucky, other agencies, and community programs throughout the country. For more information contact your local Cooperative Extension office or Dr. Richard C. Maurer, SEED, 500 Garrigus Building, University of Kentucky, Lexington, KY 40546 or call (859) 257-7582.



To better reflect the growing diversity in our country, the 2000 Census changed how people could report their race. For the first time, people could report if they were a member of more than one racial category. Hispanic origin refers to ethnicity, a distinct concept from race, and thus is counted separately. "Kentucky: By the Numbers" is available online at http://www.ca.uky.edu/snarl.

April, 2002

	<u>County</u>	<u>State</u>
Total Population	33,337	4,041,769
Number of People Reporting One Race Only	32,889	3,999,326
Percent of Population Reporting One Race Only	98.7%	98.9%
White only	28,874	3,640,889
Percent of all People Reporting One Race Only who are White	87.8%	91.0%
African American Only	2,942	295,994
Percent of all People Reporting One Race Only who are African American	8.9%	7.4%
American Indian or Alaska Native Only	101	8,616
Asian-Only	133	29,744
Hawaiian & Other Pacific Islander Only	41	1,460
Some Other Race	798	22,623
Number of People Reporting Two or More Races	448	42,443
Percent of all People Reporting Two or More Races	1.3%	1.1%
Hispanic or Latino of any Race	1,505	59,939
Not Hispanic	31,832	3,981,830
Percent of all People that are Hispanic or Latino of any Race	4.5%	1.5%

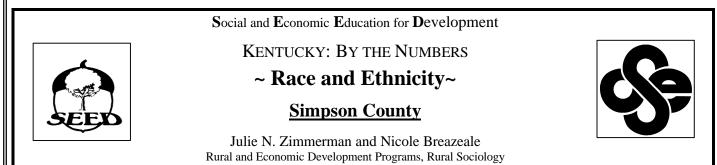
were downloaded the Kentucky State Data Center at

http://cbpa.louisville.edu/ksdc/

Additional data and information on the 2000 Census and are available from the U.S. Census Bureau website at

http://www.census.gov/

**SEED** (Social and Economic Education for Development) is a program of the Kentucky Cooperative Extension Service at the University of Kentucky. Faculty draw on the resources of the Social and Natural Resources Information Laboratory and professional contacts at the University of Kentucky, other agencies, and community programs throughout the country. For more information contact your local Cooperative Extension office or Dr. Richard C. Maurer, SEED, 500 Garrigus Building, University of Kentucky, Lexington, KY 40546 or call (859) 257-7582.



To better reflect the growing diversity in our country, the 2000 Census changed how people could report their race. For the first time, people could report if they were a member of more than one racial category. Hispanic origin refers to ethnicity, a distinct concept from race, and thus is counted separately. "Kentucky: By the Numbers" is available online at http://www.ca.uky.edu/snarl.

April, 2002

	<u>County</u>	<u>State</u>
Total Population	16,405	4,041,769
Number of People Reporting One Race Only	16,263	3,999,326
Percent of Population Reporting One Race Only	99.1%	98.9%
White only	14,410	3,640,889
Percent of all People Reporting One Race Only who are White	88.6%	91.0%
African American Only	1,676	295,994
Percent of all People Reporting One Race Only who are African American	10.3%	7.4%
American Indian or Alaska Native Only	28	8,616
Asian-Only	90	29,744
Hawaiian & Other Pacific Islander Only	10	1,460
Some Other Race	49	22,623
Number of People Reporting Two or More Races	142	42,443
Percent of all People Reporting Two or More Races	0.9%	1.1%
Hispanic or Latino of any Race	150	59,939
Not Hispanic	16,255	3,981,830
Percent of all People that are Hispanic or Latino of any Race	0.9%	1.5%

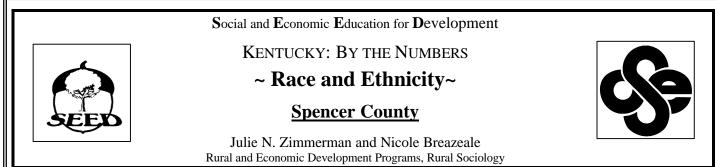
were downloaded the Kentucky State Data Center at

http://cbpa.louisville.edu/ksdc/

Additional data and information on the 2000 Census and are available from the U.S. Census Bureau website at

http://www.census.gov/

**SEED** (Social and Economic Education for Development) is a program of the Kentucky Cooperative Extension Service at the University of Kentucky. Faculty draw on the resources of the Social and Natural Resources Information Laboratory and professional contacts at the University of Kentucky, other agencies, and community programs throughout the country. For more information contact your local Cooperative Extension office or Dr. Richard C. Maurer, SEED, 500 Garrigus Building, University of Kentucky, Lexington, KY 40546 or call (859) 257-7582.



To better reflect the growing diversity in our country, the 2000 Census changed how people could report their race. For the first time, people could report if they were a member of more than one racial category. Hispanic origin refers to ethnicity, a distinct concept from race, and thus is counted separately. "Kentucky: By the Numbers" is available online at http://www.ca.uky.edu/snarl.

April, 2002

	<u>County</u>	<u>State</u>
Total Population	11,766	4,041,769
Number of People Reporting One Race Only	11,673	3,999,326
Percent of Population Reporting One Race Only	99.2%	98.9%
White only	11,472	3,640,889
Percent of all People Reporting One Race Only who are White	98.3%	91.0%
African American Only	133	295,994
Percent of all People Reporting One Race Only who are African American	1.1%	7.4%
American Indian or Alaska Native Only	26	8,616
Asian-Only	10	29,744
Hawaiian & Other Pacific Islander Only	0	1,460
Some Other Race	32	22,623
Number of People Reporting Two or More Races	93	42,443
Percent of all People Reporting Two or More Races	0.8%	1.1%
Hispanic or Latino of any Race	132	59,939
Not Hispanic	11,634	3,981,830
Percent of all People that are Hispanic or Latino of any Race	1.1%	1.5%

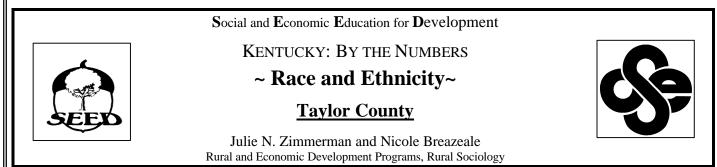
These data are from the 2000 Census and were downloaded the Kentucky State Data Center at

http://cbpa.louisville.edu/ksdc/

Additional data and information on the 2000 Census and are available from the U.S. Census Bureau website at

http://www.census.gov/

**SEED** (Social and Economic Education for Development) is a program of the Kentucky Cooperative Extension Service at the University of Kentucky. Faculty draw on the resources of the Social and Natural Resources Information Laboratory and professional contacts at the University of Kentucky, other agencies, and community programs throughout the country. For more information contact your local Cooperative Extension office or Dr. Richard C. Maurer, SEED, 500 Garrigus Building, University of Kentucky, Lexington, KY 40546 or call (859) 257-7582.



To better reflect the growing diversity in our country, the 2000 Census changed how people could report their race. For the first time, people could report if they were a member of more than one racial category. Hispanic origin refers to ethnicity, a distinct concept from race, and thus is counted separately. "Kentucky: By the Numbers" is available online at http://www.ca.uky.edu/snarl.

April, 2002

	<u>County</u>	<u>State</u>
Total Population	22,927	4,041,769
Number of People Reporting One Race Only	22,766	3,999,326
Percent of Population Reporting One Race Only	99.3%	98.9%
White only	21,465	3,640,889
Percent of all People Reporting One Race Only who are White	94.3%	91.0%
African American Only	1,159	295,994
Percent of all People Reporting One Race Only who are African American	5.1%	7.4%
American Indian or Alaska Native Only	23	8,616
Asian-Only	41	29,744
Hawaiian & Other Pacific Islander Only	5	1,460
Some Other Race	73	22,623
Number of People Reporting Two or More Races	161	42,443
Percent of all People Reporting Two or More Races	0.7%	1.1%
Hispanic or Latino of any Race	189	59,939
Not Hispanic	22,738	3,981,830
Percent of all People that are Hispanic or Latino of any Race	0.8%	1.5%

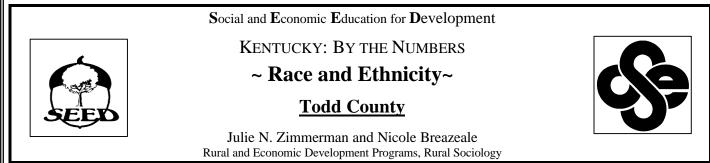
were downloaded the Kentucky State Data Center at

http://cbpa.louisville.edu/ksdc/

Additional data and information on the 2000 Census and are available from the U.S. Census Bureau website at

http://www.census.gov/

**SEED** (Social and Economic Education for Development) is a program of the Kentucky Cooperative Extension Service at the University of Kentucky. Faculty draw on the resources of the Social and Natural Resources Information Laboratory and professional contacts at the University of Kentucky, other agencies, and community programs throughout the country. For more information contact your local Cooperative Extension office or Dr. Richard C. Maurer, SEED, 500 Garrigus Building, University of Kentucky, Lexington, KY 40546 or call (859) 257-7582.



To better reflect the growing diversity in our country, the 2000 Census changed how people could report their race. For the first time, people could report if they were a member of more than one racial category. Hispanic origin refers to ethnicity, a distinct concept from race, and thus is counted separately. "Kentucky: By the Numbers" is available online at http://www.ca.uky.edu/snarl.

April, 2002

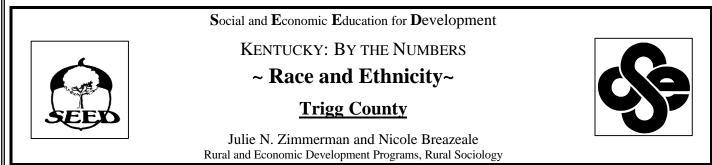
	<u>County</u>	<u>State</u>
Total Population	11,971	4,041,769
Number of People Reporting One Race Only	11,886	3,999,326
Percent of Population Reporting One Race Only	99.3%	98.9%
White only	10,692	3,640,889
Percent of all People Reporting One Race Only who are White	90.0%	91.0%
African American Only	1,048	295,994
Percent of all People Reporting One Race Only who are African American	8.8%	7.4%
American Indian or Alaska Native Only	18	8,616
Asian-Only	20	29,744
Hawaiian & Other Pacific Islander Only	4	1,460
Some Other Race	104	22,623
Number of People Reporting Two or More Races	85	42,443
Percent of all People Reporting Two or More Races	0.7%	1.1%
Hispanic or Latino of any Race	199	59,939
Not Hispanic	11,772	3,981,830
Percent of all People that are Hispanic or Latino of any Race	1.7%	1.5%

http://cbpa.louisville.edu/ksdc/

Additional data and information on the 2000 Census and are available from the U.S. Census Bureau website at

http://www.census.gov/

SEED (Social and Economic Education for Development) is a program of the Kentucky Cooperative Extension Service at the University of Kentucky. Faculty draw on the resources of the Social and Natural Resources Information Laboratory and professional contacts at the University of Kentucky, other agencies, and community programs throughout the country. For more information contact your local Cooperative Extension office or Dr. Richard C. Maurer, SEED, 500 Garrigus Building, University of Kentucky, Lexington, KY 40546 or call (859) 257-7582.



To better reflect the growing diversity in our country, the 2000 Census changed how people could report their race. For the first time, people could report if they were a member of more than one racial category. Hispanic origin refers to ethnicity, a distinct concept from race, and thus is counted separately. "Kentucky: By the Numbers" is available online at http://www.ca.uky.edu/snarl.

April, 2002

	<u>County</u>	<u>State</u>
Total Population	12,597	4,041,769
Number of People Reporting One Race Only	12,443	3,999,326
Percent of Population Reporting One Race Only	98.8%	98.9%
White only	11,128	3,640,889
Percent of all People Reporting One Race Only who are White	89.4%	91.0%
African American Only	1,233	295,994
Percent of all People Reporting One Race Only who are African American	9.9%	7.4%
American Indian or Alaska Native Only	26	8,616
Asian-Only	32	29,744
Hawaiian & Other Pacific Islander Only	1	1,460
Some Other Race	23	22,623
Number of People Reporting Two or More Races	154	42,443
Percent of all People Reporting Two or More Races	1.2%	1.1%
Hispanic or Latino of any Race	113	59,939
Not Hispanic	12,484	3,981,830
Percent of all People that are Hispanic or Latino of any Race	0.9%	1.5%

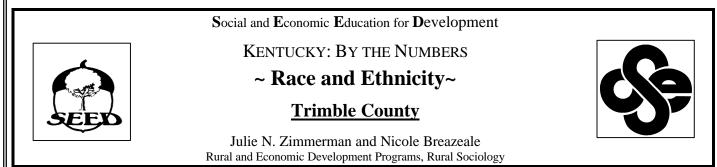
were downloaded the Kentucky State Data Center at

http://cbpa.louisville.edu/ksdc/

Additional data and information on the 2000 Census and are available from the U.S. Census Bureau website at

http://www.census.gov/

**SEED** (Social and Economic Education for Development) is a program of the Kentucky Cooperative Extension Service at the University of Kentucky. Faculty draw on the resources of the Social and Natural Resources Information Laboratory and professional contacts at the University of Kentucky, other agencies, and community programs throughout the country. For more information contact your local Cooperative Extension office or Dr. Richard C. Maurer, SEED, 500 Garrigus Building, University of Kentucky, Lexington, KY 40546 or call (859) 257-7582.



To better reflect the growing diversity in our country, the 2000 Census changed how people could report their race. For the first time, people could report if they were a member of more than one racial category. Hispanic origin refers to ethnicity, a distinct concept from race, and thus is counted separately. "Kentucky: By the Numbers" is available online at http://www.ca.uky.edu/snarl.

April, 2002

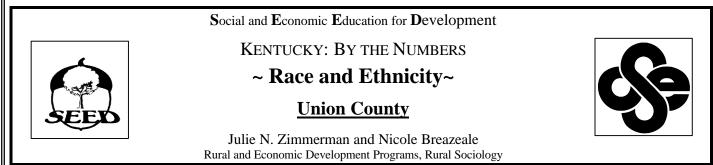
	<u>County</u>	<u>State</u>
Total Population	8,125	4,041,769
Number of People Reporting One Race Only	8,069	3,999,326
Percent of Population Reporting One Race Only	99.3%	98.9%
White only	7,954	3,640,889
Percent of all People Reporting One Race Only who are White	98.6%	91.0%
African American Only	24	295,994
Percent of all People Reporting One Race Only who are African American	0.3%	7.4%
American Indian or Alaska Native Only	30	8,616
Asian-Only	6	29,744
Hawaiian & Other Pacific Islander Only	0	1,460
Some Other Race	55	22,623
Number of People Reporting Two or More Races	56	42,443
Percent of all People Reporting Two or More Races	0.7%	1.1%
Hispanic or Latino of any Race	111	59,939
Not Hispanic	8,014	3,981,830
Percent of all People that are Hispanic or Latino of any Race	1.4%	1.5%

http://cbpa.louisville.edu/ksdc/

Additional data and information on the 2000 Census and are available from the U.S. Census Bureau website at

http://www.census.gov/

**SEED** (Social and Economic Education for Development) is a program of the Kentucky Cooperative Extension Service at the University of Kentucky. Faculty draw on the resources of the Social and Natural Resources Information Laboratory and professional contacts at the University of Kentucky, other agencies, and community programs throughout the country. For more information contact your local Cooperative Extension office or Dr. Richard C. Maurer, SEED, 500 Garrigus Building, University of Kentucky, Lexington, KY 40546 or call (859) 257-7582.



To better reflect the growing diversity in our country, the 2000 Census changed how people could report their race. For the first time, people could report if they were a member of more than one racial category. Hispanic origin refers to ethnicity, a distinct concept from race, and thus is counted separately. "Kentucky: By the Numbers" is available online at http://www.ca.uky.edu/snarl.

April, 2002

	<u>County</u>	<u>State</u>
Total Population	15,637	4,041,769
Number of People Reporting One Race Only	15,422	3,999,326
Percent of Population Reporting One Race Only	98.6%	98.9%
White only	13,297	3,640,889
Percent of all People Reporting One Race Only who are White	86.2%	91.0%
African American Only	2,015	295,994
Percent of all People Reporting One Race Only who are African American	13.1%	7.4%
American Indian or Alaska Native Only	26	8,616
Asian-Only	23	29,744
Hawaiian & Other Pacific Islander Only	0	1,460
Some Other Race	61	22,623
Number of People Reporting Two or More Races	215	42,443
Percent of all People Reporting Two or More Races	1.4%	1.1%
Hispanic or Latino of any Race	244	59,939
Not Hispanic	15,393	3,981,830
Percent of all People that are Hispanic or Latino of any Race	1.6%	1.5%

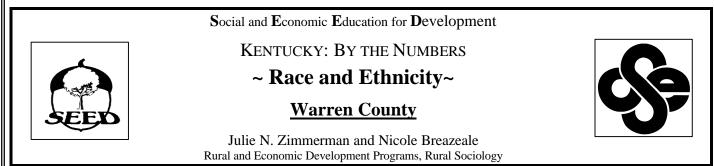
were downloaded the Kentucky State Data Center at

http://cbpa.louisville.edu/ksdc/

Additional data and information on the 2000 Census and are available from the U.S. Census Bureau website at

http://www.census.gov/

SEED (Social and Economic Education for Development) is a program of the Kentucky Cooperative Extension Service at the University of Kentucky. Faculty draw on the resources of the Social and Natural Resources Information Laboratory and professional contacts at the University of Kentucky, other agencies, and community programs throughout the country. For more information contact your local Cooperative Extension office or Dr. Richard C. Maurer, SEED, 500 Garrigus Building, University of Kentucky, Lexington, KY 40546 or call (859) 257-7582.



To better reflect the growing diversity in our country, the 2000 Census changed how people could report their race. For the first time, people could report if they were a member of more than one racial category. Hispanic origin refers to ethnicity, a distinct concept from race, and thus is counted separately. "Kentucky: By the Numbers" is available online at http://www.ca.uky.edu/snarl.

April, 2002

	<u>County</u>	<u>State</u>
Total Population	92,522	4,041,769
Number of People Reporting One Race Only	91,181	3,999,326
Percent of Population Reporting One Race Only	98.6%	98.9%
White only	80,474	3,640,889
Percent of all People Reporting One Race Only who are White	88.3%	91.0%
African American Only	7,934	295,994
Percent of all People Reporting One Race Only who are African American	8.7%	7.4%
American Indian or Alaska Native Only	223	8,616
Asian-Only	1,251	29,744
Hawaiian & Other Pacific Islander Only	70	1,460
Some Other Race	1,229	22,623
Number of People Reporting Two or More Races	1,341	42,443
Percent of all People Reporting Two or More Races	1.4%	1.1%
Hispanic or Latino of any Race	2,466	59,939
Not Hispanic	90,056	3,981,830
Percent of all People that are Hispanic or Latino of any Race	2.7%	1.5%

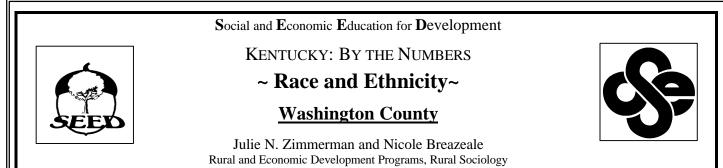
were downloaded the Kentucky State Data Center at

http://cbpa.louisville.edu/ksdc/

Additional data and information on the 2000 Census and are available from the U.S. Census Bureau website at

http://www.census.gov/

**SEED** (Social and Economic Education for Development) is a program of the Kentucky Cooperative Extension Service at the University of Kentucky. Faculty draw on the resources of the Social and Natural Resources Information Laboratory and professional contacts at the University of Kentucky, other agencies, and community programs throughout the country. For more information contact your local Cooperative Extension office or Dr. Richard C. Maurer, SEED, 500 Garrigus Building, University of Kentucky, Lexington, KY 40546 or call (859) 257-7582.



To better reflect the growing diversity in our country, the 2000 Census changed how people could report their race. For the first time, people could report if they were a member of more than one racial category. Hispanic origin refers to ethnicity, a distinct concept from race, and thus is counted separately. "Kentucky: By the Numbers" is available online at http://www.ca.uky.edu/snarl.

April, 2002

	<u>County</u>	<u>State</u>
Total Population	10,916	4,041,769
Number of People Reporting One Race Only	10,827	3,999,326
Percent of Population Reporting One Race Only	99.2%	98.9%
White only	9,892	3,640,889
Percent of all People Reporting One Race Only who are White	91.4%	91.0%
African American Only	820	295,994
Percent of all People Reporting One Race Only who are African American	7.6%	7.4%
American Indian or Alaska Native Only	17	8,616
Asian-Only	31	29,744
Hawaiian & Other Pacific Islander Only	0	1,460
Some Other Race	67	22,623
Number of People Reporting Two or More Races	89	42,443
Percent of all People Reporting Two or More Races	0.8%	1.1%
Hispanic or Latino of any Race	175	59,939
Not Hispanic	10,741	3,981,830
Percent of all People that are Hispanic or Latino of any Race	1.6%	1.5%

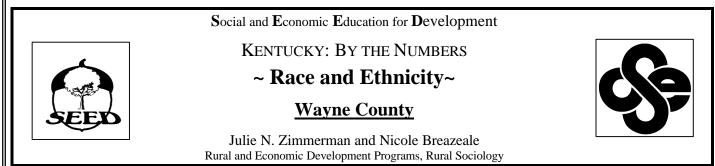
were downloaded the Kentucky State Data Center at

http://cbpa.louisville.edu/ksdc/

Additional data and information on the 2000 Census and are available from the U.S. Census Bureau website at

http://www.census.gov/

SEED (Social and Economic Education for Development) is a program of the Kentucky Cooperative Extension Service at the University of Kentucky. Faculty draw on the resources of the Social and Natural Resources Information Laboratory and professional contacts at the University of Kentucky, other agencies, and community programs throughout the country. For more information contact your local Cooperative Extension office or Dr. Richard C. Maurer, SEED, 500 Garrigus Building, University of Kentucky, Lexington, KY 40546 or call (859) 257-7582.



To better reflect the growing diversity in our country, the 2000 Census changed how people could report their race. For the first time, people could report if they were a member of more than one racial category. Hispanic origin refers to ethnicity, a distinct concept from race, and thus is counted separately. "Kentucky: By the Numbers" is available online at http://www.ca.uky.edu/snarl.

April, 2002

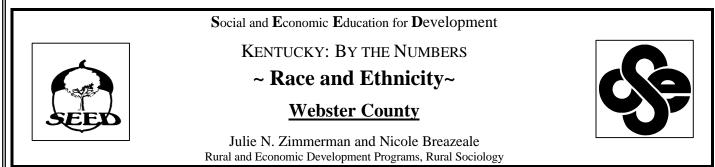
	<u>County</u>	<u>State</u>
Total Population	19,923	4,041,769
Number of People Reporting One Race Only	19,768	3,999,326
Percent of Population Reporting One Race Only	99.2%	98.9%
White only	19,321	3,640,889
Percent of all People Reporting One Race Only who are White	97.7%	91.0%
African American Only	297	295,994
Percent of all People Reporting One Race Only who are African American	1.5%	7.4%
American Indian or Alaska Native Only	35	8,616
Asian-Only	22	29,744
Hawaiian & Other Pacific Islander Only	0	1,460
Some Other Race	93	22,623
Number of People Reporting Two or More Races	155	42,443
Percent of all People Reporting Two or More Races	0.8%	1.1%
Hispanic or Latino of any Race	291	59,939
Not Hispanic	19,632	3,981,830
Percent of all People that are Hispanic or Latino of any Race	1.5%	1.5%

http://cbpa.louisville.edu/ksdc/

Additional data and information on the 2000 Census and are available from the U.S. Census Bureau website at

http://www.census.gov/

**SEED** (Social and Economic Education for Development) is a program of the Kentucky Cooperative Extension Service at the University of Kentucky. Faculty draw on the resources of the Social and Natural Resources Information Laboratory and professional contacts at the University of Kentucky, other agencies, and community programs throughout the country. For more information contact your local Cooperative Extension office or Dr. Richard C. Maurer, SEED, 500 Garrigus Building, University of Kentucky, Lexington, KY 40546 or call (859) 257-7582.



To better reflect the growing diversity in our country, the 2000 Census changed how people could report their race. For the first time, people could report if they were a member of more than one racial category. Hispanic origin refers to ethnicity, a distinct concept from race, and thus is counted separately. "Kentucky: By the Numbers" is available online at http://www.ca.uky.edu/snarl.

April, 2002

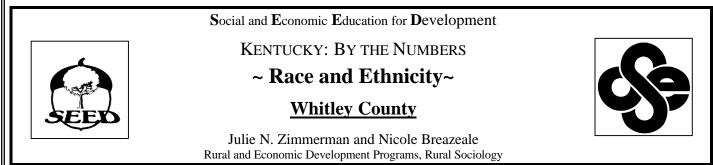
	<u>County</u>	<u>State</u>
Total Population	14,120	4,041,769
Number of People Reporting One Race Only	14,025	3,999,326
Percent of Population Reporting One Race Only	99.3%	98.9%
White only	13,220	3,640,889
Percent of all People Reporting One Race Only who are White	94.3%	91.0%
African American Only	660	295,994
Percent of all People Reporting One Race Only who are African American	4.7%	7.4%
American Indian or Alaska Native Only	16	8,616
Asian-Only	9	29,744
Hawaiian & Other Pacific Islander Only	11	1,460
Some Other Race	109	22,623
Number of People Reporting Two or More Races	95	42,443
Percent of all People Reporting Two or More Races	0.7%	1.1%
Hispanic or Latino of any Race	268	59,939
Not Hispanic	13,852	3,981,830
Percent of all People that are Hispanic or Latino of any Race	1.9%	1.5%

http://cbpa.louisville.edu/ksdc/

Additional data and information on the 2000 Census and are available from the U.S. Census Bureau website at

http://www.census.gov/

**SEED** (Social and Economic Education for Development) is a program of the Kentucky Cooperative Extension Service at the University of Kentucky. Faculty draw on the resources of the Social and Natural Resources Information Laboratory and professional contacts at the University of Kentucky, other agencies, and community programs throughout the country. For more information contact your local Cooperative Extension office or Dr. Richard C. Maurer, SEED, 500 Garrigus Building, University of Kentucky, Lexington, KY 40546 or call (859) 257-7582.



To better reflect the growing diversity in our country, the 2000 Census changed how people could report their race. For the first time, people could report if they were a member of more than one racial category. Hispanic origin refers to ethnicity, a distinct concept from race, and thus is counted separately. "Kentucky: By the Numbers" is available online at http://www.ca.uky.edu/snarl.

April, 2002

	<u>County</u>	<u>State</u>
Total Population	35,865	4,041,769
Number of People Reporting One Race Only	35,591	3,999,326
Percent of Population Reporting One Race Only	99.2%	98.9%
White only	35,280	3,640,889
Percent of all People Reporting One Race Only who are White	99.1%	91.0%
African American Only	123	295,994
Percent of all People Reporting One Race Only who are African American	0.3%	7.4%
American Indian or Alaska Native Only	81	8,616
Asian-Only	71	29,744
Hawaiian & Other Pacific Islander Only	5	1,460
Some Other Race	31	22,623
Number of People Reporting Two or More Races	274	42,443
Percent of all People Reporting Two or More Races	0.8%	1.1%
Hispanic or Latino of any Race	249	59,939
Not Hispanic	35,616	3,981,830
Percent of all People that are Hispanic or Latino of any Race	0.7%	1.5%

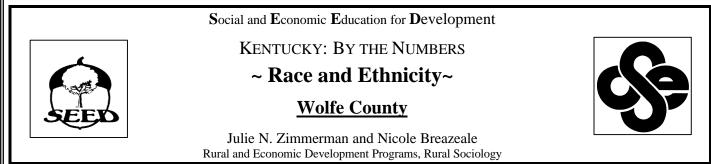
These data are from the 2000 Census and were downloaded the Kentucky State Data Center at

http://cbpa.louisville.edu/ksdc/

Additional data and information on the 2000 Census and are available from the U.S. Census Bureau website at

http://www.census.gov/

**SEED** (Social and Economic Education for Development) is a program of the Kentucky Cooperative Extension Service at the University of Kentucky. Faculty draw on the resources of the Social and Natural Resources Information Laboratory and professional contacts at the University of Kentucky, other agencies, and community programs throughout the country. For more information contact your local Cooperative Extension office or Dr. Richard C. Maurer, SEED, 500 Garrigus Building, University of Kentucky, Lexington, KY 40546 or call (859) 257-7582.



To better reflect the growing diversity in our country, the 2000 Census changed how people could report their race. For the first time, people could report if they were a member of more than one racial category. Hispanic origin refers to ethnicity, a distinct concept from race, and thus is counted separately. "Kentucky: By the Numbers" is available online at http://www.ca.uky.edu/snarl.

April, 2002

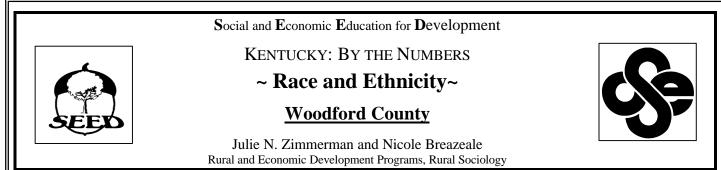
	<u>County</u>	<u>State</u>
Total Population	7,065	4,041,769
Number of People Reporting One Race Only	7,042	3,999,326
Percent of Population Reporting One Race Only	99.7%	98.9%
White only	7,011	3,640,889
Percent of all People Reporting One Race Only who are White	99.6%	91.0%
African American Only	17	295,994
Percent of all People Reporting One Race Only who are African American	0.2%	7.4%
American Indian or Alaska Native Only	6	8,616
Asian-Only	2	29,744
Hawaiian & Other Pacific Islander Only	2	1,460
Some Other Race	4	22,623
Number of People Reporting Two or More Races	23	42,443
Percent of all People Reporting Two or More Races	0.3%	1.1%
Hispanic or Latino of any Race	36	59,939
Not Hispanic	7,029	3,981,830
Percent of all People that are Hispanic or Latino of any Race	0.5%	1.5%

http://cbpa.louisville.edu/ksdc/

Additional data and information on the 2000 Census and are available from the U.S. Census Bureau website at

http://www.census.gov/

**SEED** (Social and Economic Education for Development) is a program of the Kentucky Cooperative Extension Service at the University of Kentucky. Faculty draw on the resources of the Social and Natural Resources Information Laboratory and professional contacts at the University of Kentucky, other agencies, and community programs throughout the country. For more information contact your local Cooperative Extension office or Dr. Richard C. Maurer, SEED, 500 Garrigus Building, University of Kentucky, Lexington, KY 40546 or call (859) 257-7582.



To better reflect the growing diversity in our country, the 2000 Census changed how people could report their race. For the first time, people could report if they were a member of more than one racial category. Hispanic origin refers to ethnicity, a distinct concept from race, and thus is counted separately. "Kentucky: By the Numbers" is available online at http://www.ca.uky.edu/snarl.

April, 2002

	<u>County</u>	<u>State</u>
Total Population	23,208	4,041,769
Number of People Reporting One Race Only	22,993	3,999,326
Percent of Population Reporting One Race Only	99.1%	98.9%
White only	21,371	3,640,889
Percent of all People Reporting One Race Only who are White	92.9%	91.0%
African American Only	1,256	295,994
Percent of all People Reporting One Race Only who are African American	5.5%	7.4%
American Indian or Alaska Native Only	30	8,616
Asian-Only	71	29,744
Hawaiian & Other Pacific Islander Only	2	1,460
Some Other Race	263	22,623
Number of People Reporting Two or More Races	215	42,443
Percent of all People Reporting Two or More Races	0.9%	1.1%
Hispanic or Latino of any Race	695	59,939
Not Hispanic	22,513	3,981,830
Percent of all People that are Hispanic or Latino of any Race	3.0%	1.5%

were downloaded the Kentucky State Data Center at

http://cbpa.louisville.edu/ksdc/

Additional data and information on the 2000 Census and are available from the U.S. Census Bureau website at

http://www.census.gov/

**SEED** (Social and Economic Education for Development) is a program of the Kentucky Cooperative Extension Service at the University of Kentucky. Faculty draw on the resources of the Social and Natural Resources Information Laboratory and professional contacts at the University of Kentucky, other agencies, and community programs throughout the country. For more information contact your local Cooperative Extension office or Dr. Richard C. Maurer, SEED, 500 Garrigus Building, University of Kentucky, Lexington, KY 40546 or call (859) 257-7582.