

To better reflect the growing diversity in our country, the 2000 Census changed how people could report their race. For the first time, people could report if they were a member of more than one racial category. Hispanic origin refers to ethnicity, a distinct concept from race, and thus is counted separately. "Kentucky: By the Numbers" is available online at http://www.ca.uky.edu/snarl.

April, 2002

	<u>County</u>	<u>State</u>
Total Population	91,545	4,041,769
Number of People Reporting One Race Only	90,689	3,999,326
Percent of Population Reporting One Race Only	99.1%	98.9%
White only	85,772	3,640,889
Percent of all People Reporting One Race Only who are White	94.6%	91.0%
African American Only	3,982	295,994
Percent of all People Reporting One Race Only who are African American	4.4%	7.4%
American Indian or Alaska Native Only	120	8,616
Asian-Only	393	29,744
Hawaiian & Other Pacific Islander Only	17	1,460
Some Other Race	405	22,623
Number of People Reporting Two or More Races	856	42,443
Percent of all People Reporting Two or More Races	0.9%	1.1%
Hispanic or Latino of any Race	845	59,939
Not Hispanic	90,700	3,981,830
Percent of all People that are Hispanic or Latino of any Race	0.9%	1.5%

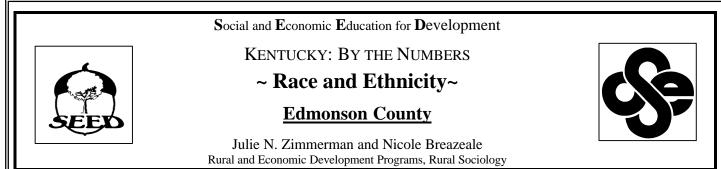
were downloaded the Kentucky State Data Center at

http://cbpa.louisville.edu/ksdc/

Additional data and information on the 2000 Census and are available from the U.S. Census Bureau website at

http://www.census.gov/

SEED (Social and Economic Education for Development) is a program of the Kentucky Cooperative Extension Service at the University of Kentucky. Faculty draw on the resources of the Social and Natural Resources Information Laboratory and professional contacts at the University of Kentucky, other agencies, and community programs throughout the country. For more information contact your local Cooperative Extension office or Dr. Richard C. Maurer, SEED, 500 Garrigus Building, University of Kentucky, Lexington, KY 40546 or call (859) 257-7582.



To better reflect the growing diversity in our country, the 2000 Census changed how people could report their race. For the first time, people could report if they were a member of more than one racial category. Hispanic origin refers to ethnicity, a distinct concept from race, and thus is counted separately. "Kentucky: By the Numbers" is available online at http://www.ca.uky.edu/snarl.

April, 2002

	<u>County</u>	<u>State</u>
Total Population	11,644	4,041,769
Number of People Reporting One Race Only	11,590	3,999,326
Percent of Population Reporting One Race Only	99.5%	98.9%
White only	11,457	3,640,889
Percent of all People Reporting One Race Only who are White	98.9%	91.0%
African American Only	67	295,994
Percent of all People Reporting One Race Only who are African American	0.6%	7.4%
American Indian or Alaska Native Only	51	8,616
Asian-Only	8	29,744
Hawaiian & Other Pacific Islander Only	0	1,460
Some Other Race	7	22,623
Number of People Reporting Two or More Races	54	42,443
Percent of all People Reporting Two or More Races	0.5%	1.1%
Hispanic or Latino of any Race	65	59,939
Not Hispanic	11,579	3,981,830
Percent of all People that are Hispanic or Latino of any Race	0.6%	1.5%

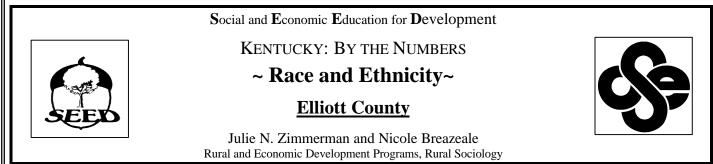
were downloaded the Kentucky State Data Center at

http://cbpa.louisville.edu/ksdc/

Additional data and information on the 2000 Census and are available from the U.S. Census Bureau website at

http://www.census.gov/

SEED (Social and Economic Education for Development) is a program of the Kentucky Cooperative Extension Service at the University of Kentucky. Faculty draw on the resources of the Social and Natural Resources Information Laboratory and professional contacts at the University of Kentucky, other agencies, and community programs throughout the country. For more information contact your local Cooperative Extension office or Dr. Richard C. Maurer, SEED, 500 Garrigus Building, University of Kentucky, Lexington, KY 40546 or call (859) 257-7582.



To better reflect the growing diversity in our country, the 2000 Census changed how people could report their race. For the first time, people could report if they were a member of more than one racial category. Hispanic origin refers to ethnicity, a distinct concept from race, and thus is counted separately. "Kentucky: By the Numbers" is available online at http://www.ca.uky.edu/snarl.

April, 2002

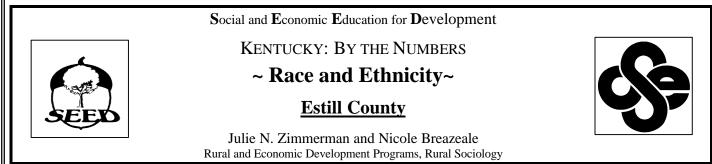
	<u>County</u>	<u>State</u>
Total Population	6,748	4,041,769
Number of People Reporting One Race Only	6,692	3,999,326
Percent of Population Reporting One Race Only	99.2%	98.9%
White only	6,683	3,640,889
Percent of all People Reporting One Race Only who are White	99.9%	91.0%
African American Only	2	295,994
Percent of all People Reporting One Race Only who are African American	0.0%	7.4%
American Indian or Alaska Native Only	5	8,616
Asian-Only	0	29,744
Hawaiian & Other Pacific Islander Only	1	1,460
Some Other Race	1	22,623
Number of People Reporting Two or More Races	56	42,443
Percent of all People Reporting Two or More Races	0.8%	1.1%
Hispanic or Latino of any Race	40	59,939
Not Hispanic	6,708	3,981,830
Percent of all People that are Hispanic or Latino of any Race	0.6%	1.5%

http://cbpa.louisville.edu/ksdc/

Additional data and information on the 2000 Census and are available from the U.S. Census Bureau website at

http://www.census.gov/

SEED (Social and Economic Education for Development) is a program of the Kentucky Cooperative Extension Service at the University of Kentucky. Faculty draw on the resources of the Social and Natural Resources Information Laboratory and professional contacts at the University of Kentucky, other agencies, and community programs throughout the country. For more information contact your local Cooperative Extension office or Dr. Richard C. Maurer, SEED, 500 Garrigus Building, University of Kentucky, Lexington, KY 40546 or call (859) 257-7582.



To better reflect the growing diversity in our country, the 2000 Census changed how people could report their race. For the first time, people could report if they were a member of more than one racial category. Hispanic origin refers to ethnicity, a distinct concept from race, and thus is counted separately. "Kentucky: By the Numbers" is available online at http://www.ca.uky.edu/snarl.

April, 2002

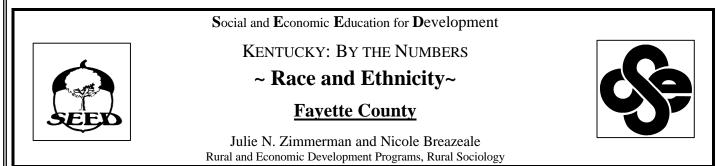
	<u>County</u>	<u>State</u>
Total Population	15,307	4,041,769
Number of People Reporting One Race Only	15,232	3,999,326
Percent of Population Reporting One Race Only	99.5%	98.9%
White only	15,165	3,640,889
Percent of all People Reporting One Race Only who are White	99.6%	91.0%
African American Only	17	295,994
Percent of all People Reporting One Race Only who are African American	0.1%	7.4%
American Indian or Alaska Native Only	36	8,616
Asian-Only	5	29,744
Hawaiian & Other Pacific Islander Only	0	1,460
Some Other Race	9	22,623
Number of People Reporting Two or More Races	75	42,443
Percent of all People Reporting Two or More Races	0.5%	1.1%
Hispanic or Latino of any Race	81	59,939
Not Hispanic	15,226	3,981,830
Percent of all People that are Hispanic or Latino of any Race	0.5%	1.5%

http://cbpa.louisville.edu/ksdc/

Additional data and information on the 2000 Census and are available from the U.S. Census Bureau website at

http://www.census.gov/

SEED (Social and Economic Education for Development) is a program of the Kentucky Cooperative Extension Service at the University of Kentucky. Faculty draw on the resources of the Social and Natural Resources Information Laboratory and professional contacts at the University of Kentucky, other agencies, and community programs throughout the country. For more information contact your local Cooperative Extension office or Dr. Richard C. Maurer, SEED, 500 Garrigus Building, University of Kentucky, Lexington, KY 40546 or call (859) 257-7582.



To better reflect the growing diversity in our country, the 2000 Census changed how people could report their race. For the first time, people could report if they were a member of more than one racial category. Hispanic origin refers to ethnicity, a distinct concept from race, and thus is counted separately. "Kentucky: By the Numbers" is available online at http://www.ca.uky.edu/snarl.

April, 2002

	<u>County</u>	<u>State</u>
Total Population	260,512	4,041,769
Number of People Reporting One Race Only	256,398	3,999,326
Percent of Population Reporting One Race Only	98.4%	98.9%
White only	211,120	3,640,889
Percent of all People Reporting One Race Only who are White	82.3%	91.0%
African American Only	35,116	295,994
Percent of all People Reporting One Race Only who are African American	13.7%	7.4%
American Indian or Alaska Native Only	507	8,616
Asian-Only	6,407	29,744
Hawaiian & Other Pacific Islander Only	83	1,460
Some Other Race	3,165	22,623
Number of People Reporting Two or More Races	4,114	42,443
Percent of all People Reporting Two or More Races	1.6%	1.1%
Hispanic or Latino of any Race	8,561	59,939
Not Hispanic	251,951	3,981,830
Percent of all People that are Hispanic or Latino of any Race	3.3%	1.5%

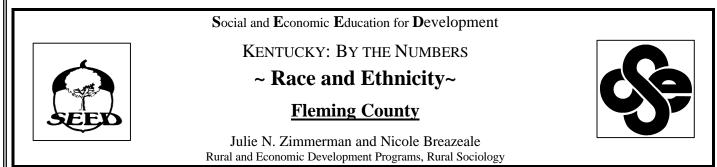
were downloaded the Kentucky State Data Center at

http://cbpa.louisville.edu/ksdc/

Additional data and information on the 2000 Census and are available from the U.S. Census Bureau website at

http://www.census.gov/

SEED (Social and Economic Education for Development) is a program of the Kentucky Cooperative Extension Service at the University of Kentucky. Faculty draw on the resources of the Social and Natural Resources Information Laboratory and professional contacts at the University of Kentucky, other agencies, and community programs throughout the country. For more information contact your local Cooperative Extension office or Dr. Richard C. Maurer, SEED, 500 Garrigus Building, University of Kentucky, Lexington, KY 40546 or call (859) 257-7582.



To better reflect the growing diversity in our country, the 2000 Census changed how people could report their race. For the first time, people could report if they were a member of more than one racial category. Hispanic origin refers to ethnicity, a distinct concept from race, and thus is counted separately. "Kentucky: By the Numbers" is available online at http://www.ca.uky.edu/snarl.

April, 2002

	<u>County</u>	<u>State</u>
Total Population	13,792	4,041,769
Number of People Reporting One Race Only	13,700	3,999,326
Percent of Population Reporting One Race Only	99.3%	98.9%
White only	13,424	3,640,889
Percent of all People Reporting One Race Only who are White	98.0%	91.0%
African American Only	195	295,994
Percent of all People Reporting One Race Only who are African American	1.4%	7.4%
American Indian or Alaska Native Only	19	8,616
Asian-Only	23	29,744
Hawaiian & Other Pacific Islander Only	0	1,460
Some Other Race	39	22,623
Number of People Reporting Two or More Races	92	42,443
Percent of all People Reporting Two or More Races	0.7%	1.1%
Hispanic or Latino of any Race	103	59,939
Not Hispanic	13,689	3,981,830
Percent of all People that are Hispanic or Latino of any Race	0.7%	1.5%

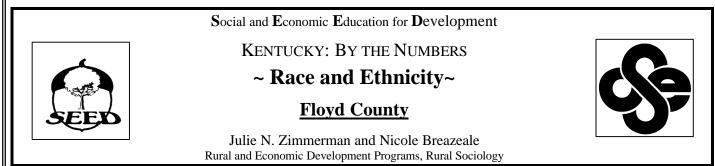
were downloaded the Kentucky State Data Center at

http://cbpa.louisville.edu/ksdc/

Additional data and information on the 2000 Census and are available from the U.S. Census Bureau website at

http://www.census.gov/

SEED (Social and Economic Education for Development) is a program of the Kentucky Cooperative Extension Service at the University of Kentucky. Faculty draw on the resources of the Social and Natural Resources Information Laboratory and professional contacts at the University of Kentucky, other agencies, and community programs throughout the country. For more information contact your local Cooperative Extension office or Dr. Richard C. Maurer, SEED, 500 Garrigus Building, University of Kentucky, Lexington, KY 40546 or call (859) 257-7582.



To better reflect the growing diversity in our country, the 2000 Census changed how people could report their race. For the first time, people could report if they were a member of more than one racial category. Hispanic origin refers to ethnicity, a distinct concept from race, and thus is counted separately. "Kentucky: By the Numbers" is available online at http://www.ca.uky.edu/snarl.

April, 2002

	<u>County</u>	<u>State</u>
Total Population	42,441	4,041,769
Number of People Reporting One Race Only	42,261	3,999,326
Percent of Population Reporting One Race Only	99.6%	98.9%
White only	41,478	3,640,889
Percent of all People Reporting One Race Only who are White	98.1%	91.0%
African American Only	546	295,994
Percent of all People Reporting One Race Only who are African American	1.3%	7.4%
American Indian or Alaska Native Only	49	8,616
Asian-Only	102	29,744
Hawaiian & Other Pacific Islander Only	34	1,460
Some Other Race	52	22,623
Number of People Reporting Two or More Races	180	42,443
Percent of all People Reporting Two or More Races	0.4%	1.1%
Hispanic or Latino of any Race	260	59,939
Not Hispanic	42,181	3,981,830
Percent of all People that are Hispanic or Latino of any Race	0.6%	1.5%

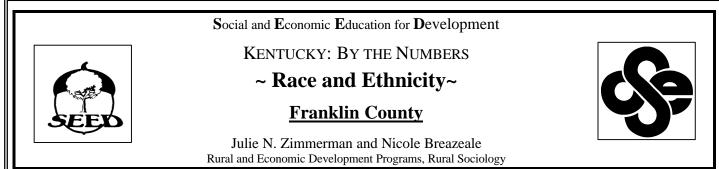
were downloaded the Kentucky State Data Center at

http://cbpa.louisville.edu/ksdc/

Additional data and information on the 2000 Census and are available from the U.S. Census Bureau website at

http://www.census.gov/

SEED (Social and Economic Education for Development) is a program of the Kentucky Cooperative Extension Service at the University of Kentucky. Faculty draw on the resources of the Social and Natural Resources Information Laboratory and professional contacts at the University of Kentucky, other agencies, and community programs throughout the country. For more information contact your local Cooperative Extension office or Dr. Richard C. Maurer, SEED, 500 Garrigus Building, University of Kentucky, Lexington, KY 40546 or call (859) 257-7582.



To better reflect the growing diversity in our country, the 2000 Census changed how people could report their race. For the first time, people could report if they were a member of more than one racial category. Hispanic origin refers to ethnicity, a distinct concept from race, and thus is counted separately. "Kentucky: By the Numbers" is available online at http://www.ca.uky.edu/snarl.

April, 2002

	<u>County</u>	<u>State</u>
Total Population	47,687	4,041,769
Number of People Reporting One Race Only	47,097	3,999,326
Percent of Population Reporting One Race Only	98.8%	98.9%
White only	41,953	3,640,889
Percent of all People Reporting One Race Only who are White	89.1%	91.0%
African American Only	4,463	295,994
Percent of all People Reporting One Race Only who are African American	9.5%	7.4%
American Indian or Alaska Native Only	63	8,616
Asian-Only	344	29,744
Hawaiian & Other Pacific Islander Only	10	1,460
Some Other Race	264	22,623
Number of People Reporting Two or More Races	590	42,443
Percent of all People Reporting Two or More Races	1.2%	1.1%
Hispanic or Latino of any Race	531	59,939
Not Hispanic	47,156	3,981,830
Percent of all People that are Hispanic or Latino of any Race	1.1%	1.5%

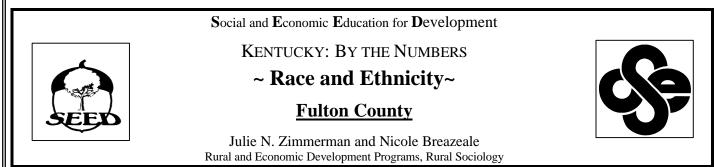
These data are from the 2000 Census and were downloaded the Kentucky State Data Center at

http://cbpa.louisville.edu/ksdc/

Additional data and information on the 2000 Census and are available from the U.S. Census Bureau website at

http://www.census.gov/

SEED (Social and Economic Education for Development) is a program of the Kentucky Cooperative Extension Service at the University of Kentucky. Faculty draw on the resources of the Social and Natural Resources Information Laboratory and professional contacts at the University of Kentucky, other agencies, and community programs throughout the country. For more information contact your local Cooperative Extension office or Dr. Richard C. Maurer, SEED, 500 Garrigus Building, University of Kentucky, Lexington, KY 40546 or call (859) 257-7582.



To better reflect the growing diversity in our country, the 2000 Census changed how people could report their race. For the first time, people could report if they were a member of more than one racial category. Hispanic origin refers to ethnicity, a distinct concept from race, and thus is counted separately. "Kentucky: By the Numbers" is available online at http://www.ca.uky.edu/snarl.

April, 2002

	<u>County</u>	<u>State</u>
Total Population	7,752	4,041,769
Number of People Reporting One Race Only	7,679	3,999,326
Percent of Population Reporting One Race Only	99.1%	98.9%
White only	5,823	3,640,889
Percent of all People Reporting One Race Only who are White	75.8%	91.0%
African American Only	1,798	295,994
Percent of all People Reporting One Race Only who are African American	23.4%	7.4%
American Indian or Alaska Native Only	9	8,616
Asian-Only	24	29,744
Hawaiian & Other Pacific Islander Only	0	1,460
Some Other Race	25	22,623
Number of People Reporting Two or More Races	73	42,443
Percent of all People Reporting Two or More Races	0.9%	1.1%
Hispanic or Latino of any Race	56	59,939
Not Hispanic	7,696	3,981,830
Percent of all People that are Hispanic or Latino of any Race	0.7%	1.5%

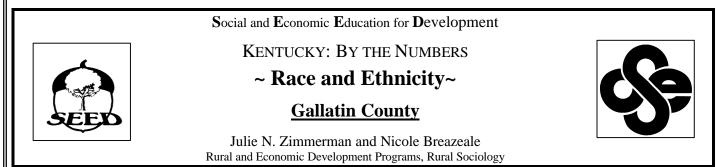
were downloaded the Kentucky State Data Center at

http://cbpa.louisville.edu/ksdc/

Additional data and information on the 2000 Census and are available from the U.S. Census Bureau website at

http://www.census.gov/

SEED (Social and Economic Education for Development) is a program of the Kentucky Cooperative Extension Service at the University of Kentucky. Faculty draw on the resources of the Social and Natural Resources Information Laboratory and professional contacts at the University of Kentucky, other agencies, and community programs throughout the country. For more information contact your local Cooperative Extension office or Dr. Richard C. Maurer, SEED, 500 Garrigus Building, University of Kentucky, Lexington, KY 40546 or call (859) 257-7582.



To better reflect the growing diversity in our country, the 2000 Census changed how people could report their race. For the first time, people could report if they were a member of more than one racial category. Hispanic origin refers to ethnicity, a distinct concept from race, and thus is counted separately. "Kentucky: By the Numbers" is available online at http://www.ca.uky.edu/snarl.

April, 2002

	<u>County</u>	<u>State</u>
Total Population	7,870	4,041,769
Number of People Reporting One Race Only	7,788	3,999,326
Percent of Population Reporting One Race Only	99.0%	98.9%
White only	7,612	3,640,889
Percent of all People Reporting One Race Only who are White	97.7%	91.0%
African American Only	125	295,994
Percent of all People Reporting One Race Only who are African American	1.6%	7.4%
American Indian or Alaska Native Only	14	8,616
Asian-Only	17	29,744
Hawaiian & Other Pacific Islander Only	0	1,460
Some Other Race	20	22,623
Number of People Reporting Two or More Races	82	42,443
Percent of all People Reporting Two or More Races	1.0%	1.1%
Hispanic or Latino of any Race	82	59,939
Not Hispanic	7,788	3,981,830
Percent of all People that are Hispanic or Latino of any Race	1.0%	1.5%

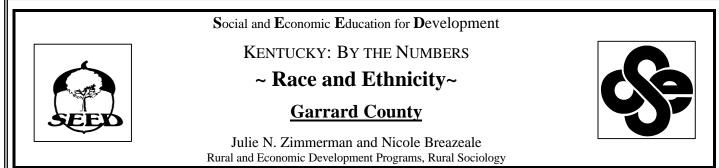
were downloaded the Kentucky State Data Center at

http://cbpa.louisville.edu/ksdc/

Additional data and information on the 2000 Census and are available from the U.S. Census Bureau website at

http://www.census.gov/

SEED (Social and Economic Education for Development) is a program of the Kentucky Cooperative Extension Service at the University of Kentucky. Faculty draw on the resources of the Social and Natural Resources Information Laboratory and professional contacts at the University of Kentucky, other agencies, and community programs throughout the country. For more information contact your local Cooperative Extension office or Dr. Richard C. Maurer, SEED, 500 Garrigus Building, University of Kentucky, Lexington, KY 40546 or call (859) 257-7582.



To better reflect the growing diversity in our country, the 2000 Census changed how people could report their race. For the first time, people could report if they were a member of more than one racial category. Hispanic origin refers to ethnicity, a distinct concept from race, and thus is counted separately. "Kentucky: By the Numbers" is available online at http://www.ca.uky.edu/snarl.

April, 2002

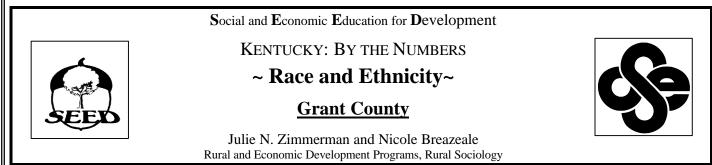
	<u>County</u>	<u>State</u>
Total Population	14,792	4,041,769
Number of People Reporting One Race Only	14,705	3,999,326
Percent of Population Reporting One Race Only	99.4%	98.9%
White only	14,163	3,640,889
Percent of all People Reporting One Race Only who are White	96.3%	91.0%
African American Only	453	295,994
Percent of all People Reporting One Race Only who are African American	3.1%	7.4%
American Indian or Alaska Native Only	19	8,616
Asian-Only	6	29,744
Hawaiian & Other Pacific Islander Only	0	1,460
Some Other Race	64	22,623
Number of People Reporting Two or More Races	87	42,443
Percent of all People Reporting Two or More Races	0.6%	1.1%
Hispanic or Latino of any Race	195	59,939
Not Hispanic	14,597	3,981,830
Percent of all People that are Hispanic or Latino of any Race	1.3%	1.5%

http://cbpa.louisville.edu/ksdc/

Additional data and information on the 2000 Census and are available from the U.S. Census Bureau website at

http://www.census.gov/

SEED (Social and Economic Education for Development) is a program of the Kentucky Cooperative Extension Service at the University of Kentucky. Faculty draw on the resources of the Social and Natural Resources Information Laboratory and professional contacts at the University of Kentucky, other agencies, and community programs throughout the country. For more information contact your local Cooperative Extension office or Dr. Richard C. Maurer, SEED, 500 Garrigus Building, University of Kentucky, Lexington, KY 40546 or call (859) 257-7582.



To better reflect the growing diversity in our country, the 2000 Census changed how people could report their race. For the first time, people could report if they were a member of more than one racial category. Hispanic origin refers to ethnicity, a distinct concept from race, and thus is counted separately. "Kentucky: By the Numbers" is available online at http://www.ca.uky.edu/snarl.

April, 2002

	<u>County</u>	<u>State</u>
Total Population	22,384	4,041,769
Number of People Reporting One Race Only	22,264	3,999,326
Percent of Population Reporting One Race Only	99.5%	98.9%
White only	22,006	3,640,889
Percent of all People Reporting One Race Only who are White	98.8%	91.0%
African American Only	57	295,994
Percent of all People Reporting One Race Only who are African American	0.3%	7.4%
American Indian or Alaska Native Only	51	8,616
Asian-Only	66	29,744
Hawaiian & Other Pacific Islander Only	12	1,460
Some Other Race	72	22,623
Number of People Reporting Two or More Races	120	42,443
Percent of all People Reporting Two or More Races	0.5%	1.1%
Hispanic or Latino of any Race	232	59,939
Not Hispanic	22,152	3,981,830
Percent of all People that are Hispanic or Latino of any Race	1.0%	1.5%

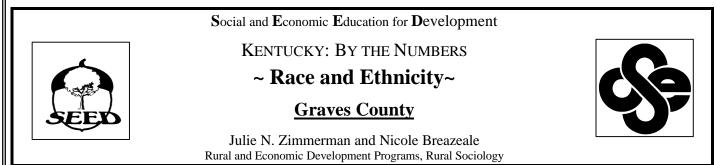
were downloaded the Kentucky State Data Center at

http://cbpa.louisville.edu/ksdc/

Additional data and information on the 2000 Census and are available from the U.S. Census Bureau website at

http://www.census.gov/

SEED (Social and Economic Education for Development) is a program of the Kentucky Cooperative Extension Service at the University of Kentucky. Faculty draw on the resources of the Social and Natural Resources Information Laboratory and professional contacts at the University of Kentucky, other agencies, and community programs throughout the country. For more information contact your local Cooperative Extension office or Dr. Richard C. Maurer, SEED, 500 Garrigus Building, University of Kentucky, Lexington, KY 40546 or call (859) 257-7582.



To better reflect the growing diversity in our country, the 2000 Census changed how people could report their race. For the first time, people could report if they were a member of more than one racial category. Hispanic origin refers to ethnicity, a distinct concept from race, and thus is counted separately. "Kentucky: By the Numbers" is available online at http://www.ca.uky.edu/snarl.

April, 2002

	<u>County</u>	<u>State</u>
Total Population	37,028	4,041,769
Number of People Reporting One Race Only	36,616	3,999,326
Percent of Population Reporting One Race Only	98.9%	98.9%
White only	34,335	3,640,889
Percent of all People Reporting One Race Only who are White	93.8%	91.0%
African American Only	1,645	295,994
Percent of all People Reporting One Race Only who are African American	4.5%	7.4%
American Indian or Alaska Native Only	75	8,616
Asian-Only	73	29,744
Hawaiian & Other Pacific Islander Only	5	1,460
Some Other Race	483	22,623
Number of People Reporting Two or More Races	412	42,443
Percent of all People Reporting Two or More Races	1.1%	1.1%
Hispanic or Latino of any Race	888	59,939
Not Hispanic	36,140	3,981,830
Percent of all People that are Hispanic or Latino of any Race	2.4%	1.5%

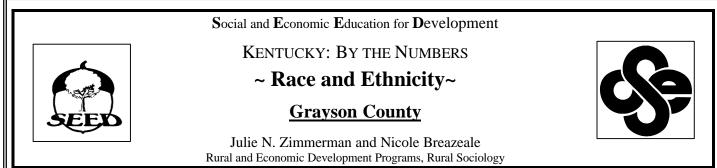
were downloaded the Kentucky State Data Center at

http://cbpa.louisville.edu/ksdc/

Additional data and information on the 2000 Census and are available from the U.S. Census Bureau website at

http://www.census.gov/

SEED (Social and Economic Education for Development) is a program of the Kentucky Cooperative Extension Service at the University of Kentucky. Faculty draw on the resources of the Social and Natural Resources Information Laboratory and professional contacts at the University of Kentucky, other agencies, and community programs throughout the country. For more information contact your local Cooperative Extension office or Dr. Richard C. Maurer, SEED, 500 Garrigus Building, University of Kentucky, Lexington, KY 40546 or call (859) 257-7582.



To better reflect the growing diversity in our country, the 2000 Census changed how people could report their race. For the first time, people could report if they were a member of more than one racial category. Hispanic origin refers to ethnicity, a distinct concept from race, and thus is counted separately. "Kentucky: By the Numbers" is available online at http://www.ca.uky.edu/snarl.

April, 2002

	<u>County</u>	<u>State</u>
Total Population	24,053	4,041,769
Number of People Reporting One Race Only	23,883	3,999,326
Percent of Population Reporting One Race Only	99.3%	98.9%
White only	23,634	3,640,889
Percent of all People Reporting One Race Only who are White	99.0%	91.0%
African American Only	120	295,994
Percent of all People Reporting One Race Only who are African American	0.5%	7.4%
American Indian or Alaska Native Only	40	8,616
Asian-Only	34	29,744
Hawaiian & Other Pacific Islander Only	2	1,460
Some Other Race	53	22,623
Number of People Reporting Two or More Races	170	42,443
Percent of all People Reporting Two or More Races	0.7%	1.1%
Hispanic or Latino of any Race	186	59,939
Not Hispanic	23,867	3,981,830
Percent of all People that are Hispanic or Latino of any Race	0.8%	1.5%

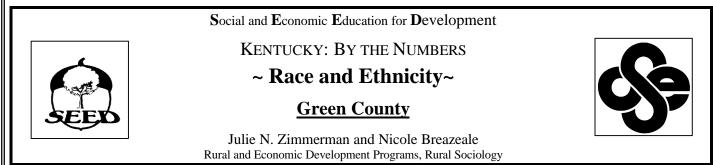
were downloaded the Kentucky State Data Center at

http://cbpa.louisville.edu/ksdc/

Additional data and information on the 2000 Census and are available from the U.S. Census Bureau website at

http://www.census.gov/

SEED (Social and Economic Education for Development) is a program of the Kentucky Cooperative Extension Service at the University of Kentucky. Faculty draw on the resources of the Social and Natural Resources Information Laboratory and professional contacts at the University of Kentucky, other agencies, and community programs throughout the country. For more information contact your local Cooperative Extension office or Dr. Richard C. Maurer, SEED, 500 Garrigus Building, University of Kentucky, Lexington, KY 40546 or call (859) 257-7582.



To better reflect the growing diversity in our country, the 2000 Census changed how people could report their race. For the first time, people could report if they were a member of more than one racial category. Hispanic origin refers to ethnicity, a distinct concept from race, and thus is counted separately. "Kentucky: By the Numbers" is available online at http://www.ca.uky.edu/snarl.

April, 2002

	<u>County</u>	<u>State</u>
Total Population	11,518	4,041,769
Number of People Reporting One Race Only	11,443	3,999,326
Percent of Population Reporting One Race Only	99.3%	98.9%
White only	11,079	3,640,889
Percent of all People Reporting One Race Only who are White	96.8%	91.0%
African American Only	301	295,994
Percent of all People Reporting One Race Only who are African American	2.6%	7.4%
American Indian or Alaska Native Only	12	8,616
Asian-Only	15	29,744
Hawaiian & Other Pacific Islander Only	0	1,460
Some Other Race	36	22,623
Number of People Reporting Two or More Races	75	42,443
Percent of all People Reporting Two or More Races	0.7%	1.1%
Hispanic or Latino of any Race	109	59,939
Not Hispanic	11,409	3,981,830
Percent of all People that are Hispanic or Latino of any Race	0.9%	1.5%

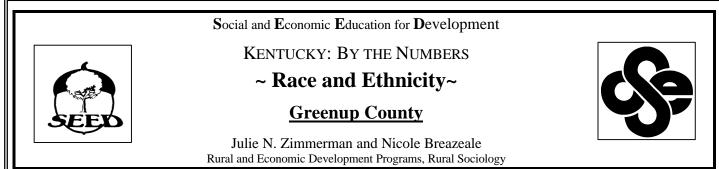
were downloaded the Kentucky State Data Center at

http://cbpa.louisville.edu/ksdc/

Additional data and information on the 2000 Census and are available from the U.S. Census Bureau website at

http://www.census.gov/

SEED (Social and Economic Education for Development) is a program of the Kentucky Cooperative Extension Service at the University of Kentucky. Faculty draw on the resources of the Social and Natural Resources Information Laboratory and professional contacts at the University of Kentucky, other agencies, and community programs throughout the country. For more information contact your local Cooperative Extension office or Dr. Richard C. Maurer, SEED, 500 Garrigus Building, University of Kentucky, Lexington, KY 40546 or call (859) 257-7582.



To better reflect the growing diversity in our country, the 2000 Census changed how people could report their race. For the first time, people could report if they were a member of more than one racial category. Hispanic origin refers to ethnicity, a distinct concept from race, and thus is counted separately. "Kentucky: By the Numbers" is available online at http://www.ca.uky.edu/snarl.

April, 2002

	<u>County</u>	<u>State</u>
Total Population	36,891	4,041,769
Number of People Reporting One Race Only	36,655	3,999,326
Percent of Population Reporting One Race Only	99.4%	98.9%
White only	36,179	3,640,889
Percent of all People Reporting One Race Only who are White	98.7%	91.0%
African American Only	212	295,994
Percent of all People Reporting One Race Only who are African American	0.6%	7.4%
American Indian or Alaska Native Only	69	8,616
Asian-Only	139	29,744
Hawaiian & Other Pacific Islander Only	1	1,460
Some Other Race	55	22,623
Number of People Reporting Two or More Races	236	42,443
Percent of all People Reporting Two or More Races	0.6%	1.1%
Hispanic or Latino of any Race	204	59,939
Not Hispanic	36,687	3,981,830
Percent of all People that are Hispanic or Latino of any Race	0.6%	1.5%

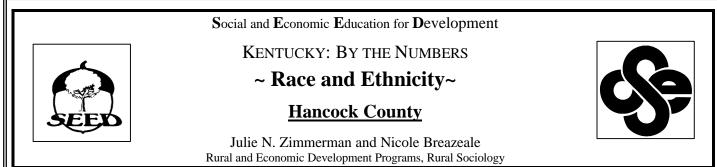
were downloaded the Kentucky State Data Center at

http://cbpa.louisville.edu/ksdc/

Additional data and information on the 2000 Census and are available from the U.S. Census Bureau website at

http://www.census.gov/

SEED (Social and Economic Education for Development) is a program of the Kentucky Cooperative Extension Service at the University of Kentucky. Faculty draw on the resources of the Social and Natural Resources Information Laboratory and professional contacts at the University of Kentucky, other agencies, and community programs throughout the country. For more information contact your local Cooperative Extension office or Dr. Richard C. Maurer, SEED, 500 Garrigus Building, University of Kentucky, Lexington, KY 40546 or call (859) 257-7582.



To better reflect the growing diversity in our country, the 2000 Census changed how people could report their race. For the first time, people could report if they were a member of more than one racial category. Hispanic origin refers to ethnicity, a distinct concept from race, and thus is counted separately. "Kentucky: By the Numbers" is available online at http://www.ca.uky.edu/snarl.

April, 2002

	<u>County</u>	<u>State</u>
Total Population	8,392	4,041,769
Number of People Reporting One Race Only	8,345	3,999,326
Percent of Population Reporting One Race Only	99.4%	98.9%
White only	8,222	3,640,889
Percent of all People Reporting One Race Only who are White	98.5%	91.0%
African American Only	71	295,994
Percent of all People Reporting One Race Only who are African American	0.9%	7.4%
American Indian or Alaska Native Only	24	8,616
Asian-Only	14	29,744
Hawaiian & Other Pacific Islander Only	0	1,460
Some Other Race	14	22,623
Number of People Reporting Two or More Races	47	42,443
Percent of all People Reporting Two or More Races	0.6%	1.1%
Hispanic or Latino of any Race	64	59,939
Not Hispanic	8,328	3,981,830
Percent of all People that are Hispanic or Latino of any Race	0.8%	1.5%

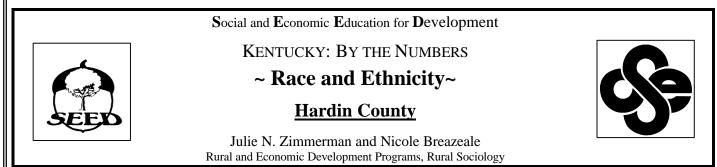
These data are from the 2000 Census and were downloaded the Kentucky State Data Center at

http://cbpa.louisville.edu/ksdc/

Additional data and information on the 2000 Census and are available from the U.S. Census Bureau website at

http://www.census.gov/

SEED (Social and Economic Education for Development) is a program of the Kentucky Cooperative Extension Service at the University of Kentucky. Faculty draw on the resources of the Social and Natural Resources Information Laboratory and professional contacts at the University of Kentucky, other agencies, and community programs throughout the country. For more information contact your local Cooperative Extension office or Dr. Richard C. Maurer, SEED, 500 Garrigus Building, University of Kentucky, Lexington, KY 40546 or call (859) 257-7582.



To better reflect the growing diversity in our country, the 2000 Census changed how people could report their race. For the first time, people could report if they were a member of more than one racial category. Hispanic origin refers to ethnicity, a distinct concept from race, and thus is counted separately. "Kentucky: By the Numbers" is available online at http://www.ca.uky.edu/snarl.

April, 2002

	<u>County</u>	<u>State</u>
Total Population	94,174	4,041,769
Number of People Reporting One Race Only	91,959	3,999,326
Percent of Population Reporting One Race Only	97.6%	98.9%
White only	77,217	3,640,889
Percent of all People Reporting One Race Only who are White	84.0%	91.0%
African American Only	11,178	295,994
Percent of all People Reporting One Race Only who are African American	12.2%	7.4%
American Indian or Alaska Native Only	392	8,616
Asian-Only	1,693	29,744
Hawaiian & Other Pacific Islander Only	209	1,460
Some Other Race	1,270	22,623
Number of People Reporting Two or More Races	2,215	42,443
Percent of all People Reporting Two or More Races	2.4%	1.1%
Hispanic or Latino of any Race	3,159	59,939
Not Hispanic	91,015	3,981,830
Percent of all People that are Hispanic or Latino of any Race	3.4%	1.5%

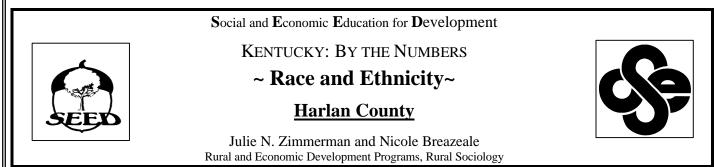
were downloaded the Kentucky State Data Center at

http://cbpa.louisville.edu/ksdc/

Additional data and information on the 2000 Census and are available from the U.S. Census Bureau website at

http://www.census.gov/

SEED (Social and Economic Education for Development) is a program of the Kentucky Cooperative Extension Service at the University of Kentucky. Faculty draw on the resources of the Social and Natural Resources Information Laboratory and professional contacts at the University of Kentucky, other agencies, and community programs throughout the country. For more information contact your local Cooperative Extension office or Dr. Richard C. Maurer, SEED, 500 Garrigus Building, University of Kentucky, Lexington, KY 40546 or call (859) 257-7582.



To better reflect the growing diversity in our country, the 2000 Census changed how people could report their race. For the first time, people could report if they were a member of more than one racial category. Hispanic origin refers to ethnicity, a distinct concept from race, and thus is counted separately. "Kentucky: By the Numbers" is available online at http://www.ca.uky.edu/snarl.

April, 2002

	<u>County</u>	<u>State</u>
Total Population	33,202	4,041,769
Number of People Reporting One Race Only	32,885	3,999,326
Percent of Population Reporting One Race Only	99.0%	98.9%
White only	31,728	3,640,889
Percent of all People Reporting One Race Only who are White	96.5%	91.0%
African American Only	869	295,994
Percent of all People Reporting One Race Only who are African American	2.6%	7.4%
American Indian or Alaska Native Only	159	8,616
Asian-Only	96	29,744
Hawaiian & Other Pacific Islander Only	5	1,460
Some Other Race	28	22,623
Number of People Reporting Two or More Races	317	42,443
Percent of all People Reporting Two or More Races	1.0%	1.1%
Hispanic or Latino of any Race	216	59,939
Not Hispanic	32,986	3,981,830
Percent of all People that are Hispanic or Latino of any Race	0.7%	1.5%

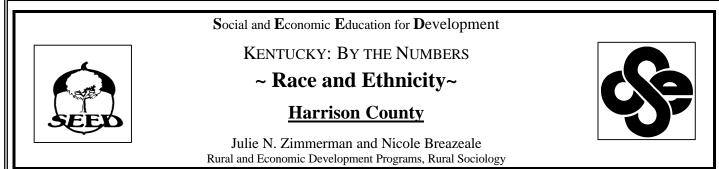
These data are from the 2000 Census and were downloaded the Kentucky State Data Center at

http://cbpa.louisville.edu/ksdc/

Additional data and information on the 2000 Census and are available from the U.S. Census Bureau website at

http://www.census.gov/

SEED (Social and Economic Education for Development) is a program of the Kentucky Cooperative Extension Service at the University of Kentucky. Faculty draw on the resources of the Social and Natural Resources Information Laboratory and professional contacts at the University of Kentucky, other agencies, and community programs throughout the country. For more information contact your local Cooperative Extension office or Dr. Richard C. Maurer, SEED, 500 Garrigus Building, University of Kentucky, Lexington, KY 40546 or call (859) 257-7582.



To better reflect the growing diversity in our country, the 2000 Census changed how people could report their race. For the first time, people could report if they were a member of more than one racial category. Hispanic origin refers to ethnicity, a distinct concept from race, and thus is counted separately. "Kentucky: By the Numbers" is available online at http://www.ca.uky.edu/snarl.

April, 2002

	<u>County</u>	<u>State</u>
Total Population	17,983	4,041,769
Number of People Reporting One Race Only	17,844	3,999,326
Percent of Population Reporting One Race Only	99.2%	98.9%
White only	17,200	3,640,889
Percent of all People Reporting One Race Only who are White	96.4%	91.0%
African American Only	454	295,994
Percent of all People Reporting One Race Only who are African American	2.5%	7.4%
American Indian or Alaska Native Only	50	8,616
Asian-Only	24	29,744
Hawaiian & Other Pacific Islander Only	3	1,460
Some Other Race	113	22,623
Number of People Reporting Two or More Races	139	42,443
Percent of all People Reporting Two or More Races	0.8%	1.1%
Hispanic or Latino of any Race	207	59,939
Not Hispanic	17,776	3,981,830
Percent of all People that are Hispanic or Latino of any Race	1.2%	1.5%

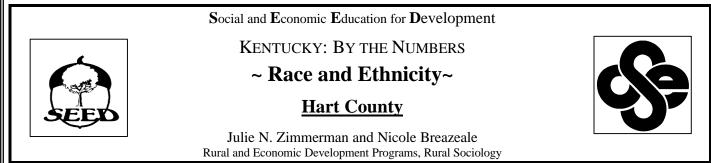
were downloaded the Kentucky State Data Center at

http://cbpa.louisville.edu/ksdc/

Additional data and information on the 2000 Census and are available from the U.S. Census Bureau website at

http://www.census.gov/

SEED (Social and Economic Education for Development) is a program of the Kentucky Cooperative Extension Service at the University of Kentucky. Faculty draw on the resources of the Social and Natural Resources Information Laboratory and professional contacts at the University of Kentucky, other agencies, and community programs throughout the country. For more information contact your local Cooperative Extension office or Dr. Richard C. Maurer, SEED, 500 Garrigus Building, University of Kentucky, Lexington, KY 40546 or call (859) 257-7582.



To better reflect the growing diversity in our country, the 2000 Census changed how people could report their race. For the first time, people could report if they were a member of more than one racial category. Hispanic origin refers to ethnicity, a distinct concept from race, and thus is counted separately. "Kentucky: By the Numbers" is available online at http://www.ca.uky.edu/snarl.

April, 2002

	County	<u>State</u>
Total Population	17,445	4,041,769
Number of People Reporting One Race Only	17,325	3,999,326
Percent of Population Reporting One Race Only	99.3%	98.9%
White only	16,150	3,640,889
Percent of all People Reporting One Race Only who are White	93.2%	91.0%
African American Only	1,081	295,994
Percent of all People Reporting One Race Only who are African American	6.2%	7.4%
American Indian or Alaska Native Only	38	8,616
Asian-Only	19	29,744
Hawaiian & Other Pacific Islander Only	6	1,460
Some Other Race	31	22,623
Number of People Reporting Two or More Races	120	42,443
Percent of all People Reporting Two or More Races	0.7%	1.1%
Hispanic or Latino of any Race	150	59,939
Not Hispanic	17,295	3,981,830
Percent of all People that are Hispanic or Latino of any Race	0.9%	1.5%

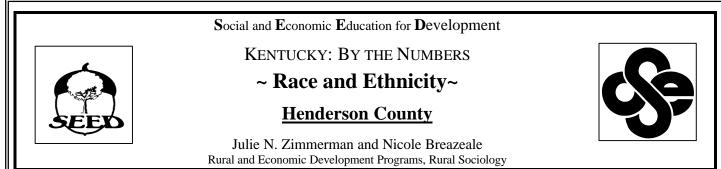
were downloaded the Kentucky State Data Center at

http://cbpa.louisville.edu/ksdc/

Additional data and information on the 2000 Census and are available from the U.S. Census Bureau website at

http://www.census.gov/

SEED (Social and Economic Education for Development) is a program of the Kentucky Cooperative Extension Service at the University of Kentucky. Faculty draw on the resources of the Social and Natural Resources Information Laboratory and professional contacts at the University of Kentucky, other agencies, and community programs throughout the country. For more information contact your local Cooperative Extension office or Dr. Richard C. Maurer, SEED, 500 Garrigus Building, University of Kentucky, Lexington, KY 40546 or call (859) 257-7582.



To better reflect the growing diversity in our country, the 2000 Census changed how people could report their race. For the first time, people could report if they were a member of more than one racial category. Hispanic origin refers to ethnicity, a distinct concept from race, and thus is counted separately. "Kentucky: By the Numbers" is available online at http://www.ca.uky.edu/snarl.

April, 2002

	<u>County</u>	<u>State</u>
Total Population	44,829	4,041,769
Number of People Reporting One Race Only	44,445	3,999,326
Percent of Population Reporting One Race Only	99.1%	98.9%
White only	40,866	3,640,889
Percent of all People Reporting One Race Only who are White	91.9%	91.0%
African American Only	3,181	295,994
Percent of all People Reporting One Race Only who are African American	7.2%	7.4%
American Indian or Alaska Native Only	70	8,616
Asian-Only	148	29,744
Hawaiian & Other Pacific Islander Only	3	1,460
Some Other Race	177	22,623
Number of People Reporting Two or More Races	384	42,443
Percent of all People Reporting Two or More Races	0.9%	1.1%
Hispanic or Latino of any Race	433	59,939
Not Hispanic	44,396	3,981,830
Percent of all People that are Hispanic or Latino of any Race	1.0%	1.5%

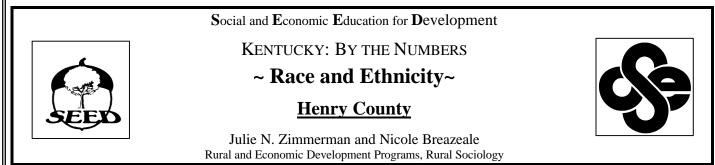
were downloaded the Kentucky State Data Center at

http://cbpa.louisville.edu/ksdc/

Additional data and information on the 2000 Census and are available from the U.S. Census Bureau website at

http://www.census.gov/

SEED (Social and Economic Education for Development) is a program of the Kentucky Cooperative Extension Service at the University of Kentucky. Faculty draw on the resources of the Social and Natural Resources Information Laboratory and professional contacts at the University of Kentucky, other agencies, and community programs throughout the country. For more information contact your local Cooperative Extension office or Dr. Richard C. Maurer, SEED, 500 Garrigus Building, University of Kentucky, Lexington, KY 40546 or call (859) 257-7582.



To better reflect the growing diversity in our country, the 2000 Census changed how people could report their race. For the first time, people could report if they were a member of more than one racial category. Hispanic origin refers to ethnicity, a distinct concept from race, and thus is counted separately. "Kentucky: By the Numbers" is available online at http://www.ca.uky.edu/snarl.

April, 2002

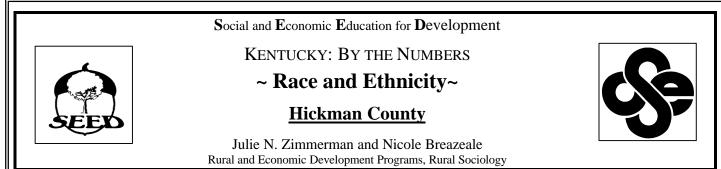
	<u>County</u>	<u>State</u>
Total Population	15,060	4,041,769
Number of People Reporting One Race Only	14,930	3,999,326
Percent of Population Reporting One Race Only	99.1%	98.9%
White only	14,152	3,640,889
Percent of all People Reporting One Race Only who are White	94.8%	91.0%
African American Only	497	295,994
Percent of all People Reporting One Race Only who are African American	3.3%	7.4%
American Indian or Alaska Native Only	36	8,616
Asian-Only	52	29,744
Hawaiian & Other Pacific Islander Only	3	1,460
Some Other Race	190	22,623
Number of People Reporting Two or More Races	130	42,443
Percent of all People Reporting Two or More Races	0.9%	1.1%
Hispanic or Latino of any Race	339	59,939
Not Hispanic	14,721	3,981,830
Percent of all People that are Hispanic or Latino of any Race	2.3%	1.5%

http://cbpa.louisville.edu/ksdc/

Additional data and information on the 2000 Census and are available from the U.S. Census Bureau website at

http://www.census.gov/

SEED (Social and Economic Education for Development) is a program of the Kentucky Cooperative Extension Service at the University of Kentucky. Faculty draw on the resources of the Social and Natural Resources Information Laboratory and professional contacts at the University of Kentucky, other agencies, and community programs throughout the country. For more information contact your local Cooperative Extension office or Dr. Richard C. Maurer, SEED, 500 Garrigus Building, University of Kentucky, Lexington, KY 40546 or call (859) 257-7582.



To better reflect the growing diversity in our country, the 2000 Census changed how people could report their race. For the first time, people could report if they were a member of more than one racial category. Hispanic origin refers to ethnicity, a distinct concept from race, and thus is counted separately. "Kentucky: By the Numbers" is available online at http://www.ca.uky.edu/snarl.

April, 2002

	<u>County</u>	<u>State</u>
Total Population	5,262	4,041,769
Number of People Reporting One Race Only	5,197	3,999,326
Percent of Population Reporting One Race Only	98.8%	98.9%
White only	4,649	3,640,889
Percent of all People Reporting One Race Only who are White	89.5%	91.0%
African American Only	521	295,994
Percent of all People Reporting One Race Only who are African American	10.0%	7.4%
American Indian or Alaska Native Only	15	8,616
Asian-Only	3	29,744
Hawaiian & Other Pacific Islander Only	0	1,460
Some Other Race	9	22,623
Number of People Reporting Two or More Races	65	42,443
Percent of all People Reporting Two or More Races	1.2%	1.1%
Hispanic or Latino of any Race	54	59,939
Not Hispanic	5,208	3,981,830
Percent of all People that are Hispanic or Latino of any Race	1.0%	1.5%

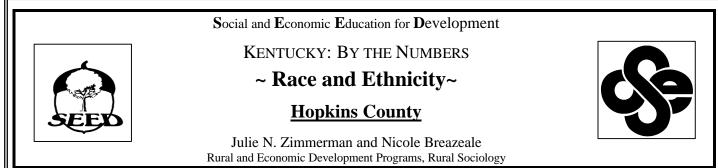
were downloaded the Kentucky State Data Center at

http://cbpa.louisville.edu/ksdc/

Additional data and information on the 2000 Census and are available from the U.S. Census Bureau website at

http://www.census.gov/

SEED (Social and Economic Education for Development) is a program of the Kentucky Cooperative Extension Service at the University of Kentucky. Faculty draw on the resources of the Social and Natural Resources Information Laboratory and professional contacts at the University of Kentucky, other agencies, and community programs throughout the country. For more information contact your local Cooperative Extension office or Dr. Richard C. Maurer, SEED, 500 Garrigus Building, University of Kentucky, Lexington, KY 40546 or call (859) 257-7582.



To better reflect the growing diversity in our country, the 2000 Census changed how people could report their race. For the first time, people could report if they were a member of more than one racial category. Hispanic origin refers to ethnicity, a distinct concept from race, and thus is counted separately. "Kentucky: By the Numbers" is available online at http://www.ca.uky.edu/snarl.

April, 2002

	<u>County</u>	<u>State</u>
Total Population	46,519	4,041,769
Number of People Reporting One Race Only	46,120	3,999,326
Percent of Population Reporting One Race Only	99.1%	98.9%
White only	42,808	3,640,889
Percent of all People Reporting One Race Only who are White	92.8%	91.0%
African American Only	2,887	295,994
Percent of all People Reporting One Race Only who are African American	6.3%	7.4%
American Indian or Alaska Native Only	89	8,616
Asian-Only	157	29,744
Hawaiian & Other Pacific Islander Only	9	1,460
Some Other Race	170	22,623
Number of People Reporting Two or More Races	399	42,443
Percent of all People Reporting Two or More Races	0.9%	1.1%
Hispanic or Latino of any Race	423	59,939
Not Hispanic	46,096	3,981,830
Percent of all People that are Hispanic or Latino of any Race	0.9%	1.5%

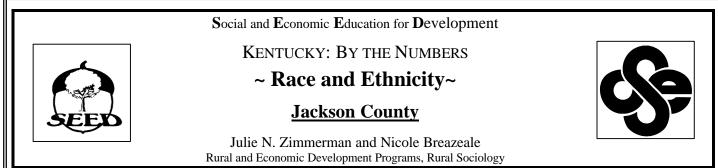
were downloaded the Kentucky State Data Center at

http://cbpa.louisville.edu/ksdc/

Additional data and information on the 2000 Census and are available from the U.S. Census Bureau website at

http://www.census.gov/

SEED (Social and Economic Education for Development) is a program of the Kentucky Cooperative Extension Service at the University of Kentucky. Faculty draw on the resources of the Social and Natural Resources Information Laboratory and professional contacts at the University of Kentucky, other agencies, and community programs throughout the country. For more information contact your local Cooperative Extension office or Dr. Richard C. Maurer, SEED, 500 Garrigus Building, University of Kentucky, Lexington, KY 40546 or call (859) 257-7582.



To better reflect the growing diversity in our country, the 2000 Census changed how people could report their race. For the first time, people could report if they were a member of more than one racial category. Hispanic origin refers to ethnicity, a distinct concept from race, and thus is counted separately. "Kentucky: By the Numbers" is available online at http://www.ca.uky.edu/snarl.

April, 2002

	<u>County</u>	<u>State</u>
Total Population	13,495	4,041,769
Number of People Reporting One Race Only	13,425	3,999,326
Percent of Population Reporting One Race Only	99.5%	98.9%
White only	13,383	3,640,889
Percent of all People Reporting One Race Only who are White	99.7%	91.0%
African American Only	7	295,994
Percent of all People Reporting One Race Only who are African American	0.1%	7.4%
American Indian or Alaska Native Only	26	8,616
Asian-Only	2	29,744
Hawaiian & Other Pacific Islander Only	1	1,460
Some Other Race	6	22,623
Number of People Reporting Two or More Races	70	42,443
Percent of all People Reporting Two or More Races	0.5%	1.1%
Hispanic or Latino of any Race	72	59,939
Not Hispanic	13,423	3,981,830
Percent of all People that are Hispanic or Latino of any Race	0.5%	1.5%

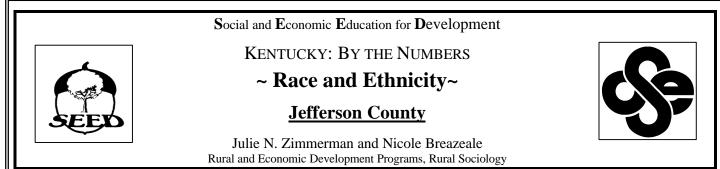
were downloaded the Kentucky State Data Center at

http://cbpa.louisville.edu/ksdc/

Additional data and information on the 2000 Census and are available from the U.S. Census Bureau website at

http://www.census.gov/

SEED (Social and Economic Education for Development) is a program of the Kentucky Cooperative Extension Service at the University of Kentucky. Faculty draw on the resources of the Social and Natural Resources Information Laboratory and professional contacts at the University of Kentucky, other agencies, and community programs throughout the country. For more information contact your local Cooperative Extension office or Dr. Richard C. Maurer, SEED, 500 Garrigus Building, University of Kentucky, Lexington, KY 40546 or call (859) 257-7582.



To better reflect the growing diversity in our country, the 2000 Census changed how people could report their race. For the first time, people could report if they were a member of more than one racial category. Hispanic origin refers to ethnicity, a distinct concept from race, and thus is counted separately. "Kentucky: By the Numbers" is available online at http://www.ca.uky.edu/snarl.

April, 2002

	<u>County</u>	<u>State</u>
Total Population	693,604	4,041,769
Number of People Reporting One Race Only	683,762	3,999,326
Percent of Population Reporting One Race Only	98.6%	98.9%
White only	536,721	3,640,889
Percent of all People Reporting One Race Only who are White	78.5%	91.0%
African American Only	130,928	295,994
Percent of all People Reporting One Race Only who are African American	19.1%	7.4%
American Indian or Alaska Native Only	1,523	8,616
Asian-Only	9,640	29,744
Hawaiian & Other Pacific Islander Only	255	1,460
Some Other Race	4,695	22,623
Number of People Reporting Two or More Races	9,842	42,443
Percent of all People Reporting Two or More Races	1.4%	1.1%
Hispanic or Latino of any Race	12,370	59,939
Not Hispanic	681,234	3,981,830
Percent of all People that are Hispanic or Latino of any Race	1.8%	1.5%

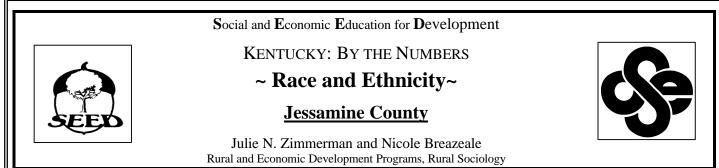
were downloaded the Kentucky State Data Center at

http://cbpa.louisville.edu/ksdc/

Additional data and information on the 2000 Census and are available from the U.S. Census Bureau website at

http://www.census.gov/

SEED (Social and Economic Education for Development) is a program of the Kentucky Cooperative Extension Service at the University of Kentucky. Faculty draw on the resources of the Social and Natural Resources Information Laboratory and professional contacts at the University of Kentucky, other agencies, and community programs throughout the country. For more information contact your local Cooperative Extension office or Dr. Richard C. Maurer, SEED, 500 Garrigus Building, University of Kentucky, Lexington, KY 40546 or call (859) 257-7582.



To better reflect the growing diversity in our country, the 2000 Census changed how people could report their race. For the first time, people could report if they were a member of more than one racial category. Hispanic origin refers to ethnicity, a distinct concept from race, and thus is counted separately. "Kentucky: By the Numbers" is available online at http://www.ca.uky.edu/snarl.

April, 2002

	<u>County</u>	<u>State</u>
Total Population	39,041	4,041,769
Number of People Reporting One Race Only	38,594	3,999,326
Percent of Population Reporting One Race Only	98.9%	98.9%
White only	36,871	3,640,889
Percent of all People Reporting One Race Only who are White	95.5%	91.0%
African American Only	1,222	295,994
Percent of all People Reporting One Race Only who are African American	3.2%	7.4%
American Indian or Alaska Native Only	80	8,616
Asian-Only	225	29,744
Hawaiian & Other Pacific Islander Only	11	1,460
Some Other Race	185	22,623
Number of People Reporting Two or More Races	447	42,443
Percent of all People Reporting Two or More Races	1.1%	1.1%
Hispanic or Latino of any Race	512	59,939
Not Hispanic	38,529	3,981,830
Percent of all People that are Hispanic or Latino of any Race	1.3%	1.5%

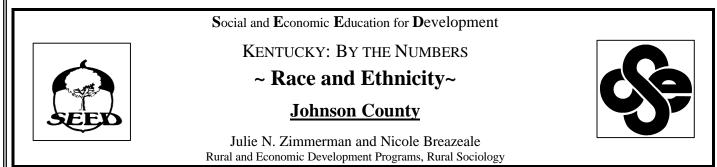
These data are from the 2000 Census and were downloaded the Kentucky State Data Center at

http://cbpa.louisville.edu/ksdc/

Additional data and information on the 2000 Census and are available from the U.S. Census Bureau website at

http://www.census.gov/

SEED (Social and Economic Education for Development) is a program of the Kentucky Cooperative Extension Service at the University of Kentucky. Faculty draw on the resources of the Social and Natural Resources Information Laboratory and professional contacts at the University of Kentucky, other agencies, and community programs throughout the country. For more information contact your local Cooperative Extension office or Dr. Richard C. Maurer, SEED, 500 Garrigus Building, University of Kentucky, Lexington, KY 40546 or call (859) 257-7582.



To better reflect the growing diversity in our country, the 2000 Census changed how people could report their race. For the first time, people could report if they were a member of more than one racial category. Hispanic origin refers to ethnicity, a distinct concept from race, and thus is counted separately. "Kentucky: By the Numbers" is available online at http://www.ca.uky.edu/snarl.

April, 2002

	<u>County</u>	<u>State</u>
Total Population	23,445	4,041,769
Number of People Reporting One Race Only	23,309	3,999,326
Percent of Population Reporting One Race Only	99.4%	98.9%
White only	23,126	3,640,889
Percent of all People Reporting One Race Only who are White	99.2%	91.0%
African American Only	59	295,994
Percent of all People Reporting One Race Only who are African American	0.3%	7.4%
American Indian or Alaska Native Only	30	8,616
Asian-Only	68	29,744
Hawaiian & Other Pacific Islander Only	5	1,460
Some Other Race	21	22,623
Number of People Reporting Two or More Races	136	42,443
Percent of all People Reporting Two or More Races	0.6%	1.1%
Hispanic or Latino of any Race	143	59,939
Not Hispanic	23,302	3,981,830
Percent of all People that are Hispanic or Latino of any Race	0.6%	1.5%

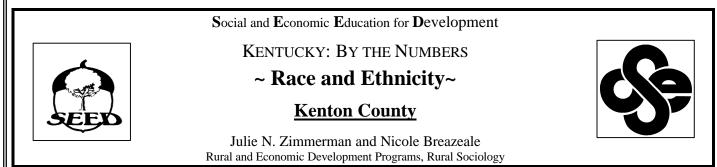
were downloaded the Kentucky State Data Center at

http://cbpa.louisville.edu/ksdc/

Additional data and information on the 2000 Census and are available from the U.S. Census Bureau website at

http://www.census.gov/

SEED (Social and Economic Education for Development) is a program of the Kentucky Cooperative Extension Service at the University of Kentucky. Faculty draw on the resources of the Social and Natural Resources Information Laboratory and professional contacts at the University of Kentucky, other agencies, and community programs throughout the country. For more information contact your local Cooperative Extension office or Dr. Richard C. Maurer, SEED, 500 Garrigus Building, University of Kentucky, Lexington, KY 40546 or call (859) 257-7582.



To better reflect the growing diversity in our country, the 2000 Census changed how people could report their race. For the first time, people could report if they were a member of more than one racial category. Hispanic origin refers to ethnicity, a distinct concept from race, and thus is counted separately. "Kentucky: By the Numbers" is available online at http://www.ca.uky.edu/snarl.

April, 2002

	<u>County</u>	<u>State</u>
Total Population	151,464	4,041,769
Number of People Reporting One Race Only	149,942	3,999,326
Percent of Population Reporting One Race Only	99.0%	98.9%
White only	142,357	3,640,889
Percent of all People Reporting One Race Only who are White	94.9%	91.0%
African American Only	5,810	295,994
Percent of all People Reporting One Race Only who are African American	3.9%	7.4%
American Indian or Alaska Native Only	224	8,616
Asian-Only	894	29,744
Hawaiian & Other Pacific Islander Only	42	1,460
Some Other Race	615	22,623
Number of People Reporting Two or More Races	1,522	42,443
Percent of all People Reporting Two or More Races	1.0%	1.1%
Hispanic or Latino of any Race	1,669	59,939
Not Hispanic	149,795	3,981,830
Percent of all People that are Hispanic or Latino of any Race	1.1%	1.5%

were downloaded the Kentucky State Data Center at

http://cbpa.louisville.edu/ksdc/

Additional data and information on the 2000 Census and are available from the U.S. Census Bureau website at

http://www.census.gov/

SEED (Social and Economic Education for Development) is a program of the Kentucky Cooperative Extension Service at the University of Kentucky. Faculty draw on the resources of the Social and Natural Resources Information Laboratory and professional contacts at the University of Kentucky, other agencies, and community programs throughout the country. For more information contact your local Cooperative Extension office or Dr. Richard C. Maurer, SEED, 500 Garrigus Building, University of Kentucky, Lexington, KY 40546 or call (859) 257-7582.