

## KENTUCKY: BY THE NUMBERS

# ~ Poverty 1998 Update ~

### **Knott County**

Julie N. Zimmerman and Nicole Breazeale Rural and Economic Development Programs, Rural Sociology



University of Kentucky, College of Agriculture

April 2002

Each year, the Census Bureau releases poverty estimates for the nation as a whole and for each of the states. County level estimates, however, are produced less frequently. This data sheet compares the results from the 1990 Census with the most recent poverty estimates for counties in the United States. "Kentucky: By the Numbers" is available online at http://www.ca.uky.edu/snarl.

<u>Poverty</u>	<b>County</b>	<b>State</b>
Estimated Total Number of People in Poverty (1998)	4,667	603,038
Total Number of People in Poverty (1989)	7,035	681,827
Percent Change in Total Number of People in Poverty (1989-1998)	-33.7%	-11.6%
Estimated Total Poverty Rate (1998)	26.2	15.3
Total Poverty Rate (1989)	40.4	19.0
Child Poverty		
Estimated Number of Children in Poverty Ages 0-17 (1998)	1,501	210,639
Number of Children in Poverty Ages 0-17 (1989)	2,583	234,012
Percent Change in Number of Children in Poverty Ages 0-17 (1989-1998)	-41.9%	-10.0%
Child Poverty Rate Ages 0-17 (1998)	29.3	21.2
Child Poverty Rate Ages 0-17 (1989)	49.0	24.8
Household Income		
Estimated Median Household Income (1998)	\$25,133	\$33,955
Median Household Income (1989)	\$13,329	\$22,534
Percent Change in Median Household Income (1989-1998)	88.6%	50.7%

These data are from the U.S. Census Bureau and were downloaded from their website at http://www.census.gov/hhes/www/saipe/stcty/estimate.html

Additional information on county level poverty estimates is available from the Kentucky State Data Center at http://cbpa.louisville.edu/ksdc/

**SEED** (Social and Economic Education for Development) is a program of the Kentucky Cooperative Extension Service at the University of Kentucky. Faculty draw on the resources of the Social and Natural Resources Information Laboratory and professional contacts at the University of Kentucky, other agencies, and community programs throughout the country. For more information contact your local Cooperative Extension office or Dr. Richard C. Maurer, SEED, 500 Garrigus Building, University of Kentucky, Lexington, KY 40546 or call (606) 257-7582.



### KENTUCKY: BY THE NUMBERS

# ~ Poverty 1998 Update ~

### **Knox County**

Julie N. Zimmerman and Nicole Breazeale Rural and Economic Development Programs, Rural Sociology





April, 2002

Each year, the Census Bureau releases poverty estimates for the nation as a whole and for each of the states. County level estimates, however, are produced less frequently. This data sheet compares the results from the 1990 Census with the most recent poverty estimates for counties in the United States. "Kentucky: By the Numbers" is available online at http://www.ca.uky.edu/snarl.

<u>Poverty</u>	<b>County</b>	<b>State</b>
Estimated Total Number of People in Poverty (1998)	9,482	603,038
Total Number of People in Poverty (1989)	11,289	681,827
Percent Change in Total Number of People in Poverty (1989-1998)	-16.0%	-11.6%
Estimated Total Poverty Rate (1998)	29.7	15.3
Total Poverty Rate (1989)	38.9	19.0
Child Poverty		
Estimated Number of Children in Poverty Ages 0-17 (1998)	3,289	210,639
Number of Children in Poverty Ages 0-17 (1989)	4,212	234,012
Percent Change in Number of Children in Poverty Ages 0-17 (1989-1998)	-21.9%	-10.0%
Child Poverty Rate Ages 0-17 (1998)	37.1	21.2
Child Poverty Rate Ages 0-17 (1989)	50.5	24.8
Household Income		
Estimated Median Household Income (1998)	\$21,484	\$33,955
Median Household Income (1989)	\$12,697	\$22,534
Percent Change in Median Household Income (1989-1998)	69.2%	50.7%

These data are from the U.S. Census Bureau and were downloaded from their website at http://www.census.gov/hhes/www/saipe/stcty/estimate.html

Additional information on county level poverty estimates is available from the Kentucky State Data Center at http://cbpa.louisville.edu/ksdc/

**SEED** (Social and Economic Education for Development) is a program of the Kentucky Cooperative Extension Service at the University of Kentucky. Faculty draw on the resources of the Social and Natural Resources Information Laboratory and professional contacts at the University of Kentucky, other agencies, and community programs throughout the country. For more information contact your local Cooperative Extension office or Dr. Richard C. Maurer, SEED, 500 Garrigus Building, University of Kentucky, Lexington, KY 40546 or call (606) 257-7582.



### KENTUCKY: BY THE NUMBERS

# ~ Poverty 1998 Update ~

### **Larue County**

Julie N. Zimmerman and Nicole Breazeale Rural and Economic Development Programs, Rural Sociology



University of Kentucky, College of Agriculture

April. 2002

Each year, the Census Bureau releases poverty estimates for the nation as a whole and for each of the states. County level estimates, however, are produced less frequently. This data sheet compares the results from the 1990 Census with the most recent poverty estimates for counties in the United States. "Kentucky: By the Numbers" is available online at http://www.ca.uky.edu/snarl.

<u>Poverty</u>	<b>County</b>	<b>State</b>
Estimated Total Number of People in Poverty (1998)	2,013	603,038
Total Number of People in Poverty (1989)	2,297	681,827
Percent Change in Total Number of People in Poverty (1989-1998)	-12.4%	-11.6%
Estimated Total Poverty Rate (1998)	15.3	15.3
Total Poverty Rate (1989)	19.9	19.0
Child Poverty		
Estimated Number of Children in Poverty Ages 0-17 (1998)	650	210,639
Number of Children in Poverty Ages 0-17 (1989)	675	234,012
Percent Change in Number of Children in Poverty Ages 0-17 (1989-1998)	-3.7%	-10.0%
Child Poverty Rate Ages 0-17 (1998)	20.4	21.2
Child Poverty Rate Ages 0-17 (1989)	23.6	24.8
Household Income		
Estimated Median Household Income (1998)	\$31,676	\$33,955
Median Household Income (1989)	\$22,405	\$22,534
Percent Change in Median Household Income (1989-1998)	41.4%	50.7%

These data are from the U.S. Census Bureau and were downloaded from their website at http://www.census.gov/hhes/www/saipe/stcty/estimate.html

Additional information on county level poverty estimates is available from the Kentucky State Data Center at http://cbpa.louisville.edu/ksdc/

**SEED** (Social and Economic Education for Development) is a program of the Kentucky Cooperative Extension Service at the University of Kentucky. Faculty draw on the resources of the Social and Natural Resources Information Laboratory and professional contacts at the University of Kentucky, other agencies, and community programs throughout the country. For more information contact your local Cooperative Extension office or Dr. Richard C. Maurer, SEED, 500 Garrigus Building, University of Kentucky, Lexington, KY 40546 or call (606) 257-7582.

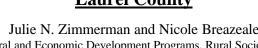


### KENTUCKY: BY THE NUMBERS

# ~ Poverty 1998 Update ~

### **Laurel County**

Julie N. Zimmerman and Nicole Breazeale Rural and Economic Development Programs, Rural Sociology





University of Kentucky, College of Agriculture

Each year, the Census Bureau releases poverty estimates for the nation as a whole and for each of the states. County level estimates, however, are produced less frequently. This data sheet compares the results from the 1990 Census with the most recent poverty estimates for counties in the United States. "Kentucky: By the Numbers" is available online at http://www.ca.uky.edu/snarl.

<u>Poverty</u>	<b>County</b>	<b>State</b>
Estimated Total Number of People in Poverty (1998)	10,292	603,038
Total Number of People in Poverty (1989)	10,630	681,827
Percent Change in Total Number of People in Poverty (1989-1998)	-3.2%	-11.6%
Estimated Total Poverty Rate (1998)	19.6	15.3
Total Poverty Rate (1989)	24.8	19.0
Child Poverty		
Estimated Number of Children in Poverty Ages 0-17 (1998)	3,568	210,639
Number of Children in Poverty Ages 0-17 (1989)	3,530	234,012
Percent Change in Number of Children in Poverty Ages 0-17 (1989-1998)	1.1%	-10.0%
Child Poverty Rate Ages 0-17 (1998)	25.5	21.2
Child Poverty Rate Ages 0-17 (1989)	29.7	24.8
Household Income		
Estimated Median Household Income (1998)	\$28,509	\$33,955
Median Household Income (1989)	\$18,584	\$22,534
Percent Change in Median Household Income (1989-1998)	53.4%	50.7%

These data are from the U.S. Census Bureau and were downloaded from their website at http://www.census.gov/hhes/www/saipe/stcty/estimate.html

> Additional information on county level poverty estimates is available from the Kentucky State Data Center at http://cbpa.louisville.edu/ksdc/

SEED (Social and Economic Education for Development) is a program of the Kentucky Cooperative Extension Service at the University of Kentucky. Faculty draw on the resources of the Social and Natural Resources Information Laboratory and professional contacts at the University of Kentucky, other agencies, and community programs throughout the country. For more information contact your local Cooperative Extension office or Dr. Richard C. Maurer, SEED, 500 Garrigus Building, University of Kentucky, Lexington, KY 40546 or call (606) 257-7582.

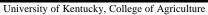


### KENTUCKY: BY THE NUMBERS

# ~ Poverty 1998 Update ~

## **Lawrence County**

Julie N. Zimmerman and Nicole Breazeale Rural and Economic Development Programs, Rural Sociology





Each year, the Census Bureau releases poverty estimates for the nation as a whole and for each of the states. County level estimates, however, are produced less frequently. This data sheet compares the results from the 1990 Census with the most recent poverty estimates for counties in the United States. "Kentucky: By the Numbers" is available online at http://www.ca.uky.edu/snarl.

Poverty	<b>County</b>	<b>State</b>
Estimated Total Number of People in Poverty (1998)	4,086	603,038
Total Number of People in Poverty (1989)	4,980	681,827
Percent Change in Total Number of People in Poverty (1989-1998)	-18.0%	-11.6%
Estimated Total Poverty Rate (1998)	25.7	15.3
Total Poverty Rate (1989)	36.0	19.0
Child Poverty		
Estimated Number of Children in Poverty Ages 0-17 (1998)	1,330	210,639
Number of Children in Poverty Ages 0-17 (1989)	1,787	234,012
Percent Change in Number of Children in Poverty Ages 0-17 (1989-1998)	-25.6%	-10.0%
Child Poverty Rate Ages 0-17 (1998)	30.9	21.2
Child Poverty Rate Ages 0-17 (1989)	45.4	24.8
Household Income		
Estimated Median Household Income (1998)	\$23,991	\$33,955
Median Household Income (1989)	\$15,273	\$22,534
Percent Change in Median Household Income (1989-1998)	57.1%	50.7%

These data are from the U.S. Census Bureau and were downloaded from their website at http://www.census.gov/hhes/www/saipe/stcty/estimate.html

Additional information on county level poverty estimates is available from the Kentucky State Data Center at http://cbpa.louisville.edu/ksdc/

**SEED** (Social and Economic Education for Development) is a program of the Kentucky Cooperative Extension Service at the University of Kentucky. Faculty draw on the resources of the Social and Natural Resources Information Laboratory and professional contacts at the University of Kentucky, other agencies, and community programs throughout the country. For more information contact your local Cooperative Extension office or Dr. Richard C. Maurer, SEED, 500 Garrigus Building, University of Kentucky, Lexington, KY 40546 or call (606) 257-7582.



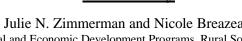
University of Kentucky, College of Agriculture

### KENTUCKY: BY THE NUMBERS

# ~ Poverty 1998 Update ~

### **Lee County**

Julie N. Zimmerman and Nicole Breazeale Rural and Economic Development Programs, Rural Sociology





Each year, the Census Bureau releases poverty estimates for the nation as a whole and for each of the states. County level estimates, however, are produced less frequently. This data sheet compares the results from the 1990 Census with the most recent poverty estimates for counties in the United States. "Kentucky: By the Numbers" is available online at http://www.ca.uky.edu/snarl.

<u>Poverty</u>	<b>County</b>	<b>State</b>
Estimated Total Number of People in Poverty (1998)	2,317	603,038
Total Number of People in Poverty (1989)	2,704	681,827
Percent Change in Total Number of People in Poverty (1989-1998)	-14.3%	-11.6%
Estimated Total Poverty Rate (1998)	31.1	15.3
Total Poverty Rate (1989)	37.4	19.0
Child Poverty		
Estimated Number of Children in Poverty Ages 0-17 (1998)	711	210,639
Number of Children in Poverty Ages 0-17 (1989)	942	234,012
Percent Change in Number of Children in Poverty Ages 0-17 (1989-1998)	-24.5%	-10.0%
Child Poverty Rate Ages 0-17 (1998)	36.4	21.2
Child Poverty Rate Ages 0-17 (1989)	47.6	24.8
Household Income		
Estimated Median Household Income (1998)	\$19,667	\$33,955
Median Household Income (1989)	\$12,461	\$22,534
Percent Change in Median Household Income (1989-1998)	57.8%	50.7%

These data are from the U.S. Census Bureau and were downloaded from their website at http://www.census.gov/hhes/www/saipe/stcty/estimate.html

> Additional information on county level poverty estimates is available from the Kentucky State Data Center at http://cbpa.louisville.edu/ksdc/

SEED (Social and Economic Education for Development) is a program of the Kentucky Cooperative Extension Service at the University of Kentucky. Faculty draw on the resources of the Social and Natural Resources Information Laboratory and professional contacts at the University of Kentucky, other agencies, and community programs throughout the country. For more information contact your local Cooperative Extension office or Dr. Richard C. Maurer, SEED, 500 Garrigus Building, University of Kentucky, Lexington, KY 40546 or call (606) 257-7582.

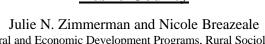


### KENTUCKY: BY THE NUMBERS

# ~ Poverty 1998 Update ~

### **Leslie County**

Rural and Economic Development Programs, Rural Sociology





University of Kentucky, College of Agriculture

Each year, the Census Bureau releases poverty estimates for the nation as a whole and for each of the states. County level estimates, however, are produced less frequently. This data sheet compares the results from the 1990 Census with the most recent poverty estimates for counties in the United States. "Kentucky: By the Numbers" is available online at http://www.ca.uky.edu/snarl.

<u>Poverty</u>	<b>County</b>	<b>State</b>
Estimated Total Number of People in Poverty (1998)	3,676	603,038
Total Number of People in Poverty (1989)	4,808	681,827
Percent Change in Total Number of People in Poverty (1989-1998)	-23.5%	-11.6%
Estimated Total Poverty Rate (1998)	26.8	15.3
Total Poverty Rate (1989)	35.6	19.0
Child Poverty		
Estimated Number of Children in Poverty Ages 0-17 (1998)	1,165	210,639
Number of Children in Poverty Ages 0-17 (1989)	1,702	234,012
Percent Change in Number of Children in Poverty Ages 0-17 (1989-1998)	-31.6%	-10.0%
Child Poverty Rate Ages 0-17 (1998)	29.5	21.2
Child Poverty Rate Ages 0-17 (1989)	41.4	24.8
Household Income		
Estimated Median Household Income (1998)	\$23,509	\$33,955
Median Household Income (1989)	\$13,692	\$22,534
Percent Change in Median Household Income (1989-1998)	71.7%	50.7%

These data are from the U.S. Census Bureau and were downloaded from their website at http://www.census.gov/hhes/www/saipe/stcty/estimate.html

> Additional information on county level poverty estimates is available from the Kentucky State Data Center at http://cbpa.louisville.edu/ksdc/

SEED (Social and Economic Education for Development) is a program of the Kentucky Cooperative Extension Service at the University of Kentucky. Faculty draw on the resources of the Social and Natural Resources Information Laboratory and professional contacts at the University of Kentucky, other agencies, and community programs throughout the country. For more information contact your local Cooperative Extension office or Dr. Richard C. Maurer, SEED, 500 Garrigus Building, University of Kentucky, Lexington, KY 40546 or call (606) 257-7582.

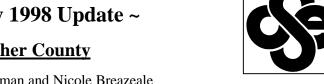


### KENTUCKY: BY THE NUMBERS

# ~ Poverty 1998 Update ~

### **Letcher County**

Julie N. Zimmerman and Nicole Breazeale Rural and Economic Development Programs, Rural Sociology



University of Kentucky, College of Agriculture

Each year, the Census Bureau releases poverty estimates for the nation as a whole and for each of the states. County level estimates, however, are produced less frequently. This data sheet compares the results from the 1990 Census with the most recent poverty estimates for counties in the United States. "Kentucky: By the Numbers" is available online at http://www.ca.uky.edu/snarl.

Poverty	<b>County</b>	<b>State</b>
Estimated Total Number of People in Poverty (1998)	6,329	603,038
Total Number of People in Poverty (1989)	8,524	681,827
Percent Change in Total Number of People in Poverty (1989-1998)	-25.8%	-11.6%
Estimated Total Poverty Rate (1998)	23.9	15.3
Total Poverty Rate (1989)	31.8	19.0
Child Poverty		
Estimated Number of Children in Poverty Ages 0-17 (1998)	2,046	210,639
Number of Children in Poverty Ages 0-17 (1989)	2,825	234,012
Percent Change in Number of Children in Poverty Ages 0-17 (1989-1998)	-27.6%	-10.0%
Child Poverty Rate Ages 0-17 (1998)	28.1	21.2
Child Poverty Rate Ages 0-17 (1989)	36.5	24.8
Household Income		
Estimated Median Household Income (1998)	\$25,070	\$33,955
Median Household Income (1989)	\$15,112	\$22,534
Percent Change in Median Household Income (1989-1998)	65.9%	50.7%

These data are from the U.S. Census Bureau and were downloaded from their website at http://www.census.gov/hhes/www/saipe/stcty/estimate.html

> Additional information on county level poverty estimates is available from the Kentucky State Data Center at http://cbpa.louisville.edu/ksdc/

SEED (Social and Economic Education for Development) is a program of the Kentucky Cooperative Extension Service at the University of Kentucky. Faculty draw on the resources of the Social and Natural Resources Information Laboratory and professional contacts at the University of Kentucky, other agencies, and community programs throughout the country. For more information contact your local Cooperative Extension office or Dr. Richard C. Maurer, SEED, 500 Garrigus Building, University of Kentucky, Lexington, KY 40546 or call (606) 257-7582.

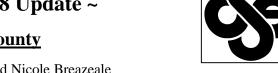


### KENTUCKY: BY THE NUMBERS

# ~ Poverty 1998 Update ~

### **Lewis County**

Julie N. Zimmerman and Nicole Breazeale Rural and Economic Development Programs, Rural Sociology



University of Kentucky, College of Agriculture

April. 2002

Each year, the Census Bureau releases poverty estimates for the nation as a whole and for each of the states. County level estimates, however, are produced less frequently. This data sheet compares the results from the 1990 Census with the most recent poverty estimates for counties in the United States. "Kentucky: By the Numbers" is available online at http://www.ca.uky.edu/snarl.

<u>Poverty</u>	<b>County</b>	<b>State</b>
Estimated Total Number of People in Poverty (1998)	3,488	603,038
Total Number of People in Poverty (1989)	3,946	681,827
Percent Change in Total Number of People in Poverty (1989-1998)	-11.6%	-11.6%
Estimated Total Poverty Rate (1998)	25.6	15.3
Total Poverty Rate (1989)	30.7	19.0
Child Poverty		
Estimated Number of Children in Poverty Ages 0-17 (1998)	1,177	210,639
Number of Children in Poverty Ages 0-17 (1989)	1,381	234,012
Percent Change in Number of Children in Poverty Ages 0-17 (1989-1998)	-14.8%	-10.0%
Child Poverty Rate Ages 0-17 (1998)	32.5	21.2
Child Poverty Rate Ages 0-17 (1989)	38.3	24.8
Household Income		
Estimated Median Household Income (1998)	\$23,759	\$33,955
Median Household Income (1989)	\$15,775	\$22,534
Percent Change in Median Household Income (1989-1998)	50.6%	50.7%

These data are from the U.S. Census Bureau and were downloaded from their website at http://www.census.gov/hhes/www/saipe/stcty/estimate.html

Additional information on county level poverty estimates is available from the Kentucky State Data Center at http://cbpa.louisville.edu/ksdc/

**SEED** (Social and Economic Education for Development) is a program of the Kentucky Cooperative Extension Service at the University of Kentucky. Faculty draw on the resources of the Social and Natural Resources Information Laboratory and professional contacts at the University of Kentucky, other agencies, and community programs throughout the country. For more information contact your local Cooperative Extension office or Dr. Richard C. Maurer, SEED, 500 Garrigus Building, University of Kentucky, Lexington, KY 40546 or call (606) 257-7582.

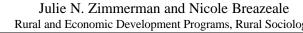


## KENTUCKY: BY THE NUMBERS

# ~ Poverty 1998 Update ~

### **Lincoln County**

Rural and Economic Development Programs, Rural Sociology





University of Kentucky, College of Agriculture

Each year, the Census Bureau releases poverty estimates for the nation as a whole and for each of the states. County level estimates, however, are produced less frequently. This data sheet compares the results from the 1990 Census with the most recent poverty estimates for counties in the United States. "Kentucky: By the Numbers" is available online at http://www.ca.uky.edu/snarl.

Poverty	<b>County</b>	<b>State</b>
Estimated Total Number of People in Poverty (1998)	4,264	603,038
Total Number of People in Poverty (1989)	5,375	681,827
Percent Change in Total Number of People in Poverty (1989-1998)	-20.7%	-11.6%
Estimated Total Poverty Rate (1998)	18.7	15.3
Total Poverty Rate (1989)	27.2	19.0
Child Poverty		
Estimated Number of Children in Poverty Ages 0-17 (1998)	1,423	210,639
Number of Children in Poverty Ages 0-17 (1989)	1,815	234,012
Percent Change in Number of Children in Poverty Ages 0-17 (1989-1998)	-21.6%	-10.0%
Child Poverty Rate Ages 0-17 (1998)	24.4	21.2
Child Poverty Rate Ages 0-17 (1989)	33.7	24.8
Household Income		
Estimated Median Household Income (1998)	\$27,717	\$33,955
Median Household Income (1989)	\$17,169	\$22,534
Percent Change in Median Household Income (1989-1998)	61.4%	50.7%

These data are from the U.S. Census Bureau and were downloaded from their website at http://www.census.gov/hhes/www/saipe/stcty/estimate.html

> Additional information on county level poverty estimates is available from the Kentucky State Data Center at http://cbpa.louisville.edu/ksdc/

SEED (Social and Economic Education for Development) is a program of the Kentucky Cooperative Extension Service at the University of Kentucky. Faculty draw on the resources of the Social and Natural Resources Information Laboratory and professional contacts at the University of Kentucky, other agencies, and community programs throughout the country. For more information contact your local Cooperative Extension office or Dr. Richard C. Maurer, SEED, 500 Garrigus Building, University of Kentucky, Lexington, KY 40546 or call (606) 257-7582.

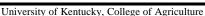


### KENTUCKY: BY THE NUMBERS

# ~ Poverty 1998 Update ~

## **Livingston County**

Julie N. Zimmerman and Nicole Breazeale Rural and Economic Development Programs, Rural Sociology





Each year, the Census Bureau releases poverty estimates for the nation as a whole and for each of the states. County level estimates, however, are produced less frequently. This data sheet compares the results from the 1990 Census with the most recent poverty estimates for counties in the United States. "Kentucky: By the Numbers" is available online at http://www.ca.uky.edu/snarl.

<u>Poverty</u>	<b>County</b>	<b>State</b>
Estimated Total Number of People in Poverty (1998)	1,312	603,038
Total Number of People in Poverty (1989)	1,376	681,827
Percent Change in Total Number of People in Poverty (1989-1998)	-4.7%	-11.6%
Estimated Total Poverty Rate (1998)	13.8	15.3
Total Poverty Rate (1989)	15.5	19.0
Child Poverty		
Estimated Number of Children in Poverty Ages 0-17 (1998)	407	210,639
Number of Children in Poverty Ages 0-17 (1989)	347	234,012
Percent Change in Number of Children in Poverty Ages 0-17 (1989-1998)	17.3%	-10.0%
Child Poverty Rate Ages 0-17 (1998)	19.9	21.2
Child Poverty Rate Ages 0-17 (1989)	17.1	24.8
Household Income		
Estimated Median Household Income (1998)	\$32,531	\$33,955
Median Household Income (1989)	\$20,892	\$22,534
Percent Change in Median Household Income (1989-1998)	55.7%	50.7%

These data are from the U.S. Census Bureau and were downloaded from their website at http://www.census.gov/hhes/www/saipe/stcty/estimate.html

Additional information on county level poverty estimates is available from the Kentucky State Data Center at http://cbpa.louisville.edu/ksdc/

**SEED** (Social and Economic Education for Development) is a program of the Kentucky Cooperative Extension Service at the University of Kentucky. Faculty draw on the resources of the Social and Natural Resources Information Laboratory and professional contacts at the University of Kentucky, other agencies, and community programs throughout the country. For more information contact your local Cooperative Extension office or Dr. Richard C. Maurer, SEED, 500 Garrigus Building, University of Kentucky, Lexington, KY 40546 or call (606) 257-7582.



University of Kentucky, College of Agriculture

### KENTUCKY: BY THE NUMBERS

## ~ Poverty 1998 Update ~

### **Logan County**

Julie N. Zimmerman and Nicole Breazeale Rural and Economic Development Programs, Rural Sociology



Each year, the Census Bureau releases poverty estimates for the nation as a whole and for each of the states. County level estimates, however, are produced less frequently. This data sheet compares the results from the 1990 Census with the most recent poverty estimates for counties in the United States. "Kentucky: By the Numbers" is available online at http://www.ca.uky.edu/snarl.

<u>Poverty</u>	<b>County</b>	<b>State</b>
Estimated Total Number of People in Poverty (1998)	3,837	603,038
Total Number of People in Poverty (1989)	3,881	681,827
Percent Change in Total Number of People in Poverty (1989-1998)	-1.1%	-11.6%
Estimated Total Poverty Rate (1998)	14.5	15.3
Total Poverty Rate (1989)	16.1	19.0
Child Poverty		
Estimated Number of Children in Poverty Ages 0-17 (1998)	1,342	210,639
Number of Children in Poverty Ages 0-17 (1989)	1,123	234,012
Percent Change in Number of Children in Poverty Ages 0-17 (1989-1998)	19.5%	-10.0%
Child Poverty Rate Ages 0-17 (1998)	20.1	21.2
Child Poverty Rate Ages 0-17 (1989)	17.6	24.8
Household Income		
Estimated Median Household Income (1998)	\$31,776	\$33,955
Median Household Income (1989)	\$21,279	\$22,534
Percent Change in Median Household Income (1989-1998)	49.3%	50.7%

These data are from the U.S. Census Bureau and were downloaded from their website at http://www.census.gov/hhes/www/saipe/stcty/estimate.html

> Additional information on county level poverty estimates is available from the Kentucky State Data Center at http://cbpa.louisville.edu/ksdc/

SEED (Social and Economic Education for Development) is a program of the Kentucky Cooperative Extension Service at the University of Kentucky. Faculty draw on the resources of the Social and Natural Resources Information Laboratory and professional contacts at the University of Kentucky, other agencies, and community programs throughout the country. For more information contact your local Cooperative Extension office or Dr. Richard C. Maurer, SEED, 500 Garrigus Building, University of Kentucky, Lexington, KY 40546 or call (606) 257-7582.

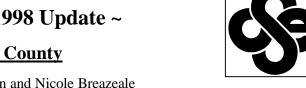


## KENTUCKY: BY THE NUMBERS

# ~ Poverty 1998 Update ~

### **Lyon County**

Julie N. Zimmerman and Nicole Breazeale Rural and Economic Development Programs, Rural Sociology



University of Kentucky, College of Agriculture

Each year, the Census Bureau releases poverty estimates for the nation as a whole and for each of the states. County level estimates, however, are produced less frequently. This data sheet compares the results from the 1990 Census with the most recent poverty estimates for counties in the United States. "Kentucky: By the Numbers" is available online at http://www.ca.uky.edu/snarl.

<u>Poverty</u>	<b>County</b>	<b>State</b>
Estimated Total Number of People in Poverty (1998)	905	603,038
Total Number of People in Poverty (1989)	774	681,827
Percent Change in Total Number of People in Poverty (1989-1998)	16.9%	-11.6%
Estimated Total Poverty Rate (1998)	13.4	15.3
Total Poverty Rate (1989)	14.3	19.0
Child Poverty		
Estimated Number of Children in Poverty Ages 0-17 (1998)	247	210,639
Number of Children in Poverty Ages 0-17 (1989)	227	234,012
Percent Change in Number of Children in Poverty Ages 0-17 (1989-1998)	8.8%	-10.0%
Child Poverty Rate Ages 0-17 (1998)	19.7	21.2
Child Poverty Rate Ages 0-17 (1989)	21.0	24.8
Household Income		
Estimated Median Household Income (1998)	\$30,821	\$33,955
Median Household Income (1989)	\$20,239	\$22,534
Percent Change in Median Household Income (1989-1998)	52.3%	50.7%

These data are from the U.S. Census Bureau and were downloaded from their website at http://www.census.gov/hhes/www/saipe/stcty/estimate.html

> Additional information on county level poverty estimates is available from the Kentucky State Data Center at http://cbpa.louisville.edu/ksdc/

SEED (Social and Economic Education for Development) is a program of the Kentucky Cooperative Extension Service at the University of Kentucky. Faculty draw on the resources of the Social and Natural Resources Information Laboratory and professional contacts at the University of Kentucky, other agencies, and community programs throughout the country. For more information contact your local Cooperative Extension office or Dr. Richard C. Maurer, SEED, 500 Garrigus Building, University of Kentucky, Lexington, KY 40546 or call (606) 257-7582.



### KENTUCKY: BY THE NUMBERS

# ~ Poverty 1998 Update ~

## McCracken County

Julie N. Zimmerman and Nicole Breazeale Rural and Economic Development Programs, Rural Sociology



University of Kentucky, College of Agriculture

April, 2002

Each year, the Census Bureau releases poverty estimates for the nation as a whole and for each of the states. County level estimates, however, are produced less frequently. This data sheet compares the results from the 1990 Census with the most recent poverty estimates for counties in the United States. "Kentucky: By the Numbers" is available online at http://www.ca.uky.edu/snarl.

<u>Poverty</u>	<b>County</b>	<b>State</b>
Estimated Total Number of People in Poverty (1998)	9,244	603,038
Total Number of People in Poverty (1989)	9,798	681,827
Percent Change in Total Number of People in Poverty (1989-1998)	-5.7%	-11.6%
Estimated Total Poverty Rate (1998)	14.3	15.3
Total Poverty Rate (1989)	15.8	19.0
Child Poverty		
Estimated Number of Children in Poverty Ages 0-17 (1998)	3,329	210,639
Number of Children in Poverty Ages 0-17 (1989)	3,325	234,012
Percent Change in Number of Children in Poverty Ages 0-17 (1989-1998)	0.1%	-10.0%
Child Poverty Rate Ages 0-17 (1998)	22.1	21.2
Child Poverty Rate Ages 0-17 (1989)	22.1	24.8
Household Income		
Estimated Median Household Income (1998)	\$35,805	\$33,955
Median Household Income (1989)	\$22,606	\$22,534
Percent Change in Median Household Income (1989-1998)	58.4%	50.7%

These data are from the U.S. Census Bureau and were downloaded from their website at http://www.census.gov/hhes/www/saipe/stcty/estimate.html

Additional information on county level poverty estimates is available from the Kentucky State Data Center at http://cbpa.louisville.edu/ksdc/

**SEED** (Social and Economic Education for Development) is a program of the Kentucky Cooperative Extension Service at the University of Kentucky. Faculty draw on the resources of the Social and Natural Resources Information Laboratory and professional contacts at the University of Kentucky, other agencies, and community programs throughout the country. For more information contact your local Cooperative Extension office or Dr. Richard C. Maurer, SEED, 500 Garrigus Building, University of Kentucky, Lexington, KY 40546 or call (606) 257-7582.




University of Kentucky, College of Agriculture

## KENTUCKY: BY THE NUMBERS

# ~ Poverty 1998 Update ~

## **McCreary County**

Julie N. Zimmerman and Nicole Breazeale Rural and Economic Development Programs, Rural Sociology





Each year, the Census Bureau releases poverty estimates for the nation as a whole and for each of the states. County level estimates, however, are produced less frequently. This data sheet compares the results from the 1990 Census with the most recent poverty estimates for counties in the United States. "Kentucky: By the Numbers" is available online at http://www.ca.uky.edu/snarl.

<u>Poverty</u>	<b>County</b>	<b>State</b>
Estimated Total Number of People in Poverty (1998)	5,445	603,038
Total Number of People in Poverty (1989)	7,062	681,827
Percent Change in Total Number of People in Poverty (1989-1998)	-22.9%	-11.6%
Estimated Total Poverty Rate (1998)	32.1	15.3
Total Poverty Rate (1989)	45.5	19.0
Child Poverty		
Estimated Number of Children in Poverty Ages 0-17 (1998)	1,798	210,639
Number of Children in Poverty Ages 0-17 (1989)	2,679	234,012
Percent Change in Number of Children in Poverty Ages 0-17 (1989-1998)	-32.9%	-10.0%
Child Poverty Rate Ages 0-17 (1998)	36	21.2
Child Poverty Rate Ages 0-17 (1989)	56.7	24.8
Household Income		
Estimated Median Household Income (1998)	\$18,615	\$33,955
Median Household Income (1989)	\$10,598	\$22,534
Percent Change in Median Household Income (1989-1998)	75.6%	50.7%

These data are from the U.S. Census Bureau and were downloaded from their website at http://www.census.gov/hhes/www/saipe/stcty/estimate.html

> Additional information on county level poverty estimates is available from the Kentucky State Data Center at http://cbpa.louisville.edu/ksdc/

SEED (Social and Economic Education for Development) is a program of the Kentucky Cooperative Extension Service at the University of Kentucky. Faculty draw on the resources of the Social and Natural Resources Information Laboratory and professional contacts at the University of Kentucky, other agencies, and community programs throughout the country. For more information contact your local Cooperative Extension office or Dr. Richard C. Maurer, SEED, 500 Garrigus Building, University of Kentucky, Lexington, KY 40546 or call (606) 257-7582.

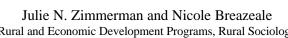


## KENTUCKY: BY THE NUMBERS

# ~ Poverty 1998 Update ~

### **McLean County**

Rural and Economic Development Programs, Rural Sociology





University of Kentucky, College of Agriculture

Each year, the Census Bureau releases poverty estimates for the nation as a whole and for each of the states. County level estimates, however, are produced less frequently. This data sheet compares the results from the 1990 Census with the most recent poverty estimates for counties in the United States. "Kentucky: By the Numbers" is available online at http://www.ca.uky.edu/snarl.

<u>Poverty</u>	<b>County</b>	<b>State</b>
Estimated Total Number of People in Poverty (1998)	1,452	603,038
Total Number of People in Poverty (1989)	1,824	681,827
Percent Change in Total Number of People in Poverty (1989-1998)	-20.4%	-11.6%
Estimated Total Poverty Rate (1998)	14.5	15.3
Total Poverty Rate (1989)	19.2	19.0
Child Poverty		
Estimated Number of Children in Poverty Ages 0-17 (1998)	471	210,639
Number of Children in Poverty Ages 0-17 (1989)	599	234,012
Percent Change in Number of Children in Poverty Ages 0-17 (1989-1998)	-21.4%	-10.0%
Child Poverty Rate Ages 0-17 (1998)	19.7	21.2
Child Poverty Rate Ages 0-17 (1989)	25.5	24.8
Household Income		
Estimated Median Household Income (1998)	\$31,021	\$33,955
Median Household Income (1989)	\$20,474	\$22,534
Percent Change in Median Household Income (1989-1998)	51.5%	50.7%

These data are from the U.S. Census Bureau and were downloaded from their website at http://www.census.gov/hhes/www/saipe/stcty/estimate.html

> Additional information on county level poverty estimates is available from the Kentucky State Data Center at http://cbpa.louisville.edu/ksdc/

SEED (Social and Economic Education for Development) is a program of the Kentucky Cooperative Extension Service at the University of Kentucky. Faculty draw on the resources of the Social and Natural Resources Information Laboratory and professional contacts at the University of Kentucky, other agencies, and community programs throughout the country. For more information contact your local Cooperative Extension office or Dr. Richard C. Maurer, SEED, 500 Garrigus Building, University of Kentucky, Lexington, KY 40546 or call (606) 257-7582.

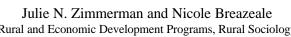


## KENTUCKY: BY THE NUMBERS

# ~ Poverty 1998 Update ~

### **Madison County**

Rural and Economic Development Programs, Rural Sociology





University of Kentucky, College of Agriculture

Each year, the Census Bureau releases poverty estimates for the nation as a whole and for each of the states. County level estimates, however, are produced less frequently. This data sheet compares the results from the 1990 Census with the most recent poverty estimates for counties in the United States. "Kentucky: By the Numbers" is available online at http://www.ca.uky.edu/snarl.

<u>Poverty</u>	<b>County</b>	<b>State</b>
Estimated Total Number of People in Poverty (1998)	9,483	603,038
Total Number of People in Poverty (1989)	10,859	681,827
Percent Change in Total Number of People in Poverty (1989-1998)	-12.7%	-11.6%
Estimated Total Poverty Rate (1998)	15.1	15.3
Total Poverty Rate (1989)	21.2	19.0
Child Poverty		
Estimated Number of Children in Poverty Ages 0-17 (1998)	2,939	210,639
Number of Children in Poverty Ages 0-17 (1989)	3,207	234,012
Percent Change in Number of Children in Poverty Ages 0-17 (1989-1998)	-8.4%	-10.0%
Child Poverty Rate Ages 0-17 (1998)	19.6	21.2
Child Poverty Rate Ages 0-17 (1989)	25.3	24.8
Household Income		
Estimated Median Household Income (1998)	\$33,794	\$33,955
Median Household Income (1989)	\$21,388	\$22,534
Percent Change in Median Household Income (1989-1998)	58.0%	50.7%

These data are from the U.S. Census Bureau and were downloaded from their website at http://www.census.gov/hhes/www/saipe/stcty/estimate.html

> Additional information on county level poverty estimates is available from the Kentucky State Data Center at http://cbpa.louisville.edu/ksdc/

SEED (Social and Economic Education for Development) is a program of the Kentucky Cooperative Extension Service at the University of Kentucky. Faculty draw on the resources of the Social and Natural Resources Information Laboratory and professional contacts at the University of Kentucky, other agencies, and community programs throughout the country. For more information contact your local Cooperative Extension office or Dr. Richard C. Maurer, SEED, 500 Garrigus Building, University of Kentucky, Lexington, KY 40546 or call (606) 257-7582.

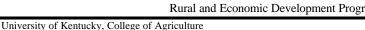


### KENTUCKY: BY THE NUMBERS

# ~ Poverty 1998 Update ~

## **Magoffin County**

Julie N. Zimmerman and Nicole Breazeale Rural and Economic Development Programs, Rural Sociology





April, 2002

Each year, the Census Bureau releases poverty estimates for the nation as a whole and for each of the states. County level estimates, however, are produced less frequently. This data sheet compares the results from the 1990 Census with the most recent poverty estimates for counties in the United States. "Kentucky: By the Numbers" is available online at http://www.ca.uky.edu/snarl.

Poverty	<b>County</b>	<b>State</b>
Estimated Total Number of People in Poverty (1998)	4,169	603,038
Total Number of People in Poverty (1989)	5,479	681,827
Percent Change in Total Number of People in Poverty (1989-1998)	-23.9%	-11.6%
Estimated Total Poverty Rate (1998)	29.6	15.3
Total Poverty Rate (1989)	42.5	19.0
Child Poverty		
Estimated Number of Children in Poverty Ages 0-17 (1998)	1,321	210,639
Number of Children in Poverty Ages 0-17 (1989)	1,912	234,012
Percent Change in Number of Children in Poverty Ages 0-17 (1989-1998)	-30.9%	-10.0%
Child Poverty Rate Ages 0-17 (1998)	31	21.2
Child Poverty Rate Ages 0-17 (1989)	48.0	24.8
Household Income		
Estimated Median Household Income (1998)	\$21,240	\$33,955
Median Household Income (1989)	\$12,160	\$22,534
Percent Change in Median Household Income (1989-1998)	74.7%	50.7%

These data are from the U.S. Census Bureau and were downloaded from their website at http://www.census.gov/hhes/www/saipe/stcty/estimate.html

Additional information on county level poverty estimates is available from the Kentucky State Data Center at http://cbpa.louisville.edu/ksdc/

**SEED** (Social and Economic Education for Development) is a program of the Kentucky Cooperative Extension Service at the University of Kentucky. Faculty draw on the resources of the Social and Natural Resources Information Laboratory and professional contacts at the University of Kentucky, other agencies, and community programs throughout the country. For more information contact your local Cooperative Extension office or Dr. Richard C. Maurer, SEED, 500 Garrigus Building, University of Kentucky, Lexington, KY 40546 or call (606) 257-7582.



### KENTUCKY: BY THE NUMBERS

# ~ Poverty 1998 Update ~

### **Marion County**

Julie N. Zimmerman and Nicole Breazeale Rural and Economic Development Programs, Rural Sociology



University of Kentucky, College of Agriculture

April. 2002

Each year, the Census Bureau releases poverty estimates for the nation as a whole and for each of the states. County level estimates, however, are produced less frequently. This data sheet compares the results from the 1990 Census with the most recent poverty estimates for counties in the United States. "Kentucky: By the Numbers" is available online at http://www.ca.uky.edu/snarl.

<u>Poverty</u>	<b>County</b>	<b>State</b>
Estimated Total Number of People in Poverty (1998)	3,061	603,038
Total Number of People in Poverty (1989)	4,061	681,827
Percent Change in Total Number of People in Poverty (1989-1998)	-24.6%	-11.6%
Estimated Total Poverty Rate (1998)	18	15.3
Total Poverty Rate (1989)	25.6	19.0
Child Poverty		
Estimated Number of Children in Poverty Ages 0-17 (1998)	1,055	210,639
Number of Children in Poverty Ages 0-17 (1989)	1,308	234,012
Percent Change in Number of Children in Poverty Ages 0-17 (1989-1998)	-19.3%	-10.0%
Child Poverty Rate Ages 0-17 (1998)	22.9	21.2
Child Poverty Rate Ages 0-17 (1989)	29.1	24.8
Household Income		
Estimated Median Household Income (1998)	\$28,373	\$33,955
Median Household Income (1989)	\$18,181	\$22,534
Percent Change in Median Household Income (1989-1998)	56.1%	50.7%

These data are from the U.S. Census Bureau and were downloaded from their website at http://www.census.gov/hhes/www/saipe/stcty/estimate.html

Additional information on county level poverty estimates is available from the Kentucky State Data Center at http://cbpa.louisville.edu/ksdc/

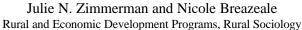
**SEED** (Social and Economic Education for Development) is a program of the Kentucky Cooperative Extension Service at the University of Kentucky. Faculty draw on the resources of the Social and Natural Resources Information Laboratory and professional contacts at the University of Kentucky, other agencies, and community programs throughout the country. For more information contact your local Cooperative Extension office or Dr. Richard C. Maurer, SEED, 500 Garrigus Building, University of Kentucky, Lexington, KY 40546 or call (606) 257-7582.

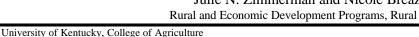


### KENTUCKY: BY THE NUMBERS

# ~ Poverty 1998 Update ~

### **Marshall County**







Each year, the Census Bureau releases poverty estimates for the nation as a whole and for each of the states. County level estimates, however, are produced less frequently. This data sheet compares the results from the 1990 Census with the most recent poverty estimates for counties in the United States. "Kentucky: By the Numbers" is available online at http://www.ca.uky.edu/snarl.

<u>Poverty</u>	<b>County</b>	<b>State</b>
Estimated Total Number of People in Poverty (1998)	3,533	603,038
Total Number of People in Poverty (1989)	3,765	681,827
Percent Change in Total Number of People in Poverty (1989-1998)	-6.2%	-11.6%
Estimated Total Poverty Rate (1998)	11.6	15.3
Total Poverty Rate (1989)	14.1	19.0
Child Poverty		
Estimated Number of Children in Poverty Ages 0-17 (1998)	1,128	210,639
Number of Children in Poverty Ages 0-17 (1989)	1,073	234,012
Percent Change in Number of Children in Poverty Ages 0-17 (1989-1998)	5.1%	-10.0%
Child Poverty Rate Ages 0-17 (1998)	16.9	21.2
Child Poverty Rate Ages 0-17 (1989)	16.9	24.8
Household Income		
Estimated Median Household Income (1998)	\$34,547	\$33,955
Median Household Income (1989)	\$22,413	\$22,534
Percent Change in Median Household Income (1989-1998)	54.1%	50.7%

These data are from the U.S. Census Bureau and were downloaded from their website at http://www.census.gov/hhes/www/saipe/stcty/estimate.html

> Additional information on county level poverty estimates is available from the Kentucky State Data Center at http://cbpa.louisville.edu/ksdc/

SEED (Social and Economic Education for Development) is a program of the Kentucky Cooperative Extension Service at the University of Kentucky. Faculty draw on the resources of the Social and Natural Resources Information Laboratory and professional contacts at the University of Kentucky, other agencies, and community programs throughout the country. For more information contact your local Cooperative Extension office or Dr. Richard C. Maurer, SEED, 500 Garrigus Building, University of Kentucky, Lexington, KY 40546 or call (606) 257-7582.

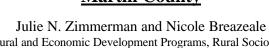


## KENTUCKY: BY THE NUMBERS

# ~ Poverty 1998 Update ~

## **Martin County**

Julie N. Zimmerman and Nicole Breazeale Rural and Economic Development Programs, Rural Sociology





University of Kentucky, College of Agriculture

Each year, the Census Bureau releases poverty estimates for the nation as a whole and for each of the states. County level estimates, however, are produced less frequently. This data sheet compares the results from the 1990 Census with the most recent poverty estimates for counties in the United States. "Kentucky: By the Numbers" is available online at http://www.ca.uky.edu/snarl.

<u>Poverty</u>	<b>County</b>	<b>State</b>
Estimated Total Number of People in Poverty (1998)	3,501	603,038
Total Number of People in Poverty (1989)	4,422	681,827
Percent Change in Total Number of People in Poverty (1989-1998)	-20.8%	-11.6%
Estimated Total Poverty Rate (1998)	28.8	15.3
Total Poverty Rate (1989)	35.4	19.0
Child Poverty		
Estimated Number of Children in Poverty Ages 0-17 (1998)	1,187	210,639
Number of Children in Poverty Ages 0-17 (1989)	1,673	234,012
Percent Change in Number of Children in Poverty Ages 0-17 (1989-1998)	-29.0%	-10.0%
Child Poverty Rate Ages 0-17 (1998)	32.7	21.2
Child Poverty Rate Ages 0-17 (1989)	42.1	24.8
Household Income		
Estimated Median Household Income (1998)	\$23,479	\$33,955
Median Household Income (1989)	\$15,142	\$22,534
Percent Change in Median Household Income (1989-1998)	55.1%	50.7%

These data are from the U.S. Census Bureau and were downloaded from their website at http://www.census.gov/hhes/www/saipe/stcty/estimate.html

> Additional information on county level poverty estimates is available from the Kentucky State Data Center at http://cbpa.louisville.edu/ksdc/

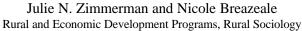
SEED (Social and Economic Education for Development) is a program of the Kentucky Cooperative Extension Service at the University of Kentucky. Faculty draw on the resources of the Social and Natural Resources Information Laboratory and professional contacts at the University of Kentucky, other agencies, and community programs throughout the country. For more information contact your local Cooperative Extension office or Dr. Richard C. Maurer, SEED, 500 Garrigus Building, University of Kentucky, Lexington, KY 40546 or call (606) 257-7582.

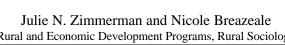


### KENTUCKY: BY THE NUMBERS

## ~ Poverty 1998 Update ~

### **Mason County**







University of Kentucky, College of Agriculture

Each year, the Census Bureau releases poverty estimates for the nation as a whole and for each of the states. County level estimates, however, are produced less frequently. This data sheet compares the results from the 1990 Census with the most recent poverty estimates for counties in the United States. "Kentucky: By the Numbers" is available online at http://www.ca.uky.edu/snarl.

<u>Poverty</u>	<b>County</b>	<b>State</b>
Estimated Total Number of People in Poverty (1998)	2,982	603,038
Total Number of People in Poverty (1989)	3,341	681,827
Percent Change in Total Number of People in Poverty (1989-1998)	-10.7%	-11.6%
Estimated Total Poverty Rate (1998)	17.5	15.3
Total Poverty Rate (1989)	20.3	19.0
Child Poverty		
Estimated Number of Children in Poverty Ages 0-17 (1998)	1,038	210,639
Number of Children in Poverty Ages 0-17 (1989)	1,193	234,012
Percent Change in Number of Children in Poverty Ages 0-17 (1989-1998)	-13.0%	-10.0%
Child Poverty Rate Ages 0-17 (1998)	24.6	21.2
Child Poverty Rate Ages 0-17 (1989)	28.4	24.8
Household Income		
Estimated Median Household Income (1998)	\$30,894	\$33,955
Median Household Income (1989)	\$20,582	\$22,534
Percent Change in Median Household Income (1989-1998)	50.1%	50.7%

These data are from the U.S. Census Bureau and were downloaded from their website at http://www.census.gov/hhes/www/saipe/stcty/estimate.html

> Additional information on county level poverty estimates is available from the Kentucky State Data Center at http://cbpa.louisville.edu/ksdc/

SEED (Social and Economic Education for Development) is a program of the Kentucky Cooperative Extension Service at the University of Kentucky. Faculty draw on the resources of the Social and Natural Resources Information Laboratory and professional contacts at the University of Kentucky, other agencies, and community programs throughout the country. For more information contact your local Cooperative Extension office or Dr. Richard C. Maurer, SEED, 500 Garrigus Building, University of Kentucky, Lexington, KY 40546 or call (606) 257-7582.



## KENTUCKY: BY THE NUMBERS

# ~ Poverty 1998 Update ~

### **Meade County**

Julie N. Zimmerman and Nicole Breazeale Rural and Economic Development Programs, Rural Sociology



University of Kentucky, College of Agriculture

Each year, the Census Bureau releases poverty estimates for the nation as a whole and for each of the states. County level estimates, however, are produced less frequently. This data sheet compares the results from the 1990 Census with the most recent poverty estimates for counties in the United States. "Kentucky: By the Numbers" is available online at http://www.ca.uky.edu/snarl.

<u>Poverty</u>	<b>County</b>	<b>State</b>
Estimated Total Number of People in Poverty (1998)	3,055	603,038
Total Number of People in Poverty (1989)	3,085	681,827
Percent Change in Total Number of People in Poverty (1989-1998)	-1.0%	-11.6%
Estimated Total Poverty Rate (1998)	10.3	15.3
Total Poverty Rate (1989)	12.8	19.0
Child Poverty		
Estimated Number of Children in Poverty Ages 0-17 (1998)	1,073	210,639
Number of Children in Poverty Ages 0-17 (1989)	1,218	234,012
Percent Change in Number of Children in Poverty Ages 0-17 (1989-1998)	-11.9%	-10.0%
Child Poverty Rate Ages 0-17 (1998)	11.2	21.2
Child Poverty Rate Ages 0-17 (1989)	15.3	24.8
Household Income		
Estimated Median Household Income (1998)	\$36,460	\$33,955
Median Household Income (1989)	\$23,676	\$22,534
Percent Change in Median Household Income (1989-1998)	54.0%	50.7%

These data are from the U.S. Census Bureau and were downloaded from their website at http://www.census.gov/hhes/www/saipe/stcty/estimate.html

> Additional information on county level poverty estimates is available from the Kentucky State Data Center at http://cbpa.louisville.edu/ksdc/

SEED (Social and Economic Education for Development) is a program of the Kentucky Cooperative Extension Service at the University of Kentucky. Faculty draw on the resources of the Social and Natural Resources Information Laboratory and professional contacts at the University of Kentucky, other agencies, and community programs throughout the country. For more information contact your local Cooperative Extension office or Dr. Richard C. Maurer, SEED, 500 Garrigus Building, University of Kentucky, Lexington, KY 40546 or call (606) 257-7582.



## KENTUCKY: BY THE NUMBERS

# ~ Poverty 1998 Update ~

### **Menifee County**

Julie N. Zimmerman and Nicole Breazeale Rural and Economic Development Programs, Rural Sociology



University of Kentucky, College of Agriculture

April. 2002

Each year, the Census Bureau releases poverty estimates for the nation as a whole and for each of the states. County level estimates, however, are produced less frequently. This data sheet compares the results from the 1990 Census with the most recent poverty estimates for counties in the United States. "Kentucky: By the Numbers" is available online at http://www.ca.uky.edu/snarl.

<u>Poverty</u>	<b>County</b>	<b>State</b>
Estimated Total Number of People in Poverty (1998)	1,506	603,038
Total Number of People in Poverty (1989)	1,776	681,827
Percent Change in Total Number of People in Poverty (1989-1998)	-15.2%	-11.6%
Estimated Total Poverty Rate (1998)	25.3	15.3
Total Poverty Rate (1989)	35.0	19.0
Child Poverty		
Estimated Number of Children in Poverty Ages 0-17 (1998)	481	210,639
Number of Children in Poverty Ages 0-17 (1989)	563	234,012
Percent Change in Number of Children in Poverty Ages 0-17 (1989-1998)	-14.6%	-10.0%
Child Poverty Rate Ages 0-17 (1998)	30.4	21.2
Child Poverty Rate Ages 0-17 (1989)	42.6	24.8
Household Income		
Estimated Median Household Income (1998)	\$23,403	\$33,955
Median Household Income (1989)	\$14,650	\$22,534
Percent Change in Median Household Income (1989-1998)	59.7%	50.7%

These data are from the U.S. Census Bureau and were downloaded from their website at http://www.census.gov/hhes/www/saipe/stcty/estimate.html

Additional information on county level poverty estimates is available from the Kentucky State Data Center at http://cbpa.louisville.edu/ksdc/

**SEED** (Social and Economic Education for Development) is a program of the Kentucky Cooperative Extension Service at the University of Kentucky. Faculty draw on the resources of the Social and Natural Resources Information Laboratory and professional contacts at the University of Kentucky, other agencies, and community programs throughout the country. For more information contact your local Cooperative Extension office or Dr. Richard C. Maurer, SEED, 500 Garrigus Building, University of Kentucky, Lexington, KY 40546 or call (606) 257-7582.

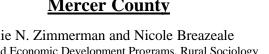


### KENTUCKY: BY THE NUMBERS

## ~ Poverty 1998 Update ~

## **Mercer County**

Julie N. Zimmerman and Nicole Breazeale Rural and Economic Development Programs, Rural Sociology





University of Kentucky, College of Agriculture

Each year, the Census Bureau releases poverty estimates for the nation as a whole and for each of the states. County level estimates, however, are produced less frequently. This data sheet compares the results from the 1990 Census with the most recent poverty estimates for counties in the United States. "Kentucky: By the Numbers" is available online at http://www.ca.uky.edu/snarl.

<u>Poverty</u>	<b>County</b>	<b>State</b>
Estimated Total Number of People in Poverty (1998)	2,713	603,038
Total Number of People in Poverty (1989)		681,827
Percent Change in Total Number of People in Poverty (1989-1998)	-14.3%	-11.6%
Estimated Total Poverty Rate (1998)		15.3
Total Poverty Rate (1989)	16.7	19.0
Child Poverty		
Estimated Number of Children in Poverty Ages 0-17 (1998)		210,639
Number of Children in Poverty Ages 0-17 (1989)	1,094	234,012
Percent Change in Number of Children in Poverty Ages 0-17 (1989-1998)		-10.0%
Child Poverty Rate Ages 0-17 (1998)	18.8	21.2
Child Poverty Rate Ages 0-17 (1989)		24.8
Household Income		
Estimated Median Household Income (1998)	\$34,923	\$33,955
Median Household Income (1989)	\$22,774	\$22,534
Percent Change in Median Household Income (1989-1998)	53.3%	50.7%

These data are from the U.S. Census Bureau and were downloaded from their website at http://www.census.gov/hhes/www/saipe/stcty/estimate.html

> Additional information on county level poverty estimates is available from the Kentucky State Data Center at http://cbpa.louisville.edu/ksdc/

SEED (Social and Economic Education for Development) is a program of the Kentucky Cooperative Extension Service at the University of Kentucky. Faculty draw on the resources of the Social and Natural Resources Information Laboratory and professional contacts at the University of Kentucky, other agencies, and community programs throughout the country. For more information contact your local Cooperative Extension office or Dr. Richard C. Maurer, SEED, 500 Garrigus Building, University of Kentucky, Lexington, KY 40546 or call (606) 257-7582.



### KENTUCKY: BY THE NUMBERS

# ~ Poverty 1998 Update ~

### **Metcalfe County**

Julie N. Zimmerman and Nicole Breazeale Rural and Economic Development Programs, Rural Sociology





University of Kentucky, College of Agriculture

Each year, the Census Bureau releases poverty estimates for the nation as a whole and for each of the states. County level estimates, however, are produced less frequently. This data sheet compares the results from the 1990 Census with the most recent poverty estimates for counties in the United States. "Kentucky: By the Numbers" is available online at http://www.ca.uky.edu/snarl.

<u>Poverty</u>	<b>County</b>	<b>State</b>
Estimated Total Number of People in Poverty (1998)	2,034	603,038
Total Number of People in Poverty (1989)		681,827
Percent Change in Total Number of People in Poverty (1989-1998)		-11.6%
Estimated Total Poverty Rate (1998)		15.3
Total Poverty Rate (1989)	27.9	19.0
Child Poverty		
Estimated Number of Children in Poverty Ages 0-17 (1998)		210,639
Number of Children in Poverty Ages 0-17 (1989)	805	234,012
Percent Change in Number of Children in Poverty Ages 0-17 (1989-1998)		-10.0%
Child Poverty Rate Ages 0-17 (1998)	25.9	21.2
Child Poverty Rate Ages 0-17 (1989)		24.8
Household Income		
Estimated Median Household Income (1998)	\$23,920	\$33,955
Median Household Income (1989)	\$14,815	\$22,534
Percent Change in Median Household Income (1989-1998)	61.5%	50.7%

These data are from the U.S. Census Bureau and were downloaded from their website at http://www.census.gov/hhes/www/saipe/stcty/estimate.html

> Additional information on county level poverty estimates is available from the Kentucky State Data Center at http://cbpa.louisville.edu/ksdc/

SEED (Social and Economic Education for Development) is a program of the Kentucky Cooperative Extension Service at the University of Kentucky. Faculty draw on the resources of the Social and Natural Resources Information Laboratory and professional contacts at the University of Kentucky, other agencies, and community programs throughout the country. For more information contact your local Cooperative Extension office or Dr. Richard C. Maurer, SEED, 500 Garrigus Building, University of Kentucky, Lexington, KY 40546 or call (606) 257-7582.



## KENTUCKY: BY THE NUMBERS

# ~ Poverty 1998 Update ~

## **Monroe County**

Julie N. Zimmerman and Nicole Breazeale Rural and Economic Development Programs, Rural Sociology



University of Kentucky, College of Agriculture

Each year, the Census Bureau releases poverty estimates for the nation as a whole and for each of the states. County level estimates, however, are produced less frequently. This data sheet compares the results from the 1990 Census with the most recent poverty estimates for counties in the United States. "Kentucky: By the Numbers" is available online at http://www.ca.uky.edu/snarl.

<u>Poverty</u>	<b>County</b>	<b>State</b>
Estimated Total Number of People in Poverty (1998)	2,314	603,038
Total Number of People in Poverty (1989)		681,827
Percent Change in Total Number of People in Poverty (1989-1998)	-23.5%	-11.6%
Estimated Total Poverty Rate (1998)		15.3
Total Poverty Rate (1989)	26.9	19.0
Child Poverty		
Estimated Number of Children in Poverty Ages 0-17 (1998)		210,639
Number of Children in Poverty Ages 0-17 (1989)		234,012
Percent Change in Number of Children in Poverty Ages 0-17 (1989-1998)		-10.0%
Child Poverty Rate Ages 0-17 (1998)		21.2
Child Poverty Rate Ages 0-17 (1989)	27.6	24.8
Household Income		
Estimated Median Household Income (1998)	\$24,984	\$33,955
Median Household Income (1989)	\$15,214	\$22,534
Percent Change in Median Household Income (1989-1998)	64.2%	50.7%

These data are from the U.S. Census Bureau and were downloaded from their website at http://www.census.gov/hhes/www/saipe/stcty/estimate.html

> Additional information on county level poverty estimates is available from the Kentucky State Data Center at http://cbpa.louisville.edu/ksdc/

SEED (Social and Economic Education for Development) is a program of the Kentucky Cooperative Extension Service at the University of Kentucky. Faculty draw on the resources of the Social and Natural Resources Information Laboratory and professional contacts at the University of Kentucky, other agencies, and community programs throughout the country. For more information contact your local Cooperative Extension office or Dr. Richard C. Maurer, SEED, 500 Garrigus Building, University of Kentucky, Lexington, KY 40546 or call (606) 257-7582.



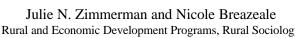
University of Kentucky, College of Agriculture

### KENTUCKY: BY THE NUMBERS

# ~ Poverty 1998 Update ~

## **Montgomery County**

Julie N. Zimmerman and Nicole Breazeale Rural and Economic Development Programs, Rural Sociology





Each year, the Census Bureau releases poverty estimates for the nation as a whole and for each of the states. County level estimates, however, are produced less frequently. This data sheet compares the results from the 1990 Census with the most recent poverty estimates for counties in the United States. "Kentucky: By the Numbers" is available online at http://www.ca.uky.edu/snarl.

<u>Poverty</u>	<b>County</b>	<b>State</b>
Estimated Total Number of People in Poverty (1998)	3,499	603,038
Total Number of People in Poverty (1989)		681,827
Percent Change in Total Number of People in Poverty (1989-1998)		-11.6%
Estimated Total Poverty Rate (1998)	16.1	15.3
Total Poverty Rate (1989)	21.0	19.0
Child Poverty		
Estimated Number of Children in Poverty Ages 0-17 (1998)		210,639
Number of Children in Poverty Ages 0-17 (1989)	1,346	234,012
Percent Change in Number of Children in Poverty Ages 0-17 (1989-1998)		-10.0%
Child Poverty Rate Ages 0-17 (1998)	22	21.2
Child Poverty Rate Ages 0-17 (1989)		24.8
Household Income		
Estimated Median Household Income (1998)	\$29,938	\$33,955
Median Household Income (1989)	\$20,025	\$22,534
Percent Change in Median Household Income (1989-1998)	49.5%	50.7%

These data are from the U.S. Census Bureau and were downloaded from their website at http://www.census.gov/hhes/www/saipe/stcty/estimate.html

> Additional information on county level poverty estimates is available from the Kentucky State Data Center at http://cbpa.louisville.edu/ksdc/

SEED (Social and Economic Education for Development) is a program of the Kentucky Cooperative Extension Service at the University of Kentucky. Faculty draw on the resources of the Social and Natural Resources Information Laboratory and professional contacts at the University of Kentucky, other agencies, and community programs throughout the country. For more information contact your local Cooperative Extension office or Dr. Richard C. Maurer, SEED, 500 Garrigus Building, University of Kentucky, Lexington, KY 40546 or call (606) 257-7582.



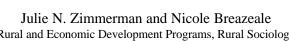
University of Kentucky, College of Agriculture

## KENTUCKY: BY THE NUMBERS

# ~ Poverty 1998 Update ~

## **Morgan County**

Julie N. Zimmerman and Nicole Breazeale Rural and Economic Development Programs, Rural Sociology





Each year, the Census Bureau releases poverty estimates for the nation as a whole and for each of the states. County level estimates, however, are produced less frequently. This data sheet compares the results from the 1990 Census with the most recent poverty estimates for counties in the United States. "Kentucky: By the Numbers" is available online at http://www.ca.uky.edu/snarl.

<u>Poverty</u>	<b>County</b>	<b>State</b>
Estimated Total Number of People in Poverty (1998)		603,038
Total Number of People in Poverty (1989)		681,827
Percent Change in Total Number of People in Poverty (1989-1998)		-11.6%
Estimated Total Poverty Rate (1998)		15.3
Total Poverty Rate (1989)		19.0
Child Poverty		
Estimated Number of Children in Poverty Ages 0-17 (1998)		210,639
Number of Children in Poverty Ages 0-17 (1989)	1,482	234,012
Percent Change in Number of Children in Poverty Ages 0-17 (1989-1998)		-10.0%
Child Poverty Rate Ages 0-17 (1998)	32.7	21.2
Child Poverty Rate Ages 0-17 (1989)		24.8
Household Income		
Estimated Median Household Income (1998)	\$22,484	\$33,955
Median Household Income (1989)	\$13,229	\$22,534
Percent Change in Median Household Income (1989-1998)	70.0%	50.7%

These data are from the U.S. Census Bureau and were downloaded from their website at http://www.census.gov/hhes/www/saipe/stcty/estimate.html

> Additional information on county level poverty estimates is available from the Kentucky State Data Center at http://cbpa.louisville.edu/ksdc/

SEED (Social and Economic Education for Development) is a program of the Kentucky Cooperative Extension Service at the University of Kentucky. Faculty draw on the resources of the Social and Natural Resources Information Laboratory and professional contacts at the University of Kentucky, other agencies, and community programs throughout the country. For more information contact your local Cooperative Extension office or Dr. Richard C. Maurer, SEED, 500 Garrigus Building, University of Kentucky, Lexington, KY 40546 or call (606) 257-7582.



### KENTUCKY: BY THE NUMBERS

# ~ Poverty 1998 Update ~

## **Muhlenberg County**

Julie N. Zimmerman and Nicole Breazeale Rural and Economic Development Programs, Rural Sociology





Each year, the Census Bureau releases poverty estimates for the nation as a whole and for each of the states. County level estimates, however, are produced less frequently. This data sheet compares the results from the 1990 Census with the most recent poverty estimates for counties in the United States. "Kentucky: By the Numbers" is available online at http://www.ca.uky.edu/snarl.

<u>Poverty</u>	<b>County</b>	<b>State</b>
Estimated Total Number of People in Poverty (1998)	5,323	603,038
Total Number of People in Poverty (1989)		681,827
Percent Change in Total Number of People in Poverty (1989-1998)		-11.6%
Estimated Total Poverty Rate (1998)		15.3
Total Poverty Rate (1989)	20.7	19.0
Child Poverty		
Estimated Number of Children in Poverty Ages 0-17 (1998)		210,639
Number of Children in Poverty Ages 0-17 (1989)	1,994	234,012
Percent Change in Number of Children in Poverty Ages 0-17 (1989-1998)		-10.0%
Child Poverty Rate Ages 0-17 (1998)	22.8	21.2
Child Poverty Rate Ages 0-17 (1989)		24.8
Household Income		
Estimated Median Household Income (1998)	\$28,384	\$33,955
Median Household Income (1989)	\$18,679	\$22,534
Percent Change in Median Household Income (1989-1998)	52.0%	50.7%

These data are from the U.S. Census Bureau and were downloaded from their website at http://www.census.gov/hhes/www/saipe/stcty/estimate.html

Additional information on county level poverty estimates is available from the Kentucky State Data Center at http://cbpa.louisville.edu/ksdc/

**SEED** (Social and Economic Education for Development) is a program of the Kentucky Cooperative Extension Service at the University of Kentucky. Faculty draw on the resources of the Social and Natural Resources Information Laboratory and professional contacts at the University of Kentucky, other agencies, and community programs throughout the country. For more information contact your local Cooperative Extension office or Dr. Richard C. Maurer, SEED, 500 Garrigus Building, University of Kentucky, Lexington, KY 40546 or call (606) 257-7582.