

KENTUCKY: BY THE NUMBERS

~ Poverty 1998 Update ~

Daviess County

Julie N. Zimmerman and Nicole Breazeale Rural and Economic Development Programs, Rural Sociology



University of Kentucky, College of Agriculture

April 2002

Each year, the Census Bureau releases poverty estimates for the nation as a whole and for each of the states. County level estimates, however, are produced less frequently. This data sheet compares the results from the 1990 Census with the most recent poverty estimates for counties in the United States. "Kentucky: By the Numbers" is available online at http://www.ca.uky.edu/snarl.

<u>Poverty</u>	County	State
Estimated Total Number of People in Poverty (1998)	11,631	603,038
Total Number of People in Poverty (1989)	13,179	681,827
Percent Change in Total Number of People in Poverty (1989-1998)	-11.7%	-11.6%
Estimated Total Poverty Rate (1998)	12.7	15.3
Total Poverty Rate (1989)	15.4	19.0
Child Poverty		
Estimated Number of Children in Poverty Ages 0-17 (1998)	4,417	210,639
Number of Children in Poverty Ages 0-17 (1989)	4,933	234,012
Percent Change in Number of Children in Poverty Ages 0-17 (1989-1998)	-10.5%	-10.0%
Child Poverty Rate Ages 0-17 (1998)	18.7	21.2
Child Poverty Rate Ages 0-17 (1989)	21.2	24.8
Household Income		
Estimated Median Household Income (1998)	\$36,162	\$33,955
Median Household Income (1989)	\$24,399	\$22,534
Percent Change in Median Household Income (1989-1998)	48.2%	50.7%

These data are from the U.S. Census Bureau and were downloaded from their website at http://www.census.gov/hhes/www/saipe/stcty/estimate.html

Additional information on county level poverty estimates is available from the Kentucky State Data Center at http://cbpa.louisville.edu/ksdc/

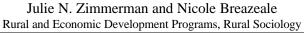
SEED (Social and Economic Education for Development) is a program of the Kentucky Cooperative Extension Service at the University of Kentucky. Faculty draw on the resources of the Social and Natural Resources Information Laboratory and professional contacts at the University of Kentucky, other agencies, and community programs throughout the country. For more information contact your local Cooperative Extension office or Dr. Richard C. Maurer, SEED, 500 Garrigus Building, University of Kentucky, Lexington, KY 40546 or call (606) 257-7582.

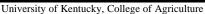


KENTUCKY: BY THE NUMBERS

~ Poverty 1998 Update ~

Edmonson County







Each year, the Census Bureau releases poverty estimates for the nation as a whole and for each of the states. County level estimates, however, are produced less frequently. This data sheet compares the results from the 1990 Census with the most recent poverty estimates for counties in the United States. "Kentucky: By the Numbers" is available online at http://www.ca.uky.edu/snarl.

<u>Poverty</u>	County	State
Estimated Total Number of People in Poverty (1998)	2,186	603,038
Total Number of People in Poverty (1989)	2,783	681,827
Percent Change in Total Number of People in Poverty (1989-1998)	-21.5%	-11.6%
Estimated Total Poverty Rate (1998)	18.6	15.3
Total Poverty Rate (1989)	27.0	19.0
Child Poverty		
Estimated Number of Children in Poverty Ages 0-17 (1998)	747	210,639
Number of Children in Poverty Ages 0-17 (1989)	810	234,012
Percent Change in Number of Children in Poverty Ages 0-17 (1989-1998)	-7.8%	-10.0%
Child Poverty Rate Ages 0-17 (1998)	25.7	21.2
Child Poverty Rate Ages 0-17 (1989)	30.0	24.8
Household Income		
Estimated Median Household Income (1998)	\$27,051	\$33,955
Median Household Income (1989)	\$15,134	\$22,534
Percent Change in Median Household Income (1989-1998)	78.7%	50.7%

These data are from the U.S. Census Bureau and were downloaded from their website at http://www.census.gov/hhes/www/saipe/stcty/estimate.html

Additional information on county level poverty estimates is available from the Kentucky State Data Center at http://cbpa.louisville.edu/ksdc/

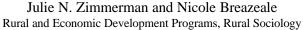
SEED (Social and Economic Education for Development) is a program of the Kentucky Cooperative Extension Service at the University of Kentucky. Faculty draw on the resources of the Social and Natural Resources Information Laboratory and professional contacts at the University of Kentucky, other agencies, and community programs throughout the country. For more information contact your local Cooperative Extension office or Dr. Richard C. Maurer, SEED, 500 Garrigus Building, University of Kentucky, Lexington, KY 40546 or call (606) 257-7582.

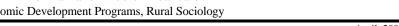


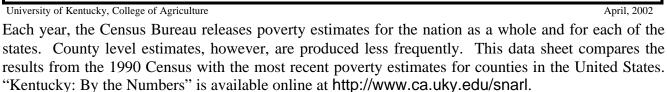
KENTUCKY: BY THE NUMBERS

~ Poverty 1998 Update ~

Elliott County







Poverty	County	State
Estimated Total Number of People in Poverty (1998)	1,878	603,038
Total Number of People in Poverty (1989)	2,456	681,827
Percent Change in Total Number of People in Poverty (1989-1998)	-23.5%	-11.6%
Estimated Total Poverty Rate (1998)	28.3	15.3
Total Poverty Rate (1989)	38.0	19.0
Child Poverty		
Estimated Number of Children in Poverty Ages 0-17 (1998)	659	210,639
Number of Children in Poverty Ages 0-17 (1989)	843	234,012
Percent Change in Number of Children in Poverty Ages 0-17 (1989-1998)	-21.8%	-10.0%
Child Poverty Rate Ages 0-17 (1998)	35.5	21.2
Child Poverty Rate Ages 0-17 (1989)	45.2	24.8
Household Income		
Estimated Median Household Income (1998)	\$22,536	\$33,955
Median Household Income (1989)	\$13,890	\$22,534
Percent Change in Median Household Income (1989-1998)	62.2%	50.7%

These data are from the U.S. Census Bureau and were downloaded from their website at http://www.census.gov/hhes/www/saipe/stcty/estimate.html

Additional information on county level poverty estimates is available from the Kentucky State Data Center at http://cbpa.louisville.edu/ksdc/

SEED (Social and Economic Education for Development) is a program of the Kentucky Cooperative Extension Service at the University of Kentucky. Faculty draw on the resources of the Social and Natural Resources Information Laboratory and professional contacts at the University of Kentucky, other agencies, and community programs throughout the country. For more information contact your local Cooperative Extension office or Dr. Richard C. Maurer, SEED, 500 Garrigus Building, University of Kentucky, Lexington, KY 40546 or call (606) 257-7582.

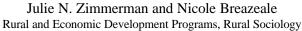


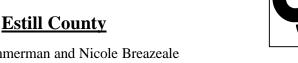


University of Kentucky, College of Agriculture

KENTUCKY: BY THE NUMBERS

~ Poverty 1998 Update ~





April 2002

Each year, the Census Bureau releases poverty estimates for the nation as a whole and for each of the states. County level estimates, however, are produced less frequently. This data sheet compares the results from the 1990 Census with the most recent poverty estimates for counties in the United States. "Kentucky: By the Numbers" is available online at http://www.ca.uky.edu/snarl.

Poverty	County	State
Estimated Total Number of People in Poverty (1998)	3,524	603,038
Total Number of People in Poverty (1989)	4,199	681,827
Percent Change in Total Number of People in Poverty (1989-1998)	-16.1%	-11.6%
Estimated Total Poverty Rate (1998)	22.4	15.3
Total Poverty Rate (1989)	29.0	19.0
Child Poverty		
Estimated Number of Children in Poverty Ages 0-17 (1998)	1,239	210,639
Number of Children in Poverty Ages 0-17 (1989)	1,418	234,012
Percent Change in Number of Children in Poverty Ages 0-17 (1989-1998)	-12.6%	-10.0%
Child Poverty Rate Ages 0-17 (1998)	31.1	21.2
Child Poverty Rate Ages 0-17 (1989)	36.7	24.8
Household Income		
Estimated Median Household Income (1998)	\$25,910	\$33,955
Median Household Income (1989)	\$16,056	\$22,534
Percent Change in Median Household Income (1989-1998)	61.4%	50.7%

These data are from the U.S. Census Bureau and were downloaded from their website at http://www.census.gov/hhes/www/saipe/stcty/estimate.html

Additional information on county level poverty estimates is available from the Kentucky State Data Center at http://cbpa.louisville.edu/ksdc/

SEED (Social and Economic Education for Development) is a program of the Kentucky Cooperative Extension Service at the University of Kentucky. Faculty draw on the resources of the Social and Natural Resources Information Laboratory and professional contacts at the University of Kentucky, other agencies, and community programs throughout the country. For more information contact your local Cooperative Extension office or Dr. Richard C. Maurer, SEED, 500 Garrigus Building, University of Kentucky, Lexington, KY 40546 or call (606) 257-7582.

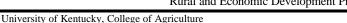


KENTUCKY: BY THE NUMBERS

~ Poverty 1998 Update ~

Fayette County

Julie N. Zimmerman and Nicole Breazeale Rural and Economic Development Programs, Rural Sociology





Each year, the Census Bureau releases poverty estimates for the nation as a whole and for each of the states. County level estimates, however, are produced less frequently. This data sheet compares the results from the 1990 Census with the most recent poverty estimates for counties in the United States. "Kentucky: By the Numbers" is available online at http://www.ca.uky.edu/snarl.

<u>Poverty</u>	County	State
Estimated Total Number of People in Poverty (1998)	26,591	603,038
Total Number of People in Poverty (1989)	30,108	681,827
Percent Change in Total Number of People in Poverty (1989-1998)	-11.7%	-11.6%
Estimated Total Poverty Rate (1998)	11.2	15.3
Total Poverty Rate (1989)	14.1	19.0
Child Poverty		
Estimated Number of Children in Poverty Ages 0-17 (1998)	8,971	210,639
Number of Children in Poverty Ages 0-17 (1989)	9,392	234,012
Percent Change in Number of Children in Poverty Ages 0-17 (1989-1998)	-4.5%	-10.0%
Child Poverty Rate Ages 0-17 (1998)	16.8	21.2
Child Poverty Rate Ages 0-17 (1989)	18.8	24.8
Household Income		
Estimated Median Household Income (1998)	\$40,418	\$33,955
Median Household Income (1989)	\$28,056	\$22,534
Percent Change in Median Household Income (1989-1998)	44.1%	50.7%

These data are from the U.S. Census Bureau and were downloaded from their website at http://www.census.gov/hhes/www/saipe/stcty/estimate.html

> Additional information on county level poverty estimates is available from the Kentucky State Data Center at http://cbpa.louisville.edu/ksdc/

SEED (Social and Economic Education for Development) is a program of the Kentucky Cooperative Extension Service at the University of Kentucky. Faculty draw on the resources of the Social and Natural Resources Information Laboratory and professional contacts at the University of Kentucky, other agencies, and community programs throughout the country. For more information contact your local Cooperative Extension office or Dr. Richard C. Maurer, SEED, 500 Garrigus Building, University of Kentucky, Lexington, KY 40546 or call (606) 257-7582.




KENTUCKY: BY THE NUMBERS

~ Poverty 1998 Update ~

Fleming County

Rural and Economic Development Programs, Rural Sociology





University of Kentucky, College of Agriculture

Each year, the Census Bureau releases poverty estimates for the nation as a whole and for each of the states. County level estimates, however, are produced less frequently. This data sheet compares the results from the 1990 Census with the most recent poverty estimates for counties in the United States. "Kentucky: By the Numbers" is available online at http://www.ca.uky.edu/snarl.

<u>Poverty</u>	County	State
Estimated Total Number of People in Poverty (1998)	2,670	603,038
Total Number of People in Poverty (1989)	3,086	681,827
Percent Change in Total Number of People in Poverty (1989-1998)	-13.5%	-11.6%
Estimated Total Poverty Rate (1998)	19.5	15.3
Total Poverty Rate (1989)	25.4	19.0
Child Poverty		
Estimated Number of Children in Poverty Ages 0-17 (1998)	869	210,639
Number of Children in Poverty Ages 0-17 (1989)	948	234,012
Percent Change in Number of Children in Poverty Ages 0-17 (1989-1998)	-8.3%	-10.0%
Child Poverty Rate Ages 0-17 (1998)	25.7	21.2
Child Poverty Rate Ages 0-17 (1989)	30.5	24.8
Household Income		
Estimated Median Household Income (1998)	\$26,627	\$33,955
Median Household Income (1989)	\$18,014	\$22,534
Percent Change in Median Household Income (1989-1998)	47.8%	50.7%

These data are from the U.S. Census Bureau and were downloaded from their website at http://www.census.gov/hhes/www/saipe/stcty/estimate.html

> Additional information on county level poverty estimates is available from the Kentucky State Data Center at http://cbpa.louisville.edu/ksdc/

SEED (Social and Economic Education for Development) is a program of the Kentucky Cooperative Extension Service at the University of Kentucky. Faculty draw on the resources of the Social and Natural Resources Information Laboratory and professional contacts at the University of Kentucky, other agencies, and community programs throughout the country. For more information contact your local Cooperative Extension office or Dr. Richard C. Maurer, SEED, 500 Garrigus Building, University of Kentucky, Lexington, KY 40546 or call (606) 257-7582.



KENTUCKY: BY THE NUMBERS

~ Poverty 1998 Update ~

Floyd County

Julie N. Zimmerman and Nicole Breazeale Rural and Economic Development Programs, Rural Sociology



University of Kentucky, College of Agriculture

April. 2002

Each year, the Census Bureau releases poverty estimates for the nation as a whole and for each of the states. County level estimates, however, are produced less frequently. This data sheet compares the results from the 1990 Census with the most recent poverty estimates for counties in the United States. "Kentucky: By the Numbers" is available online at http://www.ca.uky.edu/snarl.

<u>Poverty</u>	County	State
Estimated Total Number of People in Poverty (1998)	11,225	603,038
Total Number of People in Poverty (1989)	13,521	681,827
Percent Change in Total Number of People in Poverty (1989-1998)	-17.0%	-11.6%
Estimated Total Poverty Rate (1998)	25.6	15.3
Total Poverty Rate (1989)	31.2	19.0
Child Poverty		
Estimated Number of Children in Poverty Ages 0-17 (1998)	3,764	210,639
Number of Children in Poverty Ages 0-17 (1989)	4,791	234,012
Percent Change in Number of Children in Poverty Ages 0-17 (1989-1998)	-21.4%	-10.0%
Child Poverty Rate Ages 0-17 (1998)	31	21.2
Child Poverty Rate Ages 0-17 (1989)	38.6	24.8
Household Income		
Estimated Median Household Income (1998)	\$24,332	\$33,955
Median Household Income (1989)	\$15,661	\$22,534
Percent Change in Median Household Income (1989-1998)	55.4%	50.7%

These data are from the U.S. Census Bureau and were downloaded from their website at http://www.census.gov/hhes/www/saipe/stcty/estimate.html

Additional information on county level poverty estimates is available from the Kentucky State Data Center at http://cbpa.louisville.edu/ksdc/


SEED (Social and Economic Education for Development) is a program of the Kentucky Cooperative Extension Service at the University of Kentucky. Faculty draw on the resources of the Social and Natural Resources Information Laboratory and professional contacts at the University of Kentucky, other agencies, and community programs throughout the country. For more information contact your local Cooperative Extension office or Dr. Richard C. Maurer, SEED, 500 Garrigus Building, University of Kentucky, Lexington, KY 40546 or call (606) 257-7582.

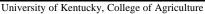


KENTUCKY: BY THE NUMBERS

~ Poverty 1998 Update ~

Franklin County







Each year, the Census Bureau releases poverty estimates for the nation as a whole and for each of the states. County level estimates, however, are produced less frequently. This data sheet compares the results from the 1990 Census with the most recent poverty estimates for counties in the United States. "Kentucky: By the Numbers" is available online at http://www.ca.uky.edu/snarl.

<u>Poverty</u>	County	State
Estimated Total Number of People in Poverty (1998)	4,694	603,038
Total Number of People in Poverty (1989)	4,617	681,827
Percent Change in Total Number of People in Poverty (1989-1998)	1.7%	-11.6%
Estimated Total Poverty Rate (1998)	10.3	15.3
Total Poverty Rate (1989)	10.9	19.0
Child Poverty		
Estimated Number of Children in Poverty Ages 0-17 (1998)	1,689	210,639
Number of Children in Poverty Ages 0-17 (1989)	1,622	234,012
Percent Change in Number of Children in Poverty Ages 0-17 (1989-1998)	4.1%	-10.0%
Child Poverty Rate Ages 0-17 (1998)	15.8	21.2
Child Poverty Rate Ages 0-17 (1989)	15.5	24.8
Household Income		
Estimated Median Household Income (1998)	\$38,955	\$33,955
Median Household Income (1989)	\$27,484	\$22,534
Percent Change in Median Household Income (1989-1998)	41.7%	50.7%

These data are from the U.S. Census Bureau and were downloaded from their website at http://www.census.gov/hhes/www/saipe/stcty/estimate.html

Additional information on county level poverty estimates is available from the Kentucky State Data Center at http://cbpa.louisville.edu/ksdc/

SEED (Social and Economic Education for Development) is a program of the Kentucky Cooperative Extension Service at the University of Kentucky. Faculty draw on the resources of the Social and Natural Resources Information Laboratory and professional contacts at the University of Kentucky, other agencies, and community programs throughout the country. For more information contact your local Cooperative Extension office or Dr. Richard C. Maurer, SEED, 500 Garrigus Building, University of Kentucky, Lexington, KY 40546 or call (606) 257-7582.

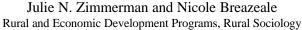


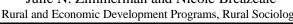
University of Kentucky, College of Agriculture

KENTUCKY: BY THE NUMBERS

~ Poverty 1998 Update ~

Fulton County







Each year, the Census Bureau releases poverty estimates for the nation as a whole and for each of the states. County level estimates, however, are produced less frequently. This data sheet compares the results from the 1990 Census with the most recent poverty estimates for counties in the United States. "Kentucky: By the Numbers" is available online at http://www.ca.uky.edu/snarl.

<u>Poverty</u>	County	State
Estimated Total Number of People in Poverty (1998)	1,739	603,038
Total Number of People in Poverty (1989)	2,467	681,827
Percent Change in Total Number of People in Poverty (1989-1998)	-29.5%	-11.6%
Estimated Total Poverty Rate (1998)	23.2	15.3
Total Poverty Rate (1989)	30.3	19.0
Child Poverty		
Estimated Number of Children in Poverty Ages 0-17 (1998)	627	210,639
Number of Children in Poverty Ages 0-17 (1989)	878	234,012
Percent Change in Number of Children in Poverty Ages 0-17 (1989-1998)	-28.6%	-10.0%
Child Poverty Rate Ages 0-17 (1998)	34.3	21.2
Child Poverty Rate Ages 0-17 (1989)	42.2	24.8
Household Income		
Estimated Median Household Income (1998)	\$25,393	\$33,955
Median Household Income (1989)	\$16,087	\$22,534
Percent Change in Median Household Income (1989-1998)	57.8%	50.7%

These data are from the U.S. Census Bureau and were downloaded from their website at http://www.census.gov/hhes/www/saipe/stcty/estimate.html

> Additional information on county level poverty estimates is available from the Kentucky State Data Center at http://cbpa.louisville.edu/ksdc/

SEED (Social and Economic Education for Development) is a program of the Kentucky Cooperative Extension Service at the University of Kentucky. Faculty draw on the resources of the Social and Natural Resources Information Laboratory and professional contacts at the University of Kentucky, other agencies, and community programs throughout the country. For more information contact your local Cooperative Extension office or Dr. Richard C. Maurer, SEED, 500 Garrigus Building, University of Kentucky, Lexington, KY 40546 or call (606) 257-7582.



KENTUCKY: BY THE NUMBERS

~ Poverty 1998 Update ~

Gallatin County

Julie N. Zimmerman and Nicole Breazeale Rural and Economic Development Programs, Rural Sociology





April, 2002

Each year, the Census Bureau releases poverty estimates for the nation as a whole and for each of the states. County level estimates, however, are produced less frequently. This data sheet compares the results from the 1990 Census with the most recent poverty estimates for counties in the United States. "Kentucky: By the Numbers" is available online at http://www.ca.uky.edu/snarl.

<u>Poverty</u>	County	State
Estimated Total Number of People in Poverty (1998)	1,028	603,038
Total Number of People in Poverty (1989)	763	681,827
Percent Change in Total Number of People in Poverty (1989-1998)	34.7%	-11.6%
Estimated Total Poverty Rate (1998)	13.7	15.3
Total Poverty Rate (1989)	14.3	19.0
Child Poverty		
Estimated Number of Children in Poverty Ages 0-17 (1998)	337	210,639
Number of Children in Poverty Ages 0-17 (1989)	230	234,012
Percent Change in Number of Children in Poverty Ages 0-17 (1989-1998)	46.5%	-10.0%
Child Poverty Rate Ages 0-17 (1998)	16.4	21.2
Child Poverty Rate Ages 0-17 (1989)	15.5	24.8
Household Income		
Estimated Median Household Income (1998)	\$31,188	\$33,955
Median Household Income (1989)	\$21,454	\$22,534
Percent Change in Median Household Income (1989-1998)	45.4%	50.7%

These data are from the U.S. Census Bureau and were downloaded from their website at http://www.census.gov/hhes/www/saipe/stcty/estimate.html

Additional information on county level poverty estimates is available from the Kentucky State Data Center at http://cbpa.louisville.edu/ksdc/

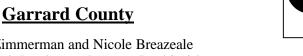
SEED (Social and Economic Education for Development) is a program of the Kentucky Cooperative Extension Service at the University of Kentucky. Faculty draw on the resources of the Social and Natural Resources Information Laboratory and professional contacts at the University of Kentucky, other agencies, and community programs throughout the country. For more information contact your local Cooperative Extension office or Dr. Richard C. Maurer, SEED, 500 Garrigus Building, University of Kentucky, Lexington, KY 40546 or call (606) 257-7582.



KENTUCKY: BY THE NUMBERS

~ Poverty 1998 Update ~

Julie N. Zimmerman and Nicole Breazeale Rural and Economic Development Programs, Rural Sociology





University of Kentucky, College of Agriculture

Each year, the Census Bureau releases poverty estimates for the nation as a whole and for each of the states. County level estimates, however, are produced less frequently. This data sheet compares the results from the 1990 Census with the most recent poverty estimates for counties in the United States. "Kentucky: By the Numbers" is available online at http://www.ca.uky.edu/snarl.

<u>Poverty</u>	County	State
Estimated Total Number of People in Poverty (1998)	2,207	603,038
Total Number of People in Poverty (1989)	2,076	681,827
Percent Change in Total Number of People in Poverty (1989-1998)	6.3%	-11.6%
Estimated Total Poverty Rate (1998)	15.2	15.3
Total Poverty Rate (1989)	18.1	19.0
Child Poverty		
Estimated Number of Children in Poverty Ages 0-17 (1998)	774	210,639
Number of Children in Poverty Ages 0-17 (1989)	613	234,012
Percent Change in Number of Children in Poverty Ages 0-17 (1989-1998)	26.3%	-10.0%
Child Poverty Rate Ages 0-17 (1998)	22.6	21.2
Child Poverty Rate Ages 0-17 (1989)	22.2	24.8
Household Income		
Estimated Median Household Income (1998)	\$31,860	\$33,955
Median Household Income (1989)	\$21,057	\$22,534
Percent Change in Median Household Income (1989-1998)	51.3%	50.7%

These data are from the U.S. Census Bureau and were downloaded from their website at http://www.census.gov/hhes/www/saipe/stcty/estimate.html

> Additional information on county level poverty estimates is available from the Kentucky State Data Center at http://cbpa.louisville.edu/ksdc/

SEED (Social and Economic Education for Development) is a program of the Kentucky Cooperative Extension Service at the University of Kentucky. Faculty draw on the resources of the Social and Natural Resources Information Laboratory and professional contacts at the University of Kentucky, other agencies, and community programs throughout the country. For more information contact your local Cooperative Extension office or Dr. Richard C. Maurer, SEED, 500 Garrigus Building, University of Kentucky, Lexington, KY 40546 or call (606) 257-7582.




KENTUCKY: BY THE NUMBERS

~ Poverty 1998 Update ~

Grant County

Julie N. Zimmerman and Nicole Breazeale Rural and Economic Development Programs, Rural Sociology





University of Kentucky, College of Agriculture

Each year, the Census Bureau releases poverty estimates for the nation as a whole and for each of the states. County level estimates, however, are produced less frequently. This data sheet compares the results from the 1990 Census with the most recent poverty estimates for counties in the United States. "Kentucky: By the Numbers" is available online at http://www.ca.uky.edu/snarl.

<u>Poverty</u>	County	State
Estimated Total Number of People in Poverty (1998)	2,798	603,038
Total Number of People in Poverty (1989)	2,345	681,827
Percent Change in Total Number of People in Poverty (1989-1998)	19.3%	-11.6%
Estimated Total Poverty Rate (1998)	13.3	15.3
Total Poverty Rate (1989)	15.1	19.0
Child Poverty		
Estimated Number of Children in Poverty Ages 0-17 (1998)	1,093	210,639
Number of Children in Poverty Ages 0-17 (1989)	956	234,012
Percent Change in Number of Children in Poverty Ages 0-17 (1989-1998)	14.3%	-10.0%
Child Poverty Rate Ages 0-17 (1998)	18.5	21.2
Child Poverty Rate Ages 0-17 (1989)	21.2	24.8
Household Income		
Estimated Median Household Income (1998)	\$33,813	\$33,955
Median Household Income (1989)	\$24,502	\$22,534
Percent Change in Median Household Income (1989-1998)	38.0%	50.7%

These data are from the U.S. Census Bureau and were downloaded from their website at http://www.census.gov/hhes/www/saipe/stcty/estimate.html

> Additional information on county level poverty estimates is available from the Kentucky State Data Center at http://cbpa.louisville.edu/ksdc/

SEED (Social and Economic Education for Development) is a program of the Kentucky Cooperative Extension Service at the University of Kentucky. Faculty draw on the resources of the Social and Natural Resources Information Laboratory and professional contacts at the University of Kentucky, other agencies, and community programs throughout the country. For more information contact your local Cooperative Extension office or Dr. Richard C. Maurer, SEED, 500 Garrigus Building, University of Kentucky, Lexington, KY 40546 or call (606) 257-7582.

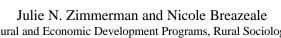


KENTUCKY: BY THE NUMBERS

~ Poverty 1998 Update ~

Graves County

Rural and Economic Development Programs, Rural Sociology





University of Kentucky, College of Agriculture

Each year, the Census Bureau releases poverty estimates for the nation as a whole and for each of the states. County level estimates, however, are produced less frequently. This data sheet compares the results from the 1990 Census with the most recent poverty estimates for counties in the United States. "Kentucky: By the Numbers" is available online at http://www.ca.uky.edu/snarl.

<u>Poverty</u>	County	State
Estimated Total Number of People in Poverty (1998)	5,249	603,038
Total Number of People in Poverty (1989)	5,593	681,827
Percent Change in Total Number of People in Poverty (1989-1998)	-6.2%	-11.6%
Estimated Total Poverty Rate (1998)	14.4	15.3
Total Poverty Rate (1989)	16.9	19.0
Child Poverty		
Estimated Number of Children in Poverty Ages 0-17 (1998)	1,836	210,639
Number of Children in Poverty Ages 0-17 (1989)	1,811	234,012
Percent Change in Number of Children in Poverty Ages 0-17 (1989-1998)	1.4%	-10.0%
Child Poverty Rate Ages 0-17 (1998)	21.3	21.2
Child Poverty Rate Ages 0-17 (1989)	22.2	24.8
Household Income		
Estimated Median Household Income (1998)	\$31,226	\$33,955
Median Household Income (1989)	\$20,647	\$22,534
Percent Change in Median Household Income (1989-1998)	51.2%	50.7%

These data are from the U.S. Census Bureau and were downloaded from their website at http://www.census.gov/hhes/www/saipe/stcty/estimate.html

> Additional information on county level poverty estimates is available from the Kentucky State Data Center at http://cbpa.louisville.edu/ksdc/

SEED (Social and Economic Education for Development) is a program of the Kentucky Cooperative Extension Service at the University of Kentucky. Faculty draw on the resources of the Social and Natural Resources Information Laboratory and professional contacts at the University of Kentucky, other agencies, and community programs throughout the country. For more information contact your local Cooperative Extension office or Dr. Richard C. Maurer, SEED, 500 Garrigus Building, University of Kentucky, Lexington, KY 40546 or call (606) 257-7582.

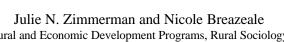


KENTUCKY: BY THE NUMBERS

~ Poverty 1998 Update ~

Grayson County

Rural and Economic Development Programs, Rural Sociology





University of Kentucky, College of Agriculture

Each year, the Census Bureau releases poverty estimates for the nation as a whole and for each of the states. County level estimates, however, are produced less frequently. This data sheet compares the results from the 1990 Census with the most recent poverty estimates for counties in the United States. "Kentucky: By the Numbers" is available online at http://www.ca.uky.edu/snarl.

<u>Poverty</u>	County	State
Estimated Total Number of People in Poverty (1998)	4,358	603,038
Total Number of People in Poverty (1989)	4,935	681,827
Percent Change in Total Number of People in Poverty (1989-1998)	-11.7%	-11.6%
Estimated Total Poverty Rate (1998)	18.1	15.3
Total Poverty Rate (1989)	23.8	19.0
Child Poverty		
Estimated Number of Children in Poverty Ages 0-17 (1998)	1,377	210,639
Number of Children in Poverty Ages 0-17 (1989)	1,602	234,012
Percent Change in Number of Children in Poverty Ages 0-17 (1989-1998)	-14.0%	-10.0%
Child Poverty Rate Ages 0-17 (1998)	22.9	21.2
Child Poverty Rate Ages 0-17 (1989)	30.1	24.8
Household Income		
Estimated Median Household Income (1998)	\$26,532	\$33,955
Median Household Income (1989)	\$17,306	\$22,534
Percent Change in Median Household Income (1989-1998)	53.3%	50.7%

These data are from the U.S. Census Bureau and were downloaded from their website at http://www.census.gov/hhes/www/saipe/stcty/estimate.html

> Additional information on county level poverty estimates is available from the Kentucky State Data Center at http://cbpa.louisville.edu/ksdc/

SEED (Social and Economic Education for Development) is a program of the Kentucky Cooperative Extension Service at the University of Kentucky. Faculty draw on the resources of the Social and Natural Resources Information Laboratory and professional contacts at the University of Kentucky, other agencies, and community programs throughout the country. For more information contact your local Cooperative Extension office or Dr. Richard C. Maurer, SEED, 500 Garrigus Building, University of Kentucky, Lexington, KY 40546 or call (606) 257-7582.

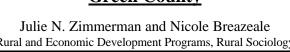


KENTUCKY: BY THE NUMBERS

~ Poverty 1998 Update ~

Green County

Julie N. Zimmerman and Nicole Breazeale Rural and Economic Development Programs, Rural Sociology





University of Kentucky, College of Agriculture

Each year, the Census Bureau releases poverty estimates for the nation as a whole and for each of the states. County level estimates, however, are produced less frequently. This data sheet compares the results from the 1990 Census with the most recent poverty estimates for counties in the United States. "Kentucky: By the Numbers" is available online at http://www.ca.uky.edu/snarl.

<u>Poverty</u>	County	State
Estimated Total Number of People in Poverty (1998)	2,145	603,038
Total Number of People in Poverty (1989)	2,188	681,827
Percent Change in Total Number of People in Poverty (1989-1998)	-2.0%	-11.6%
Estimated Total Poverty Rate (1998)	20.2	15.3
Total Poverty Rate (1989)	21.6	19.0
Child Poverty		
Estimated Number of Children in Poverty Ages 0-17 (1998)	680	210,639
Number of Children in Poverty Ages 0-17 (1989)	560	234,012
Percent Change in Number of Children in Poverty Ages 0-17 (1989-1998)	21.4%	-10.0%
Child Poverty Rate Ages 0-17 (1998)	29.1	21.2
Child Poverty Rate Ages 0-17 (1989)	23.8	24.8
Household Income		
Estimated Median Household Income (1998)	\$24,421	\$33,955
Median Household Income (1989)	\$18,432	\$22,534
Percent Change in Median Household Income (1989-1998)	32.5%	50.7%

These data are from the U.S. Census Bureau and were downloaded from their website at http://www.census.gov/hhes/www/saipe/stcty/estimate.html

> Additional information on county level poverty estimates is available from the Kentucky State Data Center at http://cbpa.louisville.edu/ksdc/

SEED (Social and Economic Education for Development) is a program of the Kentucky Cooperative Extension Service at the University of Kentucky. Faculty draw on the resources of the Social and Natural Resources Information Laboratory and professional contacts at the University of Kentucky, other agencies, and community programs throughout the country. For more information contact your local Cooperative Extension office or Dr. Richard C. Maurer, SEED, 500 Garrigus Building, University of Kentucky, Lexington, KY 40546 or call (606) 257-7582.

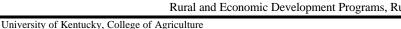


KENTUCKY: BY THE NUMBERS

~ Poverty 1998 Update ~

Greenup County

Julie N. Zimmerman and Nicole Breazeale Rural and Economic Development Programs, Rural Sociology





April, 2002

Each year, the Census Bureau releases poverty estimates for the nation as a whole and for each of the states. County level estimates, however, are produced less frequently. This data sheet compares the results from the 1990 Census with the most recent poverty estimates for counties in the United States. "Kentucky: By the Numbers" is available online at http://www.ca.uky.edu/snarl.

<u>Poverty</u>	County	State
Estimated Total Number of People in Poverty (1998)	5,844	603,038
Total Number of People in Poverty (1989)	6,385	681,827
Percent Change in Total Number of People in Poverty (1989-1998)	-8.5%	-11.6%
Estimated Total Poverty Rate (1998)	15.8	15.3
Total Poverty Rate (1989)	17.6	19.0
Child Poverty		
Estimated Number of Children in Poverty Ages 0-17 (1998)	1,999	210,639
Number of Children in Poverty Ages 0-17 (1989)	2,173	234,012
Percent Change in Number of Children in Poverty Ages 0-17 (1989-1998)	-8.0%	-10.0%
Child Poverty Rate Ages 0-17 (1998)	22.8	21.2
Child Poverty Rate Ages 0-17 (1989)	23.2	24.8
Household Income		
Estimated Median Household Income (1998)	\$31,948	\$33,955
Median Household Income (1989)	\$24,527	\$22,534
Percent Change in Median Household Income (1989-1998)	30.3%	50.7%

These data are from the U.S. Census Bureau and were downloaded from their website at http://www.census.gov/hhes/www/saipe/stcty/estimate.html

Additional information on county level poverty estimates is available from the Kentucky State Data Center at http://cbpa.louisville.edu/ksdc/

SEED (Social and Economic Education for Development) is a program of the Kentucky Cooperative Extension Service at the University of Kentucky. Faculty draw on the resources of the Social and Natural Resources Information Laboratory and professional contacts at the University of Kentucky, other agencies, and community programs throughout the country. For more information contact your local Cooperative Extension office or Dr. Richard C. Maurer, SEED, 500 Garrigus Building, University of Kentucky, Lexington, KY 40546 or call (606) 257-7582.

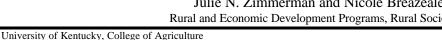


KENTUCKY: BY THE NUMBERS

~ Poverty 1998 Update ~

Hancock County

Julie N. Zimmerman and Nicole Breazeale Rural and Economic Development Programs, Rural Sociology





Each year, the Census Bureau releases poverty estimates for the nation as a whole and for each of the states. County level estimates, however, are produced less frequently. This data sheet compares the results from the 1990 Census with the most recent poverty estimates for counties in the United States. "Kentucky: By the Numbers" is available online at http://www.ca.uky.edu/snarl.

<u>Poverty</u>	County	State
Estimated Total Number of People in Poverty (1998)	1,033	603,038
Total Number of People in Poverty (1989)	1,305	681,827
Percent Change in Total Number of People in Poverty (1989-1998)	-20.8%	-11.6%
Estimated Total Poverty Rate (1998)	11.4	15.3
Total Poverty Rate (1989)	16.8	19.0
Child Poverty		
Estimated Number of Children in Poverty Ages 0-17 (1998)	371	210,639
Number of Children in Poverty Ages 0-17 (1989)	501	234,012
Percent Change in Number of Children in Poverty Ages 0-17 (1989-1998)	-25.9%	-10.0%
Child Poverty Rate Ages 0-17 (1998)	14.5	21.2
Child Poverty Rate Ages 0-17 (1989)	21.6	24.8
Household Income		
Estimated Median Household Income (1998)	\$41,058	\$33,955
Median Household Income (1989)	\$26,080	\$22,534
Percent Change in Median Household Income (1989-1998)	57.4%	50.7%

These data are from the U.S. Census Bureau and were downloaded from their website at http://www.census.gov/hhes/www/saipe/stcty/estimate.html

> Additional information on county level poverty estimates is available from the Kentucky State Data Center at http://cbpa.louisville.edu/ksdc/

SEED (Social and Economic Education for Development) is a program of the Kentucky Cooperative Extension Service at the University of Kentucky. Faculty draw on the resources of the Social and Natural Resources Information Laboratory and professional contacts at the University of Kentucky, other agencies, and community programs throughout the country. For more information contact your local Cooperative Extension office or Dr. Richard C. Maurer, SEED, 500 Garrigus Building, University of Kentucky, Lexington, KY 40546 or call (606) 257-7582.




University of Kentucky, College of Agriculture

KENTUCKY: BY THE NUMBERS

~ Poverty 1998 Update ~

Hardin County





Each year, the Census Bureau releases poverty estimates for the nation as a whole and for each of the states. County level estimates, however, are produced less frequently. This data sheet compares the results from the 1990 Census with the most recent poverty estimates for counties in the United States. "Kentucky: By the Numbers" is available online at http://www.ca.uky.edu/snarl.

Poverty	County	State
Estimated Total Number of People in Poverty (1998)	10,690	603,038
Total Number of People in Poverty (1989)	11,017	681,827
Percent Change in Total Number of People in Poverty (1989-1998)	-3.0%	-11.6%
Estimated Total Poverty Rate (1998)	12.4	15.3
Total Poverty Rate (1989)	13.5	19.0
Child Poverty		
Estimated Number of Children in Poverty Ages 0-17 (1998)	4,448	210,639
Number of Children in Poverty Ages 0-17 (1989)	4,487	234,012
Percent Change in Number of Children in Poverty Ages 0-17 (1989-1998)	-0.9%	-10.0%
Child Poverty Rate Ages 0-17 (1998)	17.9	21.2
Child Poverty Rate Ages 0-17 (1989)	18.1	24.8
Household Income		
Estimated Median Household Income (1998)	\$37,054	\$33,955
Median Household Income (1989)	\$24,431	\$22,534
Percent Change in Median Household Income (1989-1998)	51.7%	50.7%

These data are from the U.S. Census Bureau and were downloaded from their website at http://www.census.gov/hhes/www/saipe/stcty/estimate.html

Additional information on county level poverty estimates is available from the Kentucky State Data Center at http://cbpa.louisville.edu/ksdc/

SEED (Social and Economic Education for Development) is a program of the Kentucky Cooperative Extension Service at the University of Kentucky. Faculty draw on the resources of the Social and Natural Resources Information Laboratory and professional contacts at the University of Kentucky, other agencies, and community programs throughout the country. For more information contact your local Cooperative Extension office or Dr. Richard C. Maurer, SEED, 500 Garrigus Building, University of Kentucky, Lexington, KY 40546 or call (606) 257-7582.





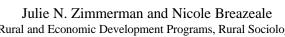
University of Kentucky, College of Agriculture

KENTUCKY: BY THE NUMBERS

~ Poverty 1998 Update ~

Harlan County

Rural and Economic Development Programs, Rural Sociology





Each year, the Census Bureau releases poverty estimates for the nation as a whole and for each of the states. County level estimates, however, are produced less frequently. This data sheet compares the results from the 1990 Census with the most recent poverty estimates for counties in the United States. "Kentucky: By the Numbers" is available online at http://www.ca.uky.edu/snarl.

<u>Poverty</u>	County	State
Estimated Total Number of People in Poverty (1998)	9,607	603,038
Total Number of People in Poverty (1989)	11,995	681,827
Percent Change in Total Number of People in Poverty (1989-1998)	-19.9%	-11.6%
Estimated Total Poverty Rate (1998)	27.7	15.3
Total Poverty Rate (1989)	33.1	19.0
Child Poverty		
Estimated Number of Children in Poverty Ages 0-17 (1998)	3,080	210,639
Number of Children in Poverty Ages 0-17 (1989)	4,239	234,012
Percent Change in Number of Children in Poverty Ages 0-17 (1989-1998)	-27.3%	-10.0%
Child Poverty Rate Ages 0-17 (1998)	32.2	21.2
Child Poverty Rate Ages 0-17 (1989)	40.5	24.8
Household Income		
Estimated Median Household Income (1998)	\$22,203	\$33,955
Median Household Income (1989)	\$14,774	\$22,534
Percent Change in Median Household Income (1989-1998)	50.3%	50.7%

These data are from the U.S. Census Bureau and were downloaded from their website at http://www.census.gov/hhes/www/saipe/stcty/estimate.html

> Additional information on county level poverty estimates is available from the Kentucky State Data Center at http://cbpa.louisville.edu/ksdc/

SEED (Social and Economic Education for Development) is a program of the Kentucky Cooperative Extension Service at the University of Kentucky. Faculty draw on the resources of the Social and Natural Resources Information Laboratory and professional contacts at the University of Kentucky, other agencies, and community programs throughout the country. For more information contact your local Cooperative Extension office or Dr. Richard C. Maurer, SEED, 500 Garrigus Building, University of Kentucky, Lexington, KY 40546 or call (606) 257-7582.

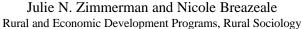


University of Kentucky, College of Agriculture

KENTUCKY: BY THE NUMBERS

~ Poverty 1998 Update ~

Harrison County







Each year, the Census Bureau releases poverty estimates for the nation as a whole and for each of the states. County level estimates, however, are produced less frequently. This data sheet compares the results from the 1990 Census with the most recent poverty estimates for counties in the United States. "Kentucky: By the Numbers" is available online at http://www.ca.uky.edu/snarl.

Poverty	County	State
Estimated Total Number of People in Poverty (1998)	2,387	603,038
Total Number of People in Poverty (1989)	2,693	681,827
Percent Change in Total Number of People in Poverty (1989-1998)	-11.4%	-11.6%
Estimated Total Poverty Rate (1998)	13.4	15.3
Total Poverty Rate (1989)	16.9	19.0
Child Poverty		
Estimated Number of Children in Poverty Ages 0-17 (1998)	836	210,639
Number of Children in Poverty Ages 0-17 (1989)	812	234,012
Percent Change in Number of Children in Poverty Ages 0-17 (1989-1998)	3.0%	-10.0%
Child Poverty Rate Ages 0-17 (1998)	17.9	21.2
Child Poverty Rate Ages 0-17 (1989)	18.9	24.8
Household Income		
Estimated Median Household Income (1998)	\$33,827	\$33,955
Median Household Income (1989)	\$21,787	\$22,534
Percent Change in Median Household Income (1989-1998)	55.3%	50.7%

These data are from the U.S. Census Bureau and were downloaded from their website at http://www.census.gov/hhes/www/saipe/stcty/estimate.html

> Additional information on county level poverty estimates is available from the Kentucky State Data Center at http://cbpa.louisville.edu/ksdc/

SEED (Social and Economic Education for Development) is a program of the Kentucky Cooperative Extension Service at the University of Kentucky. Faculty draw on the resources of the Social and Natural Resources Information Laboratory and professional contacts at the University of Kentucky, other agencies, and community programs throughout the country. For more information contact your local Cooperative Extension office or Dr. Richard C. Maurer, SEED, 500 Garrigus Building, University of Kentucky, Lexington, KY 40546 or call (606) 257-7582.



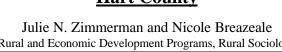
University of Kentucky, College of Agriculture

KENTUCKY: BY THE NUMBERS

~ Poverty 1998 Update ~

Hart County

Julie N. Zimmerman and Nicole Breazeale Rural and Economic Development Programs, Rural Sociology





Each year, the Census Bureau releases poverty estimates for the nation as a whole and for each of the states. County level estimates, however, are produced less frequently. This data sheet compares the results from the 1990 Census with the most recent poverty estimates for counties in the United States. "Kentucky: By the Numbers" is available online at http://www.ca.uky.edu/snarl.

Poverty	County	State
Estimated Total Number of People in Poverty (1998)	3,826	603,038
Total Number of People in Poverty (1989)	4,024	681,827
Percent Change in Total Number of People in Poverty (1989-1998)	-4.9%	-11.6%
Estimated Total Poverty Rate (1998)	22.2	15.3
Total Poverty Rate (1989)	27.1	19.0
Child Poverty		
Estimated Number of Children in Poverty Ages 0-17 (1998)	1,231	210,639
Number of Children in Poverty Ages 0-17 (1989)	1,275	234,012
Percent Change in Number of Children in Poverty Ages 0-17 (1989-1998)	-3.5%	-10.0%
Child Poverty Rate Ages 0-17 (1998)	28.6	21.2
Child Poverty Rate Ages 0-17 (1989)	32.9	24.8
Household Income		
Estimated Median Household Income (1998)	\$24,591	\$33,955
Median Household Income (1989)	\$15,671	\$22,534
Percent Change in Median Household Income (1989-1998)	56.9%	50.7%

These data are from the U.S. Census Bureau and were downloaded from their website at http://www.census.gov/hhes/www/saipe/stcty/estimate.html

> Additional information on county level poverty estimates is available from the Kentucky State Data Center at http://cbpa.louisville.edu/ksdc/

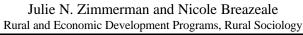
SEED (Social and Economic Education for Development) is a program of the Kentucky Cooperative Extension Service at the University of Kentucky. Faculty draw on the resources of the Social and Natural Resources Information Laboratory and professional contacts at the University of Kentucky, other agencies, and community programs throughout the country. For more information contact your local Cooperative Extension office or Dr. Richard C. Maurer, SEED, 500 Garrigus Building, University of Kentucky, Lexington, KY 40546 or call (606) 257-7582.



KENTUCKY: BY THE NUMBERS

~ Poverty 1998 Update ~

Henderson County





University of Kentucky, College of Agriculture

April. 2002

Each year, the Census Bureau releases poverty estimates for the nation as a whole and for each of the states. County level estimates, however, are produced less frequently. This data sheet compares the results from the 1990 Census with the most recent poverty estimates for counties in the United States. "Kentucky: By the Numbers" is available online at http://www.ca.uky.edu/snarl.

<u>Poverty</u>	County	State
Estimated Total Number of People in Poverty (1998)	5,921	603,038
Total Number of People in Poverty (1989)	6,206	681,827
Percent Change in Total Number of People in Poverty (1989-1998)	-4.6%	-11.6%
Estimated Total Poverty Rate (1998)	13.2	15.3
Total Poverty Rate (1989)	14.6	19.0
Child Poverty		
Estimated Number of Children in Poverty Ages 0-17 (1998)	2,145	210,639
Number of Children in Poverty Ages 0-17 (1989)	2,085	234,012
Percent Change in Number of Children in Poverty Ages 0-17 (1989-1998)	2.9%	-10.0%
Child Poverty Rate Ages 0-17 (1998)	19	21.2
Child Poverty Rate Ages 0-17 (1989)	18.5	24.8
Household Income		
Estimated Median Household Income (1998)	\$36,197	\$33,955
Median Household Income (1989)	\$25,556	\$22,534
Percent Change in Median Household Income (1989-1998)	41.6%	50.7%

These data are from the U.S. Census Bureau and were downloaded from their website at http://www.census.gov/hhes/www/saipe/stcty/estimate.html

Additional information on county level poverty estimates is available from the Kentucky State Data Center at http://cbpa.louisville.edu/ksdc/

SEED (Social and Economic Education for Development) is a program of the Kentucky Cooperative Extension Service at the University of Kentucky. Faculty draw on the resources of the Social and Natural Resources Information Laboratory and professional contacts at the University of Kentucky, other agencies, and community programs throughout the country. For more information contact your local Cooperative Extension office or Dr. Richard C. Maurer, SEED, 500 Garrigus Building, University of Kentucky, Lexington, KY 40546 or call (606) 257-7582.

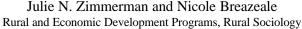


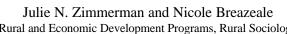
University of Kentucky, College of Agriculture

KENTUCKY: BY THE NUMBERS

~ Poverty 1998 Update ~

Henry County







Each year, the Census Bureau releases poverty estimates for the nation as a whole and for each of the states. County level estimates, however, are produced less frequently. This data sheet compares the results from the 1990 Census with the most recent poverty estimates for counties in the United States. "Kentucky: By the Numbers" is available online at http://www.ca.uky.edu/snarl.

<u>Poverty</u>	County	State
Estimated Total Number of People in Poverty (1998)	2,172	603,038
Total Number of People in Poverty (1989)	2,513	681,827
Percent Change in Total Number of People in Poverty (1989-1998)	-13.6%	-11.6%
Estimated Total Poverty Rate (1998)	14.2	15.3
Total Poverty Rate (1989)	19.7	19.0
Child Poverty		
Estimated Number of Children in Poverty Ages 0-17 (1998)	760	210,639
Number of Children in Poverty Ages 0-17 (1989)	782	234,012
Percent Change in Number of Children in Poverty Ages 0-17 (1989-1998)	-2.8%	-10.0%
Child Poverty Rate Ages 0-17 (1998)	20.3	21.2
Child Poverty Rate Ages 0-17 (1989)	24.0	24.8
Household Income		
Estimated Median Household Income (1998)	\$33,761	\$33,955
Median Household Income (1989)	\$22,528	\$22,534
Percent Change in Median Household Income (1989-1998)	49.9%	50.7%

These data are from the U.S. Census Bureau and were downloaded from their website at http://www.census.gov/hhes/www/saipe/stcty/estimate.html

> Additional information on county level poverty estimates is available from the Kentucky State Data Center at http://cbpa.louisville.edu/ksdc/

SEED (Social and Economic Education for Development) is a program of the Kentucky Cooperative Extension Service at the University of Kentucky. Faculty draw on the resources of the Social and Natural Resources Information Laboratory and professional contacts at the University of Kentucky, other agencies, and community programs throughout the country. For more information contact your local Cooperative Extension office or Dr. Richard C. Maurer, SEED, 500 Garrigus Building, University of Kentucky, Lexington, KY 40546 or call (606) 257-7582.



KENTUCKY: BY THE NUMBERS

~ Poverty 1998 Update ~

Hickman County

Julie N. Zimmerman and Nicole Breazeale Rural and Economic Development Programs, Rural Sociology



University of Kentucky, College of Agriculture

April. 2002

Each year, the Census Bureau releases poverty estimates for the nation as a whole and for each of the states. County level estimates, however, are produced less frequently. This data sheet compares the results from the 1990 Census with the most recent poverty estimates for counties in the United States. "Kentucky: By the Numbers" is available online at http://www.ca.uky.edu/snarl.

<u>Poverty</u>	County	State
Estimated Total Number of People in Poverty (1998)	823	603,038
Total Number of People in Poverty (1989)	1,087	681,827
Percent Change in Total Number of People in Poverty (1989-1998)	-24.3%	-11.6%
Estimated Total Poverty Rate (1998)	16.2	15.3
Total Poverty Rate (1989)	20.1	19.0
Child Poverty		
Estimated Number of Children in Poverty Ages 0-17 (1998)	266	210,639
Number of Children in Poverty Ages 0-17 (1989)	336	234,012
Percent Change in Number of Children in Poverty Ages 0-17 (1989-1998)	-20.8%	-10.0%
Child Poverty Rate Ages 0-17 (1998)	22.4	21.2
Child Poverty Rate Ages 0-17 (1989)	25.9	24.8
Household Income		
Estimated Median Household Income (1998)	\$30,297	\$33,955
Median Household Income (1989)	\$20,347	\$22,534
Percent Change in Median Household Income (1989-1998)	48.9%	50.7%

These data are from the U.S. Census Bureau and were downloaded from their website at http://www.census.gov/hhes/www/saipe/stcty/estimate.html

Additional information on county level poverty estimates is available from the Kentucky State Data Center at http://cbpa.louisville.edu/ksdc/

SEED (Social and Economic Education for Development) is a program of the Kentucky Cooperative Extension Service at the University of Kentucky. Faculty draw on the resources of the Social and Natural Resources Information Laboratory and professional contacts at the University of Kentucky, other agencies, and community programs throughout the country. For more information contact your local Cooperative Extension office or Dr. Richard C. Maurer, SEED, 500 Garrigus Building, University of Kentucky, Lexington, KY 40546 or call (606) 257-7582.

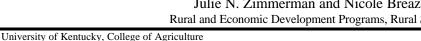


KENTUCKY: BY THE NUMBERS

~ Poverty 1998 Update ~

Hopkins County

Julie N. Zimmerman and Nicole Breazeale Rural and Economic Development Programs, Rural Sociology





Each year, the Census Bureau releases poverty estimates for the nation as a whole and for each of the states. County level estimates, however, are produced less frequently. This data sheet compares the results from the 1990 Census with the most recent poverty estimates for counties in the United States. "Kentucky: By the Numbers" is available online at http://www.ca.uky.edu/snarl.

<u>Poverty</u>	County	State
Estimated Total Number of People in Poverty (1998)	7,499	603,038
Total Number of People in Poverty (1989)	7,789	681,827
Percent Change in Total Number of People in Poverty (1989-1998)	-3.7%	-11.6%
Estimated Total Poverty Rate (1998)	16.2	15.3
Total Poverty Rate (1989)	17.2	19.0
Child Poverty		
Estimated Number of Children in Poverty Ages 0-17 (1998)	2,667	210,639
Number of Children in Poverty Ages 0-17 (1989)	2,608	234,012
Percent Change in Number of Children in Poverty Ages 0-17 (1989-1998)	2.3%	-10.0%
Child Poverty Rate Ages 0-17 (1998)	23	21.2
Child Poverty Rate Ages 0-17 (1989)	22.0	24.8
Household Income		
Estimated Median Household Income (1998)	\$31,305	\$33,955
Median Household Income (1989)	\$22,155	\$22,534
Percent Change in Median Household Income (1989-1998)	41.3%	50.7%

These data are from the U.S. Census Bureau and were downloaded from their website at http://www.census.gov/hhes/www/saipe/stcty/estimate.html

> Additional information on county level poverty estimates is available from the Kentucky State Data Center at http://cbpa.louisville.edu/ksdc/

SEED (Social and Economic Education for Development) is a program of the Kentucky Cooperative Extension Service at the University of Kentucky. Faculty draw on the resources of the Social and Natural Resources Information Laboratory and professional contacts at the University of Kentucky, other agencies, and community programs throughout the country. For more information contact your local Cooperative Extension office or Dr. Richard C. Maurer, SEED, 500 Garrigus Building, University of Kentucky, Lexington, KY 40546 or call (606) 257-7582.



KENTUCKY: BY THE NUMBERS

~ Poverty 1998 Update ~

Jackson County

Julie N. Zimmerman and Nicole Breazeale Rural and Economic Development Programs, Rural Sociology



University of Kentucky, College of Agriculture

April. 2002

Each year, the Census Bureau releases poverty estimates for the nation as a whole and for each of the states. County level estimates, however, are produced less frequently. This data sheet compares the results from the 1990 Census with the most recent poverty estimates for counties in the United States. "Kentucky: By the Numbers" is available online at http://www.ca.uky.edu/snarl.

<u>Poverty</u>	County	State
Estimated Total Number of People in Poverty (1998)	3,712	603,038
Total Number of People in Poverty (1989)	4,544	681,827
Percent Change in Total Number of People in Poverty (1989-1998)	-18.3%	-11.6%
Estimated Total Poverty Rate (1998)	28.1	15.3
Total Poverty Rate (1989)	38.2	19.0
Child Poverty		
Estimated Number of Children in Poverty Ages 0-17 (1998)	1,218	210,639
Number of Children in Poverty Ages 0-17 (1989)	1,559	234,012
Percent Change in Number of Children in Poverty Ages 0-17 (1989-1998)	-21.9%	-10.0%
Child Poverty Rate Ages 0-17 (1998)	32.9	21.2
Child Poverty Rate Ages 0-17 (1989)	45.6	24.8
Household Income		
Estimated Median Household Income (1998)	\$21,174	\$33,955
Median Household Income (1989)	\$11,885	\$22,534
Percent Change in Median Household Income (1989-1998)	78.2%	50.7%

These data are from the U.S. Census Bureau and were downloaded from their website at http://www.census.gov/hhes/www/saipe/stcty/estimate.html

Additional information on county level poverty estimates is available from the Kentucky State Data Center at http://cbpa.louisville.edu/ksdc/

SEED (Social and Economic Education for Development) is a program of the Kentucky Cooperative Extension Service at the University of Kentucky. Faculty draw on the resources of the Social and Natural Resources Information Laboratory and professional contacts at the University of Kentucky, other agencies, and community programs throughout the country. For more information contact your local Cooperative Extension office or Dr. Richard C. Maurer, SEED, 500 Garrigus Building, University of Kentucky, Lexington, KY 40546 or call (606) 257-7582.



University of Kentucky, College of Agriculture

KENTUCKY: BY THE NUMBERS

~ Poverty 1998 Update ~

Jefferson County

Julie N. Zimmerman and Nicole Breazeale Rural and Economic Development Programs, Rural Sociology



April, 2002

Each year, the Census Bureau releases poverty estimates for the nation as a whole and for each of the
states. County level estimates, however, are produced less frequently. This data sheet compares the
results from the 1990 Census with the most recent poverty estimates for counties in the United States.
"Kentucky: By the Numbers" is available online at http://www.ca.uky.edu/snarl.

<u>Poverty</u>	County	State
Estimated Total Number of People in Poverty (1998)	80,789	603,038
Total Number of People in Poverty (1989)	89,755	681,827
Percent Change in Total Number of People in Poverty (1989-1998)	-10.0%	-11.6%
Estimated Total Poverty Rate (1998)	12	15.3
Total Poverty Rate (1989)	13.7	19.0
Child Poverty		
Estimated Number of Children in Poverty Ages 0-17 (1998)	30,667	210,639
Number of Children in Poverty Ages 0-17 (1989)	33,147	234,012
Percent Change in Number of Children in Poverty Ages 0-17 (1989-1998)	-7.5%	-10.0%
Child Poverty Rate Ages 0-17 (1998)	19.6	21.2
Child Poverty Rate Ages 0-17 (1989)	20.7	24.8
Household Income		
Estimated Median Household Income (1998)	\$39,756	\$33,955
Median Household Income (1989)	\$27,092	\$22,534
Percent Change in Median Household Income (1989-1998)	46.7%	50.7%

These data are from the U.S. Census Bureau and were downloaded from their website at http://www.census.gov/hhes/www/saipe/stcty/estimate.html

> Additional information on county level poverty estimates is available from the Kentucky State Data Center at http://cbpa.louisville.edu/ksdc/

SEED (Social and Economic Education for Development) is a program of the Kentucky Cooperative Extension Service at the University of Kentucky. Faculty draw on the resources of the Social and Natural Resources Information Laboratory and professional contacts at the University of Kentucky, other agencies, and community programs throughout the country. For more information contact your local Cooperative Extension office or Dr. Richard C. Maurer, SEED, 500 Garrigus Building, University of Kentucky, Lexington, KY 40546 or call (606) 257-7582.

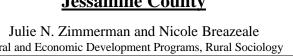


KENTUCKY: BY THE NUMBERS

~ Poverty 1998 Update ~

Jessamine County

Julie N. Zimmerman and Nicole Breazeale Rural and Economic Development Programs, Rural Sociology





University of Kentucky, College of Agriculture

Each year, the Census Bureau releases poverty estimates for the nation as a whole and for each of the states. County level estimates, however, are produced less frequently. This data sheet compares the results from the 1990 Census with the most recent poverty estimates for counties in the United States. "Kentucky: By the Numbers" is available online at http://www.ca.uky.edu/snarl.

<u>Poverty</u>	County	State
Estimated Total Number of People in Poverty (1998)	4,395	603,038
Total Number of People in Poverty (1989)	3,848	681,827
Percent Change in Total Number of People in Poverty (1989-1998)	14.2%	-11.6%
Estimated Total Poverty Rate (1998)	12	15.3
Total Poverty Rate (1989)	13.2	19.0
Child Poverty		
Estimated Number of Children in Poverty Ages 0-17 (1998)	1,628	210,639
Number of Children in Poverty Ages 0-17 (1989)	1,337	234,012
Percent Change in Number of Children in Poverty Ages 0-17 (1989-1998)	21.8%	-10.0%
Child Poverty Rate Ages 0-17 (1998)	16.5	21.2
Child Poverty Rate Ages 0-17 (1989)	16.2	24.8
Household Income		
Estimated Median Household Income (1998)	\$38,565	\$33,955
Median Household Income (1989)	\$27,059	\$22,534
Percent Change in Median Household Income (1989-1998)	42.5%	50.7%

These data are from the U.S. Census Bureau and were downloaded from their website at http://www.census.gov/hhes/www/saipe/stcty/estimate.html

> Additional information on county level poverty estimates is available from the Kentucky State Data Center at http://cbpa.louisville.edu/ksdc/


SEED (Social and Economic Education for Development) is a program of the Kentucky Cooperative Extension Service at the University of Kentucky. Faculty draw on the resources of the Social and Natural Resources Information Laboratory and professional contacts at the University of Kentucky, other agencies, and community programs throughout the country. For more information contact your local Cooperative Extension office or Dr. Richard C. Maurer, SEED, 500 Garrigus Building, University of Kentucky, Lexington, KY 40546 or call (606) 257-7582.



KENTUCKY: BY THE NUMBERS

~ Poverty 1998 Update ~

Johnson County







Each year, the Census Bureau releases poverty estimates for the nation as a whole and for each of the states. County level estimates, however, are produced less frequently. This data sheet compares the results from the 1990 Census with the most recent poverty estimates for counties in the United States. "Kentucky: By the Numbers" is available online at http://www.ca.uky.edu/snarl.

<u>Poverty</u>	County	State
Estimated Total Number of People in Poverty (1998)	5,882	603,038
Total Number of People in Poverty (1989)	6,573	681,827
Percent Change in Total Number of People in Poverty (1989-1998)	-10.5%	-11.6%
Estimated Total Poverty Rate (1998)	24.3	15.3
Total Poverty Rate (1989)	28.7	19.0
Child Poverty		
Estimated Number of Children in Poverty Ages 0-17 (1998)	1,894	210,639
Number of Children in Poverty Ages 0-17 (1989)	2,167	234,012
Percent Change in Number of Children in Poverty Ages 0-17 (1989-1998)	-12.6%	-10.0%
Child Poverty Rate Ages 0-17 (1998)	30	21.2
Child Poverty Rate Ages 0-17 (1989)	34.3	24.8
Household Income		
Estimated Median Household Income (1998)	\$25,168	\$33,955
Median Household Income (1989)	\$15,782	\$22,534
Percent Change in Median Household Income (1989-1998)	59.5%	50.7%

These data are from the U.S. Census Bureau and were downloaded from their website at http://www.census.gov/hhes/www/saipe/stcty/estimate.html

Additional information on county level poverty estimates is available from the Kentucky State Data Center at http://cbpa.louisville.edu/ksdc/

SEED (Social and Economic Education for Development) is a program of the Kentucky Cooperative Extension Service at the University of Kentucky. Faculty draw on the resources of the Social and Natural Resources Information Laboratory and professional contacts at the University of Kentucky, other agencies, and community programs throughout the country. For more information contact your local Cooperative Extension office or Dr. Richard C. Maurer, SEED, 500 Garrigus Building, University of Kentucky, Lexington, KY 40546 or call (606) 257-7582.

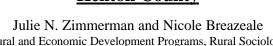


KENTUCKY: BY THE NUMBERS

~ Poverty 1998 Update ~

Kenton County

Julie N. Zimmerman and Nicole Breazeale Rural and Economic Development Programs, Rural Sociology





University of Kentucky, College of Agriculture

Each year, the Census Bureau releases poverty estimates for the nation as a whole and for each of the states. County level estimates, however, are produced less frequently. This data sheet compares the results from the 1990 Census with the most recent poverty estimates for counties in the United States. "Kentucky: By the Numbers" is available online at http://www.ca.uky.edu/snarl.

<u>Poverty</u>	County	State
Estimated Total Number of People in Poverty (1998)	14,250	603,038
Total Number of People in Poverty (1989)	13,792	681,827
Percent Change in Total Number of People in Poverty (1989-1998)	3.3%	-11.6%
Estimated Total Poverty Rate (1998)	9.6	15.3
Total Poverty Rate (1989)	9.9	19.0
Child Poverty		
Estimated Number of Children in Poverty Ages 0-17 (1998)	5,673	210,639
Number of Children in Poverty Ages 0-17 (1989)	5,403	234,012
Percent Change in Number of Children in Poverty Ages 0-17 (1989-1998)	5.0%	-10.0%
Child Poverty Rate Ages 0-17 (1998)	14.3	21.2
Child Poverty Rate Ages 0-17 (1989)	14.0	24.8
Household Income		
Estimated Median Household Income (1998)	\$42,676	\$33,955
Median Household Income (1989)	\$30,516	\$22,534
Percent Change in Median Household Income (1989-1998)	39.8%	50.7%

These data are from the U.S. Census Bureau and were downloaded from their website at http://www.census.gov/hhes/www/saipe/stcty/estimate.html

> Additional information on county level poverty estimates is available from the Kentucky State Data Center at http://cbpa.louisville.edu/ksdc/

SEED (Social and Economic Education for Development) is a program of the Kentucky Cooperative Extension Service at the University of Kentucky. Faculty draw on the resources of the Social and Natural Resources Information Laboratory and professional contacts at the University of Kentucky, other agencies, and community programs throughout the country. For more information contact your local Cooperative Extension office or Dr. Richard C. Maurer, SEED, 500 Garrigus Building, University of Kentucky, Lexington, KY 40546 or call (606) 257-7582.