

January, 2001

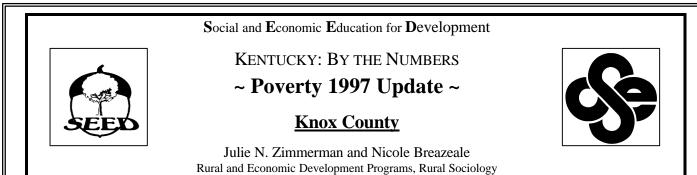
Each year, the Census Bureau releases poverty estimates for the nation as a whole and for each of the states. County level estimates, however, are produced less frequently. This data sheet compares the results from the 1990 Census with the most recent poverty estimates for counties in the United States. "Kentucky: By the Numbers" is available online at http://www.ca.uky.edu/snarl.

Poverty	<u>County</u>	<u>State</u>
Total Number of People in Poverty (1997)	5,227	624,219
Total Number of People in Poverty (1989)	7,035	681,827
Percent Change in Total Number of People in Poverty (1989-1997)	-25.7%	-8.4%
Total Poverty Rate (1997)	29.4	16.0
Total Poverty Rate (1989)	40.4	19.0
<u>Child Poverty</u>		
Number of Children in Poverty Ages 0-17 (1997)	1,852	229,043
Number of Children in Poverty Ages 0-17 (1989)	2,583	234,012
Percent Change in Number of Children in Poverty Ages 0-17 (1989-1997)	-28.3%	-2.1%
Child Poverty Rate Ages 0-17 (1997)	35.9	23.1
Child Poverty Rate Ages 0-17 (1989)	49.0	24.8
Income		
Median Household Income (1997)	\$22,470	\$31,730
Median Household Income (1989)	\$13,329	\$22,534
Percent Change in Median Household Income (1989-1997)	68.6%	40.8%

These data are from the U.S. Census Bureau and were downloaded from their website at http://www.census.gov/hhes/www/saipe/stcty/estimate.html

> Additional information on county level poverty estimates is available from the Kentucky State Data Center at http://cbpa.louisville.edu/ksdc/

SEED (Social and Economic Education for Development) is a program of the Kentucky Cooperative Extension Service at the University of Kentucky. Faculty draw on the resources of the Social and Natural Resources Information Laboratory and professional contacts at the University of Kentucky, other agencies, and community programs throughout the country. For more information contact your local Cooperative Extension office or Dr. Richard C. Maurer, SEED, 500 Garrigus Building, University of Kentucky, Lexington, KY 40546 or call (606) 257-7582.



January, 2001

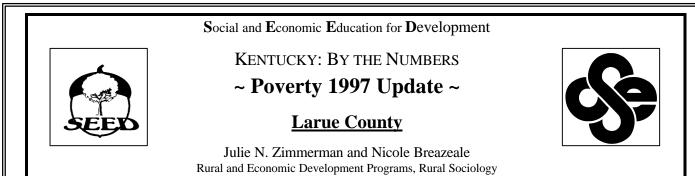
Each year, the Census Bureau releases poverty estimates for the nation as a whole and for each of the states. County level estimates, however, are produced less frequently. This data sheet compares the results from the 1990 Census with the most recent poverty estimates for counties in the United States. "Kentucky: By the Numbers" is available online at http://www.ca.uky.edu/snarl.

Poverty	<u>County</u>	<u>State</u>
Total Number of People in Poverty (1997)	9,949	624,219
Total Number of People in Poverty (1989)	11,289	681,827
Percent Change in Total Number of People in Poverty (1989-1997)	-11.9%	-8.4%
Total Poverty Rate (1997)	31.3	16.0
Total Poverty Rate (1989)	38.9	19.0
<u>Child Poverty</u>		
Number of Children in Poverty Ages 0-17 (1997)	3,837	229,043
Number of Children in Poverty Ages 0-17 (1989)	4,212	234,012
Percent Change in Number of Children in Poverty Ages 0-17 (1989-1997)	-8.9%	-2.1%
Child Poverty Rate Ages 0-17 (1997)	43.1	23.1
Child Poverty Rate Ages 0-17 (1989)	50.5	24.8
Income		
Median Household Income (1997)	\$19,780	\$31,730
Median Household Income (1989)	\$12,697	\$22,534
Percent Change in Median Household Income (1989-1997)	55.8%	40.8%

These data are from the U.S. Census Bureau and were downloaded from their website at http://www.census.gov/hhes/www/saipe/stcty/estimate.html

> Additional information on county level poverty estimates is available from the Kentucky State Data Center at http://cbpa.louisville.edu/ksdc/

SEED (Social and Economic Education for Development) is a program of the Kentucky Cooperative Extension Service at the University of Kentucky. Faculty draw on the resources of the Social and Natural Resources Information Laboratory and professional contacts at the University of Kentucky, other agencies, and community programs throughout the country. For more information contact your local Cooperative Extension office or Dr. Richard C. Maurer, SEED, 500 Garrigus Building, University of Kentucky, Lexington, KY 40546 or call (606) 257-7582.



January, 2001

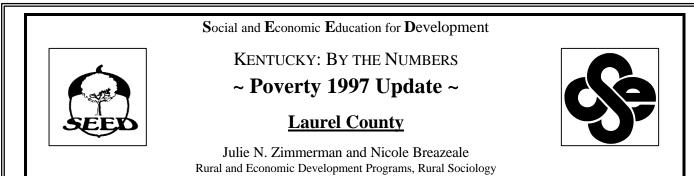
Each year, the Census Bureau releases poverty estimates for the nation as a whole and for each of the states. County level estimates, however, are produced less frequently. This data sheet compares the results from the 1990 Census with the most recent poverty estimates for counties in the United States. "Kentucky: By the Numbers" is available online at http://www.ca.uky.edu/snarl.

Poverty	<u>County</u>	<u>State</u>
Total Number of People in Poverty (1997)	2,080	624,219
Total Number of People in Poverty (1989)	2,297	681,827
Percent Change in Total Number of People in Poverty (1989-1997)	-9.4%	-8.4%
Total Poverty Rate (1997)	15.8	16.0
Total Poverty Rate (1989)	19.9	19.0
<u>Child Poverty</u>		
Number of Children in Poverty Ages 0-17 (1997)	716	229,043
Number of Children in Poverty Ages 0-17 (1989)	675	234,012
Percent Change in Number of Children in Poverty Ages 0-17 (1989-1997)	6.1%	-2.1%
Child Poverty Rate Ages 0-17 (1997)	22.3	23.1
Child Poverty Rate Ages 0-17 (1989)	23.6	24.8
Income		
Median Household Income (1997)	\$30,479	\$31,730
Median Household Income (1989)	\$22,405	\$22,534
Percent Change in Median Household Income (1989-1997)	36.0%	40.8%

These data are from the U.S. Census Bureau and were downloaded from their website at http://www.census.gov/hhes/www/saipe/stcty/estimate.html

> Additional information on county level poverty estimates is available from the Kentucky State Data Center at http://cbpa.louisville.edu/ksdc/

SEED (Social and Economic Education for Development) is a program of the Kentucky Cooperative Extension Service at the University of Kentucky. Faculty draw on the resources of the Social and Natural Resources Information Laboratory and professional contacts at the University of Kentucky, other agencies, and community programs throughout the country. For more information contact your local Cooperative Extension office or Dr. Richard C. Maurer, SEED, 500 Garrigus Building, University of Kentucky, Lexington, KY 40546 or call (606) 257-7582.



January, 2001

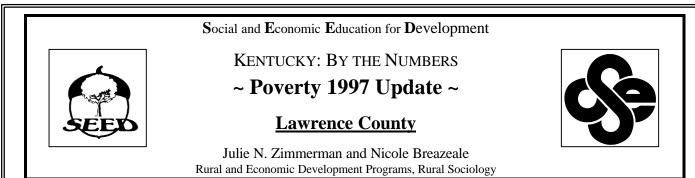
Each year, the Census Bureau releases poverty estimates for the nation as a whole and for each of the states. County level estimates, however, are produced less frequently. This data sheet compares the results from the 1990 Census with the most recent poverty estimates for counties in the United States. "Kentucky: By the Numbers" is available online at http://www.ca.uky.edu/snarl.

Poverty	<u>County</u>	<u>State</u>
Total Number of People in Poverty (1997)	10,629	624,219
Total Number of People in Poverty (1989)	10,630	681,827
Percent Change in Total Number of People in Poverty (1989-1997)	0.0%	-8.4%
Total Poverty Rate (1997)	20.7	16.0
Total Poverty Rate (1989)	24.8	19.0
Child Poverty		
Number of Children in Poverty Ages 0-17 (1997)	4,156	229,043
Number of Children in Poverty Ages 0-17 (1989)	3,530	234,012
Percent Change in Number of Children in Poverty Ages 0-17 (1989-1997)	17.7%	-2.1%
Child Poverty Rate Ages 0-17 (1997)	30.2	23.1
Child Poverty Rate Ages 0-17 (1989)	29.7	24.8
Income		
Median Household Income (1997)	\$27,146	\$31,730
Median Household Income (1989)	\$18,584	\$22,534
Percent Change in Median Household Income (1989-1997)	46.1%	40.8%

These data are from the U.S. Census Bureau and were downloaded from their website at http://www.census.gov/hhes/www/saipe/stcty/estimate.html

> Additional information on county level poverty estimates is available from the Kentucky State Data Center at http://cbpa.louisville.edu/ksdc/

SEED (Social and Economic Education for Development) is a program of the Kentucky Cooperative Extension Service at the University of Kentucky. Faculty draw on the resources of the Social and Natural Resources Information Laboratory and professional contacts at the University of Kentucky, other agencies, and community programs throughout the country. For more information contact your local Cooperative Extension office or Dr. Richard C. Maurer, SEED, 500 Garrigus Building, University of Kentucky, Lexington, KY 40546 or call (606) 257-7582.



January, 2001

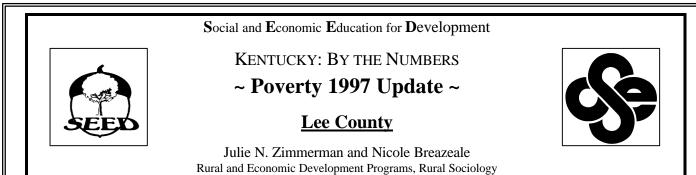
Each year, the Census Bureau releases poverty estimates for the nation as a whole and for each of the states. County level estimates, however, are produced less frequently. This data sheet compares the results from the 1990 Census with the most recent poverty estimates for counties in the United States. "Kentucky: By the Numbers" is available online at http://www.ca.uky.edu/snarl.

Poverty	<u>County</u>	<u>State</u>
Total Number of People in Poverty (1997)	4,318	624,219
Total Number of People in Poverty (1989)	4,980	681,827
Percent Change in Total Number of People in Poverty (1989-1997)	-13.3%	-8.4%
Total Poverty Rate (1997)	27.5	16.0
Total Poverty Rate (1989)	36.0	19.0
<u>Child Poverty</u>		
Number of Children in Poverty Ages 0-17 (1997)	1,565	229,043
Number of Children in Poverty Ages 0-17 (1989)	1,787	234,012
Percent Change in Number of Children in Poverty Ages 0-17 (1989-1997)	-12.4%	-2.1%
Child Poverty Rate Ages 0-17 (1997)	36.5	23.1
Child Poverty Rate Ages 0-17 (1989)	45.4	24.8
Income		
Median Household Income (1997)	\$22,608	\$31,730
Median Household Income (1989)	\$15,273	\$22,534
Percent Change in Median Household Income (1989-1997)	48.0%	40.8%

These data are from the U.S. Census Bureau and were downloaded from their website at http://www.census.gov/hhes/www/saipe/stcty/estimate.html

> Additional information on county level poverty estimates is available from the Kentucky State Data Center at http://cbpa.louisville.edu/ksdc/

SEED (Social and Economic Education for Development) is a program of the Kentucky Cooperative Extension Service at the University of Kentucky. Faculty draw on the resources of the Social and Natural Resources Information Laboratory and professional contacts at the University of Kentucky, other agencies, and community programs throughout the country. For more information contact your local Cooperative Extension office or Dr. Richard C. Maurer, SEED, 500 Garrigus Building, University of Kentucky, Lexington, KY 40546 or call (606) 257-7582.



January, 2001

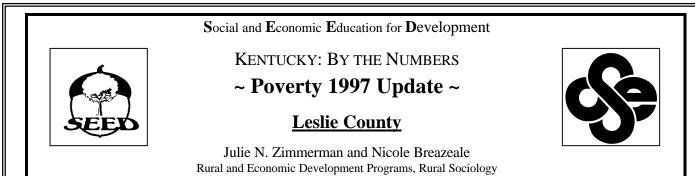
Each year, the Census Bureau releases poverty estimates for the nation as a whole and for each of the states. County level estimates, however, are produced less frequently. This data sheet compares the results from the 1990 Census with the most recent poverty estimates for counties in the United States. "Kentucky: By the Numbers" is available online at http://www.ca.uky.edu/snarl.

Poverty	<u>County</u>	<u>State</u>
Total Number of People in Poverty (1997)	2,609	624,219
Total Number of People in Poverty (1989)	2,704	681,827
Percent Change in Total Number of People in Poverty (1989-1997)	-3.5%	-8.4%
Total Poverty Rate (1997)	34.6	16.0
Total Poverty Rate (1989)	37.4	19.0
<u>Child Poverty</u>		
Number of Children in Poverty Ages 0-17 (1997)	935	229,043
Number of Children in Poverty Ages 0-17 (1989)	942	234,012
Percent Change in Number of Children in Poverty Ages 0-17 (1989-1997)	-0.7%	-2.1%
Child Poverty Rate Ages 0-17 (1997)	47.0	23.1
Child Poverty Rate Ages 0-17 (1989)	47.6	24.8
Income		
Median Household Income (1997)	\$18,326	\$31,730
Median Household Income (1989)	\$12,461	\$22,534
Percent Change in Median Household Income (1989-1997)	47.1%	40.8%

These data are from the U.S. Census Bureau and were downloaded from their website at http://www.census.gov/hhes/www/saipe/stcty/estimate.html

> Additional information on county level poverty estimates is available from the Kentucky State Data Center at http://cbpa.louisville.edu/ksdc/

SEED (Social and Economic Education for Development) is a program of the Kentucky Cooperative Extension Service at the University of Kentucky. Faculty draw on the resources of the Social and Natural Resources Information Laboratory and professional contacts at the University of Kentucky, other agencies, and community programs throughout the country. For more information contact your local Cooperative Extension office or Dr. Richard C. Maurer, SEED, 500 Garrigus Building, University of Kentucky, Lexington, KY 40546 or call (606) 257-7582.



January, 2001

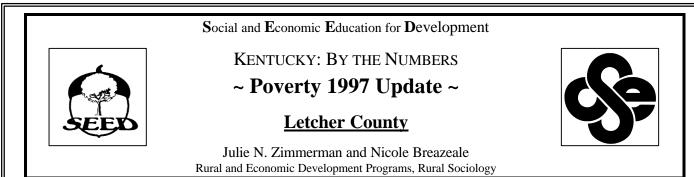
Each year, the Census Bureau releases poverty estimates for the nation as a whole and for each of the states. County level estimates, however, are produced less frequently. This data sheet compares the results from the 1990 Census with the most recent poverty estimates for counties in the United States. "Kentucky: By the Numbers" is available online at http://www.ca.uky.edu/snarl.

Poverty	<u>County</u>	<u>State</u>
Total Number of People in Poverty (1997)	4,196	624,219
Total Number of People in Poverty (1989)	4,808	681,827
Percent Change in Total Number of People in Poverty (1989-1997)	-12.7%	-8.4%
Total Poverty Rate (1997)	30.6	16.0
Total Poverty Rate (1989)	35.6	19.0
<u>Child Poverty</u>		
Number of Children in Poverty Ages 0-17 (1997)	1,530	229,043
Number of Children in Poverty Ages 0-17 (1989)	1,702	234,012
Percent Change in Number of Children in Poverty Ages 0-17 (1989-1997)	-10.1%	-2.1%
Child Poverty Rate Ages 0-17 (1997)	38.3	23.1
Child Poverty Rate Ages 0-17 (1989)	41.4	24.8
Income		
Median Household Income (1997)	\$20,757	\$31,730
Median Household Income (1989)	\$13,692	\$22,534
Percent Change in Median Household Income (1989-1997)	51.6%	40.8%

These data are from the U.S. Census Bureau and were downloaded from their website at http://www.census.gov/hhes/www/saipe/stcty/estimate.html

> Additional information on county level poverty estimates is available from the Kentucky State Data Center at http://cbpa.louisville.edu/ksdc/

SEED (Social and Economic Education for Development) is a program of the Kentucky Cooperative Extension Service at the University of Kentucky. Faculty draw on the resources of the Social and Natural Resources Information Laboratory and professional contacts at the University of Kentucky, other agencies, and community programs throughout the country. For more information contact your local Cooperative Extension office or Dr. Richard C. Maurer, SEED, 500 Garrigus Building, University of Kentucky, Lexington, KY 40546 or call (606) 257-7582.



January, 2001

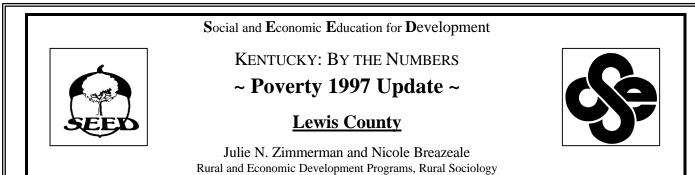
Each year, the Census Bureau releases poverty estimates for the nation as a whole and for each of the states. County level estimates, however, are produced less frequently. This data sheet compares the results from the 1990 Census with the most recent poverty estimates for counties in the United States. "Kentucky: By the Numbers" is available online at http://www.ca.uky.edu/snarl.

Poverty	<u>County</u>	<u>State</u>
Total Number of People in Poverty (1997)	6,949	624,219
Total Number of People in Poverty (1989)	8,524	681,827
Percent Change in Total Number of People in Poverty (1989-1997)	-18.5%	-8.4%
Total Poverty Rate (1997)	26.1	16.0
Total Poverty Rate (1989)	31.8	19.0
<u>Child Poverty</u>		
Number of Children in Poverty Ages 0-17 (1997)	2,475	229,043
Number of Children in Poverty Ages 0-17 (1989)	2,825	234,012
Percent Change in Number of Children in Poverty Ages 0-17 (1989-1997)	-12.4%	-2.1%
Child Poverty Rate Ages 0-17 (1997)	33.6	23.1
Child Poverty Rate Ages 0-17 (1989)	36.5	24.8
Income		
Median Household Income (1997)	\$22,893	\$31,730
Median Household Income (1989)	\$15,112	\$22,534
Percent Change in Median Household Income (1989-1997)	51.5%	40.8%

These data are from the U.S. Census Bureau and were downloaded from their website at http://www.census.gov/hhes/www/saipe/stcty/estimate.html

> Additional information on county level poverty estimates is available from the Kentucky State Data Center at http://cbpa.louisville.edu/ksdc/

SEED (Social and Economic Education for Development) is a program of the Kentucky Cooperative Extension Service at the University of Kentucky. Faculty draw on the resources of the Social and Natural Resources Information Laboratory and professional contacts at the University of Kentucky, other agencies, and community programs throughout the country. For more information contact your local Cooperative Extension office or Dr. Richard C. Maurer, SEED, 500 Garrigus Building, University of Kentucky, Lexington, KY 40546 or call (606) 257-7582.



January, 2001

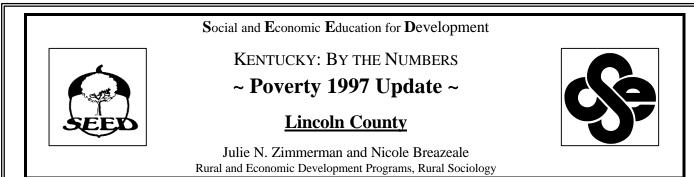
Each year, the Census Bureau releases poverty estimates for the nation as a whole and for each of the states. County level estimates, however, are produced less frequently. This data sheet compares the results from the 1990 Census with the most recent poverty estimates for counties in the United States. "Kentucky: By the Numbers" is available online at http://www.ca.uky.edu/snarl.

Poverty	<u>County</u>	<u>State</u>
Total Number of People in Poverty (1997)	3,466	624,219
Total Number of People in Poverty (1989)	3,946	681,827
Percent Change in Total Number of People in Poverty (1989-1997)	-12.2%	-8.4%
Total Poverty Rate (1997)	25.5	16.0
Total Poverty Rate (1989)	30.7	19.0
<u>Child Poverty</u>		
Number of Children in Poverty Ages 0-17 (1997)	1,317	229,043
Number of Children in Poverty Ages 0-17 (1989)	1,381	234,012
Percent Change in Number of Children in Poverty Ages 0-17 (1989-1997)	-4.6%	-2.1%
Child Poverty Rate Ages 0-17 (1997)	36.1	23.1
Child Poverty Rate Ages 0-17 (1989)	38.3	24.8
Income		
Median Household Income (1997)	\$22,270	\$31,730
Median Household Income (1989)	\$15,775	\$22,534
Percent Change in Median Household Income (1989-1997)	41.2%	40.8%

These data are from the U.S. Census Bureau and were downloaded from their website at http://www.census.gov/hhes/www/saipe/stcty/estimate.html

> Additional information on county level poverty estimates is available from the Kentucky State Data Center at http://cbpa.louisville.edu/ksdc/

SEED (Social and Economic Education for Development) is a program of the Kentucky Cooperative Extension Service at the University of Kentucky. Faculty draw on the resources of the Social and Natural Resources Information Laboratory and professional contacts at the University of Kentucky, other agencies, and community programs throughout the country. For more information contact your local Cooperative Extension office or Dr. Richard C. Maurer, SEED, 500 Garrigus Building, University of Kentucky, Lexington, KY 40546 or call (606) 257-7582.



January, 2001

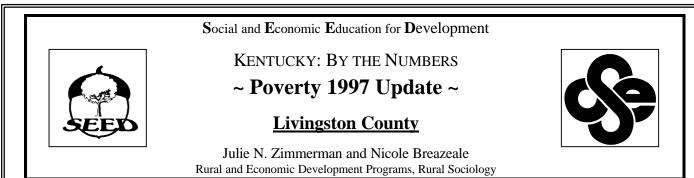
Each year, the Census Bureau releases poverty estimates for the nation as a whole and for each of the states. County level estimates, however, are produced less frequently. This data sheet compares the results from the 1990 Census with the most recent poverty estimates for counties in the United States. "Kentucky: By the Numbers" is available online at http://www.ca.uky.edu/snarl.

Poverty	<u>County</u>	<u>State</u>
Total Number of People in Poverty (1997)	4,637	624,219
Total Number of People in Poverty (1989)	5,375	681,827
Percent Change in Total Number of People in Poverty (1989-1997)	-13.7%	-8.4%
Total Poverty Rate (1997)	20.5	16.0
Total Poverty Rate (1989)	27.2	19.0
Child Poverty		
Number of Children in Poverty Ages 0-17 (1997)	1,724	229,043
Number of Children in Poverty Ages 0-17 (1989)	1,815	234,012
Percent Change in Number of Children in Poverty Ages 0-17 (1989-1997)	-5.0%	-2.1%
Child Poverty Rate Ages 0-17 (1997)	29.5	23.1
Child Poverty Rate Ages 0-17 (1989)	33.7	24.8
Income		
Median Household Income (1997)	\$25,282	\$31,730
Median Household Income (1989)	\$17,169	\$22,534
Percent Change in Median Household Income (1989-1997)	47.3%	40.8%

These data are from the U.S. Census Bureau and were downloaded from their website at http://www.census.gov/hhes/www/saipe/stcty/estimate.html

> Additional information on county level poverty estimates is available from the Kentucky State Data Center at http://cbpa.louisville.edu/ksdc/

SEED (Social and Economic Education for Development) is a program of the Kentucky Cooperative Extension Service at the University of Kentucky. Faculty draw on the resources of the Social and Natural Resources Information Laboratory and professional contacts at the University of Kentucky, other agencies, and community programs throughout the country. For more information contact your local Cooperative Extension office or Dr. Richard C. Maurer, SEED, 500 Garrigus Building, University of Kentucky, Lexington, KY 40546 or call (606) 257-7582.



January, 2001

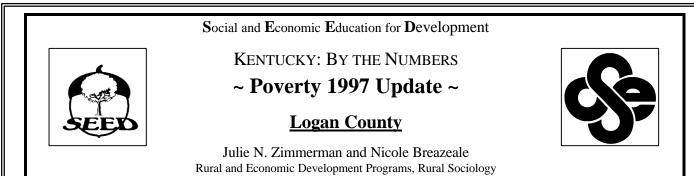
Each year, the Census Bureau releases poverty estimates for the nation as a whole and for each of the states. County level estimates, however, are produced less frequently. This data sheet compares the results from the 1990 Census with the most recent poverty estimates for counties in the United States. "Kentucky: By the Numbers" is available online at http://www.ca.uky.edu/snarl.

Poverty	<u>County</u>	<u>State</u>
Total Number of People in Poverty (1997)	1,387	624,219
Total Number of People in Poverty (1989)	1,376	681,827
Percent Change in Total Number of People in Poverty (1989-1997)	0.8%	-8.4%
Total Poverty Rate (1997)	14.6	16.0
Total Poverty Rate (1989)	15.5	19.0
<u>Child Poverty</u>		
Number of Children in Poverty Ages 0-17 (1997)	470	229,043
Number of Children in Poverty Ages 0-17 (1989)	347	234,012
Percent Change in Number of Children in Poverty Ages 0-17 (1989-1997)	35.4%	-2.1%
Child Poverty Rate Ages 0-17 (1997)	22.8	23.1
Child Poverty Rate Ages 0-17 (1989)	17.1	24.8
Income		
Median Household Income (1997)	\$30,822	\$31,730
Median Household Income (1989)	\$20,892	\$22,534
Percent Change in Median Household Income (1989-1997)	47.5%	40.8%

These data are from the U.S. Census Bureau and were downloaded from their website at http://www.census.gov/hhes/www/saipe/stcty/estimate.html

> Additional information on county level poverty estimates is available from the Kentucky State Data Center at http://cbpa.louisville.edu/ksdc/

SEED (Social and Economic Education for Development) is a program of the Kentucky Cooperative Extension Service at the University of Kentucky. Faculty draw on the resources of the Social and Natural Resources Information Laboratory and professional contacts at the University of Kentucky, other agencies, and community programs throughout the country. For more information contact your local Cooperative Extension office or Dr. Richard C. Maurer, SEED, 500 Garrigus Building, University of Kentucky, Lexington, KY 40546 or call (606) 257-7582.



January, 2001

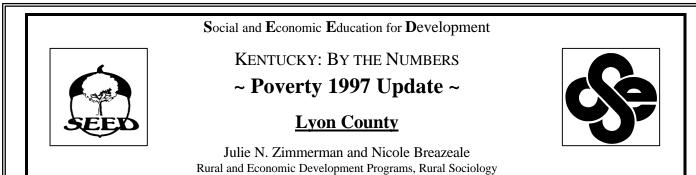
Each year, the Census Bureau releases poverty estimates for the nation as a whole and for each of the states. County level estimates, however, are produced less frequently. This data sheet compares the results from the 1990 Census with the most recent poverty estimates for counties in the United States. "Kentucky: By the Numbers" is available online at http://www.ca.uky.edu/snarl.

Poverty	<u>County</u>	<u>State</u>
Total Number of People in Poverty (1997)	3,727	624,219
Total Number of People in Poverty (1989)	3,881	681,827
Percent Change in Total Number of People in Poverty (1989-1997)	-4.0%	-8.4%
Total Poverty Rate (1997)	14.1	16.0
Total Poverty Rate (1989)	16.1	19.0
<u>Child Poverty</u>		
Number of Children in Poverty Ages 0-17 (1997)	1,387	229,043
Number of Children in Poverty Ages 0-17 (1989)	1,123	234,012
Percent Change in Number of Children in Poverty Ages 0-17 (1989-1997)	23.5%	-2.1%
Child Poverty Rate Ages 0-17 (1997)	20.7	23.1
Child Poverty Rate Ages 0-17 (1989)	17.6	24.8
Income		
Median Household Income (1997)	\$30,547	\$31,730
Median Household Income (1989)	\$21,279	\$22,534
Percent Change in Median Household Income (1989-1997)	43.6%	40.8%

These data are from the U.S. Census Bureau and were downloaded from their website at http://www.census.gov/hhes/www/saipe/stcty/estimate.html

> Additional information on county level poverty estimates is available from the Kentucky State Data Center at http://cbpa.louisville.edu/ksdc/

SEED (Social and Economic Education for Development) is a program of the Kentucky Cooperative Extension Service at the University of Kentucky. Faculty draw on the resources of the Social and Natural Resources Information Laboratory and professional contacts at the University of Kentucky, other agencies, and community programs throughout the country. For more information contact your local Cooperative Extension office or Dr. Richard C. Maurer, SEED, 500 Garrigus Building, University of Kentucky, Lexington, KY 40546 or call (606) 257-7582.



January, 2001

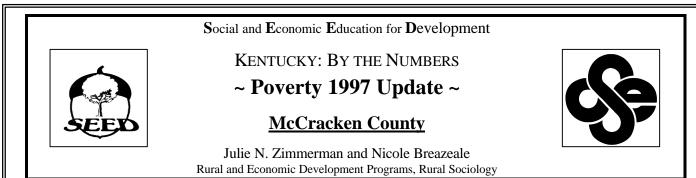
Each year, the Census Bureau releases poverty estimates for the nation as a whole and for each of the states. County level estimates, however, are produced less frequently. This data sheet compares the results from the 1990 Census with the most recent poverty estimates for counties in the United States. "Kentucky: By the Numbers" is available online at http://www.ca.uky.edu/snarl.

Poverty	<u>County</u>	<u>State</u>
Total Number of People in Poverty (1997)	983	624,219
Total Number of People in Poverty (1989)	774	681,827
Percent Change in Total Number of People in Poverty (1989-1997)	27.0%	-8.4%
Total Poverty Rate (1997)	14.7	16.0
Total Poverty Rate (1989)	14.3	19.0
Child Poverty		
Number of Children in Poverty Ages 0-17 (1997)	267	229,043
Number of Children in Poverty Ages 0-17 (1989)	227	234,012
Percent Change in Number of Children in Poverty Ages 0-17 (1989-1997)	17.6%	-2.1%
Child Poverty Rate Ages 0-17 (1997)	21.2	23.1
Child Poverty Rate Ages 0-17 (1989)	21.0	24.8
Income		
Median Household Income (1997)	\$29,466	\$31,730
Median Household Income (1989)	\$20,239	\$22,534
Percent Change in Median Household Income (1989-1997)	45.6%	40.8%

These data are from the U.S. Census Bureau and were downloaded from their website at http://www.census.gov/hhes/www/saipe/stcty/estimate.html

> Additional information on county level poverty estimates is available from the Kentucky State Data Center at http://cbpa.louisville.edu/ksdc/

SEED (Social and Economic Education for Development) is a program of the Kentucky Cooperative Extension Service at the University of Kentucky. Faculty draw on the resources of the Social and Natural Resources Information Laboratory and professional contacts at the University of Kentucky, other agencies, and community programs throughout the country. For more information contact your local Cooperative Extension office or Dr. Richard C. Maurer, SEED, 500 Garrigus Building, University of Kentucky, Lexington, KY 40546 or call (606) 257-7582.



January, 2001

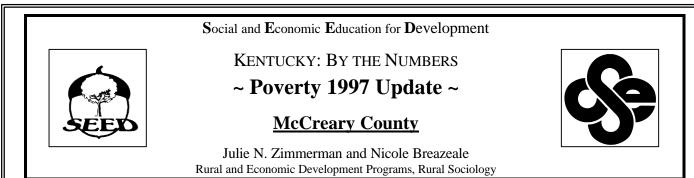
Each year, the Census Bureau releases poverty estimates for the nation as a whole and for each of the states. County level estimates, however, are produced less frequently. This data sheet compares the results from the 1990 Census with the most recent poverty estimates for counties in the United States. "Kentucky: By the Numbers" is available online at http://www.ca.uky.edu/snarl.

Poverty	<u>County</u>	<u>State</u>
Total Number of People in Poverty (1997)	9,297	624,219
Total Number of People in Poverty (1989)	9,798	681,827
Percent Change in Total Number of People in Poverty (1989-1997)	-5.1%	-8.4%
Total Poverty Rate (1997)	14.4	16.0
Total Poverty Rate (1989)	15.8	19.0
<u>Child Poverty</u>		
Number of Children in Poverty Ages 0-17 (1997)	3,402	229,043
Number of Children in Poverty Ages 0-17 (1989)	3,325	234,012
Percent Change in Number of Children in Poverty Ages 0-17 (1989-1997)	2.3%	-2.1%
Child Poverty Rate Ages 0-17 (1997)	22.5	23.1
Child Poverty Rate Ages 0-17 (1989)	22.1	24.8
Income		
Median Household Income (1997)	\$33,538	\$31,730
Median Household Income (1989)	\$22,606	\$22,534
Percent Change in Median Household Income (1989-1997)	48.4%	40.8%

These data are from the U.S. Census Bureau and were downloaded from their website at http://www.census.gov/hhes/www/saipe/stcty/estimate.html

> Additional information on county level poverty estimates is available from the Kentucky State Data Center at http://cbpa.louisville.edu/ksdc/

SEED (Social and Economic Education for Development) is a program of the Kentucky Cooperative Extension Service at the University of Kentucky. Faculty draw on the resources of the Social and Natural Resources Information Laboratory and professional contacts at the University of Kentucky, other agencies, and community programs throughout the country. For more information contact your local Cooperative Extension office or Dr. Richard C. Maurer, SEED, 500 Garrigus Building, University of Kentucky, Lexington, KY 40546 or call (606) 257-7582.



January, 2001

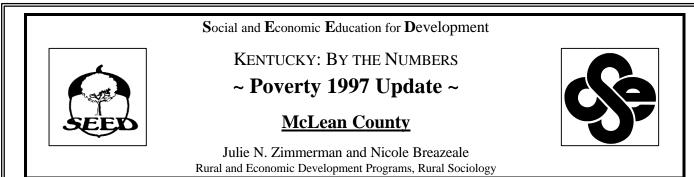
Each year, the Census Bureau releases poverty estimates for the nation as a whole and for each of the states. County level estimates, however, are produced less frequently. This data sheet compares the results from the 1990 Census with the most recent poverty estimates for counties in the United States. "Kentucky: By the Numbers" is available online at http://www.ca.uky.edu/snarl.

Poverty	<u>County</u>	<u>State</u>
Total Number of People in Poverty (1997)	5,968	624,219
Total Number of People in Poverty (1989)	7,062	681,827
Percent Change in Total Number of People in Poverty (1989-1997)	-15.5%	-8.4%
Total Poverty Rate (1997)	35.3	16.0
Total Poverty Rate (1989)	45.5	19.0
<u>Child Poverty</u>		
Number of Children in Poverty Ages 0-17 (1997)	2,332	229,043
Number of Children in Poverty Ages 0-17 (1989)	2,679	234,012
Percent Change in Number of Children in Poverty Ages 0-17 (1989-1997)	-13.0%	-2.1%
Child Poverty Rate Ages 0-17 (1997)	46.6	23.1
Child Poverty Rate Ages 0-17 (1989)	56.7	24.8
Income		
Median Household Income (1997)	\$16,433	\$31,730
Median Household Income (1989)	\$10,598	\$22,534
Percent Change in Median Household Income (1989-1997)	55.1%	40.8%

These data are from the U.S. Census Bureau and were downloaded from their website at http://www.census.gov/hhes/www/saipe/stcty/estimate.html

> Additional information on county level poverty estimates is available from the Kentucky State Data Center at http://cbpa.louisville.edu/ksdc/

SEED (Social and Economic Education for Development) is a program of the Kentucky Cooperative Extension Service at the University of Kentucky. Faculty draw on the resources of the Social and Natural Resources Information Laboratory and professional contacts at the University of Kentucky, other agencies, and community programs throughout the country. For more information contact your local Cooperative Extension office or Dr. Richard C. Maurer, SEED, 500 Garrigus Building, University of Kentucky, Lexington, KY 40546 or call (606) 257-7582.



January, 2001

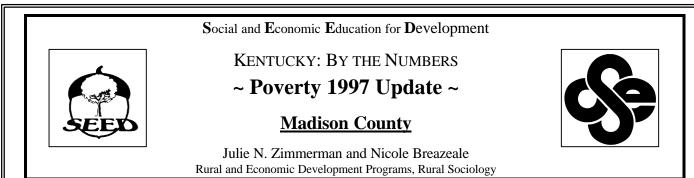
Each year, the Census Bureau releases poverty estimates for the nation as a whole and for each of the states. County level estimates, however, are produced less frequently. This data sheet compares the results from the 1990 Census with the most recent poverty estimates for counties in the United States. "Kentucky: By the Numbers" is available online at http://www.ca.uky.edu/snarl.

Poverty	<u>County</u>	<u>State</u>
Total Number of People in Poverty (1997)	1,508	624,219
Total Number of People in Poverty (1989)	1,824	681,827
Percent Change in Total Number of People in Poverty (1989-1997)	-17.3%	-8.4%
Total Poverty Rate (1997)	15.3	16.0
Total Poverty Rate (1989)	19.2	19.0
<u>Child Poverty</u>		
Number of Children in Poverty Ages 0-17 (1997)	520	229,043
Number of Children in Poverty Ages 0-17 (1989)	599	234,012
Percent Change in Number of Children in Poverty Ages 0-17 (1989-1997)	-13.2%	-2.1%
Child Poverty Rate Ages 0-17 (1997)	21.8	23.1
Child Poverty Rate Ages 0-17 (1989)	25.5	24.8
Income		
Median Household Income (1997)	\$28,841	\$31,730
Median Household Income (1989)	\$20,474	\$22,534
Percent Change in Median Household Income (1989-1997)	40.9%	40.8%

These data are from the U.S. Census Bureau and were downloaded from their website at http://www.census.gov/hhes/www/saipe/stcty/estimate.html

> Additional information on county level poverty estimates is available from the Kentucky State Data Center at http://cbpa.louisville.edu/ksdc/

SEED (Social and Economic Education for Development) is a program of the Kentucky Cooperative Extension Service at the University of Kentucky. Faculty draw on the resources of the Social and Natural Resources Information Laboratory and professional contacts at the University of Kentucky, other agencies, and community programs throughout the country. For more information contact your local Cooperative Extension office or Dr. Richard C. Maurer, SEED, 500 Garrigus Building, University of Kentucky, Lexington, KY 40546 or call (606) 257-7582.



January, 2001

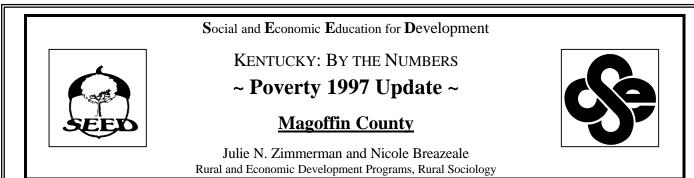
Each year, the Census Bureau releases poverty estimates for the nation as a whole and for each of the states. County level estimates, however, are produced less frequently. This data sheet compares the results from the 1990 Census with the most recent poverty estimates for counties in the United States. "Kentucky: By the Numbers" is available online at http://www.ca.uky.edu/snarl.

Poverty	<u>County</u>	<u>State</u>
Total Number of People in Poverty (1997)	9,968	624,219
Total Number of People in Poverty (1989)	10,859	681,827
Percent Change in Total Number of People in Poverty (1989-1997)	-8.2%	-8.4%
Total Poverty Rate (1997)	16.2	16.0
Total Poverty Rate (1989)	21.2	19.0
Child Poverty		
Number of Children in Poverty Ages 0-17 (1997)	3,137	229,043
Number of Children in Poverty Ages 0-17 (1989)	3,207	234,012
Percent Change in Number of Children in Poverty Ages 0-17 (1989-1997)	-2.2%	-2.1%
Child Poverty Rate Ages 0-17 (1997)	21.2	23.1
Child Poverty Rate Ages 0-17 (1989)	25.3	24.8
Income		
Median Household Income (1997)	\$31,963	\$31,730
Median Household Income (1989)	\$21,388	\$22,534
Percent Change in Median Household Income (1989-1997)	49.4%	40.8%

These data are from the U.S. Census Bureau and were downloaded from their website at http://www.census.gov/hhes/www/saipe/stcty/estimate.html

> Additional information on county level poverty estimates is available from the Kentucky State Data Center at http://cbpa.louisville.edu/ksdc/

SEED (Social and Economic Education for Development) is a program of the Kentucky Cooperative Extension Service at the University of Kentucky. Faculty draw on the resources of the Social and Natural Resources Information Laboratory and professional contacts at the University of Kentucky, other agencies, and community programs throughout the country. For more information contact your local Cooperative Extension office or Dr. Richard C. Maurer, SEED, 500 Garrigus Building, University of Kentucky, Lexington, KY 40546 or call (606) 257-7582.



January, 2001

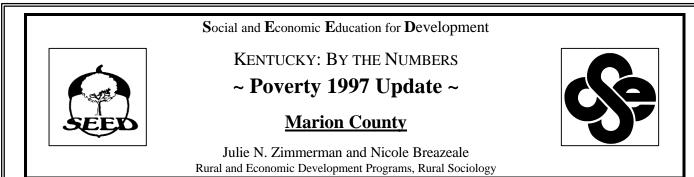
Each year, the Census Bureau releases poverty estimates for the nation as a whole and for each of the states. County level estimates, however, are produced less frequently. This data sheet compares the results from the 1990 Census with the most recent poverty estimates for counties in the United States. "Kentucky: By the Numbers" is available online at http://www.ca.uky.edu/snarl.

Poverty	<u>County</u>	<u>State</u>
Total Number of People in Poverty (1997)	4,670	624,219
Total Number of People in Poverty (1989)	5,479	681,827
Percent Change in Total Number of People in Poverty (1989-1997)	-14.8%	-8.4%
Total Poverty Rate (1997)	33.6	16.0
Total Poverty Rate (1989)	42.5	19.0
<u>Child Poverty</u>		
Number of Children in Poverty Ages 0-17 (1997)	1,779	229,043
Number of Children in Poverty Ages 0-17 (1989)	1,912	234,012
Percent Change in Number of Children in Poverty Ages 0-17 (1989-1997)	-7.0%	-2.1%
Child Poverty Rate Ages 0-17 (1997)	41.9	23.1
Child Poverty Rate Ages 0-17 (1989)	48.0	24.8
Income		
Median Household Income (1997)	\$19,292	\$31,730
Median Household Income (1989)	\$12,160	\$22,534
Percent Change in Median Household Income (1989-1997)	58.7%	40.8%

These data are from the U.S. Census Bureau and were downloaded from their website at http://www.census.gov/hhes/www/saipe/stcty/estimate.html

> Additional information on county level poverty estimates is available from the Kentucky State Data Center at http://cbpa.louisville.edu/ksdc/

SEED (Social and Economic Education for Development) is a program of the Kentucky Cooperative Extension Service at the University of Kentucky. Faculty draw on the resources of the Social and Natural Resources Information Laboratory and professional contacts at the University of Kentucky, other agencies, and community programs throughout the country. For more information contact your local Cooperative Extension office or Dr. Richard C. Maurer, SEED, 500 Garrigus Building, University of Kentucky, Lexington, KY 40546 or call (606) 257-7582.



January, 2001

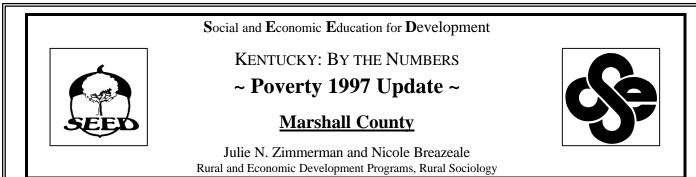
Each year, the Census Bureau releases poverty estimates for the nation as a whole and for each of the states. County level estimates, however, are produced less frequently. This data sheet compares the results from the 1990 Census with the most recent poverty estimates for counties in the United States. "Kentucky: By the Numbers" is available online at http://www.ca.uky.edu/snarl.

Poverty	<u>County</u>	<u>State</u>
Total Number of People in Poverty (1997)	3,050	624,219
Total Number of People in Poverty (1989)	4,061	681,827
Percent Change in Total Number of People in Poverty (1989-1997)	-24.9%	-8.4%
Total Poverty Rate (1997)	18.2	16.0
Total Poverty Rate (1989)	25.6	19.0
<u>Child Poverty</u>		
Number of Children in Poverty Ages 0-17 (1997)	1,059	229,043
Number of Children in Poverty Ages 0-17 (1989)	1,308	234,012
Percent Change in Number of Children in Poverty Ages 0-17 (1989-1997)	-19.0%	-2.1%
Child Poverty Rate Ages 0-17 (1997)	23.1	23.1
Child Poverty Rate Ages 0-17 (1989)	29.1	24.8
Income		
Median Household Income (1997)	\$27,284	\$31,730
Median Household Income (1989)	\$18,181	\$22,534
Percent Change in Median Household Income (1989-1997)	50.1%	40.8%

These data are from the U.S. Census Bureau and were downloaded from their website at http://www.census.gov/hhes/www/saipe/stcty/estimate.html

> Additional information on county level poverty estimates is available from the Kentucky State Data Center at http://cbpa.louisville.edu/ksdc/

SEED (Social and Economic Education for Development) is a program of the Kentucky Cooperative Extension Service at the University of Kentucky. Faculty draw on the resources of the Social and Natural Resources Information Laboratory and professional contacts at the University of Kentucky, other agencies, and community programs throughout the country. For more information contact your local Cooperative Extension office or Dr. Richard C. Maurer, SEED, 500 Garrigus Building, University of Kentucky, Lexington, KY 40546 or call (606) 257-7582.



January, 2001

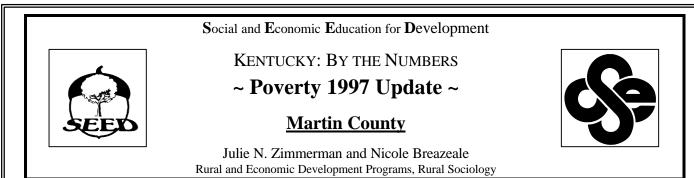
Each year, the Census Bureau releases poverty estimates for the nation as a whole and for each of the states. County level estimates, however, are produced less frequently. This data sheet compares the results from the 1990 Census with the most recent poverty estimates for counties in the United States. "Kentucky: By the Numbers" is available online at http://www.ca.uky.edu/snarl.

Poverty	<u>County</u>	<u>State</u>
Total Number of People in Poverty (1997)	3,481	624,219
Total Number of People in Poverty (1989)	3,765	681,827
Percent Change in Total Number of People in Poverty (1989-1997)	-7.5%	-8.4%
Total Poverty Rate (1997)	11.5	16.0
Total Poverty Rate (1989)	14.1	19.0
Child Poverty		
Number of Children in Poverty Ages 0-17 (1997)	1,159	229,043
Number of Children in Poverty Ages 0-17 (1989)	1,073	234,012
Percent Change in Number of Children in Poverty Ages 0-17 (1989-1997)	8.0%	-2.1%
Child Poverty Rate Ages 0-17 (1997)	17.2	23.1
Child Poverty Rate Ages 0-17 (1989)	16.9	24.8
Income		
Median Household Income (1997)	\$33,061	\$31,730
Median Household Income (1989)	\$22,413	\$22,534
Percent Change in Median Household Income (1989-1997)	47.5%	40.8%

These data are from the U.S. Census Bureau and were downloaded from their website at http://www.census.gov/hhes/www/saipe/stcty/estimate.html

> Additional information on county level poverty estimates is available from the Kentucky State Data Center at http://cbpa.louisville.edu/ksdc/

SEED (Social and Economic Education for Development) is a program of the Kentucky Cooperative Extension Service at the University of Kentucky. Faculty draw on the resources of the Social and Natural Resources Information Laboratory and professional contacts at the University of Kentucky, other agencies, and community programs throughout the country. For more information contact your local Cooperative Extension office or Dr. Richard C. Maurer, SEED, 500 Garrigus Building, University of Kentucky, Lexington, KY 40546 or call (606) 257-7582.



January, 2001

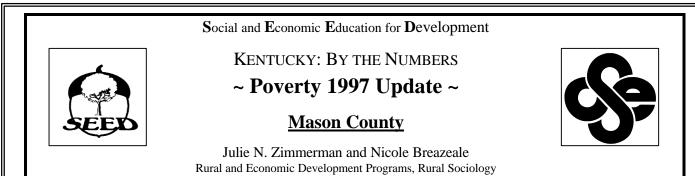
Each year, the Census Bureau releases poverty estimates for the nation as a whole and for each of the states. County level estimates, however, are produced less frequently. This data sheet compares the results from the 1990 Census with the most recent poverty estimates for counties in the United States. "Kentucky: By the Numbers" is available online at http://www.ca.uky.edu/snarl.

Poverty	<u>County</u>	<u>State</u>
Total Number of People in Poverty (1997)	3,790	624,219
Total Number of People in Poverty (1989)	4,422	681,827
Percent Change in Total Number of People in Poverty (1989-1997)	-14.3%	-8.4%
Total Poverty Rate (1997)	30.8	16.0
Total Poverty Rate (1989)	35.4	19.0
Child Poverty		
Number of Children in Poverty Ages 0-17 (1997)	1,473	229,043
Number of Children in Poverty Ages 0-17 (1989)	1,673	234,012
Percent Change in Number of Children in Poverty Ages 0-17 (1989-1997)	-12.0%	-2.1%
Child Poverty Rate Ages 0-17 (1997)	39.7	23.1
Child Poverty Rate Ages 0-17 (1989)	42.1	24.8
Income		
Median Household Income (1997)	\$22,497	\$31,730
Median Household Income (1989)	\$15,142	\$22,534
Percent Change in Median Household Income (1989-1997)	48.6%	40.8%

These data are from the U.S. Census Bureau and were downloaded from their website at http://www.census.gov/hhes/www/saipe/stcty/estimate.html

> Additional information on county level poverty estimates is available from the Kentucky State Data Center at http://cbpa.louisville.edu/ksdc/

SEED (Social and Economic Education for Development) is a program of the Kentucky Cooperative Extension Service at the University of Kentucky. Faculty draw on the resources of the Social and Natural Resources Information Laboratory and professional contacts at the University of Kentucky, other agencies, and community programs throughout the country. For more information contact your local Cooperative Extension office or Dr. Richard C. Maurer, SEED, 500 Garrigus Building, University of Kentucky, Lexington, KY 40546 or call (606) 257-7582.



January, 2001

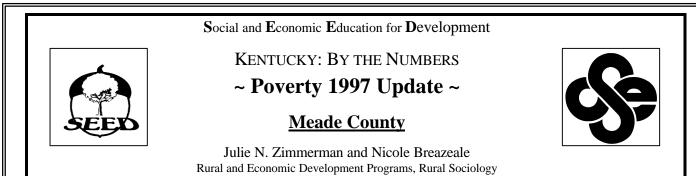
Each year, the Census Bureau releases poverty estimates for the nation as a whole and for each of the states. County level estimates, however, are produced less frequently. This data sheet compares the results from the 1990 Census with the most recent poverty estimates for counties in the United States. "Kentucky: By the Numbers" is available online at http://www.ca.uky.edu/snarl.

Poverty	<u>County</u>	<u>State</u>
Total Number of People in Poverty (1997)	3,094	624,219
Total Number of People in Poverty (1989)	3,341	681,827
Percent Change in Total Number of People in Poverty (1989-1997)	-7.4%	-8.4%
Total Poverty Rate (1997)	18.2	16.0
Total Poverty Rate (1989)	20.3	19.0
Child Poverty		
Number of Children in Poverty Ages 0-17 (1997)	1,125	229,043
Number of Children in Poverty Ages 0-17 (1989)	1,193	234,012
Percent Change in Number of Children in Poverty Ages 0-17 (1989-1997)	-5.7%	-2.1%
Child Poverty Rate Ages 0-17 (1997)	26.5	23.1
Child Poverty Rate Ages 0-17 (1989)	28.4	24.8
Income		
Median Household Income (1997)	\$29,347	\$31,730
Median Household Income (1989)	\$20,582	\$22,534
Percent Change in Median Household Income (1989-1997)	42.6%	40.8%

These data are from the U.S. Census Bureau and were downloaded from their website at http://www.census.gov/hhes/www/saipe/stcty/estimate.html

> Additional information on county level poverty estimates is available from the Kentucky State Data Center at http://cbpa.louisville.edu/ksdc/

SEED (Social and Economic Education for Development) is a program of the Kentucky Cooperative Extension Service at the University of Kentucky. Faculty draw on the resources of the Social and Natural Resources Information Laboratory and professional contacts at the University of Kentucky, other agencies, and community programs throughout the country. For more information contact your local Cooperative Extension office or Dr. Richard C. Maurer, SEED, 500 Garrigus Building, University of Kentucky, Lexington, KY 40546 or call (606) 257-7582.



January, 2001

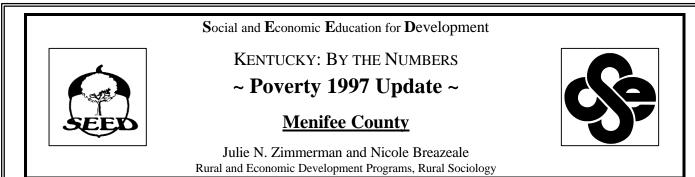
Each year, the Census Bureau releases poverty estimates for the nation as a whole and for each of the states. County level estimates, however, are produced less frequently. This data sheet compares the results from the 1990 Census with the most recent poverty estimates for counties in the United States. "Kentucky: By the Numbers" is available online at http://www.ca.uky.edu/snarl.

Poverty	<u>County</u>	<u>State</u>
Total Number of People in Poverty (1997)	3,352	624,219
Total Number of People in Poverty (1989)	3,085	681,827
Percent Change in Total Number of People in Poverty (1989-1997)	8.7%	-8.4%
Total Poverty Rate (1997)	11.5	16.0
Total Poverty Rate (1989)	12.8	19.0
Child Poverty		
Number of Children in Poverty Ages 0-17 (1997)	1,362	229,043
Number of Children in Poverty Ages 0-17 (1989)	1,218	234,012
Percent Change in Number of Children in Poverty Ages 0-17 (1989-1997)	11.8%	-2.1%
Child Poverty Rate Ages 0-17 (1997)	14.4	23.1
Child Poverty Rate Ages 0-17 (1989)	15.3	24.8
Income		
Median Household Income (1997)	\$34,885	\$31,730
Median Household Income (1989)	\$23,676	\$22,534
Percent Change in Median Household Income (1989-1997)	47.3%	40.8%

These data are from the U.S. Census Bureau and were downloaded from their website at http://www.census.gov/hhes/www/saipe/stcty/estimate.html

> Additional information on county level poverty estimates is available from the Kentucky State Data Center at http://cbpa.louisville.edu/ksdc/

SEED (Social and Economic Education for Development) is a program of the Kentucky Cooperative Extension Service at the University of Kentucky. Faculty draw on the resources of the Social and Natural Resources Information Laboratory and professional contacts at the University of Kentucky, other agencies, and community programs throughout the country. For more information contact your local Cooperative Extension office or Dr. Richard C. Maurer, SEED, 500 Garrigus Building, University of Kentucky, Lexington, KY 40546 or call (606) 257-7582.



January, 2001

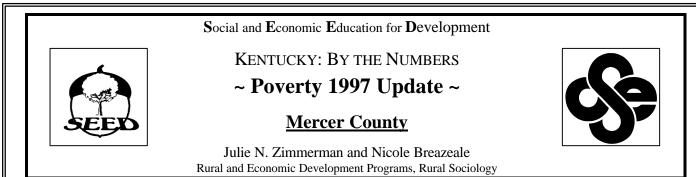
Each year, the Census Bureau releases poverty estimates for the nation as a whole and for each of the states. County level estimates, however, are produced less frequently. This data sheet compares the results from the 1990 Census with the most recent poverty estimates for counties in the United States. "Kentucky: By the Numbers" is available online at http://www.ca.uky.edu/snarl.

Poverty	<u>County</u>	<u>State</u>
Total Number of People in Poverty (1997)	1,583	624,219
Total Number of People in Poverty (1989)	1,776	681,827
Percent Change in Total Number of People in Poverty (1989-1997)	-10.9%	-8.4%
Total Poverty Rate (1997)	27.0	16.0
Total Poverty Rate (1989)	35.0	19.0
<u>Child Poverty</u>		
Number of Children in Poverty Ages 0-17 (1997)	594	229,043
Number of Children in Poverty Ages 0-17 (1989)	563	234,012
Percent Change in Number of Children in Poverty Ages 0-17 (1989-1997)	5.5%	-2.1%
Child Poverty Rate Ages 0-17 (1997)	37.8	23.1
Child Poverty Rate Ages 0-17 (1989)	42.6	24.8
Income		
Median Household Income (1997)	\$21,481	\$31,730
Median Household Income (1989)	\$14,650	\$22,534
Percent Change in Median Household Income (1989-1997)	46.6%	40.8%

These data are from the U.S. Census Bureau and were downloaded from their website at http://www.census.gov/hhes/www/saipe/stcty/estimate.html

> Additional information on county level poverty estimates is available from the Kentucky State Data Center at http://cbpa.louisville.edu/ksdc/

SEED (Social and Economic Education for Development) is a program of the Kentucky Cooperative Extension Service at the University of Kentucky. Faculty draw on the resources of the Social and Natural Resources Information Laboratory and professional contacts at the University of Kentucky, other agencies, and community programs throughout the country. For more information contact your local Cooperative Extension office or Dr. Richard C. Maurer, SEED, 500 Garrigus Building, University of Kentucky, Lexington, KY 40546 or call (606) 257-7582.



January, 2001

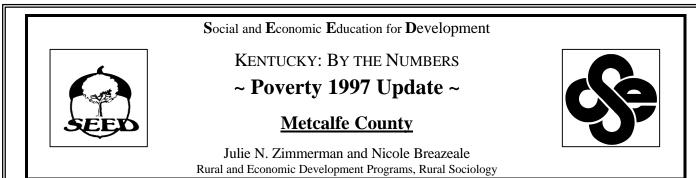
Each year, the Census Bureau releases poverty estimates for the nation as a whole and for each of the states. County level estimates, however, are produced less frequently. This data sheet compares the results from the 1990 Census with the most recent poverty estimates for counties in the United States. "Kentucky: By the Numbers" is available online at http://www.ca.uky.edu/snarl.

Poverty	<u>County</u>	<u>State</u>
Total Number of People in Poverty (1997)	2,906	624,219
Total Number of People in Poverty (1989)	3,167	681,827
Percent Change in Total Number of People in Poverty (1989-1997)	-8.2%	-8.4%
Total Poverty Rate (1997)	13.9	16.0
Total Poverty Rate (1989)	16.7	19.0
Child Poverty		
Number of Children in Poverty Ages 0-17 (1997)	998	229,043
Number of Children in Poverty Ages 0-17 (1989)	1,094	234,012
Percent Change in Number of Children in Poverty Ages 0-17 (1989-1997)	-8.8%	-2.1%
Child Poverty Rate Ages 0-17 (1997)	20.2	23.1
Child Poverty Rate Ages 0-17 (1989)	23.7	24.8
Income		
Median Household Income (1997)	\$32,522	\$31,730
Median Household Income (1989)	\$22,774	\$22,534
Percent Change in Median Household Income (1989-1997)	42.8%	40.8%

These data are from the U.S. Census Bureau and were downloaded from their website at http://www.census.gov/hhes/www/saipe/stcty/estimate.html

> Additional information on county level poverty estimates is available from the Kentucky State Data Center at http://cbpa.louisville.edu/ksdc/

SEED (Social and Economic Education for Development) is a program of the Kentucky Cooperative Extension Service at the University of Kentucky. Faculty draw on the resources of the Social and Natural Resources Information Laboratory and professional contacts at the University of Kentucky, other agencies, and community programs throughout the country. For more information contact your local Cooperative Extension office or Dr. Richard C. Maurer, SEED, 500 Garrigus Building, University of Kentucky, Lexington, KY 40546 or call (606) 257-7582.



January, 2001

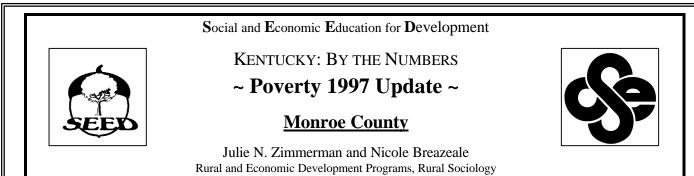
Each year, the Census Bureau releases poverty estimates for the nation as a whole and for each of the states. County level estimates, however, are produced less frequently. This data sheet compares the results from the 1990 Census with the most recent poverty estimates for counties in the United States. "Kentucky: By the Numbers" is available online at http://www.ca.uky.edu/snarl.

Poverty	<u>County</u>	<u>State</u>
Total Number of People in Poverty (1997)	2,264	624,219
Total Number of People in Poverty (1989)	2,461	681,827
Percent Change in Total Number of People in Poverty (1989-1997)	-8.0%	-8.4%
Total Poverty Rate (1997)	23.6	16.0
Total Poverty Rate (1989)	27.9	19.0
Child Poverty		
Number of Children in Poverty Ages 0-17 (1997)	768	229,043
Number of Children in Poverty Ages 0-17 (1989)	805	234,012
Percent Change in Number of Children in Poverty Ages 0-17 (1989-1997)	-4.6%	-2.1%
Child Poverty Rate Ages 0-17 (1997)	33.3	23.1
Child Poverty Rate Ages 0-17 (1989)	36.1	24.8
Income		
Median Household Income (1997)	\$22,178	\$31,730
Median Household Income (1989)	\$14,815	\$22,534
Percent Change in Median Household Income (1989-1997)	<i>49.7%</i>	40.8%

These data are from the U.S. Census Bureau and were downloaded from their website at http://www.census.gov/hhes/www/saipe/stcty/estimate.html

> Additional information on county level poverty estimates is available from the Kentucky State Data Center at http://cbpa.louisville.edu/ksdc/

SEED (Social and Economic Education for Development) is a program of the Kentucky Cooperative Extension Service at the University of Kentucky. Faculty draw on the resources of the Social and Natural Resources Information Laboratory and professional contacts at the University of Kentucky, other agencies, and community programs throughout the country. For more information contact your local Cooperative Extension office or Dr. Richard C. Maurer, SEED, 500 Garrigus Building, University of Kentucky, Lexington, KY 40546 or call (606) 257-7582.



January, 2001

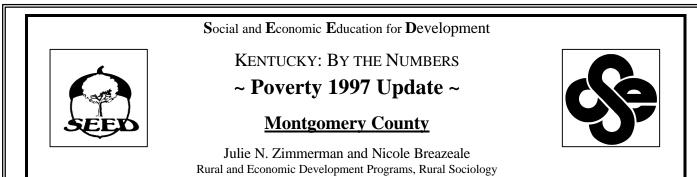
Each year, the Census Bureau releases poverty estimates for the nation as a whole and for each of the states. County level estimates, however, are produced less frequently. This data sheet compares the results from the 1990 Census with the most recent poverty estimates for counties in the United States. "Kentucky: By the Numbers" is available online at http://www.ca.uky.edu/snarl.

Poverty	<u>County</u>	<u>State</u>
Total Number of People in Poverty (1997)	2,518	624,219
Total Number of People in Poverty (1989)	3,025	681,827
Percent Change in Total Number of People in Poverty (1989-1997)	-16.8%	-8.4%
Total Poverty Rate (1997)	22.5	16.0
Total Poverty Rate (1989)	26.9	19.0
<u>Child Poverty</u>		
Number of Children in Poverty Ages 0-17 (1997)	866	229,043
Number of Children in Poverty Ages 0-17 (1989)	751	234,012
Percent Change in Number of Children in Poverty Ages 0-17 (1989-1997)	15.3%	-2.1%
Child Poverty Rate Ages 0-17 (1997)	32.6	23.1
Child Poverty Rate Ages 0-17 (1989)	27.6	24.8
Income		
Median Household Income (1997)	\$23,348	\$31,730
Median Household Income (1989)	\$15,214	\$22,534
Percent Change in Median Household Income (1989-1997)	53.5%	40.8%

These data are from the U.S. Census Bureau and were downloaded from their website at http://www.census.gov/hhes/www/saipe/stcty/estimate.html

> Additional information on county level poverty estimates is available from the Kentucky State Data Center at http://cbpa.louisville.edu/ksdc/

SEED (Social and Economic Education for Development) is a program of the Kentucky Cooperative Extension Service at the University of Kentucky. Faculty draw on the resources of the Social and Natural Resources Information Laboratory and professional contacts at the University of Kentucky, other agencies, and community programs throughout the country. For more information contact your local Cooperative Extension office or Dr. Richard C. Maurer, SEED, 500 Garrigus Building, University of Kentucky, Lexington, KY 40546 or call (606) 257-7582.



January, 2001

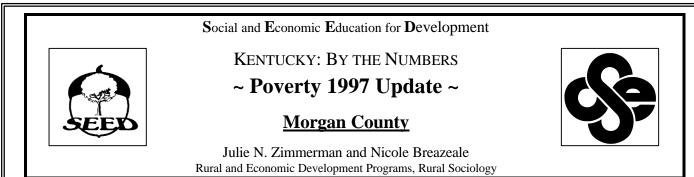
Each year, the Census Bureau releases poverty estimates for the nation as a whole and for each of the states. County level estimates, however, are produced less frequently. This data sheet compares the results from the 1990 Census with the most recent poverty estimates for counties in the United States. "Kentucky: By the Numbers" is available online at http://www.ca.uky.edu/snarl.

Poverty	<u>County</u>	<u>State</u>
Total Number of People in Poverty (1997)	3,658	624,219
Total Number of People in Poverty (1989)	4,043	681,827
Percent Change in Total Number of People in Poverty (1989-1997)	-9.5%	-8.4%
Total Poverty Rate (1997)	17.3	16.0
Total Poverty Rate (1989)	21.0	19.0
Child Poverty		
Number of Children in Poverty Ages 0-17 (1997)	1,313	229,043
Number of Children in Poverty Ages 0-17 (1989)	1,346	234,012
Percent Change in Number of Children in Poverty Ages 0-17 (1989-1997)	-2.5%	-2.1%
Child Poverty Rate Ages 0-17 (1997)	24.5	23.1
Child Poverty Rate Ages 0-17 (1989)	26.3	24.8
Income		
Median Household Income (1997)	\$28,579	\$31,730
Median Household Income (1989)	\$20,025	\$22,534
Percent Change in Median Household Income (1989-1997)	42.7%	40.8%

These data are from the U.S. Census Bureau and were downloaded from their website at http://www.census.gov/hhes/www/saipe/stcty/estimate.html

> Additional information on county level poverty estimates is available from the Kentucky State Data Center at http://cbpa.louisville.edu/ksdc/

SEED (Social and Economic Education for Development) is a program of the Kentucky Cooperative Extension Service at the University of Kentucky. Faculty draw on the resources of the Social and Natural Resources Information Laboratory and professional contacts at the University of Kentucky, other agencies, and community programs throughout the country. For more information contact your local Cooperative Extension office or Dr. Richard C. Maurer, SEED, 500 Garrigus Building, University of Kentucky, Lexington, KY 40546 or call (606) 257-7582.



January, 2001

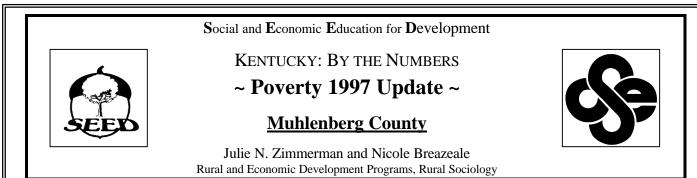
Each year, the Census Bureau releases poverty estimates for the nation as a whole and for each of the states. County level estimates, however, are produced less frequently. This data sheet compares the results from the 1990 Census with the most recent poverty estimates for counties in the United States. "Kentucky: By the Numbers" is available online at http://www.ca.uky.edu/snarl.

Poverty	<u>County</u>	<u>State</u>
Total Number of People in Poverty (1997)	4,003	624,219
Total Number of People in Poverty (1989)	4,328	681,827
Percent Change in Total Number of People in Poverty (1989-1997)	-7.5%	-8.4%
Total Poverty Rate (1997)	32.3	16.0
Total Poverty Rate (1989)	38.8	19.0
<u>Child Poverty</u>		
Number of Children in Poverty Ages 0-17 (1997)	1,375	229,043
Number of Children in Poverty Ages 0-17 (1989)	1,482	234,012
Percent Change in Number of Children in Poverty Ages 0-17 (1989-1997)	-7.2%	-2.1%
Child Poverty Rate Ages 0-17 (1997)	41.0	23.1
Child Poverty Rate Ages 0-17 (1989)	46.8	24.8
Income		
Median Household Income (1997)	\$20,627	\$31,730
Median Household Income (1989)	\$13,229	\$22,534
Percent Change in Median Household Income (1989-1997)	55.9%	40.8%

These data are from the U.S. Census Bureau and were downloaded from their website at http://www.census.gov/hhes/www/saipe/stcty/estimate.html

> Additional information on county level poverty estimates is available from the Kentucky State Data Center at http://cbpa.louisville.edu/ksdc/

SEED (Social and Economic Education for Development) is a program of the Kentucky Cooperative Extension Service at the University of Kentucky. Faculty draw on the resources of the Social and Natural Resources Information Laboratory and professional contacts at the University of Kentucky, other agencies, and community programs throughout the country. For more information contact your local Cooperative Extension office or Dr. Richard C. Maurer, SEED, 500 Garrigus Building, University of Kentucky, Lexington, KY 40546 or call (606) 257-7582.



January, 2001

Each year, the Census Bureau releases poverty estimates for the nation as a whole and for each of the states. County level estimates, however, are produced less frequently. This data sheet compares the results from the 1990 Census with the most recent poverty estimates for counties in the United States. "Kentucky: By the Numbers" is available online at http://www.ca.uky.edu/snarl.

Poverty	<u>County</u>	<u>State</u>
Total Number of People in Poverty (1997)	5,572	624,219
Total Number of People in Poverty (1989)	6,381	681,827
Percent Change in Total Number of People in Poverty (1989-1997)	-12.7%	-8.4%
Total Poverty Rate (1997)	17.3	16.0
Total Poverty Rate (1989)	20.7	19.0
<u>Child Poverty</u>		
Number of Children in Poverty Ages 0-17 (1997)	2,025	229,043
Number of Children in Poverty Ages 0-17 (1989)	1,994	234,012
Percent Change in Number of Children in Poverty Ages 0-17 (1989-1997)	1.6%	-2.1%
Child Poverty Rate Ages 0-17 (1997)	25.4	23.1
Child Poverty Rate Ages 0-17 (1989)	25.3	24.8
Income		
Median Household Income (1997)	\$26,698	\$31,730
Median Household Income (1989)	\$18,679	\$22,534
Percent Change in Median Household Income (1989-1997)	42.9%	40.8%

These data are from the U.S. Census Bureau and were downloaded from their website at http://www.census.gov/hhes/www/saipe/stcty/estimate.html

> Additional information on county level poverty estimates is available from the Kentucky State Data Center at http://cbpa.louisville.edu/ksdc/

SEED (Social and Economic Education for Development) is a program of the Kentucky Cooperative Extension Service at the University of Kentucky. Faculty draw on the resources of the Social and Natural Resources Information Laboratory and professional contacts at the University of Kentucky, other agencies, and community programs throughout the country. For more information contact your local Cooperative Extension office or Dr. Richard C. Maurer, SEED, 500 Garrigus Building, University of Kentucky, Lexington, KY 40546 or call (606) 257-7582.