

With the success of the county profiles used in the series "Welfare Reform: By the Numbers," we decided to provide updates through a new series called "Kentucky: By the Numbers." These updates will be provided on an occasional basis as new data become available. Copies are also available online at the Social, Natural and Agricultural Resources Information Laboratory at http://snril.ca.uky.edu

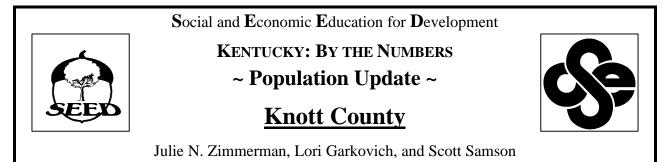
September, 1999

Population Estimates	<u>County</u>	<u>State</u>
Total Population Estimate (1998)	146,732	3,936,499
<b>Population Estimates by Age Group</b> (1997)		
Total Population (1997)	146,224	3,908,124
Ages 0-4 (1997)	11,470	256,761
Ages 5-17 (1997)	26,986	704,441
Ages 18-24 (1997)	14,007	398,738
Ages 25-44 (1997)	47,120	1,196,429
Ages 45-64 (1997)	29,813	862,862
Ages 65 and over (1997)	16,828	488,893
Ages 85 and over (1997)	1,869	55,480
<b>Population Estimates by Race</b> (1996)		
Total Population (1996)	145,171	3,882,545
White	139,750	3,573,521
White Hispanic	845	24,322
White Non-Hispanic	138,905	3,549,199
Black	4,392	278,412
American Indian	166	5,848
Asian & Pacific Islander	863	24,764
Total Hispanic	905	28,240

These data are from the U.S. Census Bureau and were downloaded from their website at http://www.census.gov/population/www/estimates/countypop.html

Population estimates by place are also available from the Kentucky Population Research website http://cbpa.louisville.edu/ksdc/

**SEED** (Social and Economic Education for Development) is a program of the Kentucky Cooperative Extension Service at the University of Kentucky. Faculty draw on the resources of the Social and Natural Resources Information Laboratory and professional contacts at the University of Kentucky, other agencies, and community programs throughout the country. For more information contact your local Cooperative Extension office or Dr. Richard C. Maurer, SEED, 500 Garrigus Building, University of Kentucky, Lexington, KY 40546 or call (606) 257-7582.



Julie N. Zimmerman, Lori Garkovich, and Scott Samson Rural and Economic Development Programs, Rural Sociology

University of Kentucky, College of Agriculture

September, 1999

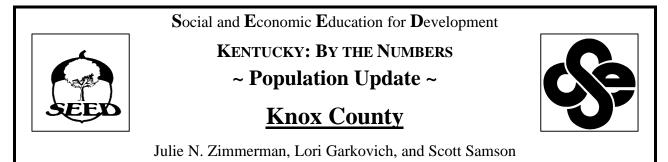
With the success of the county profiles used in the series "Welfare Reform: By the Numbers," we decided to provide updates through a new series called "Kentucky: By the Numbers." These updates will be provided on an occasional basis as new data become available. Copies are also available online at the Social, Natural and Agricultural Resources Information Laboratory at http://snril.ca.uky.edu

Population Estimates	<u>County</u>	<u>State</u>
Total Population Estimate (1998)	17,989	3,936,499
<b>Population Estimates by Age Group</b> (1997)		
Total Population (1997)	18,019	3,908,124
Ages 0-4 (1997)	1,172	256,761
Ages 5-17 (1997)	3,850	704,441
Ages 18-24 (1997)	2,016	398,738
Ages 25-44 (1997)	5,514	1,196,429
Ages 45-64 (1997)	3,597	862,862
Ages 65 and over (1997)	1,870	488,893
Ages 85 and over (1997)	188	55,480
Population Estimates by Race (1996)		
Total Population (1996)	18,190	3,882,545
White	18,033	3,573,521
White Hispanic	39	24,322
White Non-Hispanic	17,994	3,549,199
Black	119	278,412
American Indian	12	5,848
Asian & Pacific Islander	26	24,764
Total Hispanic	44	28,240

These data are from the U.S. Census Bureau and were downloaded from their website at http://www.census.gov/population/www/estimates/countypop.html

Population estimates by place are also available from the Kentucky Population Research website http://cbpa.louisville.edu/ksdc/

**SEED** (Social and Economic Education for Development) is a program of the Kentucky Cooperative Extension Service at the University of Kentucky. Faculty draw on the resources of the Social and Natural Resources Information Laboratory and professional contacts at the University of Kentucky, other agencies, and community programs throughout the country. For more information contact your local Cooperative Extension office or Dr. Richard C. Maurer, SEED, 500 Garrigus Building, University of Kentucky, Lexington, KY 40546 or call (606) 257-7582.



Julie N. Zimmerman, Lori Garkovich, and Scott Samson Rural and Economic Development Programs, Rural Sociology

University of Kentucky, College of Agriculture

September, 1999

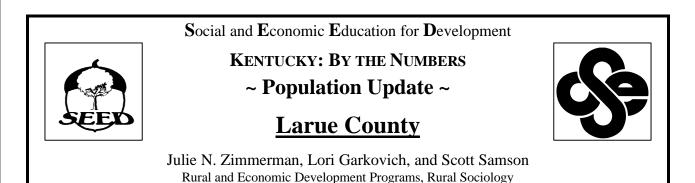
With the success of the county profiles used in the series "Welfare Reform: By the Numbers," we decided to provide updates through a new series called "Kentucky: By the Numbers." These updates will be provided on an occasional basis as new data become available. Copies are also available online at the Social, Natural and Agricultural Resources Information Laboratory at http://snril.ca.uky.edu

Population Estimates	<u>County</u>	<u>State</u>
Total Population Estimate (1998)	31,890	3,936,499
<b>Population Estimates by Age Group</b> (1997)		
Total Population (1997)	31,477	3,908,124
Ages 0-4 (1997)	2,173	256,761
Ages 5-17 (1997)	6,307	704,441
Ages 18-24 (1997)	3,332	398,738
Ages 25-44 (1997)	8,870	1,196,429
Ages 45-64 (1997)	6,736	862,862
Ages 65 and over (1997)	4,059	488,893
Ages 85 and over (1997)	510	55,480
<b>Population Estimates by Race</b> (1996)		
Total Population (1996)	31,391	3,882,545
White	30,972	3,573,521
White Hispanic	99	24,322
White Non-Hispanic	30,873	3,549,199
Black	316	278,412
American Indian	62	5,848
Asian & Pacific Islander	41	24,764
Total Hispanic	103	28,240

These data are from the U.S. Census Bureau and were downloaded from their website at http://www.census.gov/population/www/estimates/countypop.html

Population estimates by place are also available from the Kentucky Population Research website http://cbpa.louisville.edu/ksdc/

**SEED** (Social and Economic Education for Development) is a program of the Kentucky Cooperative Extension Service at the University of Kentucky. Faculty draw on the resources of the Social and Natural Resources Information Laboratory and professional contacts at the University of Kentucky, other agencies, and community programs throughout the country. For more information contact your local Cooperative Extension office or Dr. Richard C. Maurer, SEED, 500 Garrigus Building, University of Kentucky, Lexington, KY 40546 or call (606) 257-7582.



September, 1999

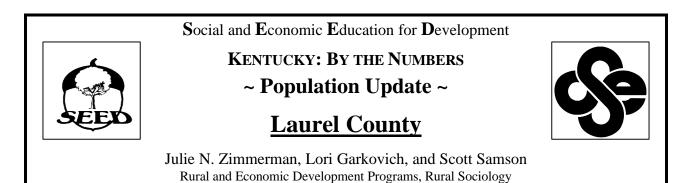
With the success of the county profiles used in the series "Welfare Reform: By the Numbers," we decided to provide updates through a new series called "Kentucky: By the Numbers." These updates will be provided on an occasional basis as new data become available. Copies are also available online at the Social, Natural and Agricultural Resources Information Laboratory at http://snril.ca.uky.edu

Population Estimates	<u>County</u>	<u>State</u>
Total Population Estimate (1998)	13,058	3,936,499
<b>Population Estimates by Age Group</b> (1997)		
Total Population (1997)	12,888	3,908,124
Ages 0-4 (1997)	754	256,761
Ages 5-17 (1997)	2,297	704,441
Ages 18-24 (1997)	971	398,738
Ages 25-44 (1997)	3,655	1,196,429
Ages 45-64 (1997)	3,175	862,862
Ages 65 and over (1997)	2,036	488,893
Ages 85 and over (1997)	248	55,480
<b>Population Estimates by Race</b> (1996)		
Total Population (1996)	12,749	3,882,545
White	12,161	3,573,521
White Hispanic	64	24,322
White Non-Hispanic	12,097	3,549,199
Black	547	278,412
American Indian	27	5,848
Asian & Pacific Islander	14	24,764
Total Hispanic	72	28,240

These data are from the U.S. Census Bureau and were downloaded from their website at http://www.census.gov/population/www/estimates/countypop.html

Population estimates by place are also available from the Kentucky Population Research website http://cbpa.louisville.edu/ksdc/

**SEED** (Social and Economic Education for Development) is a program of the Kentucky Cooperative Extension Service at the University of Kentucky. Faculty draw on the resources of the Social and Natural Resources Information Laboratory and professional contacts at the University of Kentucky, other agencies, and community programs throughout the country. For more information contact your local Cooperative Extension office or Dr. Richard C. Maurer, SEED, 500 Garrigus Building, University of Kentucky, Lexington, KY 40546 or call (606) 257-7582.



September, 1999

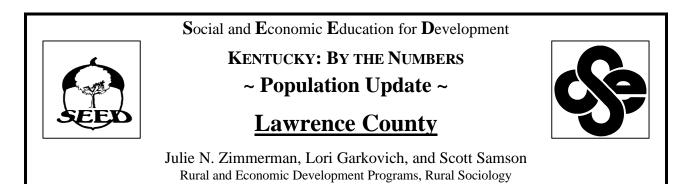
With the success of the county profiles used in the series "Welfare Reform: By the Numbers," we decided to provide updates through a new series called "Kentucky: By the Numbers." These updates will be provided on an occasional basis as new data become available. Copies are also available online at the Social, Natural and Agricultural Resources Information Laboratory at http://snril.ca.uky.edu

Population Estimates	<u>County</u>	<u>State</u>
Total Population Estimate (1998)	50,734	3,936,499
Population Estimates by Age Group (1997)		
Total Population (1997)	50,068	3,908,124
Ages 0-4 (1997)	3,259	256,761
Ages 5-17 (1997)	9,867	704,441
Ages 18-24 (1997)	4,767	398,738
Ages 25-44 (1997)	15,377	1,196,429
Ages 45-64 (1997)	11,101	862,862
Ages 65 and over (1997)	5,697	488,893
Ages 85 and over (1997)	654	55,480
Population Estimates by Race (1996)		
Total Population (1996)	49,124	3,882,545
White	48,606	3,573,521
White Hispanic	228	24,322
White Non-Hispanic	48,378	3,549,199
Black	281	278,412
American Indian	125	5,848
Asian & Pacific Islander	112	24,764
Total Hispanic	234	28,240

These data are from the U.S. Census Bureau and were downloaded from their website at http://www.census.gov/population/www/estimates/countypop.html

Population estimates by place are also available from the Kentucky Population Research website http://cbpa.louisville.edu/ksdc/

**SEED** (Social and Economic Education for Development) is a program of the Kentucky Cooperative Extension Service at the University of Kentucky. Faculty draw on the resources of the Social and Natural Resources Information Laboratory and professional contacts at the University of Kentucky, other agencies, and community programs throughout the country. For more information contact your local Cooperative Extension office or Dr. Richard C. Maurer, SEED, 500 Garrigus Building, University of Kentucky, Lexington, KY 40546 or call (606) 257-7582.



With the success of the county profiles used in the series "Welfare Reform: By the Numbers," we decided to provide updates through a new series called "Kentucky: By the Numbers." These updates will be provided on an occasional basis as new data become available. Copies are also available online at the Social, Natural and Agricultural Resources Information Laboratory at http://snril.ca.uky.edu

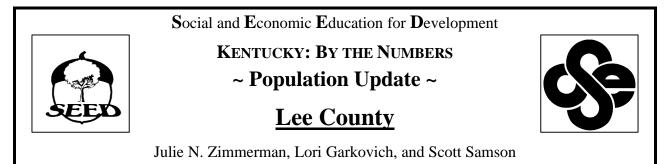
September, 1999

Population Estimates	<u>County</u>	<u>State</u>
Total Population Estimate (1998)	15,647	3,936,499
<b>Population Estimates by Age Group</b> (1997)		
Total Population (1997)	15,434	3,908,124
Ages 0-4 (1997)	985	256,761
Ages 5-17 (1997)	3,160	704,441
Ages 18-24 (1997)	1,390	398,738
Ages 25-44 (1997)	4,418	1,196,429
Ages 45-64 (1997)	3,502	862,862
Ages 65 and over (1997)	1,979	488,893
Ages 85 and over (1997)	200	55,480
<b>Population Estimates by Race</b> (1996)		
Total Population (1996)	15,387	3,882,545
White	15,302	3,573,521
White Hispanic	28	24,322
White Non-Hispanic	15,274	3,549,199
Black	25	278,412
American Indian	25	5,848
Asian & Pacific Islander	35	24,764
Total Hispanic	30	28,240

These data are from the U.S. Census Bureau and were downloaded from their website at http://www.census.gov/population/www/estimates/countypop.html

Population estimates by place are also available from the Kentucky Population Research website http://cbpa.louisville.edu/ksdc/

**SEED** (Social and Economic Education for Development) is a program of the Kentucky Cooperative Extension Service at the University of Kentucky. Faculty draw on the resources of the Social and Natural Resources Information Laboratory and professional contacts at the University of Kentucky, other agencies, and community programs throughout the country. For more information contact your local Cooperative Extension office or Dr. Richard C. Maurer, SEED, 500 Garrigus Building, University of Kentucky, Lexington, KY 40546 or call (606) 257-7582.



University of Kentucky, College of Agriculture

September, 1999

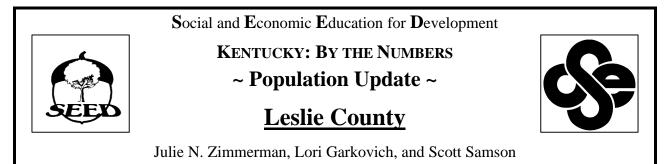
With the success of the county profiles used in the series "Welfare Reform: By the Numbers," we decided to provide updates through a new series called "Kentucky: By the Numbers." These updates will be provided on an occasional basis as new data become available. Copies are also available online at the Social, Natural and Agricultural Resources Information Laboratory at http://snril.ca.uky.edu

Population Estimates	<u>County</u>	<u>State</u>
Total Population Estimate (1998)	8,021	3,936,499
<b>Population Estimates by Age Group</b> (1997)		
Total Population (1997)	7,972	3,908,124
Ages 0-4 (1997)	512	256,761
Ages 5-17 (1997)	1,467	704,441
Ages 18-24 (1997)	675	398,738
Ages 25-44 (1997)	2,335	1,196,429
Ages 45-64 (1997)	1,870	862,862
Ages 65 and over (1997)	1,113	488,893
Ages 85 and over (1997)	152	55,480
Population Estimates by Race (1996)		
Total Population (1996)	7,877	3,882,545
White	7,669	3,573,521
White Hispanic	75	24,322
White Non-Hispanic	7,594	3,549,199
Black	198	278,412
American Indian	9	5,848
Asian & Pacific Islander	1	24,764
Total Hispanic	84	28,240

These data are from the U.S. Census Bureau and were downloaded from their website at http://www.census.gov/population/www/estimates/countypop.html

Population estimates by place are also available from the Kentucky Population Research website http://cbpa.louisville.edu/ksdc/

**SEED** (Social and Economic Education for Development) is a program of the Kentucky Cooperative Extension Service at the University of Kentucky. Faculty draw on the resources of the Social and Natural Resources Information Laboratory and professional contacts at the University of Kentucky, other agencies, and community programs throughout the country. For more information contact your local Cooperative Extension office or Dr. Richard C. Maurer, SEED, 500 Garrigus Building, University of Kentucky, Lexington, KY 40546 or call (606) 257-7582.



University of Kentucky, College of Agriculture

September, 1999

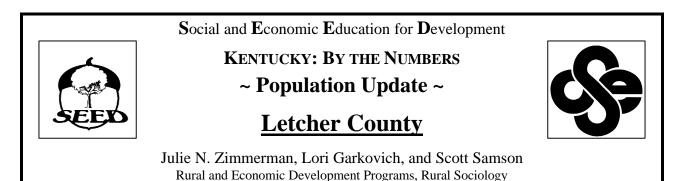
With the success of the county profiles used in the series "Welfare Reform: By the Numbers," we decided to provide updates through a new series called "Kentucky: By the Numbers." These updates will be provided on an occasional basis as new data become available. Copies are also available online at the Social, Natural and Agricultural Resources Information Laboratory at http://snril.ca.uky.edu

Population Estimates	<u>County</u>	<u>State</u>
Total Population Estimate (1998)	13,582	3,936,499
<b>Population Estimates by Age Group</b> (1997)		
Total Population (1997)	13,538	3,908,124
Ages 0-4 (1997)	1,016	256,761
Ages 5-17 (1997)	2,899	704,441
Ages 18-24 (1997)	1,363	398,738
Ages 25-44 (1997)	4,213	1,196,429
Ages 45-64 (1997)	2,790	862,862
Ages 65 and over (1997)	1,257	488,893
Ages 85 and over (1997)	137	55,480
Population Estimates by Race (1996)		
Total Population (1996)	13,476	3,882,545
White	13,441	3,573,521
White Hispanic	49	24,322
White Non-Hispanic	13,392	3,549,199
Black	17	278,412
American Indian	9	5,848
Asian & Pacific Islander	9	24,764
Total Hispanic	49	28,240

These data are from the U.S. Census Bureau and were downloaded from their website at http://www.census.gov/population/www/estimates/countypop.html

Population estimates by place are also available from the Kentucky Population Research website http://cbpa.louisville.edu/ksdc/

**SEED** (Social and Economic Education for Development) is a program of the Kentucky Cooperative Extension Service at the University of Kentucky. Faculty draw on the resources of the Social and Natural Resources Information Laboratory and professional contacts at the University of Kentucky, other agencies, and community programs throughout the country. For more information contact your local Cooperative Extension office or Dr. Richard C. Maurer, SEED, 500 Garrigus Building, University of Kentucky, Lexington, KY 40546 or call (606) 257-7582.



September, 1999

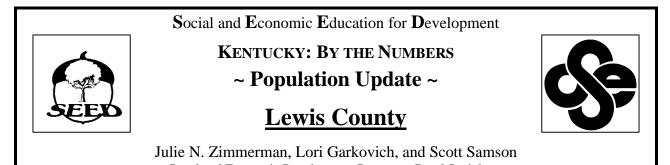
With the success of the county profiles used in the series "Welfare Reform: By the Numbers," we decided to provide updates through a new series called "Kentucky: By the Numbers." These updates will be provided on an occasional basis as new data become available. Copies are also available online at the Social, Natural and Agricultural Resources Information Laboratory at http://snril.ca.uky.edu

Population Estimates	<u>County</u>	<u>State</u>
Total Population Estimate (1998)	26,185	3,936,499
<b>Population Estimates by Age Group</b> (1997)		
Total Population (1997)	26,623	3,908,124
Ages 0-4 (1997)	1,641	256,761
Ages 5-17 (1997)	5,619	704,441
Ages 18-24 (1997)	2,412	398,738
Ages 25-44 (1997)	8,064	1,196,429
Ages 45-64 (1997)	5,764	862,862
Ages 65 and over (1997)	3,123	488,893
Ages 85 and over (1997)	311	55,480
<b>Population Estimates by Race</b> (1996)		
Total Population (1996)	26,642	3,882,545
White	26,364	3,573,521
White Hispanic	75	24,322
White Non-Hispanic	26,289	3,549,199
Black	205	278,412
American Indian	35	5,848
Asian & Pacific Islander	38	24,764
Total Hispanic	75	28,240

These data are from the U.S. Census Bureau and were downloaded from their website at http://www.census.gov/population/www/estimates/countypop.html

Population estimates by place are also available from the Kentucky Population Research website http://cbpa.louisville.edu/ksdc/

**SEED** (Social and Economic Education for Development) is a program of the Kentucky Cooperative Extension Service at the University of Kentucky. Faculty draw on the resources of the Social and Natural Resources Information Laboratory and professional contacts at the University of Kentucky, other agencies, and community programs throughout the country. For more information contact your local Cooperative Extension office or Dr. Richard C. Maurer, SEED, 500 Garrigus Building, University of Kentucky, Lexington, KY 40546 or call (606) 257-7582.



University of Kentucky, College of Agriculture

September, 1999

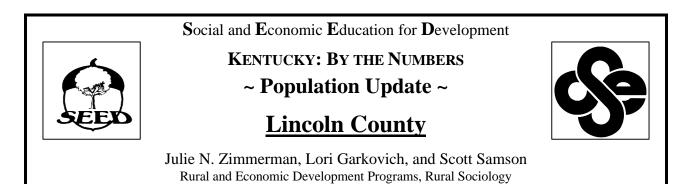
With the success of the county profiles used in the series "Welfare Reform: By the Numbers," we decided to provide updates through a new series called "Kentucky: By the Numbers." These updates will be provided on an occasional basis as new data become available. Copies are also available online at the Social, Natural and Agricultural Resources Information Laboratory at http://snril.ca.uky.edu

Population Estimates	<u>County</u>	<u>State</u>
Total Population Estimate (1998)	13,584	3,936,499
<b>Population Estimates by Age Group</b> (1997)		
Total Population (1997)	13,568	3,908,124
Ages 0-4 (1997)	829	256,761
Ages 5-17 (1997)	2,726	704,441
Ages 18-24 (1997)	1,262	398,738
Ages 25-44 (1997)	3,882	1,196,429
Ages 45-64 (1997)	3,048	862,862
Ages 65 and over (1997)	1,821	488,893
Ages 85 and over (1997)	198	55,480
<b>Population Estimates by Race</b> (1996)		
Total Population (1996)	13,491	3,882,545
White	13,434	3,573,521
White Hispanic	26	24,322
White Non-Hispanic	13,408	3,549,199
Black	28	278,412
American Indian	24	5,848
Asian & Pacific Islander	5	24,764
Total Hispanic	28	28,240

These data are from the U.S. Census Bureau and were downloaded from their website at http://www.census.gov/population/www/estimates/countypop.html

Population estimates by place are also available from the Kentucky Population Research website http://cbpa.louisville.edu/ksdc/

**SEED** (Social and Economic Education for Development) is a program of the Kentucky Cooperative Extension Service at the University of Kentucky. Faculty draw on the resources of the Social and Natural Resources Information Laboratory and professional contacts at the University of Kentucky, other agencies, and community programs throughout the country. For more information contact your local Cooperative Extension office or Dr. Richard C. Maurer, SEED, 500 Garrigus Building, University of Kentucky, Lexington, KY 40546 or call (606) 257-7582.



With the success of the county profiles used in the series "Welfare Reform: By the Numbers," we decided to provide updates through a new series called "Kentucky: By the Numbers." These updates will be provided on an occasional basis as new data become available. Copies are also available online at the Social, Natural and Agricultural Resources Information Laboratory at http://snril.ca.uky.edu

September, 1999

Population Estimates	<u>County</u>	<u>State</u>
Total Population Estimate (1998)	22,367	3,936,499
<b>Population Estimates by Age Group</b> (1997)		
Total Population (1997)	22,047	3,908,124
Ages 0-4 (1997)	1,447	256,761
Ages 5-17 (1997)	4,098	704,441
Ages 18-24 (1997)	2,016	398,738
Ages 25-44 (1997)	6,256	1,196,429
Ages 45-64 (1997)	5,135	862,862
Ages 65 and over (1997)	3,095	488,893
Ages 85 and over (1997)	339	55,480
<b>Population Estimates by Race</b> (1996)		
Total Population (1996)	21,783	3,882,545
White	21,024	3,573,521
White Hispanic	56	24,322
White Non-Hispanic	20,968	3,549,199
Black	693	278,412
American Indian	47	5,848
Asian & Pacific Islander	19	24,764
Total Hispanic	56	28,240

These data are from the U.S. Census Bureau and were downloaded from their website at http://www.census.gov/population/www/estimates/countypop.html

Population estimates by place are also available from the Kentucky Population Research website http://cbpa.louisville.edu/ksdc/

**SEED** (Social and Economic Education for Development) is a program of the Kentucky Cooperative Extension Service at the University of Kentucky. Faculty draw on the resources of the Social and Natural Resources Information Laboratory and professional contacts at the University of Kentucky, other agencies, and community programs throughout the country. For more information contact your local Cooperative Extension office or Dr. Richard C. Maurer, SEED, 500 Garrigus Building, University of Kentucky, Lexington, KY 40546 or call (606) 257-7582.

Social and Economic Education for Development



# KENTUCKY: BY THE NUMBERS ~ Population Update ~

### **Livingston County**



Julie N. Zimmerman, Lori Garkovich, and Scott Samson Rural and Economic Development Programs, Rural Sociology

University of Kentucky, College of Agriculture

September, 1999

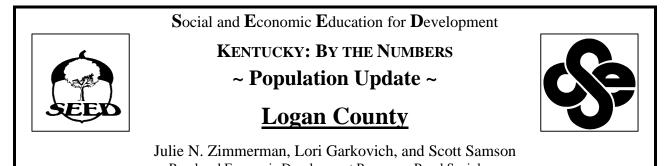
With the success of the county profiles used in the series "Welfare Reform: By the Numbers," we decided to provide updates through a new series called "Kentucky: By the Numbers." These updates will be provided on an occasional basis as new data become available. Copies are also available online at the Social, Natural and Agricultural Resources Information Laboratory at http://snril.ca.uky.edu

Population Estimates	<u>County</u>	<u>State</u>
Total Population Estimate (1998)	9,432	3,936,499
Population Estimates by Age Group (1997)		
Total Population (1997)	9,330	3,908,124
Ages 0-4 (1997)	499	256,761
Ages 5-17 (1997)	1,497	704,441
Ages 18-24 (1997)	785	398,738
Ages 25-44 (1997)	2,748	1,196,429
Ages 45-64 (1997)	2,367	862,862
Ages 65 and over (1997)	1,434	488,893
Ages 85 and over (1997)	132	55,480
Population Estimates by Race (1996)		
Total Population (1996)	9,189	3,882,545
White	9,148	3,573,521
White Hispanic	36	24,322
White Non-Hispanic	9,112	3,549,199
Black	14	278,412
American Indian	17	5,848
Asian & Pacific Islander	10	24,764
Total Hispanic	36	28,240

These data are from the U.S. Census Bureau and were downloaded from their website at http://www.census.gov/population/www/estimates/countypop.html

Population estimates by place are also available from the Kentucky Population Research website http://cbpa.louisville.edu/ksdc/

**SEED** (Social and Economic Education for Development) is a program of the Kentucky Cooperative Extension Service at the University of Kentucky. Faculty draw on the resources of the Social and Natural Resources Information Laboratory and professional contacts at the University of Kentucky, other agencies, and community programs throughout the country. For more information contact your local Cooperative Extension office or Dr. Richard C. Maurer, SEED, 500 Garrigus Building, University of Kentucky, Lexington, KY 40546 or call (606) 257-7582.



University of Kentucky, College of Agriculture

September, 1999

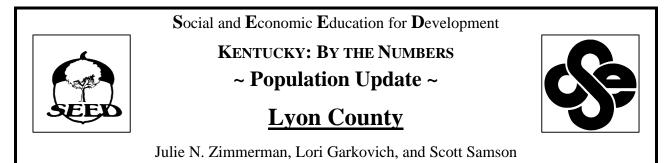
With the success of the county profiles used in the series "Welfare Reform: By the Numbers," we decided to provide updates through a new series called "Kentucky: By the Numbers." These updates will be provided on an occasional basis as new data become available. Copies are also available online at the Social, Natural and Agricultural Resources Information Laboratory at http://snril.ca.uky.edu

Population Estimates	<u>County</u>	<u>State</u>
Total Population Estimate (1998)	26,145	3,936,499
<b>Population Estimates by Age Group</b> (1997)		
Total Population (1997)	26,163	3,908,124
Ages 0-4 (1997)	1,609	256,761
Ages 5-17 (1997)	4,865	704,441
Ages 18-24 (1997)	2,115	398,738
Ages 25-44 (1997)	7,388	1,196,429
Ages 45-64 (1997)	6,282	862,862
Ages 65 and over (1997)	3,904	488,893
Ages 85 and over (1997)	460	55,480
<b>Population Estimates by Race</b> (1996)		
Total Population (1996)	25,876	3,882,545
White	23,519	3,573,521
White Hispanic	83	24,322
White Non-Hispanic	23,436	3,549,199
Black	2,261	278,412
American Indian	54	5,848
Asian & Pacific Islander	42	24,764
Total Hispanic	101	28,240

These data are from the U.S. Census Bureau and were downloaded from their website at http://www.census.gov/population/www/estimates/countypop.html

Population estimates by place are also available from the Kentucky Population Research website http://cbpa.louisville.edu/ksdc/

**SEED** (Social and Economic Education for Development) is a program of the Kentucky Cooperative Extension Service at the University of Kentucky. Faculty draw on the resources of the Social and Natural Resources Information Laboratory and professional contacts at the University of Kentucky, other agencies, and community programs throughout the country. For more information contact your local Cooperative Extension office or Dr. Richard C. Maurer, SEED, 500 Garrigus Building, University of Kentucky, Lexington, KY 40546 or call (606) 257-7582.



University of Kentucky, College of Agriculture

September, 1999

With the success of the county profiles used in the series "Welfare Reform: By the Numbers," we decided to provide updates through a new series called "Kentucky: By the Numbers." These updates will be provided on an occasional basis as new data become available. Copies are also available online at the Social, Natural and Agricultural Resources Information Laboratory at http://snril.ca.uky.edu

Population Estimates	<u>County</u>	<u>State</u>
Total Population Estimate (1998)	8,052	3,936,499
<b>Population Estimates by Age Group</b> (1997)		
Total Population (1997)	8,012	3,908,124
Ages 0-4 (1997)	308	256,761
Ages 5-17 (1997)	941	704,441
Ages 18-24 (1997)	718	398,738
Ages 25-44 (1997)	2,609	1,196,429
Ages 45-64 (1997)	2,081	862,862
Ages 65 and over (1997)	1,355	488,893
Ages 85 and over (1997)	145	55,480
<b>Population Estimates by Race</b> (1996)		
Total Population (1996)	7,907	3,882,545
White	7,310	3,573,521
White Hispanic	39	24,322
White Non-Hispanic	7,271	3,549,199
Black	548	278,412
American Indian	29	5,848
Asian & Pacific Islander	20	24,764
Total Hispanic	44	28,240

These data are from the U.S. Census Bureau and were downloaded from their website at http://www.census.gov/population/www/estimates/countypop.html

Population estimates by place are also available from the Kentucky Population Research website http://cbpa.louisville.edu/ksdc/

**SEED** (Social and Economic Education for Development) is a program of the Kentucky Cooperative Extension Service at the University of Kentucky. Faculty draw on the resources of the Social and Natural Resources Information Laboratory and professional contacts at the University of Kentucky, other agencies, and community programs throughout the country. For more information contact your local Cooperative Extension office or Dr. Richard C. Maurer, SEED, 500 Garrigus Building, University of Kentucky, Lexington, KY 40546 or call (606) 257-7582.

Social and Economic Education for Development



# KENTUCKY: BY THE NUMBERS ~ Population Update ~

### **McCracken County**



Julie N. Zimmerman, Lori Garkovich, and Scott Samson Rural and Economic Development Programs, Rural Sociology

University of Kentucky, College of Agriculture

September, 1999

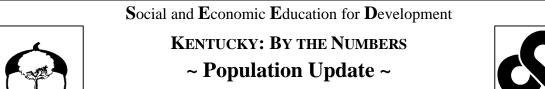
With the success of the county profiles used in the series "Welfare Reform: By the Numbers," we decided to provide updates through a new series called "Kentucky: By the Numbers." These updates will be provided on an occasional basis as new data become available. Copies are also available online at the Social, Natural and Agricultural Resources Information Laboratory at http://snril.ca.uky.edu

Population Estimates	<u>County</u>	<u>State</u>
Total Population Estimate (1998)	64,460	3,936,499
<b>Population Estimates by Age Group</b> (1997)		
Total Population (1997)	64,736	3,908,124
Ages 0-4 (1997)	3,802	256,761
Ages 5-17 (1997)	11,124	704,441
Ages 18-24 (1997)	4,941	398,738
Ages 25-44 (1997)	19,346	1,196,429
Ages 45-64 (1997)	15,120	862,862
Ages 65 and over (1997)	10,403	488,893
Ages 85 and over (1997)	1,185	55,480
<b>Population Estimates by Race</b> (1996)		
Total Population (1996)	64,734	3,882,545
White	57,710	3,573,521
White Hispanic	362	24,322
White Non-Hispanic	57,348	3,549,199
Black	6,663	278,412
American Indian	96	5,848
Asian & Pacific Islander	265	24,764
Total Hispanic	413	28,240

These data are from the U.S. Census Bureau and were downloaded from their website at http://www.census.gov/population/www/estimates/countypop.html

Population estimates by place are also available from the Kentucky Population Research website http://cbpa.louisville.edu/ksdc/

**SEED** (Social and Economic Education for Development) is a program of the Kentucky Cooperative Extension Service at the University of Kentucky. Faculty draw on the resources of the Social and Natural Resources Information Laboratory and professional contacts at the University of Kentucky, other agencies, and community programs throughout the country. For more information contact your local Cooperative Extension office or Dr. Richard C. Maurer, SEED, 500 Garrigus Building, University of Kentucky, Lexington, KY 40546 or call (606) 257-7582.



#### **McCreary County**



Julie N. Zimmerman, Lori Garkovich, and Scott Samson Rural and Economic Development Programs, Rural Sociology

University of Kentucky, College of Agriculture

September, 1999

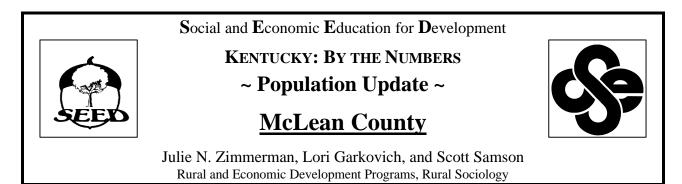
With the success of the county profiles used in the series "Welfare Reform: By the Numbers," we decided to provide updates through a new series called "Kentucky: By the Numbers." These updates will be provided on an occasional basis as new data become available. Copies are also available online at the Social, Natural and Agricultural Resources Information Laboratory at http://snril.ca.uky.edu

Population Estimates	<u>County</u>	<u>State</u>
Total Population Estimate (1998)	16,659	3,936,499
<b>Population Estimates by Age Group</b> (1997)		
Total Population (1997)	16,557	3,908,124
Ages 0-4 (1997)	1,210	256,761
Ages 5-17 (1997)	3,598	704,441
Ages 18-24 (1997)	1,661	398,738
Ages 25-44 (1997)	4,695	1,196,429
Ages 45-64 (1997)	3,546	862,862
Ages 65 and over (1997)	1,847	488,893
Ages 85 and over (1997)	164	55,480
<b>Population Estimates by Race</b> (1996)		
Total Population (1996)	16,568	3,882,545
White	16,442	3,573,521
White Hispanic	27	24,322
White Non-Hispanic	16,415	3,549,199
Black	64	278,412
American Indian	59	5,848
Asian & Pacific Islander	3	24,764
Total Hispanic	28	28,240

These data are from the U.S. Census Bureau and were downloaded from their website at http://www.census.gov/population/www/estimates/countypop.html

Population estimates by place are also available from the Kentucky Population Research website http://cbpa.louisville.edu/ksdc/

**SEED** (Social and Economic Education for Development) is a program of the Kentucky Cooperative Extension Service at the University of Kentucky. Faculty draw on the resources of the Social and Natural Resources Information Laboratory and professional contacts at the University of Kentucky, other agencies, and community programs throughout the country. For more information contact your local Cooperative Extension office or Dr. Richard C. Maurer, SEED, 500 Garrigus Building, University of Kentucky, Lexington, KY 40546 or call (606) 257-7582.



With the success of the county profiles used in the series "Welfare Reform: By the Numbers," we decided to provide updates through a new series called "Kentucky: By the Numbers." These updates will be provided on an occasional basis as new data become available. Copies are also available online at the Social, Natural and Agricultural Resources Information Laboratory at http://snril.ca.uky.edu

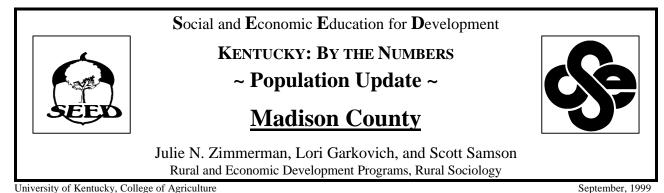
September, 1999

Population Estimates	<u>County</u>	<u>State</u>
Total Population Estimate (1998)	9,845	3,936,499
<b>Population Estimates by Age Group</b> (1997)		
Total Population (1997)	9,701	3,908,124
Ages 0-4 (1997)	561	256,761
Ages 5-17 (1997)	1,718	704,441
Ages 18-24 (1997)	831	398,738
Ages 25-44 (1997)	2,728	1,196,429
Ages 45-64 (1997)	2,344	862,862
Ages 65 and over (1997)	1,519	488,893
Ages 85 and over (1997)	174	55,480
<b>Population Estimates by Race</b> (1996)		
Total Population (1996)	9,718	3,882,545
White	9,660	3,573,521
White Hispanic	17	24,322
White Non-Hispanic	9,643	3,549,199
Black	47	278,412
American Indian	8	5,848
Asian & Pacific Islander	3	24,764
Total Hispanic	17	28,240

These data are from the U.S. Census Bureau and were downloaded from their website at http://www.census.gov/population/www/estimates/countypop.html

Population estimates by place are also available from the Kentucky Population Research website http://cbpa.louisville.edu/ksdc/

**SEED** (Social and Economic Education for Development) is a program of the Kentucky Cooperative Extension Service at the University of Kentucky. Faculty draw on the resources of the Social and Natural Resources Information Laboratory and professional contacts at the University of Kentucky, other agencies, and community programs throughout the country. For more information contact your local Cooperative Extension office or Dr. Richard C. Maurer, SEED, 500 Garrigus Building, University of Kentucky, Lexington, KY 40546 or call (606) 257-7582.



With the success of the county profiles used in the series "Welfare Reform: By the Numbers," we decided to provide updates through a new series called "Kentucky: By the Numbers." These updates will be provided on an occasional basis as new data become available. Copies are also available online at the Social, Natural and Agricultural Resources Information Laboratory at http://snril.ca.uky.edu

Population Estimates	<u>County</u>	<u>State</u>
Total Population Estimate (1998)	66,502	3,936,499
<b>Population Estimates by Age Group</b> (1997)		
Total Population (1997)	65,343	3,908,124
Ages 0-4 (1997)	3,811	256,761
Ages 5-17 (1997)	10,273	704,441
Ages 18-24 (1997)	12,887	398,738
Ages 25-44 (1997)	18,617	1,196,429
Ages 45-64 (1997)	12,961	862,862
Ages 65 and over (1997)	6,794	488,893
Ages 85 and over (1997)	812	55,480
<b>Population Estimates by Race</b> (1996)		
Total Population (1996)	64,232	3,882,545
White	60,309	3,573,521
White Hispanic	240	24,322
White Non-Hispanic	60,069	3,549,199
Black	3,355	278,412
American Indian	89	5,848
Asian & Pacific Islander	479	24,764
Total Hispanic	263	28,240

These data are from the U.S. Census Bureau and were downloaded from their website at http://www.census.gov/population/www/estimates/countypop.html

Population estimates by place are also available from the Kentucky Population Research website http://cbpa.louisville.edu/ksdc/

**SEED** (Social and Economic Education for Development) is a program of the Kentucky Cooperative Extension Service at the University of Kentucky. Faculty draw on the resources of the Social and Natural Resources Information Laboratory and professional contacts at the University of Kentucky, other agencies, and community programs throughout the country. For more information contact your local Cooperative Extension office or Dr. Richard C. Maurer, SEED, 500 Garrigus Building, University of Kentucky, Lexington, KY 40546 or call (606) 257-7582.

Social and Economic Education for Development



# KENTUCKY: BY THE NUMBERS ~ Population Update ~

### **Magoffin County**



Julie N. Zimmerman, Lori Garkovich, and Scott Samson Rural and Economic Development Programs, Rural Sociology

University of Kentucky, College of Agriculture

September, 1999

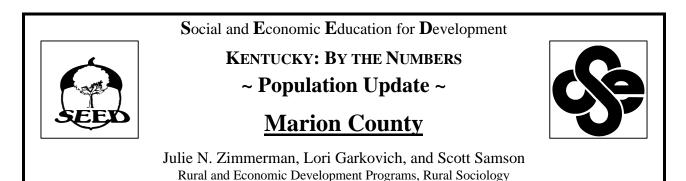
With the success of the county profiles used in the series "Welfare Reform: By the Numbers," we decided to provide updates through a new series called "Kentucky: By the Numbers." These updates will be provided on an occasional basis as new data become available. Copies are also available online at the Social, Natural and Agricultural Resources Information Laboratory at http://snril.ca.uky.edu

Population Estimates	<u>County</u>	<u>State</u>
Total Population Estimate (1998)	13,838	3,936,499
<b>Population Estimates by Age Group</b> (1997)		
Total Population (1997)	13,828	3,908,124
Ages 0-4 (1997)	955	256,761
Ages 5-17 (1997)	3,112	704,441
Ages 18-24 (1997)	1,443	398,738
Ages 25-44 (1997)	4,137	1,196,429
Ages 45-64 (1997)	2,760	862,862
Ages 65 and over (1997)	1,421	488,893
Ages 85 and over (1997)	151	55,480
Population Estimates by Race (1996)		
Total Population (1996)	13,707	3,882,545
White	13,678	3,573,521
White Hispanic	17	24,322
White Non-Hispanic	13,661	3,549,199
Black	4	278,412
American Indian	19	5,848
Asian & Pacific Islander	6	24,764
Total Hispanic	17	28,240

These data are from the U.S. Census Bureau and were downloaded from their website at http://www.census.gov/population/www/estimates/countypop.html

Population estimates by place are also available from the Kentucky Population Research website http://cbpa.louisville.edu/ksdc/

**SEED** (Social and Economic Education for Development) is a program of the Kentucky Cooperative Extension Service at the University of Kentucky. Faculty draw on the resources of the Social and Natural Resources Information Laboratory and professional contacts at the University of Kentucky, other agencies, and community programs throughout the country. For more information contact your local Cooperative Extension office or Dr. Richard C. Maurer, SEED, 500 Garrigus Building, University of Kentucky, Lexington, KY 40546 or call (606) 257-7582.



September, 1999

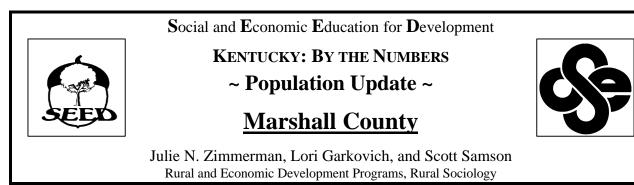
With the success of the county profiles used in the series "Welfare Reform: By the Numbers," we decided to provide updates through a new series called "Kentucky: By the Numbers." These updates will be provided on an occasional basis as new data become available. Copies are also available online at the Social, Natural and Agricultural Resources Information Laboratory at http://snril.ca.uky.edu

Population Estimates	<u>County</u>	<u>State</u>
Total Population Estimate (1998)	17,018	3,936,499
<b>Population Estimates by Age Group</b> (1997)		
Total Population (1997)	16,979	3,908,124
Ages 0-4 (1997)	1,051	256,761
Ages 5-17 (1997)	3,375	704,441
Ages 18-24 (1997)	1,606	398,738
Ages 25-44 (1997)	5,158	1,196,429
Ages 45-64 (1997)	3,561	862,862
Ages 65 and over (1997)	2,228	488,893
Ages 85 and over (1997)	248	55,480
Population Estimates by Race (1996)		
Total Population (1996)	16,944	3,882,545
White	15,361	3,573,521
White Hispanic	43	24,322
White Non-Hispanic	15,318	3,549,199
Black	1,537	278,412
American Indian	19	5,848
Asian & Pacific Islander	27	24,764
Total Hispanic	53	28,240

These data are from the U.S. Census Bureau and were downloaded from their website at http://www.census.gov/population/www/estimates/countypop.html

Population estimates by place are also available from the Kentucky Population Research website http://cbpa.louisville.edu/ksdc/

**SEED** (Social and Economic Education for Development) is a program of the Kentucky Cooperative Extension Service at the University of Kentucky. Faculty draw on the resources of the Social and Natural Resources Information Laboratory and professional contacts at the University of Kentucky, other agencies, and community programs throughout the country. For more information contact your local Cooperative Extension office or Dr. Richard C. Maurer, SEED, 500 Garrigus Building, University of Kentucky, Lexington, KY 40546 or call (606) 257-7582.



With the success of the county profiles used in the series "Welfare Reform: By the Numbers," we decided to provide updates through a new series called "Kentucky: By the Numbers." These updates will be provided on an occasional basis as new data become available. Copies are also available online at the Social, Natural and Agricultural Resources Information Laboratory at http://snril.ca.uky.edu

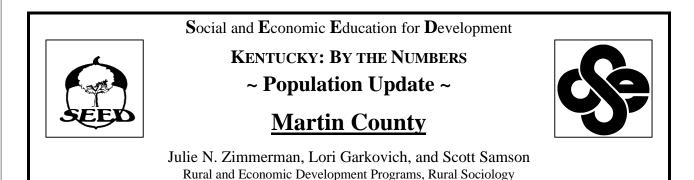
September, 1999

Population Estimates	<u>County</u>	<u>State</u>
Total Population Estimate (1998)	30,312	3,936,499
Population Estimates by Age Group (1997)		
Total Population (1997)	29,832	3,908,124
Ages 0-4 (1997)	1,699	256,761
Ages 5-17 (1997)	4,793	704,441
Ages 18-24 (1997)	2,160	398,738
Ages 25-44 (1997)	8,205	1,196,429
Ages 45-64 (1997)	7,900	862,862
Ages 65 and over (1997)	5,075	488,893
Ages 85 and over (1997)	545	55,480
<b>Population Estimates by Race</b> (1996)		
Total Population (1996)	29,670	3,882,545
White	29,561	3,573,521
White Hispanic	144	24,322
White Non-Hispanic	29,417	3,549,199
Black	12	278,412
American Indian	54	5,848
Asian & Pacific Islander	43	24,764
Total Hispanic	150	28,240

These data are from the U.S. Census Bureau and were downloaded from their website at http://www.census.gov/population/www/estimates/countypop.html

Population estimates by place are also available from the Kentucky Population Research website http://cbpa.louisville.edu/ksdc/

**SEED** (Social and Economic Education for Development) is a program of the Kentucky Cooperative Extension Service at the University of Kentucky. Faculty draw on the resources of the Social and Natural Resources Information Laboratory and professional contacts at the University of Kentucky, other agencies, and community programs throughout the country. For more information contact your local Cooperative Extension office or Dr. Richard C. Maurer, SEED, 500 Garrigus Building, University of Kentucky, Lexington, KY 40546 or call (606) 257-7582.



With the success of the county profiles used in the series "Welfare Reform: By the Numbers," we decided to provide updates through a new series called "Kentucky: By the Numbers." These updates will be provided on an occasional basis as new data become available. Copies are also available online at the Social, Natural and Agricultural Resources Information Laboratory at http://snril.ca.uky.edu

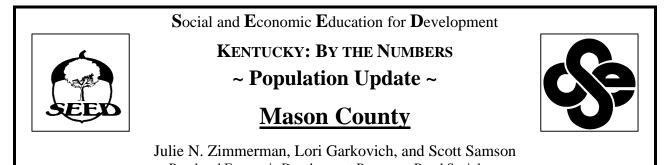
September, 1999

Population Estimates	<u>County</u>	<u>State</u>
Total Population Estimate (1998)	12,120	3,936,499
<b>Population Estimates by Age Group</b> (1997)		
Total Population (1997)	12,231	3,908,124
Ages 0-4 (1997)	915	256,761
Ages 5-17 (1997)	2,756	704,441
Ages 18-24 (1997)	1,236	398,738
Ages 25-44 (1997)	3,817	1,196,429
Ages 45-64 (1997)	2,398	862,862
Ages 65 and over (1997)	1,109	488,893
Ages 85 and over (1997)	111	55,480
Population Estimates by Race (1996)		
Total Population (1996)	12,574	3,882,545
White	12,548	3,573,521
White Hispanic	25	24,322
White Non-Hispanic	12,523	3,549,199
Black	9	278,412
American Indian	8	5,848
Asian & Pacific Islander	9	24,764
Total Hispanic	25	28,240

These data are from the U.S. Census Bureau and were downloaded from their website at http://www.census.gov/population/www/estimates/countypop.html

Population estimates by place are also available from the Kentucky Population Research website http://cbpa.louisville.edu/ksdc/

**SEED** (Social and Economic Education for Development) is a program of the Kentucky Cooperative Extension Service at the University of Kentucky. Faculty draw on the resources of the Social and Natural Resources Information Laboratory and professional contacts at the University of Kentucky, other agencies, and community programs throughout the country. For more information contact your local Cooperative Extension office or Dr. Richard C. Maurer, SEED, 500 Garrigus Building, University of Kentucky, Lexington, KY 40546 or call (606) 257-7582.



University of Kentucky, College of Agriculture

September, 1999

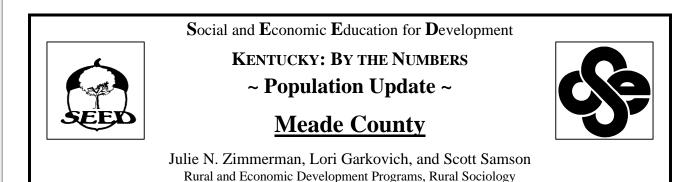
With the success of the county profiles used in the series "Welfare Reform: By the Numbers," we decided to provide updates through a new series called "Kentucky: By the Numbers." These updates will be provided on an occasional basis as new data become available. Copies are also available online at the Social, Natural and Agricultural Resources Information Laboratory at http://snril.ca.uky.edu

Population Estimates	<u>County</u>	<u>State</u>
Total Population Estimate (1998)	17,021	3,936,499
<b>Population Estimates by Age Group</b> (1997)		
Total Population (1997)	16,903	3,908,124
Ages 0-4 (1997)	1,085	256,761
Ages 5-17 (1997)	3,028	704,441
Ages 18-24 (1997)	1,475	398,738
Ages 25-44 (1997)	4,785	1,196,429
Ages 45-64 (1997)	3,856	862,862
Ages 65 and over (1997)	2,674	488,893
Ages 85 and over (1997)	297	55,480
<b>Population Estimates by Race</b> (1996)		
Total Population (1996)	16,925	3,882,545
White	15,551	3,573,521
White Hispanic	94	24,322
White Non-Hispanic	15,457	3,549,199
Black	1,336	278,412
American Indian	10	5,848
Asian & Pacific Islander	28	24,764
Total Hispanic	97	28,240

These data are from the U.S. Census Bureau and were downloaded from their website at http://www.census.gov/population/www/estimates/countypop.html

Population estimates by place are also available from the Kentucky Population Research website http://cbpa.louisville.edu/ksdc/

**SEED** (Social and Economic Education for Development) is a program of the Kentucky Cooperative Extension Service at the University of Kentucky. Faculty draw on the resources of the Social and Natural Resources Information Laboratory and professional contacts at the University of Kentucky, other agencies, and community programs throughout the country. For more information contact your local Cooperative Extension office or Dr. Richard C. Maurer, SEED, 500 Garrigus Building, University of Kentucky, Lexington, KY 40546 or call (606) 257-7582.



With the success of the county profiles used in the series "Welfare Reform: By the Numbers," we decided to provide updates through a new series called "Kentucky: By the Numbers." These updates will be provided on an occasional basis as new data become available. Copies are also available online at the Social, Natural and Agricultural Resources Information Laboratory at http://snril.ca.uky.edu

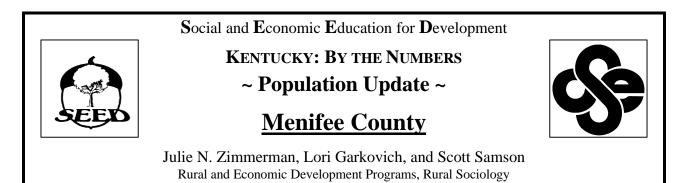
September, 1999

Population Estimates	<u>County</u>	<u>State</u>
Total Population Estimate (1998)	28,809	3,936,499
<b>Population Estimates by Age Group</b> (1997)		
Total Population (1997)	28,140	3,908,124
Ages 0-4 (1997)	2,785	256,761
Ages 5-17 (1997)	6,215	704,441
Ages 18-24 (1997)	2,672	398,738
Ages 25-44 (1997)	9,693	1,196,429
Ages 45-64 (1997)	4,838	862,862
Ages 65 and over (1997)	1,937	488,893
Ages 85 and over (1997)	181	55,480
Population Estimates by Race (1996)		
Total Population (1996)	27,521	3,882,545
White	24,371	3,573,521
White Hispanic	701	24,322
White Non-Hispanic	23,670	3,549,199
Black	2,677	278,412
American Indian	89	5,848
Asian & Pacific Islander	384	24,764
Total Hispanic	790	28,240

These data are from the U.S. Census Bureau and were downloaded from their website at http://www.census.gov/population/www/estimates/countypop.html

Population estimates by place are also available from the Kentucky Population Research website http://cbpa.louisville.edu/ksdc/

**SEED** (Social and Economic Education for Development) is a program of the Kentucky Cooperative Extension Service at the University of Kentucky. Faculty draw on the resources of the Social and Natural Resources Information Laboratory and professional contacts at the University of Kentucky, other agencies, and community programs throughout the country. For more information contact your local Cooperative Extension office or Dr. Richard C. Maurer, SEED, 500 Garrigus Building, University of Kentucky, Lexington, KY 40546 or call (606) 257-7582.



With the success of the county profiles used in the series "Welfare Reform: By the Numbers," we decided to provide updates through a new series called "Kentucky: By the Numbers." These updates will be provided on an occasional basis as new data become available. Copies are also available online at the Social, Natural and Agricultural Resources Information Laboratory at http://snril.ca.uky.edu

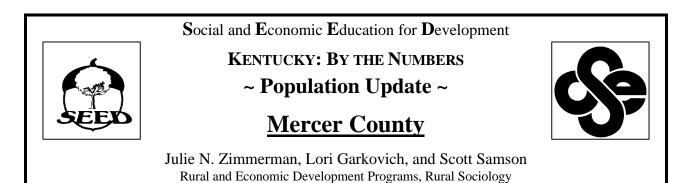
September, 1999

Population Estimates	<u>County</u>	<u>State</u>
Total Population Estimate (1998)	5,736	3,936,499
<b>Population Estimates by Age Group</b> (1997)		
Total Population (1997)	5,620	3,908,124
Ages 0-4 (1997)	361	256,761
Ages 5-17 (1997)	1,110	704,441
Ages 18-24 (1997)	593	398,738
Ages 25-44 (1997)	1,606	1,196,429
Ages 45-64 (1997)	1,264	862,862
Ages 65 and over (1997)	686	488,893
Ages 85 and over (1997)	65	55,480
<b>Population Estimates by Race</b> (1996)		
Total Population (1996)	5,487	3,882,545
White	5,394	3,573,521
White Hispanic	31	24,322
White Non-Hispanic	5,363	3,549,199
Black	83	278,412
American Indian	5	5,848
Asian & Pacific Islander	5	24,764
Total Hispanic	33	28,240

These data are from the U.S. Census Bureau and were downloaded from their website at http://www.census.gov/population/www/estimates/countypop.html

Population estimates by place are also available from the Kentucky Population Research website http://cbpa.louisville.edu/ksdc/

**SEED** (Social and Economic Education for Development) is a program of the Kentucky Cooperative Extension Service at the University of Kentucky. Faculty draw on the resources of the Social and Natural Resources Information Laboratory and professional contacts at the University of Kentucky, other agencies, and community programs throughout the country. For more information contact your local Cooperative Extension office or Dr. Richard C. Maurer, SEED, 500 Garrigus Building, University of Kentucky, Lexington, KY 40546 or call (606) 257-7582.



September, 1999

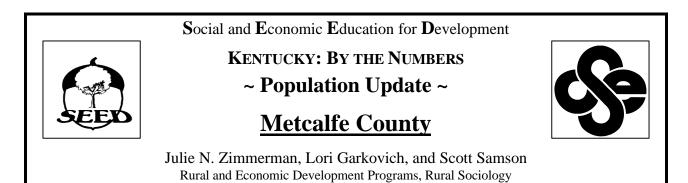
With the success of the county profiles used in the series "Welfare Reform: By the Numbers," we decided to provide updates through a new series called "Kentucky: By the Numbers." These updates will be provided on an occasional basis as new data become available. Copies are also available online at the Social, Natural and Agricultural Resources Information Laboratory at http://snril.ca.uky.edu

Population Estimates	<u>County</u>	<u>State</u>
Total Population Estimate (1998)	20,704	3,936,499
<b>Population Estimates by Age Group</b> (1997)		
Total Population (1997)	20,447	3,908,124
Ages 0-4 (1997)	1,198	256,761
Ages 5-17 (1997)	3,536	704,441
Ages 18-24 (1997)	1,716	398,738
Ages 25-44 (1997)	5,888	1,196,429
Ages 45-64 (1997)	5,053	862,862
Ages 65 and over (1997)	3,056	488,893
Ages 85 and over (1997)	352	55,480
Population Estimates by Race (1996)		
Total Population (1996)	20,302	3,882,545
White	19,278	3,573,521
White Hispanic	96	24,322
White Non-Hispanic	19,182	3,549,199
Black	889	278,412
American Indian	23	5,848
Asian & Pacific Islander	112	24,764
Total Hispanic	111	28,240

These data are from the U.S. Census Bureau and were downloaded from their website at http://www.census.gov/population/www/estimates/countypop.html

Population estimates by place are also available from the Kentucky Population Research website http://cbpa.louisville.edu/ksdc/

**SEED** (Social and Economic Education for Development) is a program of the Kentucky Cooperative Extension Service at the University of Kentucky. Faculty draw on the resources of the Social and Natural Resources Information Laboratory and professional contacts at the University of Kentucky, other agencies, and community programs throughout the country. For more information contact your local Cooperative Extension office or Dr. Richard C. Maurer, SEED, 500 Garrigus Building, University of Kentucky, Lexington, KY 40546 or call (606) 257-7582.



With the success of the county profiles used in the series "Welfare Reform: By the Numbers," we decided to provide updates through a new series called "Kentucky: By the Numbers." These updates will be provided on an occasional basis as new data become available. Copies are also available online at the Social, Natural and Agricultural Resources Information Laboratory at http://snril.ca.uky.edu

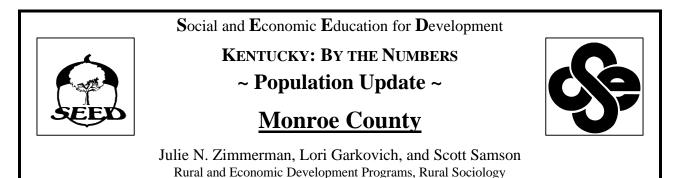
September, 1999

Population Estimates	<u>County</u>	<u>State</u>
Total Population Estimate (1998)	9,561	3,936,499
<b>Population Estimates by Age Group</b> (1997)		
Total Population (1997)	9,470	3,908,124
Ages 0-4 (1997)	564	256,761
Ages 5-17 (1997)	1,649	704,441
Ages 18-24 (1997)	840	398,738
Ages 25-44 (1997)	2,589	1,196,429
Ages 45-64 (1997)	2,324	862,862
Ages 65 and over (1997)	1,504	488,893
Ages 85 and over (1997)	163	55,480
<b>Population Estimates by Race</b> (1996)		
Total Population (1996)	9,357	3,882,545
White	9,099	3,573,521
White Hispanic	36	24,322
White Non-Hispanic	9,063	3,549,199
Black	229	278,412
American Indian	15	5,848
Asian & Pacific Islander	14	24,764
Total Hispanic	36	28,240

These data are from the U.S. Census Bureau and were downloaded from their website at http://www.census.gov/population/www/estimates/countypop.html

Population estimates by place are also available from the Kentucky Population Research website http://cbpa.louisville.edu/ksdc/

**SEED** (Social and Economic Education for Development) is a program of the Kentucky Cooperative Extension Service at the University of Kentucky. Faculty draw on the resources of the Social and Natural Resources Information Laboratory and professional contacts at the University of Kentucky, other agencies, and community programs throughout the country. For more information contact your local Cooperative Extension office or Dr. Richard C. Maurer, SEED, 500 Garrigus Building, University of Kentucky, Lexington, KY 40546 or call (606) 257-7582.



September, 1999

With the success of the county profiles used in the series "Welfare Reform: By the Numbers," we decided to provide updates through a new series called "Kentucky: By the Numbers." These updates will be provided on an occasional basis as new data become available. Copies are also available online at the Social, Natural and Agricultural Resources Information Laboratory at http://snril.ca.uky.edu

Population Estimates	<u>County</u>	<u>State</u>
Total Population Estimate (1998)	11,201	3,936,499
<b>Population Estimates by Age Group</b> (1997)		
Total Population (1997)	11,223	3,908,124
Ages 0-4 (1997)	668	256,761
Ages 5-17 (1997)	1,944	704,441
Ages 18-24 (1997)	948	398,738
Ages 25-44 (1997)	3,088	1,196,429
Ages 45-64 (1997)	2,775	862,862
Ages 65 and over (1997)	1,800	488,893
Ages 85 and over (1997)	178	55,480
<b>Population Estimates by Race</b> (1996)		
Total Population (1996)	11,358	3,882,545
White	10,974	3,573,521
White Hispanic	72	24,322
White Non-Hispanic	10,902	3,549,199
Black	359	278,412
American Indian	9	5,848
Asian & Pacific Islander	16	24,764
Total Hispanic	76	28,240

These data are from the U.S. Census Bureau and were downloaded from their website at http://www.census.gov/population/www/estimates/countypop.html

Population estimates by place are also available from the Kentucky Population Research website http://cbpa.louisville.edu/ksdc/

**SEED** (Social and Economic Education for Development) is a program of the Kentucky Cooperative Extension Service at the University of Kentucky. Faculty draw on the resources of the Social and Natural Resources Information Laboratory and professional contacts at the University of Kentucky, other agencies, and community programs throughout the country. For more information contact your local Cooperative Extension office or Dr. Richard C. Maurer, SEED, 500 Garrigus Building, University of Kentucky, Lexington, KY 40546 or call (606) 257-7582.

Social and Economic Education for Development



# KENTUCKY: BY THE NUMBERS ~ Population Update ~

### **Montgomery County**



Julie N. Zimmerman, Lori Garkovich, and Scott Samson Rural and Economic Development Programs, Rural Sociology

University of Kentucky, College of Agriculture

September, 1999

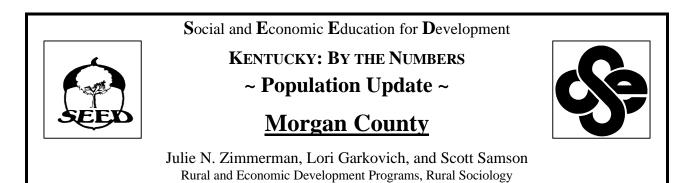
With the success of the county profiles used in the series "Welfare Reform: By the Numbers," we decided to provide updates through a new series called "Kentucky: By the Numbers." These updates will be provided on an occasional basis as new data become available. Copies are also available online at the Social, Natural and Agricultural Resources Information Laboratory at http://snril.ca.uky.edu

Population Estimates	<u>County</u>	<u>State</u>
Total Population Estimate (1998)	20,932	3,936,499
<b>Population Estimates by Age Group</b> (1997)		
Total Population (1997)	20,778	3,908,124
Ages 0-4 (1997)	1,270	256,761
Ages 5-17 (1997)	3,924	704,441
Ages 18-24 (1997)	1,889	398,738
Ages 25-44 (1997)	6,260	1,196,429
Ages 45-64 (1997)	4,760	862,862
Ages 65 and over (1997)	2,675	488,893
Ages 85 and over (1997)	300	55,480
<b>Population Estimates by Race</b> (1996)		
Total Population (1996)	20,516	3,882,545
White	19,576	3,573,521
White Hispanic	59	24,322
White Non-Hispanic	19,517	3,549,199
Black	899	278,412
American Indian	19	5,848
Asian & Pacific Islander	22	24,764
Total Hispanic	66	28,240

These data are from the U.S. Census Bureau and were downloaded from their website at http://www.census.gov/population/www/estimates/countypop.html

Population estimates by place are also available from the Kentucky Population Research website http://cbpa.louisville.edu/ksdc/

**SEED** (Social and Economic Education for Development) is a program of the Kentucky Cooperative Extension Service at the University of Kentucky. Faculty draw on the resources of the Social and Natural Resources Information Laboratory and professional contacts at the University of Kentucky, other agencies, and community programs throughout the country. For more information contact your local Cooperative Extension office or Dr. Richard C. Maurer, SEED, 500 Garrigus Building, University of Kentucky, Lexington, KY 40546 or call (606) 257-7582.



With the success of the county profiles used in the series "Welfare Reform: By the Numbers," we decided to provide updates through a new series called "Kentucky: By the Numbers." These updates will be provided on an occasional basis as new data become available. Copies are also available online at the Social, Natural and Agricultural Resources Information Laboratory at http://snril.ca.uky.edu

September, 1999

Population Estimates	<u>County</u>	<u>State</u>
Total Population Estimate (1998)	13,559	3,936,499
<b>Population Estimates by Age Group</b> (1997)		
Total Population (1997)	13,480	3,908,124
Ages 0-4 (1997)	803	256,761
Ages 5-17 (1997)	2,496	704,441
Ages 18-24 (1997)	1,210	398,738
Ages 25-44 (1997)	4,434	1,196,429
Ages 45-64 (1997)	2,905	862,862
Ages 65 and over (1997)	1,632	488,893
Ages 85 and over (1997)	185	55,480
<b>Population Estimates by Race</b> (1996)		
Total Population (1996)	13,383	3,882,545
White	13,041	3,573,521
White Hispanic	54	24,322
White Non-Hispanic	12,987	3,549,199
Black	322	278,412
American Indian	12	5,848
Asian & Pacific Islander	8	24,764
Total Hispanic	55	28,240

These data are from the U.S. Census Bureau and were downloaded from their website at http://www.census.gov/population/www/estimates/countypop.html

Population estimates by place are also available from the Kentucky Population Research website http://cbpa.louisville.edu/ksdc/

**SEED** (Social and Economic Education for Development) is a program of the Kentucky Cooperative Extension Service at the University of Kentucky. Faculty draw on the resources of the Social and Natural Resources Information Laboratory and professional contacts at the University of Kentucky, other agencies, and community programs throughout the country. For more information contact your local Cooperative Extension office or Dr. Richard C. Maurer, SEED, 500 Garrigus Building, University of Kentucky, Lexington, KY 40546 or call (606) 257-7582.