

Julie N. Zimmerman, Lori Garkovich, and Scott Samson Rural and Economic Development Programs, Rural Sociology

University of Kentucky, College of Agriculture

September, 1999

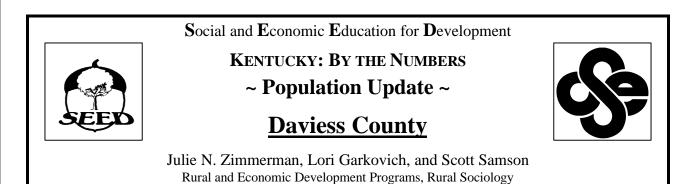
With the success of the county profiles used in the series "Welfare Reform: By the Numbers," we decided to provide updates through a new series called "Kentucky: By the Numbers." These updates will be provided on an occasional basis as new data become available. Copies are also available online at the Social, Natural and Agricultural Resources Information Laboratory at http://snril.ca.uky.edu

Population Estimates	<u>County</u>	<u>State</u>
Total Population Estimate (1998)	6,828	3,936,499
<b>Population Estimates by Age Group</b> (1997)		
Total Population (1997)	6,876	3,908,124
Ages 0-4 (1997)	416	256,761
Ages 5-17 (1997)	1,124	704,441
Ages 18-24 (1997)	551	398,738
Ages 25-44 (1997)	1,827	1,196,429
Ages 45-64 (1997)	1,716	862,862
Ages 65 and over (1997)	1,242	488,893
Ages 85 and over (1997)	138	55,480
<b>Population Estimates by Race</b> (1996)		
Total Population (1996)	6,932	3,882,545
White	6,592	3,573,521
White Hispanic	26	24,322
White Non-Hispanic	6,566	3,549,199
Black	323	278,412
American Indian	12	5,848
Asian & Pacific Islander	5	24,764
Total Hispanic	29	28,240

These data are from the U.S. Census Bureau and were downloaded from their website at http://www.census.gov/population/www/estimates/countypop.html

Population estimates by place are also available from the Kentucky Population Research website http://cbpa.louisville.edu/ksdc/

**SEED** (Social and Economic Education for Development) is a program of the Kentucky Cooperative Extension Service at the University of Kentucky. Faculty draw on the resources of the Social and Natural Resources Information Laboratory and professional contacts at the University of Kentucky, other agencies, and community programs throughout the country. For more information contact your local Cooperative Extension office or Dr. Richard C. Maurer, SEED, 500 Garrigus Building, University of Kentucky, Lexington, KY 40546 or call (606) 257-7582.



September, 1999

With the success of the county profiles used in the series "Welfare Reform: By the Numbers," we decided to provide updates through a new series called "Kentucky: By the Numbers." These updates will be provided on an occasional basis as new data become available. Copies are also available online at the Social, Natural and Agricultural Resources Information Laboratory at http://snril.ca.uky.edu

Population Estimates	<u>County</u>	<u>State</u>
Total Population Estimate (1998)	91,139	3,936,499
<b>Population Estimates by Age Group</b> (1997)		
Total Population (1997)	91,011	3,908,124
Ages 0-4 (1997)	6,444	256,761
Ages 5-17 (1997)	16,964	704,441
Ages 18-24 (1997)	8,352	398,738
Ages 25-44 (1997)	27,026	1,196,429
Ages 45-64 (1997)	20,640	862,862
Ages 65 and over (1997)	11,585	488,893
Ages 85 and over (1997)	1,259	55,480
Population Estimates by Race (1996)		
Total Population (1996)	90,689	3,882,545
White	86,381	3,573,521
White Hispanic	369	24,322
White Non-Hispanic	86,012	3,549,199
Black	3,883	278,412
American Indian	117	5,848
Asian & Pacific Islander	308	24,764
Total Hispanic	409	28,240

These data are from the U.S. Census Bureau and were downloaded from their website at http://www.census.gov/population/www/estimates/countypop.html

Population estimates by place are also available from the Kentucky Population Research website http://cbpa.louisville.edu/ksdc/

**SEED** (Social and Economic Education for Development) is a program of the Kentucky Cooperative Extension Service at the University of Kentucky. Faculty draw on the resources of the Social and Natural Resources Information Laboratory and professional contacts at the University of Kentucky, other agencies, and community programs throughout the country. For more information contact your local Cooperative Extension office or Dr. Richard C. Maurer, SEED, 500 Garrigus Building, University of Kentucky, Lexington, KY 40546 or call (606) 257-7582.

Social and Economic Education for Development



# KENTUCKY: BY THE NUMBERS ~ Population Update ~

#### **Edmonson County**



Julie N. Zimmerman, Lori Garkovich, and Scott Samson Rural and Economic Development Programs, Rural Sociology

University of Kentucky, College of Agriculture

September, 1999

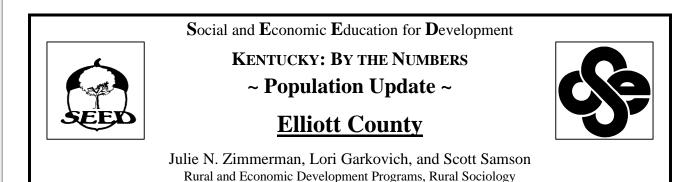
With the success of the county profiles used in the series "Welfare Reform: By the Numbers," we decided to provide updates through a new series called "Kentucky: By the Numbers." These updates will be provided on an occasional basis as new data become available. Copies are also available online at the Social, Natural and Agricultural Resources Information Laboratory at http://snril.ca.uky.edu

Population Estimates	<u>County</u>	<u>State</u>
Total Population Estimate (1998)	11,353	3,936,499
<b>Population Estimates by Age Group</b> (1997)		
Total Population (1997)	11,135	3,908,124
Ages 0-4 (1997)	670	256,761
Ages 5-17 (1997)	2,087	704,441
Ages 18-24 (1997)	1,042	398,738
Ages 25-44 (1997)	2,956	1,196,429
Ages 45-64 (1997)	2,873	862,862
Ages 65 and over (1997)	1,507	488,893
Ages 85 and over (1997)	139	55,480
Population Estimates by Race (1996)		
Total Population (1996)	10,999	3,882,545
White	10,804	3,573,521
White Hispanic	26	24,322
White Non-Hispanic	10,778	3,549,199
Black	169	278,412
American Indian	19	5,848
Asian & Pacific Islander	7	24,764
Total Hispanic	32	28,240

These data are from the U.S. Census Bureau and were downloaded from their website at http://www.census.gov/population/www/estimates/countypop.html

Population estimates by place are also available from the Kentucky Population Research website http://cbpa.louisville.edu/ksdc/

**SEED** (Social and Economic Education for Development) is a program of the Kentucky Cooperative Extension Service at the University of Kentucky. Faculty draw on the resources of the Social and Natural Resources Information Laboratory and professional contacts at the University of Kentucky, other agencies, and community programs throughout the country. For more information contact your local Cooperative Extension office or Dr. Richard C. Maurer, SEED, 500 Garrigus Building, University of Kentucky, Lexington, KY 40546 or call (606) 257-7582.



With the success of the county profiles used in the series "Welfare Reform: By the Numbers," we decided to provide updates through a new series called "Kentucky: By the Numbers." These updates will be provided on an occasional basis as new data become available. Copies are also available online at the Social, Natural and Agricultural Resources Information Laboratory at http://snril.ca.uky.edu

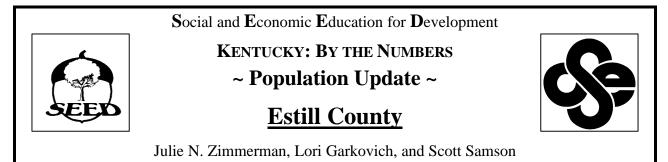
September, 1999

Population Estimates	<u>County</u>	<u>State</u>
Total Population Estimate (1998)	6,602	3,936,499
<b>Population Estimates by Age Group</b> (1997)		
Total Population (1997)	6,540	3,908,124
Ages 0-4 (1997)	445	256,761
Ages 5-17 (1997)	1,361	704,441
Ages 18-24 (1997)	620	398,738
Ages 25-44 (1997)	1,870	1,196,429
Ages 45-64 (1997)	1,418	862,862
Ages 65 and over (1997)	826	488,893
Ages 85 and over (1997)	100	55,480
<b>Population Estimates by Race</b> (1996)		
Total Population (1996)	6,561	3,882,545
White	6,556	3,573,521
White Hispanic	18	24,322
White Non-Hispanic	6,538	3,549,199
Black	2	278,412
American Indian	3	5,848
Asian & Pacific Islander	-	24,764
Total Hispanic	18	28,240

These data are from the U.S. Census Bureau and were downloaded from their website at http://www.census.gov/population/www/estimates/countypop.html

Population estimates by place are also available from the Kentucky Population Research website http://cbpa.louisville.edu/ksdc/

**SEED** (Social and Economic Education for Development) is a program of the Kentucky Cooperative Extension Service at the University of Kentucky. Faculty draw on the resources of the Social and Natural Resources Information Laboratory and professional contacts at the University of Kentucky, other agencies, and community programs throughout the country. For more information contact your local Cooperative Extension office or Dr. Richard C. Maurer, SEED, 500 Garrigus Building, University of Kentucky, Lexington, KY 40546 or call (606) 257-7582.



Rural and Economic Development Programs, Rural Sociology

University of Kentucky, College of Agriculture

September, 1999

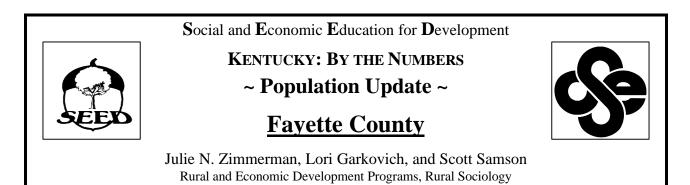
With the success of the county profiles used in the series "Welfare Reform: By the Numbers," we decided to provide updates through a new series called "Kentucky: By the Numbers." These updates will be provided on an occasional basis as new data become available. Copies are also available online at the Social, Natural and Agricultural Resources Information Laboratory at http://snril.ca.uky.edu

Population Estimates	<u>County</u>	<u>State</u>
Total Population Estimate (1998)	15,588	3,936,499
<b>Population Estimates by Age Group</b> (1997)		
Total Population (1997)	15,487	3,908,124
Ages 0-4 (1997)	940	256,761
Ages 5-17 (1997)	2,970	704,441
Ages 18-24 (1997)	1,542	398,738
Ages 25-44 (1997)	4,351	1,196,429
Ages 45-64 (1997)	3,557	862,862
Ages 65 and over (1997)	2,127	488,893
Ages 85 and over (1997)	333	55,480
<b>Population Estimates by Race</b> (1996)		
Total Population (1996)	15,502	3,882,545
White	15,476	3,573,521
White Hispanic	57	24,322
White Non-Hispanic	15,419	3,549,199
Black	15	278,412
American Indian	7	5,848
Asian & Pacific Islander	4	24,764
Total Hispanic	57	28,240

These data are from the U.S. Census Bureau and were downloaded from their website at http://www.census.gov/population/www/estimates/countypop.html

Population estimates by place are also available from the Kentucky Population Research website http://cbpa.louisville.edu/ksdc/

**SEED** (Social and Economic Education for Development) is a program of the Kentucky Cooperative Extension Service at the University of Kentucky. Faculty draw on the resources of the Social and Natural Resources Information Laboratory and professional contacts at the University of Kentucky, other agencies, and community programs throughout the country. For more information contact your local Cooperative Extension office or Dr. Richard C. Maurer, SEED, 500 Garrigus Building, University of Kentucky, Lexington, KY 40546 or call (606) 257-7582.



With the success of the county profiles used in the series "Welfare Reform: By the Numbers," we decided to provide updates through a new series called "Kentucky: By the Numbers." These updates will be provided on an occasional basis as new data become available. Copies are also available online at the Social, Natural and Agricultural Resources Information Laboratory at http://snril.ca.uky.edu

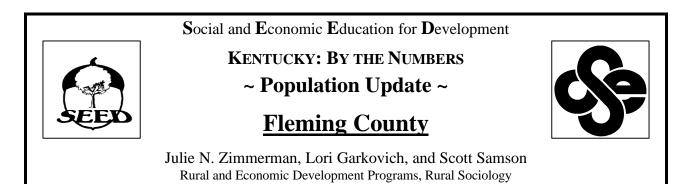
September, 1999

Population Estimates	<u>County</u>	<u>State</u>
Total Population Estimate (1998)	241,749	3,936,499
<b>Population Estimates by Age Group</b> (1997)		
Total Population (1997)	239,874	3,908,124
Ages 0-4 (1997)	15,722	256,761
Ages 5-17 (1997)	35,699	704,441
Ages 18-24 (1997)	33,663	398,738
Ages 25-44 (1997)	84,301	1,196,429
Ages 45-64 (1997)	47,042	862,862
Ages 65 and over (1997)	23,447	488,893
Ages 85 and over (1997)	2,785	55,480
<b>Population Estimates by Race</b> (1996)		
Total Population (1996)	238,888	3,882,545
White	200,709	3,573,521
White Hispanic	2,925	24,322
White Non-Hispanic	197,784	3,549,199
Black	32,617	278,412
American Indian	381	5,848
Asian & Pacific Islander	5,181	24,764
Total Hispanic	3,405	28,240

These data are from the U.S. Census Bureau and were downloaded from their website at http://www.census.gov/population/www/estimates/countypop.html

Population estimates by place are also available from the Kentucky Population Research website http://cbpa.louisville.edu/ksdc/

**SEED** (Social and Economic Education for Development) is a program of the Kentucky Cooperative Extension Service at the University of Kentucky. Faculty draw on the resources of the Social and Natural Resources Information Laboratory and professional contacts at the University of Kentucky, other agencies, and community programs throughout the country. For more information contact your local Cooperative Extension office or Dr. Richard C. Maurer, SEED, 500 Garrigus Building, University of Kentucky, Lexington, KY 40546 or call (606) 257-7582.



With the success of the county profiles used in the series "Welfare Reform: By the Numbers," we decided to provide updates through a new series called "Kentucky: By the Numbers." These updates will be provided on an occasional basis as new data become available. Copies are also available online at the Social, Natural and Agricultural Resources Information Laboratory at http://snril.ca.uky.edu

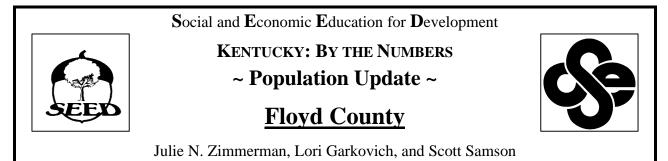
September, 1999

Population Estimates	<u>County</u>	<u>State</u>
Total Population Estimate (1998)	13,441	3,936,499
<b>Population Estimates by Age Group</b> (1997)		
Total Population (1997)	13,200	3,908,124
Ages 0-4 (1997)	819	256,761
Ages 5-17 (1997)	2,344	704,441
Ages 18-24 (1997)	1,220	398,738
Ages 25-44 (1997)	3,714	1,196,429
Ages 45-64 (1997)	3,039	862,862
Ages 65 and over (1997)	2,064	488,893
Ages 85 and over (1997)	290	55,480
<b>Population Estimates by Race</b> (1996)		
Total Population (1996)	13,125	3,882,545
White	12,876	3,573,521
White Hispanic	75	24,322
White Non-Hispanic	12,801	3,549,199
Black	234	278,412
American Indian	4	5,848
Asian & Pacific Islander	11	24,764
Total Hispanic	75	28,240

These data are from the U.S. Census Bureau and were downloaded from their website at http://www.census.gov/population/www/estimates/countypop.html

Population estimates by place are also available from the Kentucky Population Research website http://cbpa.louisville.edu/ksdc/

**SEED** (Social and Economic Education for Development) is a program of the Kentucky Cooperative Extension Service at the University of Kentucky. Faculty draw on the resources of the Social and Natural Resources Information Laboratory and professional contacts at the University of Kentucky, other agencies, and community programs throughout the country. For more information contact your local Cooperative Extension office or Dr. Richard C. Maurer, SEED, 500 Garrigus Building, University of Kentucky, Lexington, KY 40546 or call (606) 257-7582.



Julie N. Zimmerman, Lori Garkovich, and Scott Samson Rural and Economic Development Programs, Rural Sociology

University of Kentucky, College of Agriculture

September, 1999

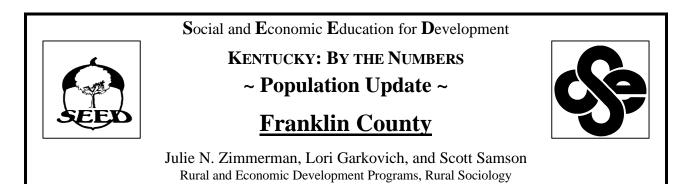
With the success of the county profiles used in the series "Welfare Reform: By the Numbers," we decided to provide updates through a new series called "Kentucky: By the Numbers." These updates will be provided on an occasional basis as new data become available. Copies are also available online at the Social, Natural and Agricultural Resources Information Laboratory at http://snril.ca.uky.edu

Population Estimates	<u>County</u>	<u>State</u>
Total Population Estimate (1998)	43,340	3,936,499
<b>Population Estimates by Age Group</b> (1997)		
Total Population (1997)	43,343	3,908,124
Ages 0-4 (1997)	2,978	256,761
Ages 5-17 (1997)	8,979	704,441
Ages 18-24 (1997)	4,103	398,738
Ages 25-44 (1997)	13,123	1,196,429
Ages 45-64 (1997)	9,195	862,862
Ages 65 and over (1997)	4,965	488,893
Ages 85 and over (1997)	522	55,480
<b>Population Estimates by Race</b> (1996)		
Total Population (1996)	43,539	3,882,545
White	43,017	3,573,521
White Hispanic	146	24,322
White Non-Hispanic	42,871	3,549,199
Black	387	278,412
American Indian	33	5,848
Asian & Pacific Islander	102	24,764
Total Hispanic	166	28,240

These data are from the U.S. Census Bureau and were downloaded from their website at http://www.census.gov/population/www/estimates/countypop.html

Population estimates by place are also available from the Kentucky Population Research website http://cbpa.louisville.edu/ksdc/

**SEED** (Social and Economic Education for Development) is a program of the Kentucky Cooperative Extension Service at the University of Kentucky. Faculty draw on the resources of the Social and Natural Resources Information Laboratory and professional contacts at the University of Kentucky, other agencies, and community programs throughout the country. For more information contact your local Cooperative Extension office or Dr. Richard C. Maurer, SEED, 500 Garrigus Building, University of Kentucky, Lexington, KY 40546 or call (606) 257-7582.



With the success of the county profiles used in the series "Welfare Reform: By the Numbers," we decided to provide updates through a new series called "Kentucky: By the Numbers." These updates will be provided on an occasional basis as new data become available. Copies are also available online at the Social, Natural and Agricultural Resources Information Laboratory at http://snril.ca.uky.edu

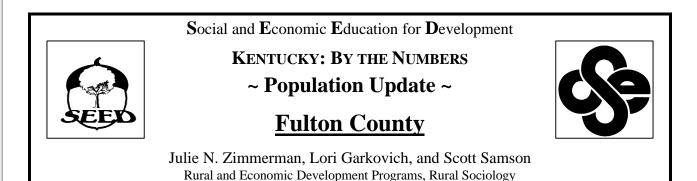
September, 1999

Population Estimates	<u>County</u>	<u>State</u>
Total Population Estimate (1998)	46,438	3,936,499
<b>Population Estimates by Age Group</b> (1997)		
Total Population (1997)	46,226	3,908,124
Ages 0-4 (1997)	2,787	256,761
Ages 5-17 (1997)	7,654	704,441
Ages 18-24 (1997)	4,723	398,738
Ages 25-44 (1997)	14,856	1,196,429
Ages 45-64 (1997)	10,741	862,862
Ages 65 and over (1997)	5,465	488,893
Ages 85 and over (1997)	529	55,480
<b>Population Estimates by Race</b> (1996)		
Total Population (1996)	46,067	3,882,545
White	41,839	3,573,521
White Hispanic	168	24,322
White Non-Hispanic	41,671	3,549,199
Black	3,841	278,412
American Indian	76	5,848
Asian & Pacific Islander	311	24,764
Total Hispanic	234	28,240

These data are from the U.S. Census Bureau and were downloaded from their website at http://www.census.gov/population/www/estimates/countypop.html

Population estimates by place are also available from the Kentucky Population Research website http://cbpa.louisville.edu/ksdc/

**SEED** (Social and Economic Education for Development) is a program of the Kentucky Cooperative Extension Service at the University of Kentucky. Faculty draw on the resources of the Social and Natural Resources Information Laboratory and professional contacts at the University of Kentucky, other agencies, and community programs throughout the country. For more information contact your local Cooperative Extension office or Dr. Richard C. Maurer, SEED, 500 Garrigus Building, University of Kentucky, Lexington, KY 40546 or call (606) 257-7582.



With the success of the county profiles used in the series "Welfare Reform: By the Numbers," we decided to provide updates through a new series called "Kentucky: By the Numbers." These updates will be provided on an occasional basis as new data become available. Copies are also available online at the Social, Natural and Agricultural Resources Information Laboratory at http://snril.ca.uky.edu

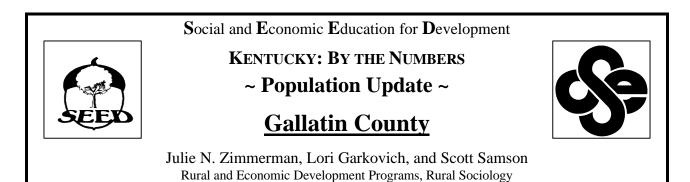
September, 1999

Population Estimates	<u>County</u>	<u>State</u>
Total Population Estimate (1998)	7,542	3,936,499
<b>Population Estimates by Age Group</b> (1997)		
Total Population (1997)	7,630	3,908,124
Ages 0-4 (1997)	443	256,761
Ages 5-17 (1997)	1,357	704,441
Ages 18-24 (1997)	643	398,738
Ages 25-44 (1997)	1,938	1,196,429
Ages 45-64 (1997)	1,710	862,862
Ages 65 and over (1997)	1,539	488,893
Ages 85 and over (1997)	235	55,480
<b>Population Estimates by Race</b> (1996)		
Total Population (1996)	7,750	3,882,545
White	6,236	3,573,521
White Hispanic	20	24,322
White Non-Hispanic	6,216	3,549,199
Black	1,485	278,412
American Indian	11	5,848
Asian & Pacific Islander	18	24,764
Total Hispanic	27	28,240

These data are from the U.S. Census Bureau and were downloaded from their website at http://www.census.gov/population/www/estimates/countypop.html

Population estimates by place are also available from the Kentucky Population Research website http://cbpa.louisville.edu/ksdc/

**SEED** (Social and Economic Education for Development) is a program of the Kentucky Cooperative Extension Service at the University of Kentucky. Faculty draw on the resources of the Social and Natural Resources Information Laboratory and professional contacts at the University of Kentucky, other agencies, and community programs throughout the country. For more information contact your local Cooperative Extension office or Dr. Richard C. Maurer, SEED, 500 Garrigus Building, University of Kentucky, Lexington, KY 40546 or call (606) 257-7582.



With the success of the county profiles used in the series "Welfare Reform: By the Numbers," we decided to provide updates through a new series called "Kentucky: By the Numbers." These updates will be provided on an occasional basis as new data become available. Copies are also available online at the Social, Natural and Agricultural Resources Information Laboratory at http://snril.ca.uky.edu

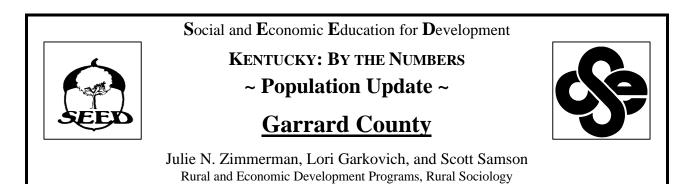
September, 1999

Population Estimates	<u>County</u>	<u>State</u>
Total Population Estimate (1998)	7,182	3,936,499
<b>Population Estimates by Age Group</b> (1997)		
Total Population (1997)	6,771	3,908,124
Ages 0-4 (1997)	502	256,761
Ages 5-17 (1997)	1,307	704,441
Ages 18-24 (1997)	608	398,738
Ages 25-44 (1997)	1,994	1,196,429
Ages 45-64 (1997)	1,529	862,862
Ages 65 and over (1997)	831	488,893
Ages 85 and over (1997)	115	55,480
Population Estimates by Race (1996)		
Total Population (1996)	6,431	3,882,545
White	6,297	3,573,521
White Hispanic	12	24,322
White Non-Hispanic	6,285	3,549,199
Black	116	278,412
American Indian	6	5,848
Asian & Pacific Islander	12	24,764
Total Hispanic	12	28,240

These data are from the U.S. Census Bureau and were downloaded from their website at http://www.census.gov/population/www/estimates/countypop.html

Population estimates by place are also available from the Kentucky Population Research website http://cbpa.louisville.edu/ksdc/

**SEED** (Social and Economic Education for Development) is a program of the Kentucky Cooperative Extension Service at the University of Kentucky. Faculty draw on the resources of the Social and Natural Resources Information Laboratory and professional contacts at the University of Kentucky, other agencies, and community programs throughout the country. For more information contact your local Cooperative Extension office or Dr. Richard C. Maurer, SEED, 500 Garrigus Building, University of Kentucky, Lexington, KY 40546 or call (606) 257-7582.



With the success of the county profiles used in the series "Welfare Reform: By the Numbers," we decided to provide updates through a new series called "Kentucky: By the Numbers." These updates will be provided on an occasional basis as new data become available. Copies are also available online at the Social, Natural and Agricultural Resources Information Laboratory at http://snril.ca.uky.edu

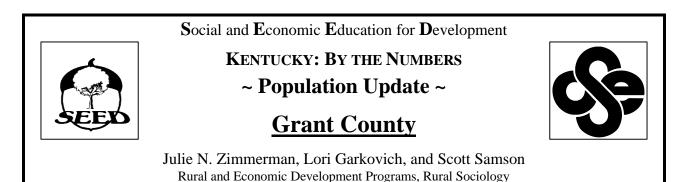
September, 1999

Population Estimates	<u>County</u>	State
Total Population Estimate (1998)	13,916	3,936,499
<b>Population Estimates by Age Group</b> (1997)		
Total Population (1997)	13,670	3,908,124
Ages 0-4 (1997)	794	256,761
Ages 5-17 (1997)	2,304	704,441
Ages 18-24 (1997)	1,124	398,738
Ages 25-44 (1997)	3,960	1,196,429
Ages 45-64 (1997)	3,401	862,862
Ages 65 and over (1997)	2,087	488,893
Ages 85 and over (1997)	256	55,480
<b>Population Estimates by Race</b> (1996)		
Total Population (1996)	13,250	3,882,545
White	12,702	3,573,521
White Hispanic	47	24,322
White Non-Hispanic	12,655	3,549,199
Black	518	278,412
American Indian	16	5,848
Asian & Pacific Islander	14	24,764
Total Hispanic	48	28,240

These data are from the U.S. Census Bureau and were downloaded from their website at http://www.census.gov/population/www/estimates/countypop.html

Population estimates by place are also available from the Kentucky Population Research website http://cbpa.louisville.edu/ksdc/

**SEED** (Social and Economic Education for Development) is a program of the Kentucky Cooperative Extension Service at the University of Kentucky. Faculty draw on the resources of the Social and Natural Resources Information Laboratory and professional contacts at the University of Kentucky, other agencies, and community programs throughout the country. For more information contact your local Cooperative Extension office or Dr. Richard C. Maurer, SEED, 500 Garrigus Building, University of Kentucky, Lexington, KY 40546 or call (606) 257-7582.



September, 1999

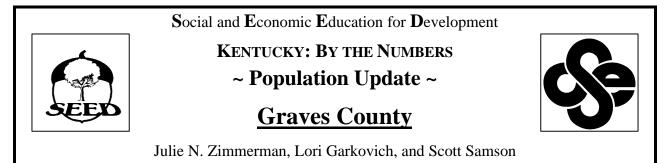
With the success of the county profiles used in the series "Welfare Reform: By the Numbers," we decided to provide updates through a new series called "Kentucky: By the Numbers." These updates will be provided on an occasional basis as new data become available. Copies are also available online at the Social, Natural and Agricultural Resources Information Laboratory at http://snril.ca.uky.edu

Population Estimates	<u>County</u>	<u>State</u>
Total Population Estimate (1998)	20,347	3,936,499
<b>Population Estimates by Age Group</b> (1997)		
Total Population (1997)	19,828	3,908,124
Ages 0-4 (1997)	1,405	256,761
Ages 5-17 (1997)	4,025	704,441
Ages 18-24 (1997)	1,845	398,738
Ages 25-44 (1997)	5,780	1,196,429
Ages 45-64 (1997)	4,511	862,862
Ages 65 and over (1997)	2,262	488,893
Ages 85 and over (1997)	215	55,480
<b>Population Estimates by Race</b> (1996)		
Total Population (1996)	19,345	3,882,545
White	19,249	3,573,521
White Hispanic	49	24,322
White Non-Hispanic	19,200	3,549,199
Black	55	278,412
American Indian	10	5,848
Asian & Pacific Islander	31	24,764
Total Hispanic	52	28,240

These data are from the U.S. Census Bureau and were downloaded from their website at http://www.census.gov/population/www/estimates/countypop.html

Population estimates by place are also available from the Kentucky Population Research website http://cbpa.louisville.edu/ksdc/

**SEED** (Social and Economic Education for Development) is a program of the Kentucky Cooperative Extension Service at the University of Kentucky. Faculty draw on the resources of the Social and Natural Resources Information Laboratory and professional contacts at the University of Kentucky, other agencies, and community programs throughout the country. For more information contact your local Cooperative Extension office or Dr. Richard C. Maurer, SEED, 500 Garrigus Building, University of Kentucky, Lexington, KY 40546 or call (606) 257-7582.



Julie N. Zimmerman, Lori Garkovich, and Scott Samso Rural and Economic Development Programs, Rural Sociology

University of Kentucky, College of Agriculture

September, 1999

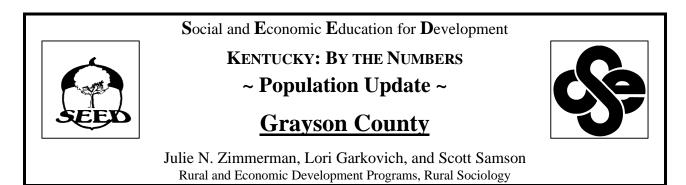
With the success of the county profiles used in the series "Welfare Reform: By the Numbers," we decided to provide updates through a new series called "Kentucky: By the Numbers." These updates will be provided on an occasional basis as new data become available. Copies are also available online at the Social, Natural and Agricultural Resources Information Laboratory at http://snril.ca.uky.edu

Population Estimates	<u>County</u>	<u>State</u>
Total Population Estimate (1998)	35,847	3,936,499
<b>Population Estimates by Age Group</b> (1997)		
Total Population (1997)	35,592	3,908,124
Ages 0-4 (1997)	2,111	256,761
Ages 5-17 (1997)	6,013	704,441
Ages 18-24 (1997)	2,795	398,738
Ages 25-44 (1997)	9,877	1,196,429
Ages 45-64 (1997)	8,342	862,862
Ages 65 and over (1997)	6,454	488,893
Ages 85 and over (1997)	857	55,480
Population Estimates by Race (1996)		
Total Population (1996)	35,547	3,882,545
White	33,796	3,573,521
White Hispanic	117	24,322
White Non-Hispanic	33,679	3,549,199
Black	1,655	278,412
American Indian	38	5,848
Asian & Pacific Islander	58	24,764
Total Hispanic	119	28,240

These data are from the U.S. Census Bureau and were downloaded from their website at http://www.census.gov/population/www/estimates/countypop.html

Population estimates by place are also available from the Kentucky Population Research website http://cbpa.louisville.edu/ksdc/

**SEED** (Social and Economic Education for Development) is a program of the Kentucky Cooperative Extension Service at the University of Kentucky. Faculty draw on the resources of the Social and Natural Resources Information Laboratory and professional contacts at the University of Kentucky, other agencies, and community programs throughout the country. For more information contact your local Cooperative Extension office or Dr. Richard C. Maurer, SEED, 500 Garrigus Building, University of Kentucky, Lexington, KY 40546 or call (606) 257-7582.



With the success of the county profiles used in the series "Welfare Reform: By the Numbers," we decided to provide updates through a new series called "Kentucky: By the Numbers." These updates will be provided on an occasional basis as new data become available. Copies are also available online at the Social, Natural and Agricultural Resources Information Laboratory at http://snril.ca.uky.edu

Population Estimates	<u>County</u>	<u>State</u>
Total Population Estimate (1998)	23,763	3,936,499
Population Estimates by Age Group (1997)		
Total Population (1997)	23,279	3,908,124
Ages 0-4 (1997)	1,417	256,761
Ages 5-17 (1997)	4,317	704,441
Ages 18-24 (1997)	2,003	398,738
Ages 25-44 (1997)	6,548	1,196,429
Ages 45-64 (1997)	5,641	862,862
Ages 65 and over (1997)	3,353	488,893
Ages 85 and over (1997)	332	55,480
<b>Population Estimates by Race</b> (1996)		
Total Population (1996)	22,868	3,882,545
White	22,693	3,573,521
White Hispanic	98	24,322
White Non-Hispanic	22,595	3,549,199
Black	90	278,412
American Indian	36	5,848
Asian & Pacific Islander	49	24,764
Total Hispanic	108	28,240

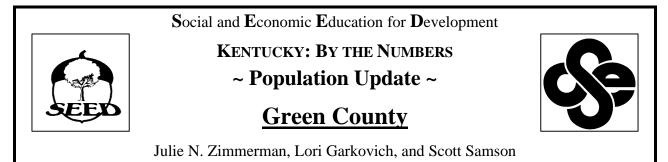
These data are from the U.S. Census Bureau and were downloaded from their website at http://www.census.gov/population/www/estimates/countypop.html

Population estimates by place are also available from the Kentucky Population Research website http://cbpa.louisville.edu/ksdc/

**SEED** (Social and Economic Education for Development) is a program of the Kentucky Cooperative Extension Service at the University of Kentucky. Faculty draw on the resources of the Social and Natural Resources Information Laboratory and professional contacts at the University of Kentucky, other agencies, and community programs throughout the country. For more information contact your local Cooperative Extension office or Dr. Richard C. Maurer, SEED, 500 Garrigus Building, University of Kentucky, Lexington, KY 40546 or call (606) 257-7582.

Educational programs of the Kentucky Cooperative Extension Service serves all people regardless of race, color, age, sex, religion, disability, or national origin.

September, 1999



Julie N. Zimmerman, Lori Garkovich, and Scott Samson Rural and Economic Development Programs, Rural Sociology

University of Kentucky, College of Agriculture

September, 1999

With the success of the county profiles used in the series "Welfare Reform: By the Numbers," we decided to provide updates through a new series called "Kentucky: By the Numbers." These updates will be provided on an occasional basis as new data become available. Copies are also available online at the Social, Natural and Agricultural Resources Information Laboratory at http://snril.ca.uky.edu

Population Estimates	<u>County</u>	<u>State</u>
Total Population Estimate (1998)	10,650	3,936,499
<b>Population Estimates by Age Group</b> (1997)		
Total Population (1997)	10,570	3,908,124
Ages 0-4 (1997)	557	256,761
Ages 5-17 (1997)	1,748	704,441
Ages 18-24 (1997)	810	398,738
Ages 25-44 (1997)	2,924	1,196,429
Ages 45-64 (1997)	2,639	862,862
Ages 65 and over (1997)	1,892	488,893
Ages 85 and over (1997)	208	55,480
<b>Population Estimates by Race</b> (1996)		
Total Population (1996)	10,550	3,882,545
White	10,162	3,573,521
White Hispanic	69	24,322
White Non-Hispanic	10,093	3,549,199
Black	362	278,412
American Indian	10	5,848
Asian & Pacific Islander	16	24,764
Total Hispanic	69	28,240

These data are from the U.S. Census Bureau and were downloaded from their website at http://www.census.gov/population/www/estimates/countypop.html

Population estimates by place are also available from the Kentucky Population Research website http://cbpa.louisville.edu/ksdc/

**SEED** (Social and Economic Education for Development) is a program of the Kentucky Cooperative Extension Service at the University of Kentucky. Faculty draw on the resources of the Social and Natural Resources Information Laboratory and professional contacts at the University of Kentucky, other agencies, and community programs throughout the country. For more information contact your local Cooperative Extension office or Dr. Richard C. Maurer, SEED, 500 Garrigus Building, University of Kentucky, Lexington, KY 40546 or call (606) 257-7582.

Social and Economic Education for Development



# KENTUCKY: BY THE NUMBERS ~ Population Update ~

#### **Greenup County**



Julie N. Zimmerman, Lori Garkovich, and Scott Samson Rural and Economic Development Programs, Rural Sociology

University of Kentucky, College of Agriculture

September, 1999

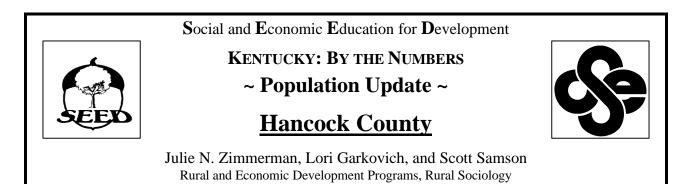
With the success of the county profiles used in the series "Welfare Reform: By the Numbers," we decided to provide updates through a new series called "Kentucky: By the Numbers." These updates will be provided on an occasional basis as new data become available. Copies are also available online at the Social, Natural and Agricultural Resources Information Laboratory at http://snril.ca.uky.edu

Population Estimates	<u>County</u>	<u>State</u>
Total Population Estimate (1998)	36,874	3,936,499
<b>Population Estimates by Age Group</b> (1997)		
Total Population (1997)	37,125	3,908,124
Ages 0-4 (1997)	2,034	256,761
Ages 5-17 (1997)	6,931	704,441
Ages 18-24 (1997)	3,091	398,738
Ages 25-44 (1997)	10,947	1,196,429
Ages 45-64 (1997)	9,689	862,862
Ages 65 and over (1997)	4,433	488,893
Ages 85 and over (1997)	488	55,480
<b>Population Estimates by Race</b> (1996)		
Total Population (1996)	37,104	3,882,545
White	36,754	3,573,521
White Hispanic	86	24,322
White Non-Hispanic	36,668	3,549,199
Black	171	278,412
American Indian	38	5,848
Asian & Pacific Islander	141	24,764
Total Hispanic	88	28,240

These data are from the U.S. Census Bureau and were downloaded from their website at http://www.census.gov/population/www/estimates/countypop.html

Population estimates by place are also available from the Kentucky Population Research website http://cbpa.louisville.edu/ksdc/

**SEED** (Social and Economic Education for Development) is a program of the Kentucky Cooperative Extension Service at the University of Kentucky. Faculty draw on the resources of the Social and Natural Resources Information Laboratory and professional contacts at the University of Kentucky, other agencies, and community programs throughout the country. For more information contact your local Cooperative Extension office or Dr. Richard C. Maurer, SEED, 500 Garrigus Building, University of Kentucky, Lexington, KY 40546 or call (606) 257-7582.



With the success of the county profiles used in the series "Welfare Reform: By the Numbers," we decided to provide updates through a new series called "Kentucky: By the Numbers." These updates will be provided on an occasional basis as new data become available. Copies are also available online at the Social, Natural and Agricultural Resources Information Laboratory at http://snril.ca.uky.edu

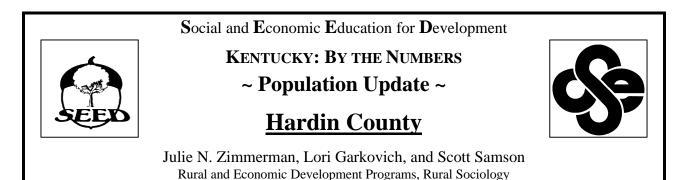
September, 1999

Population Estimates	<u>County</u>	<u>State</u>
Total Population Estimate (1998)	8,941	3,936,499
<b>Population Estimates by Age Group</b> (1997)		
Total Population (1997)	8,846	3,908,124
Ages 0-4 (1997)	609	256,761
Ages 5-17 (1997)	1,845	704,441
Ages 18-24 (1997)	745	398,738
Ages 25-44 (1997)	2,746	1,196,429
Ages 45-64 (1997)	1,979	862,862
Ages 65 and over (1997)	922	488,893
Ages 85 and over (1997)	90	55,480
<b>Population Estimates by Race</b> (1996)		
Total Population (1996)	8,704	3,882,545
White	8,557	3,573,521
White Hispanic	36	24,322
White Non-Hispanic	8,521	3,549,199
Black	107	278,412
American Indian	14	5,848
Asian & Pacific Islander	26	24,764
Total Hispanic	36	28,240

These data are from the U.S. Census Bureau and were downloaded from their website at http://www.census.gov/population/www/estimates/countypop.html

Population estimates by place are also available from the Kentucky Population Research website http://cbpa.louisville.edu/ksdc/

**SEED** (Social and Economic Education for Development) is a program of the Kentucky Cooperative Extension Service at the University of Kentucky. Faculty draw on the resources of the Social and Natural Resources Information Laboratory and professional contacts at the University of Kentucky, other agencies, and community programs throughout the country. For more information contact your local Cooperative Extension office or Dr. Richard C. Maurer, SEED, 500 Garrigus Building, University of Kentucky, Lexington, KY 40546 or call (606) 257-7582.



September, 1999

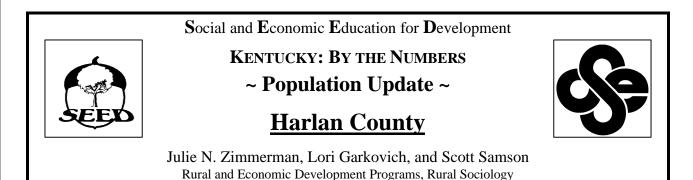
With the success of the county profiles used in the series "Welfare Reform: By the Numbers," we decided to provide updates through a new series called "Kentucky: By the Numbers." These updates will be provided on an occasional basis as new data become available. Copies are also available online at the Social, Natural and Agricultural Resources Information Laboratory at http://snril.ca.uky.edu

Population Estimates	<u>County</u>	<u>State</u>
Total Population Estimate (1998)	91,462	3,936,499
<b>Population Estimates by Age Group</b> (1997)		
Total Population (1997)	90,001	3,908,124
Ages 0-4 (1997)	7,248	256,761
Ages 5-17 (1997)	17,457	704,441
Ages 18-24 (1997)	13,229	398,738
Ages 25-44 (1997)	28,655	1,196,429
Ages 45-64 (1997)	16,387	862,862
Ages 65 and over (1997)	7,025	488,893
Ages 85 and over (1997)	745	55,480
<b>Population Estimates by Race</b> (1996)		
Total Population (1996)	90,136	3,882,545
White	78,030	3,573,521
White Hispanic	2,095	24,322
White Non-Hispanic	75,935	3,549,199
Black	9,310	278,412
American Indian	293	5,848
Asian & Pacific Islander	2,503	24,764
Total Hispanic	2,564	28,240

These data are from the U.S. Census Bureau and were downloaded from their website at http://www.census.gov/population/www/estimates/countypop.html

Population estimates by place are also available from the Kentucky Population Research website http://cbpa.louisville.edu/ksdc/

**SEED** (Social and Economic Education for Development) is a program of the Kentucky Cooperative Extension Service at the University of Kentucky. Faculty draw on the resources of the Social and Natural Resources Information Laboratory and professional contacts at the University of Kentucky, other agencies, and community programs throughout the country. For more information contact your local Cooperative Extension office or Dr. Richard C. Maurer, SEED, 500 Garrigus Building, University of Kentucky, Lexington, KY 40546 or call (606) 257-7582.



With the success of the county profiles used in the series "Welfare Reform: By the Numbers," we decided to provide updates through a new series called "Kentucky: By the Numbers." These updates will be provided on an occasional basis as new data become available. Copies are also available online at the Social, Natural and Agricultural Resources Information Laboratory at http://snril.ca.uky.edu

Population Estimates	<u>County</u>	<u>State</u>
Total Population Estimate (1998)	34,950	3,936,499
<b>Population Estimates by Age Group</b> (1997)		
Total Population (1997)	35,362	3,908,124
Ages 0-4 (1997)	2,397	256,761
Ages 5-17 (1997)	7,274	704,441
Ages 18-24 (1997)	3,264	398,738
Ages 25-44 (1997)	10,461	1,196,429
Ages 45-64 (1997)	7,406	862,862
Ages 65 and over (1997)	4,560	488,893
Ages 85 and over (1997)	486	55,480
<b>Population Estimates by Race</b> (1996)		
Total Population (1996)	35,480	3,882,545
White	34,146	3,573,521
White Hispanic	119	24,322
White Non-Hispanic	34,027	3,549,199
Black	1,231	278,412
American Indian	34	5,848
Asian & Pacific Islander	69	24,764
Total Hispanic	143	28,240

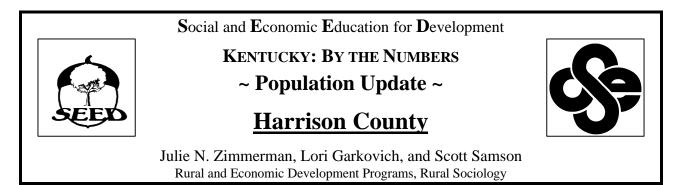
These data are from the U.S. Census Bureau and were downloaded from their website at http://www.census.gov/population/www/estimates/countypop.html

Population estimates by place are also available from the Kentucky Population Research website http://cbpa.louisville.edu/ksdc/

**SEED** (Social and Economic Education for Development) is a program of the Kentucky Cooperative Extension Service at the University of Kentucky. Faculty draw on the resources of the Social and Natural Resources Information Laboratory and professional contacts at the University of Kentucky, other agencies, and community programs throughout the country. For more information contact your local Cooperative Extension office or Dr. Richard C. Maurer, SEED, 500 Garrigus Building, University of Kentucky, Lexington, KY 40546 or call (606) 257-7582.

Educational programs of the Kentucky Cooperative Extension Service serves all people regardless of race, color, age, sex, religion, disability, or national origin.

September, 1999



With the success of the county profiles used in the series "Welfare Reform: By the Numbers," we decided to provide updates through a new series called "Kentucky: By the Numbers." These updates will be provided on an occasional basis as new data become available. Copies are also available online at the Social, Natural and Agricultural Resources Information Laboratory at http://snril.ca.uky.edu

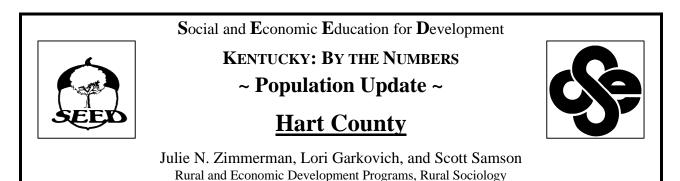
September, 1999

Population Estimates	<u>County</u>	<u>State</u>
Total Population Estimate (1998)	17,565	3,936,499
<b>Population Estimates by Age Group</b> (1997)		
Total Population (1997)	17,352	3,908,124
Ages 0-4 (1997)	1,084	256,761
Ages 5-17 (1997)	3,283	704,441
Ages 18-24 (1997)	1,422	398,738
Ages 25-44 (1997)	4,933	1,196,429
Ages 45-64 (1997)	3,940	862,862
Ages 65 and over (1997)	2,690	488,893
Ages 85 and over (1997)	348	55,480
<b>Population Estimates by Race</b> (1996)		
Total Population (1996)	17,113	3,882,545
White	16,541	3,573,521
White Hispanic	49	24,322
White Non-Hispanic	16,492	3,549,199
Black	523	278,412
American Indian	25	5,848
Asian & Pacific Islander	24	24,764
Total Hispanic	52	28,240

These data are from the U.S. Census Bureau and were downloaded from their website at http://www.census.gov/population/www/estimates/countypop.html

Population estimates by place are also available from the Kentucky Population Research website http://cbpa.louisville.edu/ksdc/

**SEED** (Social and Economic Education for Development) is a program of the Kentucky Cooperative Extension Service at the University of Kentucky. Faculty draw on the resources of the Social and Natural Resources Information Laboratory and professional contacts at the University of Kentucky, other agencies, and community programs throughout the country. For more information contact your local Cooperative Extension office or Dr. Richard C. Maurer, SEED, 500 Garrigus Building, University of Kentucky, Lexington, KY 40546 or call (606) 257-7582.



September, 1999

With the success of the county profiles used in the series "Welfare Reform: By the Numbers," we decided to provide updates through a new series called "Kentucky: By the Numbers." These updates will be provided on an occasional basis as new data become available. Copies are also available online at the Social, Natural and Agricultural Resources Information Laboratory at http://snril.ca.uky.edu

Population Estimates	<u>County</u>	<u>State</u>
Total Population Estimate (1998)	16,738	3,936,499
<b>Population Estimates by Age Group</b> (1997)		
Total Population (1997)	16,555	3,908,124
Ages 0-4 (1997)	1,023	256,761
Ages 5-17 (1997)	3,049	704,441
Ages 18-24 (1997)	1,413	398,738
Ages 25-44 (1997)	4,631	1,196,429
Ages 45-64 (1997)	3,935	862,862
Ages 65 and over (1997)	2,504	488,893
Ages 85 and over (1997)	224	55,480
<b>Population Estimates by Race</b> (1996)		
Total Population (1996)	16,334	3,882,545
White	15,099	3,573,521
White Hispanic	76	24,322
White Non-Hispanic	15,023	3,549,199
Black	1,201	278,412
American Indian	22	5,848
Asian & Pacific Islander	12	24,764
Total Hispanic	81	28,240

These data are from the U.S. Census Bureau and were downloaded from their website at http://www.census.gov/population/www/estimates/countypop.html

Population estimates by place are also available from the Kentucky Population Research website http://cbpa.louisville.edu/ksdc/

**SEED** (Social and Economic Education for Development) is a program of the Kentucky Cooperative Extension Service at the University of Kentucky. Faculty draw on the resources of the Social and Natural Resources Information Laboratory and professional contacts at the University of Kentucky, other agencies, and community programs throughout the country. For more information contact your local Cooperative Extension office or Dr. Richard C. Maurer, SEED, 500 Garrigus Building, University of Kentucky, Lexington, KY 40546 or call (606) 257-7582.

Social and Economic Education for Development



# KENTUCKY: BY THE NUMBERS ~ Population Update ~

#### **Henderson County**



Julie N. Zimmerman, Lori Garkovich, and Scott Samson Rural and Economic Development Programs, Rural Sociology

University of Kentucky, College of Agriculture

September, 1999

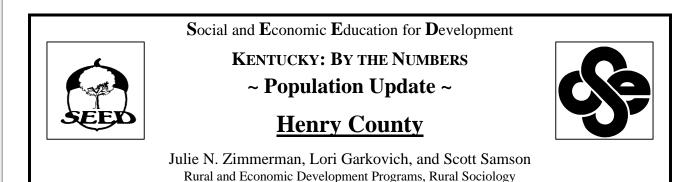
With the success of the county profiles used in the series "Welfare Reform: By the Numbers," we decided to provide updates through a new series called "Kentucky: By the Numbers." These updates will be provided on an occasional basis as new data become available. Copies are also available online at the Social, Natural and Agricultural Resources Information Laboratory at http://snril.ca.uky.edu

Population Estimates	<u>County</u>	<u>State</u>
Total Population Estimate (1998)	44,457	3,936,499
<b>Population Estimates by Age Group</b> (1997)		
Total Population (1997)	44,621	3,908,124
Ages 0-4 (1997)	2,947	256,761
Ages 5-17 (1997)	8,282	704,441
Ages 18-24 (1997)	3,863	398,738
Ages 25-44 (1997)	13,899	1,196,429
Ages 45-64 (1997)	10,005	862,862
Ages 65 and over (1997)	5,625	488,893
Ages 85 and over (1997)	694	55,480
Population Estimates by Race (1996)		
Total Population (1996)	44,358	3,882,545
White	40,879	3,573,521
White Hispanic	174	24,322
White Non-Hispanic	40,705	3,549,199
Black	3,231	278,412
American Indian	71	5,848
Asian & Pacific Islander	177	24,764
Total Hispanic	206	28,240

These data are from the U.S. Census Bureau and were downloaded from their website at http://www.census.gov/population/www/estimates/countypop.html

Population estimates by place are also available from the Kentucky Population Research website http://cbpa.louisville.edu/ksdc/

**SEED** (Social and Economic Education for Development) is a program of the Kentucky Cooperative Extension Service at the University of Kentucky. Faculty draw on the resources of the Social and Natural Resources Information Laboratory and professional contacts at the University of Kentucky, other agencies, and community programs throughout the country. For more information contact your local Cooperative Extension office or Dr. Richard C. Maurer, SEED, 500 Garrigus Building, University of Kentucky, Lexington, KY 40546 or call (606) 257-7582.



September, 1999

With the success of the county profiles used in the series "Welfare Reform: By the Numbers," we decided to provide updates through a new series called "Kentucky: By the Numbers." These updates will be provided on an occasional basis as new data become available. Copies are also available online at the Social, Natural and Agricultural Resources Information Laboratory at http://snril.ca.uky.edu

Population Estimates	<u>County</u>	<u>State</u>
Total Population Estimate (1998)	14,765	3,936,499
<b>Population Estimates by Age Group</b> (1997)		
Total Population (1997)	14,711	3,908,124
Ages 0-4 (1997)	960	256,761
Ages 5-17 (1997)	2,568	704,441
Ages 18-24 (1997)	1,260	398,738
Ages 25-44 (1997)	4,281	1,196,429
Ages 45-64 (1997)	3,580	862,862
Ages 65 and over (1997)	2,062	488,893
Ages 85 and over (1997)	229	55,480
<b>Population Estimates by Race</b> (1996)		
Total Population (1996)	14,453	3,882,545
White	13,788	3,573,521
White Hispanic	31	24,322
White Non-Hispanic	13,757	3,549,199
Black	636	278,412
American Indian	15	5,848
Asian & Pacific Islander	14	24,764
Total Hispanic	38	28,240

These data are from the U.S. Census Bureau and were downloaded from their website at http://www.census.gov/population/www/estimates/countypop.html

Population estimates by place are also available from the Kentucky Population Research website http://cbpa.louisville.edu/ksdc/

**SEED** (Social and Economic Education for Development) is a program of the Kentucky Cooperative Extension Service at the University of Kentucky. Faculty draw on the resources of the Social and Natural Resources Information Laboratory and professional contacts at the University of Kentucky, other agencies, and community programs throughout the country. For more information contact your local Cooperative Extension office or Dr. Richard C. Maurer, SEED, 500 Garrigus Building, University of Kentucky, Lexington, KY 40546 or call (606) 257-7582.

Social and Economic Education for Development



# KENTUCKY: BY THE NUMBERS ~ Population Update ~

#### **Hickman County**



Julie N. Zimmerman, Lori Garkovich, and Scott Samson Rural and Economic Development Programs, Rural Sociology

University of Kentucky, College of Agriculture

September, 1999

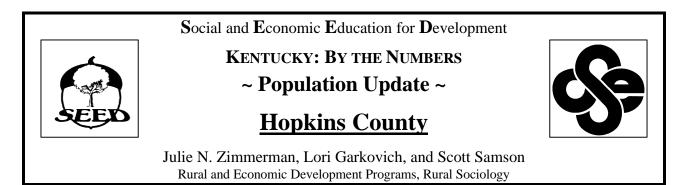
With the success of the county profiles used in the series "Welfare Reform: By the Numbers," we decided to provide updates through a new series called "Kentucky: By the Numbers." These updates will be provided on an occasional basis as new data become available. Copies are also available online at the Social, Natural and Agricultural Resources Information Laboratory at http://snril.ca.uky.edu

Population Estimates	<u>County</u>	<u>State</u>
Total Population Estimate (1998)	5,247	3,936,499
<b>Population Estimates by Age Group</b> (1997)		
Total Population (1997)	5,173	3,908,124
Ages 0-4 (1997)	308	256,761
Ages 5-17 (1997)	809	704,441
Ages 18-24 (1997)	367	398,738
Ages 25-44 (1997)	1,372	1,196,429
Ages 45-64 (1997)	1,231	862,862
Ages 65 and over (1997)	1,086	488,893
Ages 85 and over (1997)	169	55,480
Population Estimates by Race (1996)		
Total Population (1996)	5,281	3,882,545
White	4,776	3,573,521
White Hispanic	20	24,322
White Non-Hispanic	4,756	3,549,199
Black	497	278,412
American Indian	5	5,848
Asian & Pacific Islander	3	24,764
Total Hispanic	20	28,240

These data are from the U.S. Census Bureau and were downloaded from their website at http://www.census.gov/population/www/estimates/countypop.html

Population estimates by place are also available from the Kentucky Population Research website http://cbpa.louisville.edu/ksdc/

**SEED** (Social and Economic Education for Development) is a program of the Kentucky Cooperative Extension Service at the University of Kentucky. Faculty draw on the resources of the Social and Natural Resources Information Laboratory and professional contacts at the University of Kentucky, other agencies, and community programs throughout the country. For more information contact your local Cooperative Extension office or Dr. Richard C. Maurer, SEED, 500 Garrigus Building, University of Kentucky, Lexington, KY 40546 or call (606) 257-7582.



With the success of the county profiles used in the series "Welfare Reform: By the Numbers," we decided to provide updates through a new series called "Kentucky: By the Numbers." These updates will be provided on an occasional basis as new data become available. Copies are also available online at the Social, Natural and Agricultural Resources Information Laboratory at http://snril.ca.uky.edu

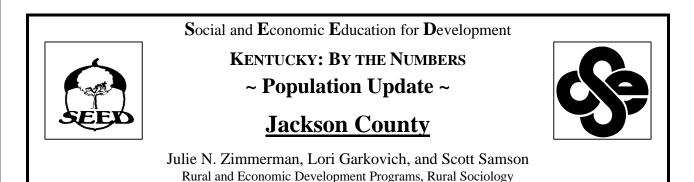
September, 1999

Population Estimates	<u>County</u>	<u>State</u>
Total Population Estimate (1998)	46,364	3,936,499
<b>Population Estimates by Age Group</b> (1997)		
Total Population (1997)	46,283	3,908,124
Ages 0-4 (1997)	2,984	256,761
Ages 5-17 (1997)	8,417	704,441
Ages 18-24 (1997)	3,850	398,738
Ages 25-44 (1997)	13,751	1,196,429
Ages 45-64 (1997)	10,459	862,862
Ages 65 and over (1997)	6,822	488,893
Ages 85 and over (1997)	859	55,480
<b>Population Estimates by Race</b> (1996)		
Total Population (1996)	46,471	3,882,545
White	43,083	3,573,521
White Hispanic	204	24,322
White Non-Hispanic	42,879	3,549,199
Black	3,163	278,412
American Indian	54	5,848
Asian & Pacific Islander	171	24,764
Total Hispanic	235	28,240

These data are from the U.S. Census Bureau and were downloaded from their website at http://www.census.gov/population/www/estimates/countypop.html

Population estimates by place are also available from the Kentucky Population Research website http://cbpa.louisville.edu/ksdc/

**SEED** (Social and Economic Education for Development) is a program of the Kentucky Cooperative Extension Service at the University of Kentucky. Faculty draw on the resources of the Social and Natural Resources Information Laboratory and professional contacts at the University of Kentucky, other agencies, and community programs throughout the country. For more information contact your local Cooperative Extension office or Dr. Richard C. Maurer, SEED, 500 Garrigus Building, University of Kentucky, Lexington, KY 40546 or call (606) 257-7582.



With the success of the county profiles used in the series "Welfare Reform: By the Numbers," we decided to provide updates through a new series called "Kentucky: By the Numbers." These updates will be provided on an occasional basis as new data become available. Copies are also available online at the Social, Natural and Agricultural Resources Information Laboratory at http://snril.ca.uky.edu

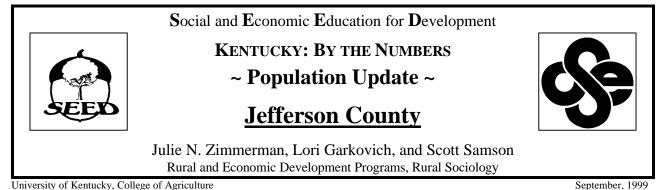
September, 1999

Population Estimates	<u>County</u>	<u>State</u>
Total Population Estimate (1998)	12,908	3,936,499
<b>Population Estimates by Age Group</b> (1997)		
Total Population (1997)	12,829	3,908,124
Ages 0-4 (1997)	881	256,761
Ages 5-17 (1997)	2,615	704,441
Ages 18-24 (1997)	1,215	398,738
Ages 25-44 (1997)	3,695	1,196,429
Ages 45-64 (1997)	2,718	862,862
Ages 65 and over (1997)	1,705	488,893
Ages 85 and over (1997)	227	55,480
<b>Population Estimates by Race</b> (1996)		
Total Population (1996)	12,738	3,882,545
White	12,720	3,573,521
White Hispanic	39	24,322
White Non-Hispanic	12,681	3,549,199
Black	2	278,412
American Indian	15	5,848
Asian & Pacific Islander	1	24,764
Total Hispanic	39	28,240

These data are from the U.S. Census Bureau and were downloaded from their website at http://www.census.gov/population/www/estimates/countypop.html

Population estimates by place are also available from the Kentucky Population Research website http://cbpa.louisville.edu/ksdc/

**SEED** (Social and Economic Education for Development) is a program of the Kentucky Cooperative Extension Service at the University of Kentucky. Faculty draw on the resources of the Social and Natural Resources Information Laboratory and professional contacts at the University of Kentucky, other agencies, and community programs throughout the country. For more information contact your local Cooperative Extension office or Dr. Richard C. Maurer, SEED, 500 Garrigus Building, University of Kentucky, Lexington, KY 40546 or call (606) 257-7582.



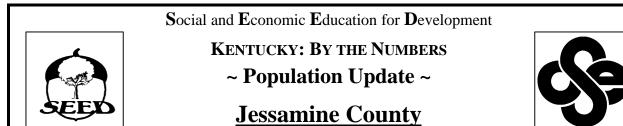
With the success of the county profiles used in the series "Welfare Reform: By the Numbers," we decided to provide updates through a new series called "Kentucky: By the Numbers." These updates will be provided on an occasional basis as new data become available. Copies are also available online at the Social, Natural and Agricultural Resources Information Laboratory at http://snril.ca.uky.edu

Population Estimates	<u>County</u>	<u>State</u>
Total Population Estimate (1998)	672,104	3,936,499
<b>Population Estimates by Age Group</b> (1997)		
Total Population (1997)	670,622	3,908,124
Ages 0-4 (1997)	43,287	256,761
Ages 5-17 (1997)	111,923	704,441
Ages 18-24 (1997)	61,769	398,738
Ages 25-44 (1997)	214,364	1,196,429
Ages 45-64 (1997)	150,438	862,862
Ages 65 and over (1997)	88,841	488,893
Ages 85 and over (1997)	10,322	55,480
<b>Population Estimates by Race</b> (1996)		
Total Population (1996)	671,140	3,882,545
White	546,821	3,573,521
White Hispanic	4,586	24,322
White Non-Hispanic	542,235	3,549,199
Black	116,945	278,412
American Indian	950	5,848
Asian & Pacific Islander	6,424	24,764
Total Hispanic	5,582	28,240

These data are from the U.S. Census Bureau and were downloaded from their website at http://www.census.gov/population/www/estimates/countypop.html

Population estimates by place are also available from the Kentucky Population Research website http://cbpa.louisville.edu/ksdc/

**SEED** (Social and Economic Education for Development) is a program of the Kentucky Cooperative Extension Service at the University of Kentucky. Faculty draw on the resources of the Social and Natural Resources Information Laboratory and professional contacts at the University of Kentucky, other agencies, and community programs throughout the country. For more information contact your local Cooperative Extension office or Dr. Richard C. Maurer, SEED, 500 Garrigus Building, University of Kentucky, Lexington, KY 40546 or call (606) 257-7582.



Julie N. Zimmerman, Lori Garkovich, and Scott Samson Rural and Economic Development Programs, Rural Sociology

University of Kentucky, College of Agriculture

September, 1999

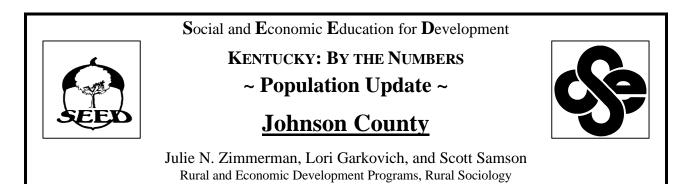
With the success of the county profiles used in the series "Welfare Reform: By the Numbers," we decided to provide updates through a new series called "Kentucky: By the Numbers." These updates will be provided on an occasional basis as new data become available. Copies are also available online at the Social, Natural and Agricultural Resources Information Laboratory at http://snril.ca.uky.edu

Population Estimates	<u>County</u>	<u>State</u>
Total Population Estimate (1998)	36,533	3,936,499
<b>Population Estimates by Age Group</b> (1997)		
Total Population (1997)	36,038	3,908,124
Ages 0-4 (1997)	2,590	256,761
Ages 5-17 (1997)	6,825	704,441
Ages 18-24 (1997)	4,063	398,738
Ages 25-44 (1997)	12,033	1,196,429
Ages 45-64 (1997)	7,372	862,862
Ages 65 and over (1997)	3,155	488,893
Ages 85 and over (1997)	375	55,480
<b>Population Estimates by Race</b> (1996)		
Total Population (1996)	35,267	3,882,545
White	33,821	3,573,521
White Hispanic	246	24,322
White Non-Hispanic	33,575	3,549,199
Black	1,178	278,412
American Indian	78	5,848
Asian & Pacific Islander	190	24,764
Total Hispanic	267	28,240

These data are from the U.S. Census Bureau and were downloaded from their website at http://www.census.gov/population/www/estimates/countypop.html

Population estimates by place are also available from the Kentucky Population Research website http://cbpa.louisville.edu/ksdc/

**SEED** (Social and Economic Education for Development) is a program of the Kentucky Cooperative Extension Service at the University of Kentucky. Faculty draw on the resources of the Social and Natural Resources Information Laboratory and professional contacts at the University of Kentucky, other agencies, and community programs throughout the country. For more information contact your local Cooperative Extension office or Dr. Richard C. Maurer, SEED, 500 Garrigus Building, University of Kentucky, Lexington, KY 40546 or call (606) 257-7582.



With the success of the county profiles used in the series "Welfare Reform: By the Numbers," we decided to provide updates through a new series called "Kentucky: By the Numbers." These updates will be provided on an occasional basis as new data become available. Copies are also available online at the Social, Natural and Agricultural Resources Information Laboratory at http://snril.ca.uky.edu

September, 1999

Population Estimates	<u>County</u>	<u>State</u>
Total Population Estimate (1998)	24,022	3,936,499
<b>Population Estimates by Age Group</b> (1997)		
Total Population (1997)	24,091	3,908,124
Ages 0-4 (1997)	1,445	256,761
Ages 5-17 (1997)	4,783	704,441
Ages 18-24 (1997)	2,244	398,738
Ages 25-44 (1997)	7,364	1,196,429
Ages 45-64 (1997)	5,419	862,862
Ages 65 and over (1997)	2,836	488,893
Ages 85 and over (1997)	243	55,480
<b>Population Estimates by Race</b> (1996)		
Total Population (1996)	24,039	3,882,545
White	23,885	3,573,521
White Hispanic	48	24,322
White Non-Hispanic	23,837	3,549,199
Black	33	278,412
American Indian	18	5,848
Asian & Pacific Islander	103	24,764
Total Hispanic	49	28,240

These data are from the U.S. Census Bureau and were downloaded from their website at http://www.census.gov/population/www/estimates/countypop.html

Population estimates by place are also available from the Kentucky Population Research website http://cbpa.louisville.edu/ksdc/

**SEED** (Social and Economic Education for Development) is a program of the Kentucky Cooperative Extension Service at the University of Kentucky. Faculty draw on the resources of the Social and Natural Resources Information Laboratory and professional contacts at the University of Kentucky, other agencies, and community programs throughout the country. For more information contact your local Cooperative Extension office or Dr. Richard C. Maurer, SEED, 500 Garrigus Building, University of Kentucky, Lexington, KY 40546 or call (606) 257-7582.