

Julie N. Zimmerman, Lori Garkovich, and Scott Samson Rural and Economic Development Programs, Rural Sociology

University of Kentucky, College of Agriculture

September, 1999

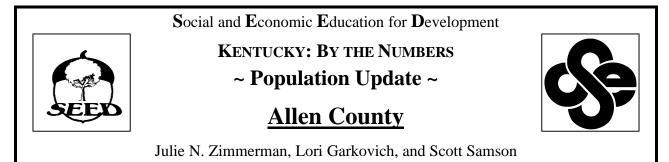
With the success of the county profiles used in the series "Welfare Reform: By the Numbers," we decided to provide updates through a new series called "Kentucky: By the Numbers." These updates will be provided on an occasional basis as new data become available. Copies are also available online at the Social, Natural and Agricultural Resources Information Laboratory at http://snril.ca.uky.edu

Population Estimates	<u>County</u>	<u>State</u>
Total Population Estimate (1998)	16,447	3,936,499
Population Estimates by Age Group (1997)		
Total Population (1997)	16,494	3,908,124
Ages 0-4 (1997)	932	256,761
Ages 5-17 (1997)	2,914	704,441
Ages 18-24 (1997)	1,734	398,738
Ages 25-44 (1997)	4,450	1,196,429
Ages 45-64 (1997)	3,891	862,862
Ages 65 and over (1997)	2,573	488,893
Ages 85 and over (1997)	270	55,480
Population Estimates by Race (1996)		
Total Population (1996)	16,416	3,882,545
White	15,862	3,573,521
White Hispanic	114	24,322
White Non-Hispanic	15,748	3,549,199
Black	508	278,412
American Indian	13	5,848
Asian & Pacific Islander	33	24,764
Total Hispanic	115	28,240

These data are from the U.S. Census Bureau and were downloaded from their website at http://www.census.gov/population/www/estimates/countypop.html

Population estimates by place are also available from the Kentucky Population Research website http://cbpa.louisville.edu/ksdc/

SEED (Social and Economic Education for Development) is a program of the Kentucky Cooperative Extension Service at the University of Kentucky. Faculty draw on the resources of the Social and Natural Resources Information Laboratory and professional contacts at the University of Kentucky, other agencies, and community programs throughout the country. For more information contact your local Cooperative Extension office or Dr. Richard C. Maurer, SEED, 500 Garrigus Building, University of Kentucky, Lexington, KY 40546 or call (606) 257-7582.



Rural and Economic Development Programs, Rural Sociology

University of Kentucky, College of Agriculture

September, 1999

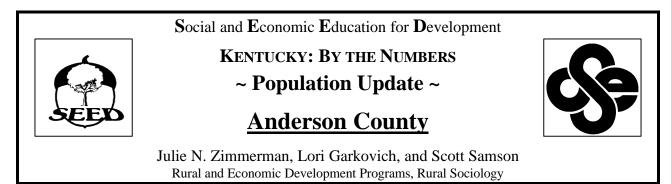
With the success of the county profiles used in the series "Welfare Reform: By the Numbers," we decided to provide updates through a new series called "Kentucky: By the Numbers." These updates will be provided on an occasional basis as new data become available. Copies are also available online at the Social, Natural and Agricultural Resources Information Laboratory at http://snril.ca.uky.edu

Population Estimates	<u>County</u>	<u>State</u>
Total Population Estimate (1998)	16,555	3,936,499
Population Estimates by Age Group (1997)		
Total Population (1997)	16,233	3,908,124
Ages 0-4 (1997)	1,101	256,761
Ages 5-17 (1997)	2,937	704,441
Ages 18-24 (1997)	1,366	398,738
Ages 25-44 (1997)	4,330	1,196,429
Ages 45-64 (1997)	3,894	862,862
Ages 65 and over (1997)	2,605	488,893
Ages 85 and over (1997)	250	55,480
Population Estimates by Race (1996)		
Total Population (1996)	15,885	3,882,545
White	15,684	3,573,521
White Hispanic	29	24,322
White Non-Hispanic	15,655	3,549,199
Black	177	278,412
American Indian	17	5,848
Asian & Pacific Islander	7	24,764
Total Hispanic	29	28,240

These data are from the U.S. Census Bureau and were downloaded from their website at http://www.census.gov/population/www/estimates/countypop.html

Population estimates by place are also available from the Kentucky Population Research website http://cbpa.louisville.edu/ksdc/

SEED (Social and Economic Education for Development) is a program of the Kentucky Cooperative Extension Service at the University of Kentucky. Faculty draw on the resources of the Social and Natural Resources Information Laboratory and professional contacts at the University of Kentucky, other agencies, and community programs throughout the country. For more information contact your local Cooperative Extension office or Dr. Richard C. Maurer, SEED, 500 Garrigus Building, University of Kentucky, Lexington, KY 40546 or call (606) 257-7582.



With the success of the county profiles used in the series "Welfare Reform: By the Numbers," we decided to provide updates through a new series called "Kentucky: By the Numbers." These updates will be provided on an occasional basis as new data become available. Copies are also available online at the Social, Natural and Agricultural Resources Information Laboratory at http://snril.ca.uky.edu

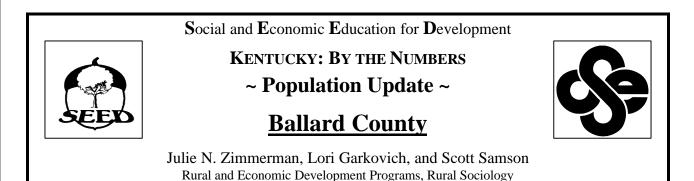
September, 1999

Population Estimates	<u>County</u>	<u>State</u>
Total Population Estimate (1998)	18,587	3,936,499
Population Estimates by Age Group (1997)		
Total Population (1997)	18,032	3,908,124
Ages 0-4 (1997)	1,225	256,761
Ages 5-17 (1997)	3,292	704,441
Ages 18-24 (1997)	1,553	398,738
Ages 25-44 (1997)	5,731	1,196,429
Ages 45-64 (1997)	4,038	862,862
Ages 65 and over (1997)	2,193	488,893
Ages 85 and over (1997)	260	55,480
Population Estimates by Race (1996)		
Total Population (1996)	17,737	3,882,545
White	17,153	3,573,521
White Hispanic	101	24,322
White Non-Hispanic	17,052	3,549,199
Black	544	278,412
American Indian	7	5,848
Asian & Pacific Islander	33	24,764
Total Hispanic	104	28,240

These data are from the U.S. Census Bureau and were downloaded from their website at http://www.census.gov/population/www/estimates/countypop.html

Population estimates by place are also available from the Kentucky Population Research website http://cbpa.louisville.edu/ksdc/

SEED (Social and Economic Education for Development) is a program of the Kentucky Cooperative Extension Service at the University of Kentucky. Faculty draw on the resources of the Social and Natural Resources Information Laboratory and professional contacts at the University of Kentucky, other agencies, and community programs throughout the country. For more information contact your local Cooperative Extension office or Dr. Richard C. Maurer, SEED, 500 Garrigus Building, University of Kentucky, Lexington, KY 40546 or call (606) 257-7582.



With the success of the county profiles used in the series "Welfare Reform: By the Numbers," we decided to provide updates through a new series called "Kentucky: By the Numbers." These updates will be provided on an occasional basis as new data become available. Copies are also available online at the Social, Natural and Agricultural Resources Information Laboratory at http://snril.ca.uky.edu

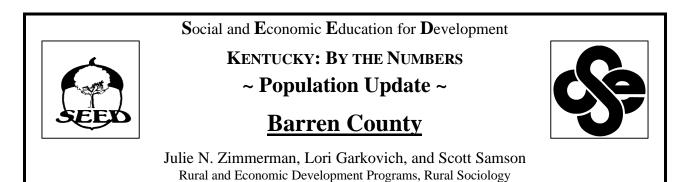
September, 1999

Population Estimates	<u>County</u>	<u>State</u>
Total Population Estimate (1998)	8,488	3,936,499
Population Estimates by Age Group (1997)		
Total Population (1997)	8,346	3,908,124
Ages 0-4 (1997)	437	256,761
Ages 5-17 (1997)	1,392	704,441
Ages 18-24 (1997)	657	398,738
Ages 25-44 (1997)	2,294	1,196,429
Ages 45-64 (1997)	2,065	862,862
Ages 65 and over (1997)	1,501	488,893
Ages 85 and over (1997)	196	55,480
Population Estimates by Race (1996)		
Total Population (1996)	8,262	3,882,545
White	7,981	3,573,521
White Hispanic	54	24,322
White Non-Hispanic	7,927	3,549,199
Black	258	278,412
American Indian	15	5,848
Asian & Pacific Islander	8	24,764
Total Hispanic	56	28,240

These data are from the U.S. Census Bureau and were downloaded from their website at http://www.census.gov/population/www/estimates/countypop.html

Population estimates by place are also available from the Kentucky Population Research website http://cbpa.louisville.edu/ksdc/

SEED (Social and Economic Education for Development) is a program of the Kentucky Cooperative Extension Service at the University of Kentucky. Faculty draw on the resources of the Social and Natural Resources Information Laboratory and professional contacts at the University of Kentucky, other agencies, and community programs throughout the country. For more information contact your local Cooperative Extension office or Dr. Richard C. Maurer, SEED, 500 Garrigus Building, University of Kentucky, Lexington, KY 40546 or call (606) 257-7582.



September, 1999

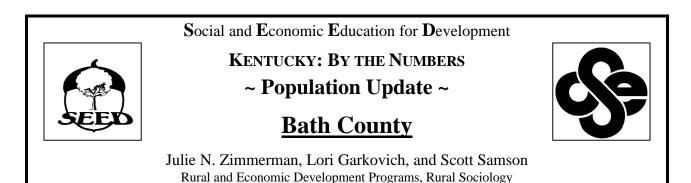
With the success of the county profiles used in the series "Welfare Reform: By the Numbers," we decided to provide updates through a new series called "Kentucky: By the Numbers." These updates will be provided on an occasional basis as new data become available. Copies are also available online at the Social, Natural and Agricultural Resources Information Laboratory at http://snril.ca.uky.edu

Population Estimates	<u>County</u>	<u>State</u>
Total Population Estimate (1998)	36,979	3,936,499
Population Estimates by Age Group (1997)		
Total Population (1997)	36,770	3,908,124
Ages 0-4 (1997)	2,273	256,761
Ages 5-17 (1997)	6,376	704,441
Ages 18-24 (1997)	3,002	398,738
Ages 25-44 (1997)	10,477	1,196,429
Ages 45-64 (1997)	8,843	862,862
Ages 65 and over (1997)	5,799	488,893
Ages 85 and over (1997)	695	55,480
Population Estimates by Race (1996)		
Total Population (1996)	36,248	3,882,545
White	34,313	3,573,521
White Hispanic	118	24,322
White Non-Hispanic	34,195	3,549,199
Black	1,821	278,412
American Indian	35	5,848
Asian & Pacific Islander	79	24,764
Total Hispanic	124	28,240

These data are from the U.S. Census Bureau and were downloaded from their website at http://www.census.gov/population/www/estimates/countypop.html

Population estimates by place are also available from the Kentucky Population Research website http://cbpa.louisville.edu/ksdc/

SEED (Social and Economic Education for Development) is a program of the Kentucky Cooperative Extension Service at the University of Kentucky. Faculty draw on the resources of the Social and Natural Resources Information Laboratory and professional contacts at the University of Kentucky, other agencies, and community programs throughout the country. For more information contact your local Cooperative Extension office or Dr. Richard C. Maurer, SEED, 500 Garrigus Building, University of Kentucky, Lexington, KY 40546 or call (606) 257-7582.



September, 1999

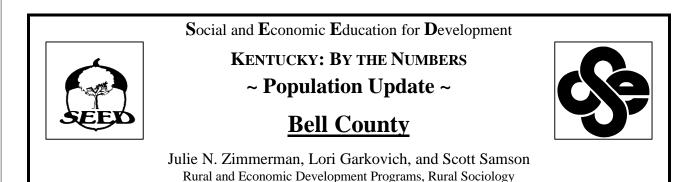
With the success of the county profiles used in the series "Welfare Reform: By the Numbers," we decided to provide updates through a new series called "Kentucky: By the Numbers." These updates will be provided on an occasional basis as new data become available. Copies are also available online at the Social, Natural and Agricultural Resources Information Laboratory at http://snril.ca.uky.edu

Population Estimates	<u>County</u>	<u>State</u>
Total Population Estimate (1998)	10,570	3,936,499
Population Estimates by Age Group (1997)		
Total Population (1997)	10,355	3,908,124
Ages 0-4 (1997)	645	256,761
Ages 5-17 (1997)	1,822	704,441
Ages 18-24 (1997)	898	398,738
Ages 25-44 (1997)	2,999	1,196,429
Ages 45-64 (1997)	2,419	862,862
Ages 65 and over (1997)	1,572	488,893
Ages 85 and over (1997)	214	55,480
Population Estimates by Race (1996)		
Total Population (1996)	10,136	3,882,545
White	9,814	3,573,521
White Hispanic	33	24,322
White Non-Hispanic	9,781	3,549,199
Black	304	278,412
American Indian	8	5,848
Asian & Pacific Islander	10	24,764
Total Hispanic	40	28,240

These data are from the U.S. Census Bureau and were downloaded from their website at http://www.census.gov/population/www/estimates/countypop.html

Population estimates by place are also available from the Kentucky Population Research website http://cbpa.louisville.edu/ksdc/

SEED (Social and Economic Education for Development) is a program of the Kentucky Cooperative Extension Service at the University of Kentucky. Faculty draw on the resources of the Social and Natural Resources Information Laboratory and professional contacts at the University of Kentucky, other agencies, and community programs throughout the country. For more information contact your local Cooperative Extension office or Dr. Richard C. Maurer, SEED, 500 Garrigus Building, University of Kentucky, Lexington, KY 40546 or call (606) 257-7582.



With the success of the county profiles used in the series "Welfare Reform: By the Numbers," we decided to provide updates through a new series called "Kentucky: By the Numbers." These updates will be provided on an occasional basis as new data become available. Copies are also available online at the Social, Natural and Agricultural Resources Information Laboratory at http://snril.ca.uky.edu

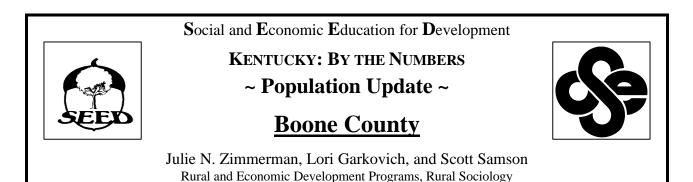
September, 1999

Population Estimates	<u>County</u>	<u>State</u>
Total Population Estimate (1998)	29,133	3,936,499
Population Estimates by Age Group (1997)		
Total Population (1997)	29,784	3,908,124
Ages 0-4 (1997)	1,913	256,761
Ages 5-17 (1997)	5,760	704,441
Ages 18-24 (1997)	2,934	398,738
Ages 25-44 (1997)	8,677	1,196,429
Ages 45-64 (1997)	6,565	862,862
Ages 65 and over (1997)	3,935	488,893
Ages 85 and over (1997)	441	55,480
Population Estimates by Race (1996)		
Total Population (1996)	30,053	3,882,545
White	29,098	3,573,521
White Hispanic	90	24,322
White Non-Hispanic	29,008	3,549,199
Black	809	278,412
American Indian	41	5,848
Asian & Pacific Islander	105	24,764
Total Hispanic	93	28,240

These data are from the U.S. Census Bureau and were downloaded from their website at http://www.census.gov/population/www/estimates/countypop.html

Population estimates by place are also available from the Kentucky Population Research website http://cbpa.louisville.edu/ksdc/

SEED (Social and Economic Education for Development) is a program of the Kentucky Cooperative Extension Service at the University of Kentucky. Faculty draw on the resources of the Social and Natural Resources Information Laboratory and professional contacts at the University of Kentucky, other agencies, and community programs throughout the country. For more information contact your local Cooperative Extension office or Dr. Richard C. Maurer, SEED, 500 Garrigus Building, University of Kentucky, Lexington, KY 40546 or call (606) 257-7582.



With the success of the county profiles used in the series "Welfare Reform: By the Numbers," we decided to provide updates through a new series called "Kentucky: By the Numbers." These updates will be provided on an occasional basis as new data become available. Copies are also available online at the Social, Natural and Agricultural Resources Information Laboratory at http://snril.ca.uky.edu

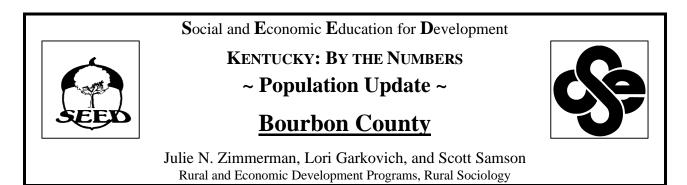
September, 1999

Population Estimates	<u>County</u>	<u>State</u>
Total Population Estimate (1998)	79,671	3,936,499
Population Estimates by Age Group (1997)		
Total Population (1997)	76,173	3,908,124
Ages 0-4 (1997)	6,071	256,761
Ages 5-17 (1997)	15,193	704,441
Ages 18-24 (1997)	6,815	398,738
Ages 25-44 (1997)	25,860	1,196,429
Ages 45-64 (1997)	16,036	862,862
Ages 65 and over (1997)	6,198	488,893
Ages 85 and over (1997)	663	55,480
Population Estimates by Race (1996)		
Total Population (1996)	72,844	3,882,545
White	71,655	3,573,521
White Hispanic	481	24,322
White Non-Hispanic	71,174	3,549,199
Black	486	278,412
American Indian	101	5,848
Asian & Pacific Islander	602	24,764
Total Hispanic	507	28,240

These data are from the U.S. Census Bureau and were downloaded from their website at http://www.census.gov/population/www/estimates/countypop.html

Population estimates by place are also available from the Kentucky Population Research website http://cbpa.louisville.edu/ksdc/

SEED (Social and Economic Education for Development) is a program of the Kentucky Cooperative Extension Service at the University of Kentucky. Faculty draw on the resources of the Social and Natural Resources Information Laboratory and professional contacts at the University of Kentucky, other agencies, and community programs throughout the country. For more information contact your local Cooperative Extension office or Dr. Richard C. Maurer, SEED, 500 Garrigus Building, University of Kentucky, Lexington, KY 40546 or call (606) 257-7582.



With the success of the county profiles used in the series "Welfare Reform: By the Numbers," we decided to provide updates through a new series called "Kentucky: By the Numbers." These updates will be provided on an occasional basis as new data become available. Copies are also available online at the Social, Natural and Agricultural Resources Information Laboratory at http://snril.ca.uky.edu

Population Estimates	<u>County</u>	<u>State</u>
Total Population Estimate (1998)	19,368	3,936,499
Population Estimates by Age Group (1997)		
Total Population (1997)	19,349	3,908,124
Ages 0-4 (1997)	1,274	256,761
Ages 5-17 (1997)	3,517	704,441
Ages 18-24 (1997)	1,692	398,738
Ages 25-44 (1997)	5,794	1,196,429
Ages 45-64 (1997)	4,453	862,862
Ages 65 and over (1997)	2,619	488,893
Ages 85 and over (1997)	295	55,480
Population Estimates by Race (1996)		
Total Population (1996)	19,221	3,882,545
White	17,475	3,573,521
White Hispanic	84	24,322
White Non-Hispanic	17,391	3,549,199
Black	1,692	278,412
American Indian	21	5,848
Asian & Pacific Islander	33	24,764
Total Hispanic	90	28,240

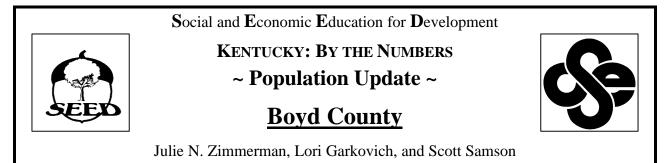
These data are from the U.S. Census Bureau and were downloaded from their website at http://www.census.gov/population/www/estimates/countypop.html

Population estimates by place are also available from the Kentucky Population Research website http://cbpa.louisville.edu/ksdc/

SEED (Social and Economic Education for Development) is a program of the Kentucky Cooperative Extension Service at the University of Kentucky. Faculty draw on the resources of the Social and Natural Resources Information Laboratory and professional contacts at the University of Kentucky, other agencies, and community programs throughout the country. For more information contact your local Cooperative Extension office or Dr. Richard C. Maurer, SEED, 500 Garrigus Building, University of Kentucky, Lexington, KY 40546 or call (606) 257-7582.

Educational programs of the Kentucky Cooperative Extension Service serves all people regardless of race, color, age, sex, religion, disability, or national origin.

September, 1999



Rural and Economic Development Programs, Rural Sociology

University of Kentucky, College of Agriculture

September, 1999

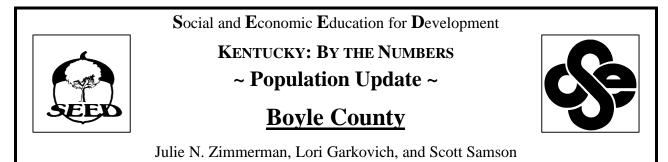
With the success of the county profiles used in the series "Welfare Reform: By the Numbers," we decided to provide updates through a new series called "Kentucky: By the Numbers." These updates will be provided on an occasional basis as new data become available. Copies are also available online at the Social, Natural and Agricultural Resources Information Laboratory at http://snril.ca.uky.edu

Population Estimates	<u>County</u>	<u>State</u>
Total Population Estimate (1998)	49,543	3,936,499
Population Estimates by Age Group (1997)		
Total Population (1997)	49,865	3,908,124
Ages 0-4 (1997)	2,776	256,761
Ages 5-17 (1997)	8,209	704,441
Ages 18-24 (1997)	3,933	398,738
Ages 25-44 (1997)	15,025	1,196,429
Ages 45-64 (1997)	12,661	862,862
Ages 65 and over (1997)	7,261	488,893
Ages 85 and over (1997)	765	55,480
Population Estimates by Race (1996)		
Total Population (1996)	50,114	3,882,545
White	48,739	3,573,521
White Hispanic	446	24,322
White Non-Hispanic	48,293	3,549,199
Black	1,094	278,412
American Indian	89	5,848
Asian & Pacific Islander	192	24,764
Total Hispanic	571	28,240

These data are from the U.S. Census Bureau and were downloaded from their website at http://www.census.gov/population/www/estimates/countypop.html

Population estimates by place are also available from the Kentucky Population Research website http://cbpa.louisville.edu/ksdc/

SEED (Social and Economic Education for Development) is a program of the Kentucky Cooperative Extension Service at the University of Kentucky. Faculty draw on the resources of the Social and Natural Resources Information Laboratory and professional contacts at the University of Kentucky, other agencies, and community programs throughout the country. For more information contact your local Cooperative Extension office or Dr. Richard C. Maurer, SEED, 500 Garrigus Building, University of Kentucky, Lexington, KY 40546 or call (606) 257-7582.



Julie N. Zimmerman, Lori Garkovich, and Scott Samson Rural and Economic Development Programs, Rural Sociology

University of Kentucky, College of Agriculture

September, 1999

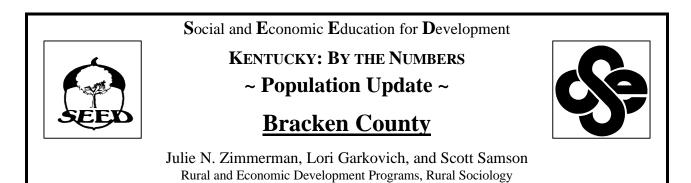
With the success of the county profiles used in the series "Welfare Reform: By the Numbers," we decided to provide updates through a new series called "Kentucky: By the Numbers." These updates will be provided on an occasional basis as new data become available. Copies are also available online at the Social, Natural and Agricultural Resources Information Laboratory at http://snril.ca.uky.edu

Population Estimates	<u>County</u>	<u>State</u>
Total Population Estimate (1998)	27,186	3,936,499
Population Estimates by Age Group (1997)		
Total Population (1997)	27,069	3,908,124
Ages 0-4 (1997)	1,567	256,761
Ages 5-17 (1997)	4,637	704,441
Ages 18-24 (1997)	2,808	398,738
Ages 25-44 (1997)	7,984	1,196,429
Ages 45-64 (1997)	6,244	862,862
Ages 65 and over (1997)	3,829	488,893
Ages 85 and over (1997)	429	55,480
Population Estimates by Race (1996)		
Total Population (1996)	26,908	3,882,545
White	24,176	3,573,521
White Hispanic	135	24,322
White Non-Hispanic	24,041	3,549,199
Black	2,616	278,412
American Indian	18	5,848
Asian & Pacific Islander	98	24,764
Total Hispanic	140	28,240

These data are from the U.S. Census Bureau and were downloaded from their website at http://www.census.gov/population/www/estimates/countypop.html

Population estimates by place are also available from the Kentucky Population Research website http://cbpa.louisville.edu/ksdc/

SEED (Social and Economic Education for Development) is a program of the Kentucky Cooperative Extension Service at the University of Kentucky. Faculty draw on the resources of the Social and Natural Resources Information Laboratory and professional contacts at the University of Kentucky, other agencies, and community programs throughout the country. For more information contact your local Cooperative Extension office or Dr. Richard C. Maurer, SEED, 500 Garrigus Building, University of Kentucky, Lexington, KY 40546 or call (606) 257-7582.



With the success of the county profiles used in the series "Welfare Reform: By the Numbers," we decided to provide updates through a new series called "Kentucky: By the Numbers." These updates will be provided on an occasional basis as new data become available. Copies are also available online at the Social, Natural and Agricultural Resources Information Laboratory at http://snril.ca.uky.edu

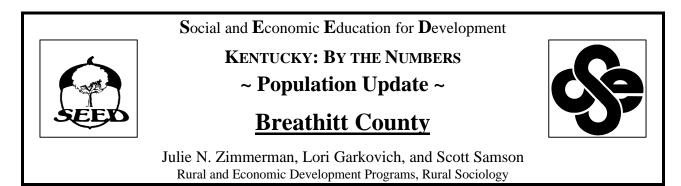
September, 1999

Population Estimates	<u>County</u>	<u>State</u>
Total Population Estimate (1998)	8,455	3,936,499
Population Estimates by Age Group (1997)		
Total Population (1997)	8,291	3,908,124
Ages 0-4 (1997)	525	256,761
Ages 5-17 (1997)	1,510	704,441
Ages 18-24 (1997)	724	398,738
Ages 25-44 (1997)	2,268	1,196,429
Ages 45-64 (1997)	1,980	862,862
Ages 65 and over (1997)	1,284	488,893
Ages 85 and over (1997)	170	55,480
Population Estimates by Race (1996)		
Total Population (1996)	8,254	3,882,545
White	8,196	3,573,521
White Hispanic	15	24,322
White Non-Hispanic	8,181	3,549,199
Black	47	278,412
American Indian	10	5,848
Asian & Pacific Islander	1	24,764
Total Hispanic	15	28,240

These data are from the U.S. Census Bureau and were downloaded from their website at http://www.census.gov/population/www/estimates/countypop.html

Population estimates by place are also available from the Kentucky Population Research website http://cbpa.louisville.edu/ksdc/

SEED (Social and Economic Education for Development) is a program of the Kentucky Cooperative Extension Service at the University of Kentucky. Faculty draw on the resources of the Social and Natural Resources Information Laboratory and professional contacts at the University of Kentucky, other agencies, and community programs throughout the country. For more information contact your local Cooperative Extension office or Dr. Richard C. Maurer, SEED, 500 Garrigus Building, University of Kentucky, Lexington, KY 40546 or call (606) 257-7582.



With the success of the county profiles used in the series "Welfare Reform: By the Numbers," we decided to provide updates through a new series called "Kentucky: By the Numbers." These updates will be provided on an occasional basis as new data become available. Copies are also available online at the Social, Natural and Agricultural Resources Information Laboratory at http://snril.ca.uky.edu

September, 1999

Population Estimates	<u>County</u>	<u>State</u>
Total Population Estimate (1998)	15,686	3,936,499
Population Estimates by Age Group (1997)		
Total Population (1997)	15,642	3,908,124
Ages 0-4 (1997)	1,024	256,761
Ages 5-17 (1997)	3,243	704,441
Ages 18-24 (1997)	1,602	398,738
Ages 25-44 (1997)	4,685	1,196,429
Ages 45-64 (1997)	3,372	862,862
Ages 65 and over (1997)	1,716	488,893
Ages 85 and over (1997)	203	55,480
Population Estimates by Race (1996)		
Total Population (1996)	15,518	3,882,545
White	15,450	3,573,521
White Hispanic	28	24,322
White Non-Hispanic	15,422	3,549,199
Black	33	278,412
American Indian	12	5,848
Asian & Pacific Islander	23	24,764
Total Hispanic	28	28,240

These data are from the U.S. Census Bureau and were downloaded from their website at http://www.census.gov/population/www/estimates/countypop.html

Population estimates by place are also available from the Kentucky Population Research website http://cbpa.louisville.edu/ksdc/

SEED (Social and Economic Education for Development) is a program of the Kentucky Cooperative Extension Service at the University of Kentucky. Faculty draw on the resources of the Social and Natural Resources Information Laboratory and professional contacts at the University of Kentucky, other agencies, and community programs throughout the country. For more information contact your local Cooperative Extension office or Dr. Richard C. Maurer, SEED, 500 Garrigus Building, University of Kentucky, Lexington, KY 40546 or call (606) 257-7582.

Social and Economic Education for Development



KENTUCKY: BY THE NUMBERS ~ Population Update ~

Breckinridge County



Julie N. Zimmerman, Lori Garkovich, and Scott Samson Rural and Economic Development Programs, Rural Sociology

University of Kentucky, College of Agriculture

September, 1999

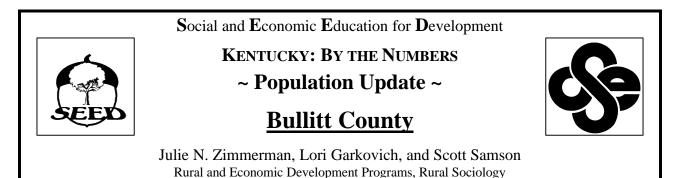
With the success of the county profiles used in the series "Welfare Reform: By the Numbers," we decided to provide updates through a new series called "Kentucky: By the Numbers." These updates will be provided on an occasional basis as new data become available. Copies are also available online at the Social, Natural and Agricultural Resources Information Laboratory at http://snril.ca.uky.edu

Population Estimates	<u>County</u>	<u>State</u>
Total Population Estimate (1998)	17,465	3,936,499
Population Estimates by Age Group (1997)		
Total Population (1997)	17,299	3,908,124
Ages 0-4 (1997)	1,076	256,761
Ages 5-17 (1997)	3,254	704,441
Ages 18-24 (1997)	1,339	398,738
Ages 25-44 (1997)	4,857	1,196,429
Ages 45-64 (1997)	4,176	862,862
Ages 65 and over (1997)	2,597	488,893
Ages 85 and over (1997)	255	55,480
Population Estimates by Race (1996)		
Total Population (1996)	16,919	3,882,545
White	16,248	3,573,521
White Hispanic	55	24,322
White Non-Hispanic	16,193	3,549,199
Black	622	278,412
American Indian	30	5,848
Asian & Pacific Islander	19	24,764
Total Hispanic	58	28,240

These data are from the U.S. Census Bureau and were downloaded from their website at http://www.census.gov/population/www/estimates/countypop.html

Population estimates by place are also available from the Kentucky Population Research website http://cbpa.louisville.edu/ksdc/

SEED (Social and Economic Education for Development) is a program of the Kentucky Cooperative Extension Service at the University of Kentucky. Faculty draw on the resources of the Social and Natural Resources Information Laboratory and professional contacts at the University of Kentucky, other agencies, and community programs throughout the country. For more information contact your local Cooperative Extension office or Dr. Richard C. Maurer, SEED, 500 Garrigus Building, University of Kentucky, Lexington, KY 40546 or call (606) 257-7582.



September, 1999

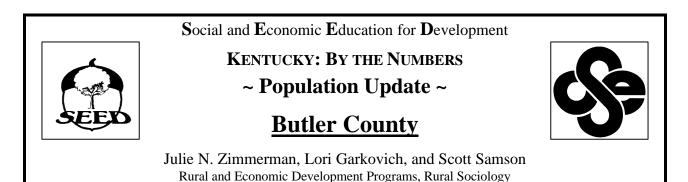
With the success of the county profiles used in the series "Welfare Reform: By the Numbers," we decided to provide updates through a new series called "Kentucky: By the Numbers." These updates will be provided on an occasional basis as new data become available. Copies are also available online at the Social, Natural and Agricultural Resources Information Laboratory at http://snril.ca.uky.edu

Population Estimates	<u>County</u>	<u>State</u>
Total Population Estimate (1998)	59,304	3,936,499
Population Estimates by Age Group (1997)		
Total Population (1997)	58,005	3,908,124
Ages 0-4 (1997)	4,058	256,761
Ages 5-17 (1997)	12,022	704,441
Ages 18-24 (1997)	5,759	398,738
Ages 25-44 (1997)	19,217	1,196,429
Ages 45-64 (1997)	13,026	862,862
Ages 65 and over (1997)	3,923	488,893
Ages 85 and over (1997)	341	55,480
Population Estimates by Race (1996)		
Total Population (1996)	57,092	3,882,545
White	56,607	3,573,521
White Hispanic	253	24,322
White Non-Hispanic	56,354	3,549,199
Black	245	278,412
American Indian	93	5,848
Asian & Pacific Islander	147	24,764
Total Hispanic	265	28,240

These data are from the U.S. Census Bureau and were downloaded from their website at http://www.census.gov/population/www/estimates/countypop.html

Population estimates by place are also available from the Kentucky Population Research website http://cbpa.louisville.edu/ksdc/

SEED (Social and Economic Education for Development) is a program of the Kentucky Cooperative Extension Service at the University of Kentucky. Faculty draw on the resources of the Social and Natural Resources Information Laboratory and professional contacts at the University of Kentucky, other agencies, and community programs throughout the country. For more information contact your local Cooperative Extension office or Dr. Richard C. Maurer, SEED, 500 Garrigus Building, University of Kentucky, Lexington, KY 40546 or call (606) 257-7582.



September, 1999

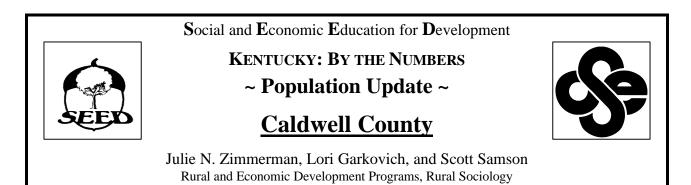
With the success of the county profiles used in the series "Welfare Reform: By the Numbers," we decided to provide updates through a new series called "Kentucky: By the Numbers." These updates will be provided on an occasional basis as new data become available. Copies are also available online at the Social, Natural and Agricultural Resources Information Laboratory at http://snril.ca.uky.edu

Population Estimates	<u>County</u>	<u>State</u>
Total Population Estimate (1998)	11,926	3,936,499
Population Estimates by Age Group (1997)		
Total Population (1997)	11,757	3,908,124
Ages 0-4 (1997)	734	256,761
Ages 5-17 (1997)	2,204	704,441
Ages 18-24 (1997)	1,007	398,738
Ages 25-44 (1997)	3,328	1,196,429
Ages 45-64 (1997)	2,761	862,862
Ages 65 and over (1997)	1,723	488,893
Ages 85 and over (1997)	188	55,480
Population Estimates by Race (1996)		
Total Population (1996)	11,657	3,882,545
White	11,564	3,573,521
White Hispanic	50	24,322
White Non-Hispanic	11,514	3,549,199
Black	58	278,412
American Indian	19	5,848
Asian & Pacific Islander	16	24,764
Total Hispanic	50	28,240

These data are from the U.S. Census Bureau and were downloaded from their website at http://www.census.gov/population/www/estimates/countypop.html

Population estimates by place are also available from the Kentucky Population Research website http://cbpa.louisville.edu/ksdc/

SEED (Social and Economic Education for Development) is a program of the Kentucky Cooperative Extension Service at the University of Kentucky. Faculty draw on the resources of the Social and Natural Resources Information Laboratory and professional contacts at the University of Kentucky, other agencies, and community programs throughout the country. For more information contact your local Cooperative Extension office or Dr. Richard C. Maurer, SEED, 500 Garrigus Building, University of Kentucky, Lexington, KY 40546 or call (606) 257-7582.



With the success of the county profiles used in the series "Welfare Reform: By the Numbers," we decided to provide updates through a new series called "Kentucky: By the Numbers." These updates will be provided on an occasional basis as new data become available. Copies are also available online at the Social, Natural and Agricultural Resources Information Laboratory at http://snril.ca.uky.edu

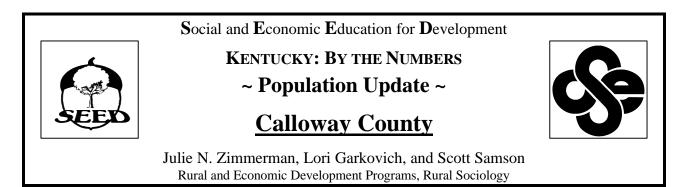
September, 1999

Population Estimates	<u>County</u>	<u>State</u>
Total Population Estimate (1998)	13,314	3,936,499
Population Estimates by Age Group (1997)		
Total Population (1997)	13,341	3,908,124
Ages 0-4 (1997)	758	256,761
Ages 5-17 (1997)	2,214	704,441
Ages 18-24 (1997)	1,054	398,738
Ages 25-44 (1997)	3,538	1,196,429
Ages 45-64 (1997)	3,274	862,862
Ages 65 and over (1997)	2,503	488,893
Ages 85 and over (1997)	314	55,480
Population Estimates by Race (1996)		
Total Population (1996)	13,258	3,882,545
White	12,441	3,573,521
White Hispanic	27	24,322
White Non-Hispanic	12,414	3,549,199
Black	772	278,412
American Indian	34	5,848
Asian & Pacific Islander	11	24,764
Total Hispanic	34	28,240

These data are from the U.S. Census Bureau and were downloaded from their website at http://www.census.gov/population/www/estimates/countypop.html

Population estimates by place are also available from the Kentucky Population Research website http://cbpa.louisville.edu/ksdc/

SEED (Social and Economic Education for Development) is a program of the Kentucky Cooperative Extension Service at the University of Kentucky. Faculty draw on the resources of the Social and Natural Resources Information Laboratory and professional contacts at the University of Kentucky, other agencies, and community programs throughout the country. For more information contact your local Cooperative Extension office or Dr. Richard C. Maurer, SEED, 500 Garrigus Building, University of Kentucky, Lexington, KY 40546 or call (606) 257-7582.



With the success of the county profiles used in the series "Welfare Reform: By the Numbers," we decided to provide updates through a new series called "Kentucky: By the Numbers." These updates will be provided on an occasional basis as new data become available. Copies are also available online at the Social, Natural and Agricultural Resources Information Laboratory at http://snril.ca.uky.edu

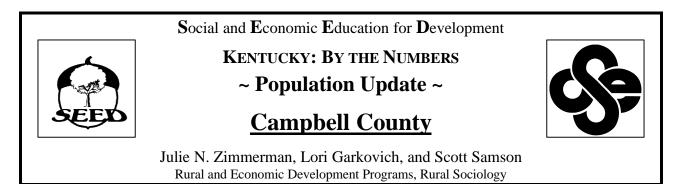
September, 1999

Population Estimates	<u>County</u>	<u>State</u>
Total Population Estimate (1998)	33,478	3,936,499
Population Estimates by Age Group (1997)		
Total Population (1997)	33,072	3,908,124
Ages 0-4 (1997)	1,702	256,761
Ages 5-17 (1997)	4,456	704,441
Ages 18-24 (1997)	6,261	398,738
Ages 25-44 (1997)	8,277	1,196,429
Ages 45-64 (1997)	7,042	862,862
Ages 65 and over (1997)	5,334	488,893
Ages 85 and over (1997)	652	55,480
Population Estimates by Race (1996)		
Total Population (1996)	32,583	3,882,545
White	31,296	3,573,521
White Hispanic	198	24,322
White Non-Hispanic	31,098	3,549,199
Black	1,066	278,412
American Indian	32	5,848
Asian & Pacific Islander	189	24,764
Total Hispanic	202	28,240

These data are from the U.S. Census Bureau and were downloaded from their website at http://www.census.gov/population/www/estimates/countypop.html

Population estimates by place are also available from the Kentucky Population Research website http://cbpa.louisville.edu/ksdc/

SEED (Social and Economic Education for Development) is a program of the Kentucky Cooperative Extension Service at the University of Kentucky. Faculty draw on the resources of the Social and Natural Resources Information Laboratory and professional contacts at the University of Kentucky, other agencies, and community programs throughout the country. For more information contact your local Cooperative Extension office or Dr. Richard C. Maurer, SEED, 500 Garrigus Building, University of Kentucky, Lexington, KY 40546 or call (606) 257-7582.



With the success of the county profiles used in the series "Welfare Reform: By the Numbers," we decided to provide updates through a new series called "Kentucky: By the Numbers." These updates will be provided on an occasional basis as new data become available. Copies are also available online at the Social, Natural and Agricultural Resources Information Laboratory at http://snril.ca.uky.edu

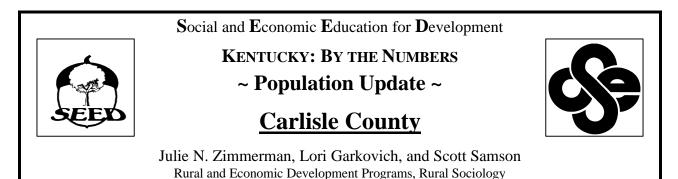
September, 1999

Population Estimates	<u>County</u>	<u>State</u>
Total Population Estimate (1998)	87,381	3,936,499
Population Estimates by Age Group (1997)		
Total Population (1997)	87,422	3,908,124
Ages 0-4 (1997)	6,606	256,761
Ages 5-17 (1997)	15,698	704,441
Ages 18-24 (1997)	8,571	398,738
Ages 25-44 (1997)	26,665	1,196,429
Ages 45-64 (1997)	18,604	862,862
Ages 65 and over (1997)	11,278	488,893
Ages 85 and over (1997)	1,224	55,480
Population Estimates by Race (1996)		
Total Population (1996)	87,083	3,882,545
White	85,685	3,573,521
White Hispanic	387	24,322
White Non-Hispanic	85,298	3,549,199
Black	934	278,412
American Indian	105	5,848
Asian & Pacific Islander	359	24,764
Total Hispanic	425	28,240

These data are from the U.S. Census Bureau and were downloaded from their website at http://www.census.gov/population/www/estimates/countypop.html

Population estimates by place are also available from the Kentucky Population Research website http://cbpa.louisville.edu/ksdc/

SEED (Social and Economic Education for Development) is a program of the Kentucky Cooperative Extension Service at the University of Kentucky. Faculty draw on the resources of the Social and Natural Resources Information Laboratory and professional contacts at the University of Kentucky, other agencies, and community programs throughout the country. For more information contact your local Cooperative Extension office or Dr. Richard C. Maurer, SEED, 500 Garrigus Building, University of Kentucky, Lexington, KY 40546 or call (606) 257-7582.



September, 1999

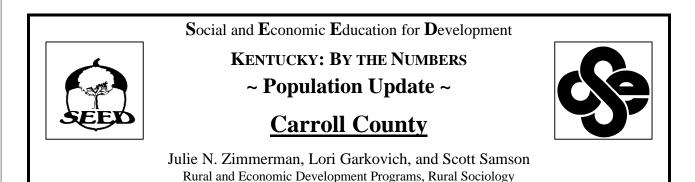
With the success of the county profiles used in the series "Welfare Reform: By the Numbers," we decided to provide updates through a new series called "Kentucky: By the Numbers." These updates will be provided on an occasional basis as new data become available. Copies are also available online at the Social, Natural and Agricultural Resources Information Laboratory at http://snril.ca.uky.edu

Population Estimates	<u>County</u>	<u>State</u>
Total Population Estimate (1998)	5,320	3,936,499
Population Estimates by Age Group (1997)		
Total Population (1997)	5,381	3,908,124
Ages 0-4 (1997)	299	256,761
Ages 5-17 (1997)	922	704,441
Ages 18-24 (1997)	447	398,738
Ages 25-44 (1997)	1,365	1,196,429
Ages 45-64 (1997)	1,355	862,862
Ages 65 and over (1997)	993	488,893
Ages 85 and over (1997)	114	55,480
Population Estimates by Race (1996)		
Total Population (1996)	5,347	3,882,545
White	5,276	3,573,521
White Hispanic	23	24,322
White Non-Hispanic	5,253	3,549,199
Black	55	278,412
American Indian	13	5,848
Asian & Pacific Islander	3	24,764
Total Hispanic	23	28,240

These data are from the U.S. Census Bureau and were downloaded from their website at http://www.census.gov/population/www/estimates/countypop.html

Population estimates by place are also available from the Kentucky Population Research website http://cbpa.louisville.edu/ksdc/

SEED (Social and Economic Education for Development) is a program of the Kentucky Cooperative Extension Service at the University of Kentucky. Faculty draw on the resources of the Social and Natural Resources Information Laboratory and professional contacts at the University of Kentucky, other agencies, and community programs throughout the country. For more information contact your local Cooperative Extension office or Dr. Richard C. Maurer, SEED, 500 Garrigus Building, University of Kentucky, Lexington, KY 40546 or call (606) 257-7582.



September, 1999

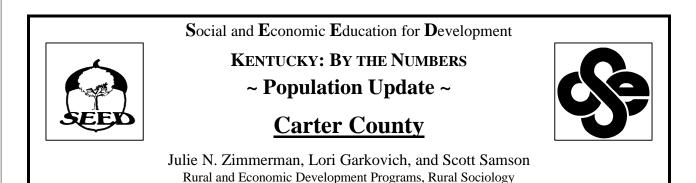
With the success of the county profiles used in the series "Welfare Reform: By the Numbers," we decided to provide updates through a new series called "Kentucky: By the Numbers." These updates will be provided on an occasional basis as new data become available. Copies are also available online at the Social, Natural and Agricultural Resources Information Laboratory at http://snril.ca.uky.edu

Population Estimates	<u>County</u>	<u>State</u>
Total Population Estimate (1998)	9,603	3,936,499
Population Estimates by Age Group (1997)		
Total Population (1997)	9,585	3,908,124
Ages 0-4 (1997)	633	256,761
Ages 5-17 (1997)	1,840	704,441
Ages 18-24 (1997)	816	398,738
Ages 25-44 (1997)	2,761	1,196,429
Ages 45-64 (1997)	2,202	862,862
Ages 65 and over (1997)	1,333	488,893
Ages 85 and over (1997)	134	55,480
Population Estimates by Race (1996)		
Total Population (1996)	9,483	3,882,545
White	9,226	3,573,521
White Hispanic	16	24,322
White Non-Hispanic	9,210	3,549,199
Black	218	278,412
American Indian	20	5,848
Asian & Pacific Islander	19	24,764
Total Hispanic	25	28,240

These data are from the U.S. Census Bureau and were downloaded from their website at http://www.census.gov/population/www/estimates/countypop.html

Population estimates by place are also available from the Kentucky Population Research website http://cbpa.louisville.edu/ksdc/

SEED (Social and Economic Education for Development) is a program of the Kentucky Cooperative Extension Service at the University of Kentucky. Faculty draw on the resources of the Social and Natural Resources Information Laboratory and professional contacts at the University of Kentucky, other agencies, and community programs throughout the country. For more information contact your local Cooperative Extension office or Dr. Richard C. Maurer, SEED, 500 Garrigus Building, University of Kentucky, Lexington, KY 40546 or call (606) 257-7582.



September, 1999

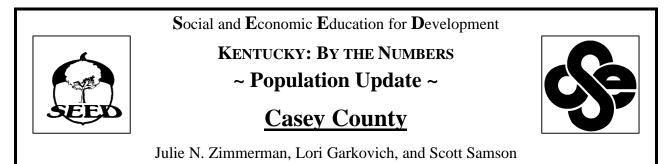
With the success of the county profiles used in the series "Welfare Reform: By the Numbers," we decided to provide updates through a new series called "Kentucky: By the Numbers." These updates will be provided on an occasional basis as new data become available. Copies are also available online at the Social, Natural and Agricultural Resources Information Laboratory at http://snril.ca.uky.edu

Population Estimates	<u>County</u>	<u>State</u>
Total Population Estimate (1998)	26,848	3,936,499
Population Estimates by Age Group (1997)		
Total Population (1997)	26,591	3,908,124
Ages 0-4 (1997)	1,594	256,761
Ages 5-17 (1997)	5,114	704,441
Ages 18-24 (1997)	2,843	398,738
Ages 25-44 (1997)	7,455	1,196,429
Ages 45-64 (1997)	6,203	862,862
Ages 65 and over (1997)	3,382	488,893
Ages 85 and over (1997)	373	55,480
Population Estimates by Race (1996)		
Total Population (1996)	26,256	3,882,545
White	26,177	3,573,521
White Hispanic	76	24,322
White Non-Hispanic	26,101	3,549,199
Black	28	278,412
American Indian	24	5,848
Asian & Pacific Islander	27	24,764
Total Hispanic	79	28,240

These data are from the U.S. Census Bureau and were downloaded from their website at http://www.census.gov/population/www/estimates/countypop.html

Population estimates by place are also available from the Kentucky Population Research website http://cbpa.louisville.edu/ksdc/

SEED (Social and Economic Education for Development) is a program of the Kentucky Cooperative Extension Service at the University of Kentucky. Faculty draw on the resources of the Social and Natural Resources Information Laboratory and professional contacts at the University of Kentucky, other agencies, and community programs throughout the country. For more information contact your local Cooperative Extension office or Dr. Richard C. Maurer, SEED, 500 Garrigus Building, University of Kentucky, Lexington, KY 40546 or call (606) 257-7582.



Rural and Economic Development Programs, Rural Sociology

University of Kentucky, College of Agriculture

September, 1999

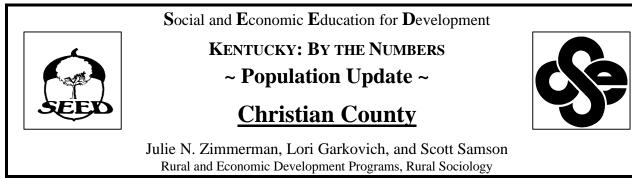
With the success of the county profiles used in the series "Welfare Reform: By the Numbers," we decided to provide updates through a new series called "Kentucky: By the Numbers." These updates will be provided on an occasional basis as new data become available. Copies are also available online at the Social, Natural and Agricultural Resources Information Laboratory at http://snril.ca.uky.edu

Population Estimates	<u>County</u>	<u>State</u>
Total Population Estimate (1998)	14,773	3,936,499
Population Estimates by Age Group (1997)		
Total Population (1997)	14,531	3,908,124
Ages 0-4 (1997)	908	256,761
Ages 5-17 (1997)	2,730	704,441
Ages 18-24 (1997)	1,221	398,738
Ages 25-44 (1997)	4,010	1,196,429
Ages 45-64 (1997)	3,482	862,862
Ages 65 and over (1997)	2,180	488,893
Ages 85 and over (1997)	218	55,480
Population Estimates by Race (1996)		
Total Population (1996)	14,458	3,882,545
White	14,356	3,573,521
White Hispanic	58	24,322
White Non-Hispanic	14,298	3,549,199
Black	48	278,412
American Indian	24	5,848
Asian & Pacific Islander	30	24,764
Total Hispanic	61	28,240

These data are from the U.S. Census Bureau and were downloaded from their website at http://www.census.gov/population/www/estimates/countypop.html

Population estimates by place are also available from the Kentucky Population Research website http://cbpa.louisville.edu/ksdc/

SEED (Social and Economic Education for Development) is a program of the Kentucky Cooperative Extension Service at the University of Kentucky. Faculty draw on the resources of the Social and Natural Resources Information Laboratory and professional contacts at the University of Kentucky, other agencies, and community programs throughout the country. For more information contact your local Cooperative Extension office or Dr. Richard C. Maurer, SEED, 500 Garrigus Building, University of Kentucky, Lexington, KY 40546 or call (606) 257-7582.



With the success of the county profiles used in the series "Welfare Reform: By the Numbers," we decided to provide updates through a new series called "Kentucky: By the Numbers." These updates will be provided on an occasional basis as new data become available. Copies are also available online at the Social, Natural and Agricultural Resources Information Laboratory at http://snril.ca.uky.edu

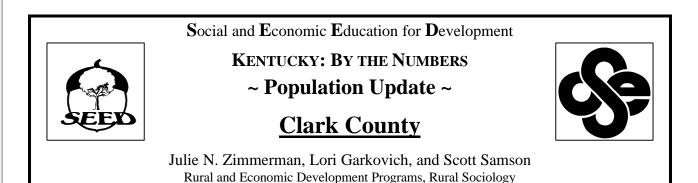
September, 1999

Population Estimates	<u>County</u>	<u>State</u>
Total Population Estimate (1998)	72,493	3,936,499
Population Estimates by Age Group (1997)		
Total Population (1997)	73,229	3,908,124
Ages 0-4 (1997)	6,249	256,761
Ages 5-17 (1997)	12,719	704,441
Ages 18-24 (1997)	11,379	398,738
Ages 25-44 (1997)	22,913	1,196,429
Ages 45-64 (1997)	12,621	862,862
Ages 65 and over (1997)	7,348	488,893
Ages 85 and over (1997)	988	55,480
Population Estimates by Race (1996)		
Total Population (1996)	73,160	3,882,545
White	53,576	3,573,521
White Hispanic	2,421	24,322
White Non-Hispanic	51,155	3,549,199
Black	17,967	278,412
American Indian	335	5,848
Asian & Pacific Islander	1,282	24,764
Total Hispanic	3,125	28,240

These data are from the U.S. Census Bureau and were downloaded from their website at http://www.census.gov/population/www/estimates/countypop.html

Population estimates by place are also available from the Kentucky Population Research website http://cbpa.louisville.edu/ksdc/

SEED (Social and Economic Education for Development) is a program of the Kentucky Cooperative Extension Service at the University of Kentucky. Faculty draw on the resources of the Social and Natural Resources Information Laboratory and professional contacts at the University of Kentucky, other agencies, and community programs throughout the country. For more information contact your local Cooperative Extension office or Dr. Richard C. Maurer, SEED, 500 Garrigus Building, University of Kentucky, Lexington, KY 40546 or call (606) 257-7582.



September, 1999

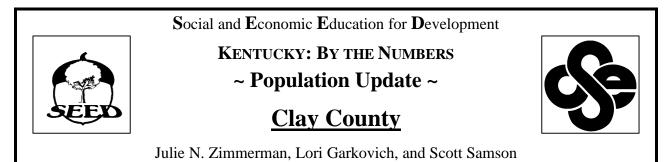
With the success of the county profiles used in the series "Welfare Reform: By the Numbers," we decided to provide updates through a new series called "Kentucky: By the Numbers." These updates will be provided on an occasional basis as new data become available. Copies are also available online at the Social, Natural and Agricultural Resources Information Laboratory at http://snril.ca.uky.edu

Population Estimates	<u>County</u>	<u>State</u>
Total Population Estimate (1998)	31,978	3,936,499
Population Estimates by Age Group (1997)		
Total Population (1997)	31,679	3,908,124
Ages 0-4 (1997)	2,054	256,761
Ages 5-17 (1997)	5,672	704,441
Ages 18-24 (1997)	2,763	398,738
Ages 25-44 (1997)	9,883	1,196,429
Ages 45-64 (1997)	7,394	862,862
Ages 65 and over (1997)	3,913	488,893
Ages 85 and over (1997)	496	55,480
Population Estimates by Race (1996)		
Total Population (1996)	31,485	3,882,545
White	29,565	3,573,521
White Hispanic	121	24,322
White Non-Hispanic	29,444	3,549,199
Black	1,791	278,412
American Indian	70	5,848
Asian & Pacific Islander	59	24,764
Total Hispanic	131	28,240

These data are from the U.S. Census Bureau and were downloaded from their website at http://www.census.gov/population/www/estimates/countypop.html

Population estimates by place are also available from the Kentucky Population Research website http://cbpa.louisville.edu/ksdc/

SEED (Social and Economic Education for Development) is a program of the Kentucky Cooperative Extension Service at the University of Kentucky. Faculty draw on the resources of the Social and Natural Resources Information Laboratory and professional contacts at the University of Kentucky, other agencies, and community programs throughout the country. For more information contact your local Cooperative Extension office or Dr. Richard C. Maurer, SEED, 500 Garrigus Building, University of Kentucky, Lexington, KY 40546 or call (606) 257-7582.



Julie N. Zimmerman, Lori Garkovich, and Scott Samson Rural and Economic Development Programs, Rural Sociology

University of Kentucky, College of Agriculture

September, 1999

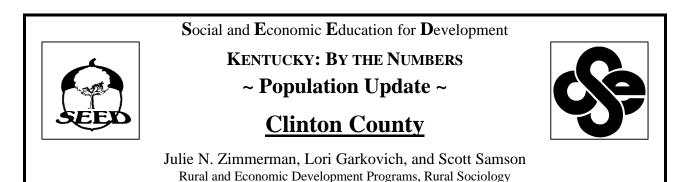
With the success of the county profiles used in the series "Welfare Reform: By the Numbers," we decided to provide updates through a new series called "Kentucky: By the Numbers." These updates will be provided on an occasional basis as new data become available. Copies are also available online at the Social, Natural and Agricultural Resources Information Laboratory at http://snril.ca.uky.edu

Population Estimates	<u>County</u>	<u>State</u>
Total Population Estimate (1998)	22,799	3,936,499
Population Estimates by Age Group (1997)		
Total Population (1997)	22,544	3,908,124
Ages 0-4 (1997)	1,632	256,761
Ages 5-17 (1997)	4,883	704,441
Ages 18-24 (1997)	2,258	398,738
Ages 25-44 (1997)	6,748	1,196,429
Ages 45-64 (1997)	4,623	862,862
Ages 65 and over (1997)	2,400	488,893
Ages 85 and over (1997)	294	55,480
Population Estimates by Race (1996)		
Total Population (1996)	22,590	3,882,545
White	22,139	3,573,521
White Hispanic	51	24,322
White Non-Hispanic	22,088	3,549,199
Black	372	278,412
American Indian	36	5,848
Asian & Pacific Islander	43	24,764
Total Hispanic	53	28,240

These data are from the U.S. Census Bureau and were downloaded from their website at http://www.census.gov/population/www/estimates/countypop.html

Population estimates by place are also available from the Kentucky Population Research website http://cbpa.louisville.edu/ksdc/

SEED (Social and Economic Education for Development) is a program of the Kentucky Cooperative Extension Service at the University of Kentucky. Faculty draw on the resources of the Social and Natural Resources Information Laboratory and professional contacts at the University of Kentucky, other agencies, and community programs throughout the country. For more information contact your local Cooperative Extension office or Dr. Richard C. Maurer, SEED, 500 Garrigus Building, University of Kentucky, Lexington, KY 40546 or call (606) 257-7582.



September, 1999

With the success of the county profiles used in the series "Welfare Reform: By the Numbers," we decided to provide updates through a new series called "Kentucky: By the Numbers." These updates will be provided on an occasional basis as new data become available. Copies are also available online at the Social, Natural and Agricultural Resources Information Laboratory at http://snril.ca.uky.edu

Population Estimates	County	<u>State</u>
Total Population Estimate (1998)	9,346	3,936,499
Population Estimates by Age Group (1997)		
Total Population (1997)	9,311	3,908,124
Ages 0-4 (1997)	544	256,761
Ages 5-17 (1997)	1,644	704,441
Ages 18-24 (1997)	791	398,738
Ages 25-44 (1997)	2,608	1,196,429
Ages 45-64 (1997)	2,294	862,862
Ages 65 and over (1997)	1,430	488,893
Ages 85 and over (1997)	181	55,480
Population Estimates by Race (1996)		
Total Population (1996)	9,256	3,882,545
White	9,226	3,573,521
White Hispanic	45	24,322
White Non-Hispanic	9,181	3,549,199
Black	17	278,412
American Indian	1	5,848
Asian & Pacific Islander	12	24,764
Total Hispanic	45	28,240

These data are from the U.S. Census Bureau and were downloaded from their website at http://www.census.gov/population/www/estimates/countypop.html

Population estimates by place are also available from the Kentucky Population Research website http://cbpa.louisville.edu/ksdc/

SEED (Social and Economic Education for Development) is a program of the Kentucky Cooperative Extension Service at the University of Kentucky. Faculty draw on the resources of the Social and Natural Resources Information Laboratory and professional contacts at the University of Kentucky, other agencies, and community programs throughout the country. For more information contact your local Cooperative Extension office or Dr. Richard C. Maurer, SEED, 500 Garrigus Building, University of Kentucky, Lexington, KY 40546 or call (606) 257-7582.

Social and Economic Education for Development



KENTUCKY: BY THE NUMBERS ~ Population Update ~

Crittenden County



Julie N. Zimmerman, Lori Garkovich, and Scott Samson Rural and Economic Development Programs, Rural Sociology

University of Kentucky, College of Agriculture

September, 1999

With the success of the county profiles used in the series "Welfare Reform: By the Numbers," we decided to provide updates through a new series called "Kentucky: By the Numbers." These updates will be provided on an occasional basis as new data become available. Copies are also available online at the Social, Natural and Agricultural Resources Information Laboratory at http://snril.ca.uky.edu

Population Estimates	<u>County</u>	<u>State</u>
Total Population Estimate (1998)	9,574	3,936,499
Population Estimates by Age Group (1997)		
Total Population (1997)	9,480	3,908,124
Ages 0-4 (1997)	580	256,761
Ages 5-17 (1997)	1,628	704,441
Ages 18-24 (1997)	751	398,738
Ages 25-44 (1997)	2,547	1,196,429
Ages 45-64 (1997)	2,294	862,862
Ages 65 and over (1997)	1,680	488,893
Ages 85 and over (1997)	226	55,480
Population Estimates by Race (1996)		
Total Population (1996)	9,421	3,882,545
White	9,308	3,573,521
White Hispanic	30	24,322
White Non-Hispanic	9,278	3,549,199
Black	88	278,412
American Indian	14	5,848
Asian & Pacific Islander	11	24,764
Total Hispanic	30	28,240

These data are from the U.S. Census Bureau and were downloaded from their website at http://www.census.gov/population/www/estimates/countypop.html

Population estimates by place are also available from the Kentucky Population Research website http://cbpa.louisville.edu/ksdc/

SEED (Social and Economic Education for Development) is a program of the Kentucky Cooperative Extension Service at the University of Kentucky. Faculty draw on the resources of the Social and Natural Resources Information Laboratory and professional contacts at the University of Kentucky, other agencies, and community programs throughout the country. For more information contact your local Cooperative Extension office or Dr. Richard C. Maurer, SEED, 500 Garrigus Building, University of Kentucky, Lexington, KY 40546 or call (606) 257-7582.