KENTUCKY: BY THE NUMBERS COOPERATIVE Social and Economic EXTENSION Education for Development SERVICE ~ Population Projections Update ~ Nelson County UNIVERSITY OF KENTUCKY Community and Economic Julie N. Zimmerman and Alissa Meyer College of Agriculture Development Extension Programs Department of Community and Leadership Development June 2003 With the 2000 Census, the calculation of population projections have been updated by the Census Bureau. In the next few years, most counties in Kentucky are projected to see population increases (106 counties). On the other hand, 14 counties are projected to see their population declines continue. This issue of "Kentucky: By the Numbers" provides the most recent population projections.

"Kentucky: By the Numbers" is a series of county profiles produced on an occasional basis which are developed to support local decision making. The entire series is available online at http://www.ca.uky.edu/snarl.

	<u>County</u>	State
Total Population (1990 Census)	29,710	3,686,891
Total Population (2000 Census)	37,477	4,041,769
Percent Change in the Total Population (1990-2000)	26.1%	9.6%
2005 Projected Population	42,078	4,246,743
Percent Change in the Projected Population (2000-2005)	12.3%	5.1%
2010 Projected Population	46,792	4,442,374
Percent Change in the Projected Population (2005-2010)	11.2%	4.6%
Percent Change in the Projected Population (2000-2010)	24.9%	9.9 %
2015 Projected Population	51,905	4,640,916
2020 Projected Population	57,328	4,843,219
2025 Projected Population	62,881	5,043,016
2030 Projected Population	68,458	5,235,685

These data are from the U.S. Census Bureau and were downloaded from the Kentucky State Data Center at <u>http://ksdc.louisville.edu/</u>

SEED (Social and Economic Education for Development) is a program of the Kentucky Cooperative Extension Service at the University of Kentucky. Faculty draw on the resources of the Social 'N Agricultural Resource Library (SNARL) and professional contacts at the University of Kentucky, other agencies, and community programs throughout the country. For more information contact your local Cooperative Extension office or Dr. Richard C. Maurer, Community and Economic Development Extension Programs, 500 Garrigus Building, University of Kentucky, Lexington, KY 40546 or call (859) 257-7582.

Social and Economic Education for Development

SEED

Community and Economic Development Extension Programs

KENTUCKY: BY THE NUMBERS

~ Population Projections Update ~

Nicholas County



Julie N. Zimmerman and Alissa Meyer Department of Community and Leadership Development June, 2003

With the 2000 Census, the calculation of population projections have been updated by the Census Bureau. In the next few years, most counties in Kentucky are projected to see population increases (106 counties). On the other hand, 14 counties are projected to see their population declines continue. This issue of "Kentucky: By the Numbers" provides the most recent population projections.

"Kentucky: By the Numbers" is a series of county profiles produced on an occasional basis which are developed to support local decision making. The entire series is available online at http://www.ca.uky.edu/snarl.

	<u>County</u>	<u>State</u>
Total Population (1990 Census)	6,725	3,686,891
Total Population (2000 Census)	6,813	4,041,769
Percent Change in the Total Population (1990-2000)	1.3%	9.6%
2005 Projected Population	6,869	4,246,743
Percent Change in the Projected Population (2000-2005)	0.8%	5.1%
2010 Projected Population	6,895	4,442,374
Percent Change in the Projected Population (2005-2010)	0.4%	4.6%
Percent Change in the Projected Population (2000-2010)	1.2%	9.9 %
2015 Projected Population	6,884	4,640,916
2020 Projected Population	6,849	4,843,219
2025 Projected Population	6,790	5,043,016
2030 Projected Population	6,695	5,235,685

These data are from the U.S. Census Bureau and were downloaded from the Kentucky State Data Center at <u>http://ksdc.louisville.edu/</u>

SEED (Social and Economic Education for Development) is a program of the Kentucky Cooperative Extension Service at the University of Kentucky. Faculty draw on the resources of the Social 'N Agricultural Resource Library (SNARL) and professional contacts at the University of Kentucky, other agencies, and community programs throughout the country. For more information contact your local Cooperative Extension office or Dr. Richard C. Maurer, Community and Economic Development Extension Programs, 500 Garrigus Building, University of Kentucky, Lexington, KY 40546 or call (859) 257-7582.

KENTUCKY: BY THE NUMBERS COOPERATIVE Social and Economic EXTENSION Education for Development SERVICE ~ Population Projections Update ~ **Ohio County** UNIVERSITY OF KENTUCKY Community and Economic Julie N. Zimmerman and Alissa Meyer College of Agriculture Development Extension Programs Department of Community and Leadership Development June 2003 With the 2000 Census, the calculation of population projections have been updated by the Census Bureau. In the next few years, most counties in Kentucky are projected to see population increases (106 counties). On the other hand, 14 counties are projected to see their population declines continue. This issue of "Kentucky: By the Numbers" provides the most recent population projections. "Kentucky: By the Numbers" is a series of county profiles produced on an occasional basis which are developed to support local decision making. The entire series is available online at http://www.ca.uky.edu/snarl.

	<u>County</u>	<u>State</u>
Total Population (1990 Census)	21,105	3,686,891
Total Population (2000 Census)	22,916	4,041,769
Percent Change in the Total Population (1990-2000)	8.6%	9.6%
2005 Projected Population	24,119	4,246,743
Percent Change in the Projected Population (2000-2005)	5.2%	5.1%
2010 Projected Population	25,271	4,442,374
Percent Change in the Projected Population (2005-2010)	4.8%	4.6%
Percent Change in the Projected Population (2000-2010)	10.3%	9.9 %
2015 Projected Population	26,374	4,640,916
2020 Projected Population	27,413	4,843,219
2025 Projected Population	28,354	5,043,016
2030 Projected Population	29,167	5,235,685

These data are from the U.S. Census Bureau and were downloaded from the Kentucky State Data Center at <u>http://ksdc.louisville.edu/</u>

SEED (Social and Economic Education for Development) is a program of the Kentucky Cooperative Extension Service at the University of Kentucky. Faculty draw on the resources of the Social 'N Agricultural Resource Library (SNARL) and professional contacts at the University of Kentucky, other agencies, and community programs throughout the country. For more information contact your local Cooperative Extension office or Dr. Richard C. Maurer, Community and Economic Development Extension Programs, 500 Garrigus Building, University of Kentucky, Lexington, KY 40546 or call (859) 257-7582.

KENTUCKY: BY THE NUMBERS COOPERATIVE Social and Economic EXTENSION Education for Development SERVICE ~ Population Projections Update ~ **Oldham County** UNIVERSITY OF KENTUCKY Community and Economic Julie N. Zimmerman and Alissa Meyer College of Agriculture Development Extension Programs Department of Community and Leadership Development June 2003 With the 2000 Census, the calculation of population projections have been updated by the Census Bureau. In the next few years, most counties in Kentucky are projected to see population increases (106 counties). On the other hand, 14 counties are projected to see their population declines continue. This issue of

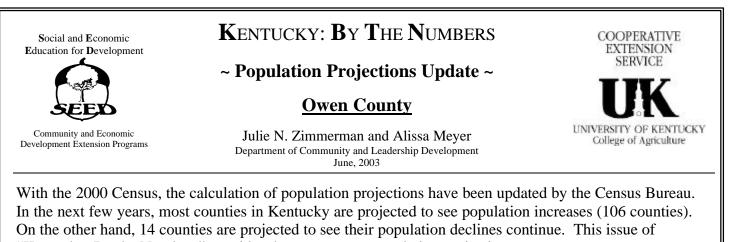
"Kentucky: By the Numbers" provides the most recent population projections.

"Kentucky: By the Numbers" is a series of county profiles produced on an occasional basis which are developed to support local decision making. The entire series is available online at http://www.ca.uky.edu/snarl.

	County	<u>State</u>
Total Population (1990 Census)	33,263	3,686,891
Total Population (2000 Census)	46,178	4,041,769
Percent Change in the Total Population (1990-2000)	38.8%	9.6%
2005 Projected Population	54,441	4,246,743
Percent Change in the Projected Population (2000-2005)	17.9%	5.1%
2010 Projected Population	62,789	4,442,374
Percent Change in the Projected Population (2005-2010)	15.3%	4.6%
Percent Change in the Projected Population (2000-2010)	36.0%	9.9 %
2015 Projected Population	71,753	4,640,916
2020 Projected Population	81,508	4,843,219
2025 Projected Population	91,920	5,043,016
2030 Projected Population	102,650	5,235,685

These data are from the U.S. Census Bureau and were downloaded from the Kentucky State Data Center at <u>http://ksdc.louisville.edu/</u>

SEED (Social and Economic Education for Development) is a program of the Kentucky Cooperative Extension Service at the University of Kentucky. Faculty draw on the resources of the Social 'N Agricultural Resource Library (SNARL) and professional contacts at the University of Kentucky, other agencies, and community programs throughout the country. For more information contact your local Cooperative Extension office or Dr. Richard C. Maurer, Community and Economic Development Extension Programs, 500 Garrigus Building, University of Kentucky, Lexington, KY 40546 or call (859) 257-7582.



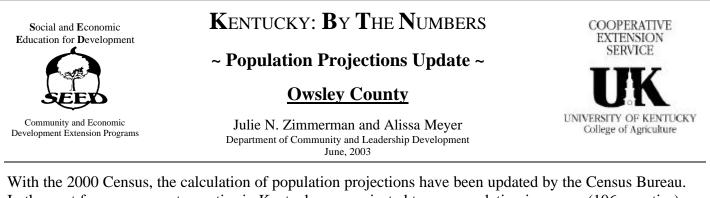
"Kentucky: By the Numbers" provides the most recent population projections.

"Kentucky: By the Numbers" is a series of county profiles produced on an occasional basis which are developed to support local decision making. The entire series is available online at http://www.ca.uky.edu/snarl.

· · · · · · · · · · · · · · · · · · ·	-	
	<u>County</u>	<u>State</u>
Total Population (1990 Census)	9,035	3,686,891
Total Population (2000 Census)	10,547	4,041,769
Percent Change in the Total Population (1990-2000)	16.7%	9.6%
2005 Projected Population	11,575	4,246,743
Percent Change in the Projected Population (2000-2005)	9.7%	5.1%
2010 Projected Population	12,618	4,442,374
Percent Change in the Projected Population (2005-2010)	9.0%	4.6%
Percent Change in the Projected Population (2000-2010)	19.6%	9.9 %
2015 Projected Population	13,728	4,640,916
2020 Projected Population	14,911	4,843,219
2025 Projected Population	16,129	5,043,016
2030 Projected Population	17,361	5,235,685

These data are from the U.S. Census Bureau and were downloaded from the Kentucky State Data Center at <u>http://ksdc.louisville.edu/</u>

SEED (Social and Economic Education for Development) is a program of the Kentucky Cooperative Extension Service at the University of Kentucky. Faculty draw on the resources of the Social 'N Agricultural Resource Library (SNARL) and professional contacts at the University of Kentucky, other agencies, and community programs throughout the country. For more information contact your local Cooperative Extension office or Dr. Richard C. Maurer, Community and Economic Development Extension Programs, 500 Garrigus Building, University of Kentucky, Lexington, KY 40546 or call (859) 257-7582.



In the next few years, most counties in Kentucky are projected to see population increases (106 counties). On the other hand, 14 counties are projected to see their population declines continue. This issue of "Kentucky: By the Numbers" provides the most recent population projections.

"Kentucky: By the Numbers" is a series of county profiles produced on an occasional basis which are developed to support local decision making. The entire series is available online at http://www.ca.uky.edu/snarl.

	<u>County</u>	<u>State</u>
Total Population (1990 Census)	5,036	3,686,891
Total Population (2000 Census)	4,858	4,041,769
Percent Change in the Total Population (1990-2000)	-3.5%	9.6%
2005 Projected Population	4,797	4,246,743
Percent Change in the Projected Population (2000-2005)	-1.3%	5.1%
2010 Projected Population	4,712	4,442,374
Percent Change in the Projected Population (2005-2010)	-1.8%	4.6%
Percent Change in the Projected Population (2000-2010)	-3.0%	9.9 %
2015 Projected Population	4,610	4,640,916
2020 Projected Population	4,492	4,843,219
2025 Projected Population	4,352	5,043,016
2030 Projected Population	4,186	5,235,685

These data are from the U.S. Census Bureau and were downloaded from the Kentucky State Data Center at <u>http://ksdc.louisville.edu/</u>

SEED (Social and Economic Education for Development) is a program of the Kentucky Cooperative Extension Service at the University of Kentucky. Faculty draw on the resources of the Social 'N Agricultural Resource Library (SNARL) and professional contacts at the University of Kentucky, other agencies, and community programs throughout the country. For more information contact your local Cooperative Extension office or Dr. Richard C. Maurer, Community and Economic Development Extension Programs, 500 Garrigus Building, University of Kentucky, Lexington, KY 40546 or call (859) 257-7582.

KENTUCKY: BY THE NUMBERS COOPERATIVE Social and Economic EXTENSION Education for Development SERVICE ~ Population Projections Update ~ **Pendleton County** UNIVERSITY OF KENTUCKY Community and Economic Julie N. Zimmerman and Alissa Meyer College of Agriculture Development Extension Programs Department of Community and Leadership Development June 2003 With the 2000 Census, the calculation of population projections have been updated by the Census Bureau. In the next few years, most counties in Kentucky are projected to see population increases (106 counties).

"Kentucky: By the Numbers" provides the most recent population projections. "Kentucky: By the Numbers" is a series of county profiles produced on an occasional basis which are developed to support local decision making. The entire series is available online at http://www.ca.uky.edu/snarl.

On the other hand, 14 counties are projected to see their population declines continue. This issue of

	County	State
Total Population (1990 Census)	12,036	3,686,891
Total Population (2000 Census)	14,390	4,041,769
Percent Change in the Total Population (1990-2000)	19.6%	9.6%
2005 Projected Population	16,004	4,246,743
Percent Change in the Projected Population (2000-2005)	11.2%	5.1%
2010 Projected Population	17,690	4,442,374
Percent Change in the Projected Population (2005-2010)	10.5%	4.6%
Percent Change in the Projected Population (2000-2010)	22.9%	9.9%
2015 Projected Population	19,496	4,640,916
2020 Projected Population	21,385	4,843,219
2025 Projected Population	23,314	5,043,016
2030 Projected Population	25,261	5,235,685

These data are from the U.S. Census Bureau and were downloaded from the Kentucky State Data Center at <u>http://ksdc.louisville.edu/</u>

SEED (Social and Economic Education for Development) is a program of the Kentucky Cooperative Extension Service at the University of Kentucky. Faculty draw on the resources of the Social 'N Agricultural Resource Library (SNARL) and professional contacts at the University of Kentucky, other agencies, and community programs throughout the country. For more information contact your local Cooperative Extension office or Dr. Richard C. Maurer, Community and Economic Development Extension Programs, 500 Garrigus Building, University of Kentucky, Lexington, KY 40546 or call (859) 257-7582.

KENTUCKY: BY THE NUMBERS COOPERATIVE Social and Economic EXTENSION Education for Development SERVICE ~ Population Projections Update ~ **Perry County** UNIVERSITY OF KENTUCKY Community and Economic Julie N. Zimmerman and Alissa Meyer College of Agriculture Development Extension Programs Department of Community and Leadership Development June 2003 With the 2000 Census, the calculation of population projections have been updated by the Census Bureau. In the next few years, most counties in Kentucky are projected to see population increases (106 counties). On the other hand, 14 counties are projected to see their population declines continue. This issue of "Kentucky: By the Numbers" provides the most recent population projections.

"Kentucky: By the Numbers" is a series of county profiles produced on an occasional basis which are developed to support local decision making. The entire series is available online at http://www.ca.uky.edu/snarl.

	<u>County</u>	<u>State</u>
Total Population (1990 Census)	30,283	3,686,891
Total Population (2000 Census)	29,390	4,041,769
Percent Change in the Total Population (1990-2000)	-2.9%	9.6%
2005 Projected Population	28,870	4,246,743
Percent Change in the Projected Population (2000-2005)	-1.8%	5.1%
2010 Projected Population	28,105	4,442,374
Percent Change in the Projected Population (2005-2010)	-2.6%	4.6%
Percent Change in the Projected Population (2000-2010)	-4.4%	9.9 %
2015 Projected Population	27,111	4,640,916
2020 Projected Population	25,930	4,843,219
2025 Projected Population	24,590	5,043,016
2030 Projected Population	23,077	5,235,685

These data are from the U.S. Census Bureau and were downloaded from the Kentucky State Data Center at <u>http://ksdc.louisville.edu/</u>

SEED (Social and Economic Education for Development) is a program of the Kentucky Cooperative Extension Service at the University of Kentucky. Faculty draw on the resources of the Social 'N Agricultural Resource Library (SNARL) and professional contacts at the University of Kentucky, other agencies, and community programs throughout the country. For more information contact your local Cooperative Extension office or Dr. Richard C. Maurer, Community and Economic Development Extension Programs, 500 Garrigus Building, University of Kentucky, Lexington, KY 40546 or call (859) 257-7582.

KENTUCKY: BY THE NUMBERS COOPERATIVE Social and Economic EXTENSION Education for Development SERVICE ~ Population Projections Update ~ **Pike County** UNIVERSITY OF KENTUCKY Community and Economic Julie N. Zimmerman and Alissa Meyer College of Agriculture Development Extension Programs Department of Community and Leadership Development June. 2003 With the 2000 Census, the calculation of population projections have been updated by the Census Bureau. In the next few years, most counties in Kentucky are projected to see population increases (106 counties). On the other hand, 14 counties are projected to see their population declines continue. This issue of "Kentucky: By the Numbers" provides the most recent population projections. "Kentucky: By the Numbers" is a series of county profiles produced on an occasional basis which are developed to support local decision making. The entire series is available online at http://www.ca.uky.edu/snarl. County <u>State</u> Total Population (1990 Census) 72,583 3,686,891 Total Population (2000 Census) 68.736 4,041,769

-5.3%

9.6%

Percent Change in the Total Population (1990-2000)

2005 Projected Population 66.710 4.246.743 Percent Change in the Projected Population (2000-2005) -2.9% 5.1% 2010 Projected Population 64,207 4,442,374 Percent Change in the Projected Population (2005-2010) -3.8% 4.6% 9.9% *Percent Change in the Projected Population (2000-2010)* -6.6% 2015 Projected Population 61,342 4,640,916 2020 Projected Population 58.214 4.843.219 2025 Projected Population 54,818 5,043,016 2030 Projected Population 51,158 5,235,685

> These data are from the U.S. Census Bureau and were downloaded from the Kentucky State Data Center at http://ksdc.louisville.edu/

SEED (Social and Economic Education for Development) is a program of the Kentucky Cooperative Extension Service at the University of Kentucky. Faculty draw on the resources of the Social 'N Agricultural Resource Library (SNARL) and professional contacts at the University of Kentucky, other agencies, and community programs throughout the country. For more information contact your local Cooperative Extension office or Dr. Richard C. Maurer, Community and Economic Development Extension Programs, 500 Garrigus Building, University of Kentucky, Lexington, KY 40546 or call (859) 257-7582.

KENTUCKY: BY THE NUMBERS COOPERATIVE Social and Economic EXTENSION Education for Development SERVICE ~ Population Projections Update ~ **Powell County** UNIVERSITY OF KENTUCKY Community and Economic Julie N. Zimmerman and Alissa Meyer College of Agriculture Development Extension Programs Department of Community and Leadership Development June 2003 With the 2000 Census, the calculation of population projections have been updated by the Census Bureau. In the next few years, most counties in Kentucky are projected to see population increases (106 counties). On the other hand, 14 counties are projected to see their population declines continue. This issue of "Kentucky: By the Numbers" provides the most recent population projections.

"Kentucky: By the Numbers" is a series of county profiles produced on an occasional basis which are developed to support local decision making. The entire series is available online at http://www.ca.uky.edu/snarl.

	<u>County</u>	<u>State</u>
Total Population (1990 Census)	11,686	3,686,891
Total Population (2000 Census)	13,237	4,041,769
Percent Change in the Total Population (1990-2000)	13.3%	9.6%
2005 Projected Population	14,189	4,246,743
Percent Change in the Projected Population (2000-2005)	7.2%	5.1%
2010 Projected Population	15,063	4,442,374
Percent Change in the Projected Population (2005-2010)	6.2%	4.6%
Percent Change in the Projected Population (2000-2010)	13.8%	9.9 %
2015 Projected Population	15,866	4,640,916
2020 Projected Population	16,590	4,843,219
2025 Projected Population	17,247	5,043,016
2030 Projected Population	17,820	5,235,685

These data are from the U.S. Census Bureau and were downloaded from the Kentucky State Data Center at <u>http://ksdc.louisville.edu/</u>

SEED (Social and Economic Education for Development) is a program of the Kentucky Cooperative Extension Service at the University of Kentucky. Faculty draw on the resources of the Social 'N Agricultural Resource Library (SNARL) and professional contacts at the University of Kentucky, other agencies, and community programs throughout the country. For more information contact your local Cooperative Extension office or Dr. Richard C. Maurer, Community and Economic Development Extension Programs, 500 Garrigus Building, University of Kentucky, Lexington, KY 40546 or call (859) 257-7582.

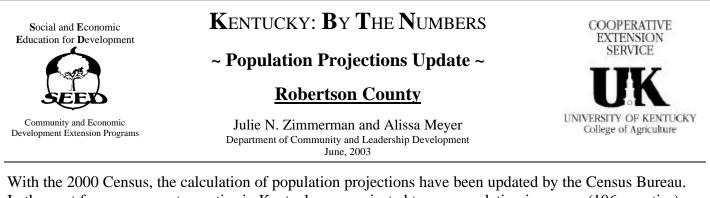
KENTUCKY: BY THE NUMBERS COOPERATIVE Social and Economic EXTENSION Education for Development SERVICE ~ Population Projections Update ~ **Pulaski County** UNIVERSITY OF KENTUCKY Community and Economic Julie N. Zimmerman and Alissa Meyer College of Agriculture Development Extension Programs Department of Community and Leadership Development June 2003 With the 2000 Census, the calculation of population projections have been updated by the Census Bureau. In the next few years, most counties in Kentucky are projected to see population increases (106 counties). On the other hand, 14 counties are projected to see their population declines continue. This issue of "Kentucky: By the Numbers" provides the most recent population projections.

"Kentucky: By the Numbers" is a series of county profiles produced on an occasional basis which are developed to support local decision making. The entire series is available online at http://www.ca.uky.edu/snarl.

	<u>County</u>	<u>State</u>
Total Population (1990 Census)	49,489	3,686,891
Total Population (2000 Census)	56,217	4,041,769
Percent Change in the Total Population (1990-2000)	13.6%	9.6%
2005 Projected Population	59,875	4,246,743
Percent Change in the Projected Population (2000-2005)	6.5%	5.1%
2010 Projected Population	63,228	4,442,374
Percent Change in the Projected Population (2005-2010)	5.6%	4.6%
Percent Change in the Projected Population (2000-2010)	12.5%	9.9 %
2015 Projected Population	66,448	4,640,916
2020 Projected Population	69,558	4,843,219
2025 Projected Population	72,471	5,043,016
2030 Projected Population	75,092	5,235,685

These data are from the U.S. Census Bureau and were downloaded from the Kentucky State Data Center at <u>http://ksdc.louisville.edu/</u>

SEED (Social and Economic Education for Development) is a program of the Kentucky Cooperative Extension Service at the University of Kentucky. Faculty draw on the resources of the Social 'N Agricultural Resource Library (SNARL) and professional contacts at the University of Kentucky, other agencies, and community programs throughout the country. For more information contact your local Cooperative Extension office or Dr. Richard C. Maurer, Community and Economic Development Extension Programs, 500 Garrigus Building, University of Kentucky, Lexington, KY 40546 or call (859) 257-7582.



In the next few years, most counties in Kentucky are projected to see population increases (106 counties). On the other hand, 14 counties are projected to see their population declines continue. This issue of "Kentucky: By the Numbers" provides the most recent population projections.

"Kentucky: By the Numbers" is a series of county profiles produced on an occasional basis which are developed to support local decision making. The entire series is available online at http://www.ca.uky.edu/snarl.

	<u>County</u>	<u>State</u>
Total Population (1990 Census)	2,124	3,686,891
Total Population (2000 Census)	2,266	4,041,769
Percent Change in the Total Population (1990-2000)	6.7%	9.6%
2005 Projected Population	2,340	4,246,743
Percent Change in the Projected Population (2000-2005)	3.3%	5.1%
2010 Projected Population	2,411	4,442,374
Percent Change in the Projected Population (2005-2010)	3.0%	4.6%
Percent Change in the Projected Population (2000-2010)	6.4%	9.9 %
2015 Projected Population	2,476	4,640,916
2020 Projected Population	2,528	4,843,219
2025 Projected Population	2,570	5,043,016
2030 Projected Population	2,597	5,235,685

These data are from the U.S. Census Bureau and were downloaded from the Kentucky State Data Center at <u>http://ksdc.louisville.edu/</u>

SEED (Social and Economic Education for Development) is a program of the Kentucky Cooperative Extension Service at the University of Kentucky. Faculty draw on the resources of the Social 'N Agricultural Resource Library (SNARL) and professional contacts at the University of Kentucky, other agencies, and community programs throughout the country. For more information contact your local Cooperative Extension office or Dr. Richard C. Maurer, Community and Economic Development Extension Programs, 500 Garrigus Building, University of Kentucky, Lexington, KY 40546 or call (859) 257-7582.

KENTUCKY: BY THE NUMBERS COOPERATIVE Social and Economic EXTENSION Education for Development SERVICE ~ Population Projections Update ~ **Rockcastle County** UNIVERSITY OF KENTUCKY Community and Economic Julie N. Zimmerman and Alissa Meyer College of Agriculture Development Extension Programs Department of Community and Leadership Development June 2003 With the 2000 Census, the calculation of population projections have been updated by the Census Bureau.

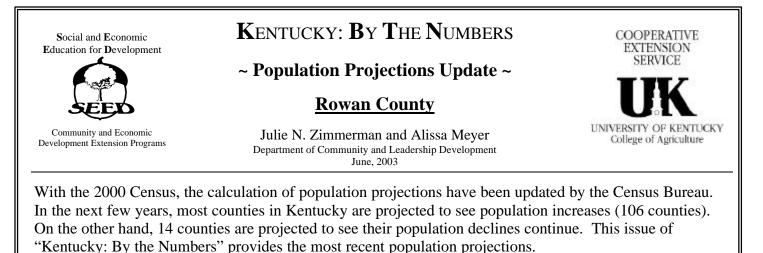
In the next few years, most counties in Kentucky are projected to see population increases (106 counties). On the other hand, 14 counties are projected to see their population declines continue. This issue of "Kentucky: By the Numbers" provides the most recent population projections.

"Kentucky: By the Numbers" is a series of county profiles produced on an occasional basis which are developed to support local decision making. The entire series is available online at http://www.ca.uky.edu/snarl.

	County	<u>State</u>
Total Population (1990 Census)	14,803	3,686,891
Total Population (2000 Census)	16,582	4,041,769
Percent Change in the Total Population (1990-2000)	12.0%	9.6%
2005 Projected Population	17,680	4,246,743
Percent Change in the Projected Population (2000-2005)	6.6%	5.1%
2010 Projected Population	18,723	4,442,374
Percent Change in the Projected Population (2005-2010)	5.9%	4.6%
Percent Change in the Projected Population (2000-2010)	12.9%	9.9 %
2015 Projected Population	19,716	4,640,916
2020 Projected Population	20,662	4,843,219
2025 Projected Population	21,530	5,043,016
2030 Projected Population	22,299	5,235,685

These data are from the U.S. Census Bureau and were downloaded from the Kentucky State Data Center at <u>http://ksdc.louisville.edu/</u>

SEED (Social and Economic Education for Development) is a program of the Kentucky Cooperative Extension Service at the University of Kentucky. Faculty draw on the resources of the Social 'N Agricultural Resource Library (SNARL) and professional contacts at the University of Kentucky, other agencies, and community programs throughout the country. For more information contact your local Cooperative Extension office or Dr. Richard C. Maurer, Community and Economic Development Extension Programs, 500 Garrigus Building, University of Kentucky, Lexington, KY 40546 or call (859) 257-7582.

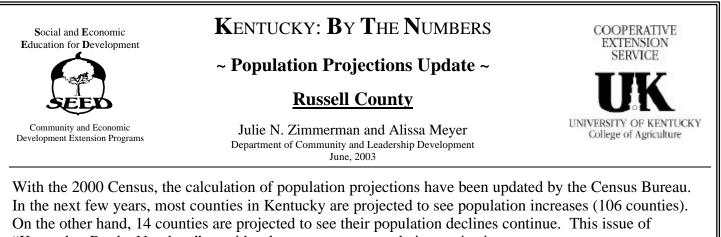


"Kentucky: By the Numbers" is a series of county profiles produced on an occasional basis which are developed to support local decision making. The entire series is available online at http://www.ca.uky.edu/snarl.

support tocal accision making. The entire series is available online at ma		
	<u>County</u>	<u>State</u>
Total Population (1990 Census)	20,353	3,686,891
Total Population (2000 Census)	22,094	4,041,769
Percent Change in the Total Population (1990-2000)	8.6%	9.6%
2005 Projected Population	22,490	4,246,743
Percent Change in the Projected Population (2000-2005)	1.8%	5.1%
2010 Projected Population	22,856	4,442,374
Percent Change in the Projected Population (2005-2010)	1.6%	4.6%
Percent Change in the Projected Population (2000-2010)	3.4%	9.9 %
2015 Projected Population	23,021	4,640,916
2020 Projected Population	23,131	4,843,219
2025 Projected Population	23,136	5,043,016
2030 Projected Population	23,005	5,235,685

These data are from the U.S. Census Bureau and were downloaded from the Kentucky State Data Center at <u>http://ksdc.louisville.edu/</u>

SEED (Social and Economic Education for Development) is a program of the Kentucky Cooperative Extension Service at the University of Kentucky. Faculty draw on the resources of the Social 'N Agricultural Resource Library (SNARL) and professional contacts at the University of Kentucky, other agencies, and community programs throughout the country. For more information contact your local Cooperative Extension office or Dr. Richard C. Maurer, Community and Economic Development Extension Programs, 500 Garrigus Building, University of Kentucky, Lexington, KY 40546 or call (859) 257-7582.



"Kentucky: By the Numbers" provides the most recent population projections.

"Kentucky: By the Numbers" is a series of county profiles produced on an occasional basis which are developed to support local decision making. The entire series is available online at http://www.ca.uky.edu/snarl.

	County	<u>State</u>	
Total Population (1990 Census)	14,716	3,686,891	
Total Population (2000 Census)	16,315	4,041,769	
Percent Change in the Total Population (1990-2000)	10.9%	9.6%	
2005 Projected Population	17,122	4,246,743	
Percent Change in the Projected Population (2000-2005)	4.9%	5.1%	
2010 Projected Population	17,830	4,442,374	
Percent Change in the Projected Population (2005-2010)	4.1%	4.6%	
Percent Change in the Projected Population (2000-2010)	9.3%	9.9%	
2015 Projected Population	18,494	4,640,916	
2020 Projected Population	19,088	4,843,219	
2025 Projected Population	19,584	5,043,016	
2030 Projected Population	19,986	5,235,685	

These data are from the U.S. Census Bureau and were downloaded from the Kentucky State Data Center at <u>http://ksdc.louisville.edu/</u>

SEED (Social and Economic Education for Development) is a program of the Kentucky Cooperative Extension Service at the University of Kentucky. Faculty draw on the resources of the Social 'N Agricultural Resource Library (SNARL) and professional contacts at the University of Kentucky, other agencies, and community programs throughout the country. For more information contact your local Cooperative Extension office or Dr. Richard C. Maurer, Community and Economic Development Extension Programs, 500 Garrigus Building, University of Kentucky, Lexington, KY 40546 or call (859) 257-7582.

KENTUCKY: BY THE NUMBERS COOPERATIVE Social and Economic EXTENSION Education for Development SERVICE ~ Population Projections Update ~ **Scott County** UNIVERSITY OF KENTUCKY Community and Economic Julie N. Zimmerman and Alissa Meyer College of Agriculture Development Extension Programs Department of Community and Leadership Development June. 2003 With the 2000 Census, the calculation of population projections have been updated by the Census Bureau. In the next few years, most counties in Kentucky are projected to see population increases (106 counties). On the other hand, 14 counties are projected to see their population declines continue. This issue of "Kentucky: By the Numbers" provides the most recent population projections. "Kentucky: By the Numbers" is a series of county profiles produced on an occasional basis which are developed to support local decision making. The entire series is available online at http://www.ca.uky.edu/snarl. County State

Total Population (1990 Census) 23,867 3,686,891 Total Population (2000 Census) 33.061 4,041,769 Percent Change in the Total Population (1990-2000) 38.5% 9.6% 2005 Projected Population 38.696 4.246.743 Percent Change in the Projected Population (2000-2005) 17.0% 5.1% 2010 Projected Population 44,851 4,442,374 Percent Change in the Projected Population (2005-2010) 15.9% 4.6% 9.9% *Percent Change in the Projected Population (2000-2010)* 35.7% 2015 Projected Population 51.981 4,640,916 2020 Projected Population 60.146 4.843.219 2025 Projected Population 69,167 5,043,016 2030 Projected Population 78,858 5,235,685

> These data are from the U.S. Census Bureau and were downloaded from the Kentucky State Data Center at http://ksdc.louisville.edu/

SEED (Social and Economic Education for Development) is a program of the Kentucky Cooperative Extension Service at the University of Kentucky. Faculty draw on the resources of the Social 'N Agricultural Resource Library (SNARL) and professional contacts at the University of Kentucky, other agencies, and community programs throughout the country. For more information contact your local Cooperative Extension office or Dr. Richard C. Maurer, Community and Economic Development Extension Programs, 500 Garrigus Building, University of Kentucky, Lexington, KY 40546 or call (859) 257-7582.

KENTUCKY: BY THE NUMBERS COOPERATIVE Social and Economic EXTENSION Education for Development SERVICE ~ Population Projections Update ~ **Shelby County** UNIVERSITY OF KENTUCKY Community and Economic Julie N. Zimmerman and Alissa Meyer College of Agriculture Development Extension Programs Department of Community and Leadership Development June 2003 With the 2000 Census, the calculation of population projections have been updated by the Census Bureau. In the next few years, most counties in Kentucky are projected to see population increases (106 counties). On the other hand, 14 counties are projected to see their population declines continue. This issue of "Kentucky: By the Numbers" provides the most recent population projections.

"Kentucky: By the Numbers" is a series of county profiles produced on an occasional basis which are developed to support local decision making. The entire series is available online at http://www.ca.uky.edu/snarl.

	<u>County</u>	<u>State</u>
Total Population (1990 Census)	24,824	3,686,891
Total Population (2000 Census)	33,337	4,041,769
Percent Change in the Total Population (1990-2000)	34.3%	9.6%
2005 Projected Population	38,811	4,246,743
Percent Change in the Projected Population (2000-2005)	16.4%	5.1%
2010 Projected Population	44,723	4,442,374
Percent Change in the Projected Population (2005-2010)	15.2%	4.6%
Percent Change in the Projected Population (2000-2010)	34.2%	9.9 %
2015 Projected Population	51,426	4,640,916
2020 Projected Population	58,906	4,843,219
2025 Projected Population	67,006	5,043,016
2030 Projected Population	75,621	5,235,685

These data are from the U.S. Census Bureau and were downloaded from the Kentucky State Data Center at

SEED (Social and Economic Education for Development) is a program of the Kentucky Cooperative Extension Service at the University of Kentucky. Faculty draw on the resources of the Social 'N Agricultural Resource Library (SNARL) and professional contacts at the University of Kentucky, other agencies, and community programs throughout the country. For more information contact your local Cooperative Extension office or Dr. Richard C. Maurer, Community and Economic Development Extension Programs, 500 Garrigus Building, University of Kentucky, Lexington, KY 40546 or call (859) 257-7582.

> Educational programs of the Kentucky Cooperative Extension Service serves all people regardless of race, color, age, sex, religion, disability, or national origin.

http://ksdc.louisville.edu/

KENTUCKY: BY THE NUMBERS COOPERATIVE Social and Economic EXTENSION Education for Development SERVICE ~ Population Projections Update ~ **Simpson County** UNIVERSITY OF KENTUCKY Community and Economic Julie N. Zimmerman and Alissa Meyer College of Agriculture Development Extension Programs Department of Community and Leadership Development June 2003 With the 2000 Census, the calculation of population projections have been updated by the Census Bureau. In the next few years, most counties in Kentucky are projected to see population increases (106 counties). On the other hand, 14 counties are projected to see their population declines continue. This issue of "Kentucky: By the Numbers" provides the most recent population projections.

"Kentucky: By the Numbers" is a series of county profiles produced on an occasional basis which are developed to support local decision making. The entire series is available online at http://www.ca.uky.edu/snarl.

	<u>County</u>	<u>State</u>
Total Population (1990 Census)	15,145	3,686,891
Total Population (2000 Census)	16,405	4,041,769
Percent Change in the Total Population (1990-2000)	8.3%	9.6%
2005 Projected Population	17,098	4,246,743
Percent Change in the Projected Population (2000-2005)	4.2%	5.1%
2010 Projected Population	17,737	4,442,374
Percent Change in the Projected Population (2005-2010)	3.7%	4.6%
Percent Change in the Projected Population (2000-2010)	8.1%	9.9 %
2015 Projected Population	18,411	4,640,916
2020 Projected Population	19,105	4,843,219
2025 Projected Population	19,732	5,043,016
2030 Projected Population	20,260	5,235,685

These data are from the U.S. Census Bureau and were downloaded from the Kentucky State Data Center at <u>http://ksdc.louisville.edu/</u>

SEED (Social and Economic Education for Development) is a program of the Kentucky Cooperative Extension Service at the University of Kentucky. Faculty draw on the resources of the Social 'N Agricultural Resource Library (SNARL) and professional contacts at the University of Kentucky, other agencies, and community programs throughout the country. For more information contact your local Cooperative Extension office or Dr. Richard C. Maurer, Community and Economic Development Extension Programs, 500 Garrigus Building, University of Kentucky, Lexington, KY 40546 or call (859) 257-7582.

KENTUCKY: BY THE NUMBERS COOPERATIVE Social and Economic EXTENSION Education for Development SERVICE ~ Population Projections Update ~ **Spencer County** UNIVERSITY OF KENTUCKY Community and Economic Julie N. Zimmerman and Alissa Meyer College of Agriculture Development Extension Programs Department of Community and Leadership Development June 2003 With the 2000 Census, the calculation of population projections have been updated by the Census Bureau. In the next few years, most counties in Kentucky are projected to see population increases (106 counties). On the other hand, 14 counties are projected to see their population declines continue. This issue of

"Kentucky: By the Numbers" provides the most recent population projections.

"Kentucky: By the Numbers" is a series of county profiles produced on an occasional basis which are developed to support local decision making. The entire series is available online at http://www.ca.uky.edu/snarl.

	<u>County</u>	<u>State</u>
Total Population (1990 Census)	6,801	3,686,891
Total Population (2000 Census)	11,766	4,041,769
Percent Change in the Total Population (1990-2000)	73.0%	9.6%
2005 Projected Population	15,640	4,246,743
Percent Change in the Projected Population (2000-2005)	32.9%	5.1%
2010 Projected Population	20,416	4,442,374
Percent Change in the Projected Population (2005-2010)	30.5%	4.6%
Percent Change in the Projected Population (2000-2010)	73.5%	9.9 %
2015 Projected Population	26,520	4,640,916
2020 Projected Population	34,226	4,843,219
2025 Projected Population	43,718	5,043,016
2030 Projected Population	55,221	5,235,685

These data are from the U.S. Census Bureau and were downloaded from the Kentucky State Data Center at <u>http://ksdc.louisville.edu/</u>

SEED (Social and Economic Education for Development) is a program of the Kentucky Cooperative Extension Service at the University of Kentucky. Faculty draw on the resources of the Social 'N Agricultural Resource Library (SNARL) and professional contacts at the University of Kentucky, other agencies, and community programs throughout the country. For more information contact your local Cooperative Extension office or Dr. Richard C. Maurer, Community and Economic Development Extension Programs, 500 Garrigus Building, University of Kentucky, Lexington, KY 40546 or call (859) 257-7582.

KENTUCKY: BY THE NUMBERS COOPERATIVE Social and Economic EXTENSION Education for Development SERVICE ~ Population Projections Update ~ **Taylor County** UNIVERSITY OF KENTUCKY Community and Economic Julie N. Zimmerman and Alissa Meyer College of Agriculture Development Extension Programs Department of Community and Leadership Development June 2003 With the 2000 Census, the calculation of population projections have been updated by the Census Bureau. In the next few years, most counties in Kentucky are projected to see population increases (106 counties). On the other hand, 14 counties are projected to see their population declines continue. This issue of "Kentucky: By the Numbers" provides the most recent population projections.

"Kentucky: By the Numbers" is a series of county profiles produced on an occasional basis which are developed to support local decision making. The entire series is available online at http://www.ca.uky.edu/snarl.

	<u>County</u>	<u>State</u>
Total Population (1990 Census)	21,146	3,686,891
Total Population (2000 Census)	22,927	4,041,769
Percent Change in the Total Population (1990-2000)	8.4%	9.6%
2005 Projected Population	23,622	4,246,743
Percent Change in the Projected Population (2000-2005)	3.0%	5.1%
2010 Projected Population	24,227	4,442,374
Percent Change in the Projected Population (2005-2010)	2.6%	4.6%
Percent Change in the Projected Population (2000-2010)	5.7%	9.9 %
2015 Projected Population	24,758	4,640,916
2020 Projected Population	25,168	4,843,219
2025 Projected Population	25,444	5,043,016
2030 Projected Population	25,611	5,235,685

These data are from the U.S. Census Bureau and were downloaded from the Kentucky State Data Center at <u>http://ksdc.louisville.edu/</u>

SEED (Social and Economic Education for Development) is a program of the Kentucky Cooperative Extension Service at the University of Kentucky. Faculty draw on the resources of the Social 'N Agricultural Resource Library (SNARL) and professional contacts at the University of Kentucky, other agencies, and community programs throughout the country. For more information contact your local Cooperative Extension office or Dr. Richard C. Maurer, Community and Economic Development Extension Programs, 500 Garrigus Building, University of Kentucky, Lexington, KY 40546 or call (859) 257-7582.

KENTUCKY: BY THE NUMBERS COOPERATIVE Social and Economic EXTENSION Education for Development SERVICE ~ Population Projections Update ~ **Todd County** UNIVERSITY OF KENTUCKY Community and Economic Julie N. Zimmerman and Alissa Meyer College of Agriculture Development Extension Programs Department of Community and Leadership Development June. 2003 With the 2000 Census, the calculation of population projections have been updated by the Census Bureau. In the next few years, most counties in Kentucky are projected to see population increases (106 counties). On the other hand, 14 counties are projected to see their population declines continue. This issue of "Kentucky: By the Numbers" provides the most recent population projections. "Kentucky: By the Numbers" is a series of county profiles produced on an occasional basis which are developed to support local decision making. The entire series is available online at http://www.ca.uky.edu/snarl. County State Total Population (1990 Census) 10,940 3,686,891 Total Population (2000 Census) 11.971 4.041.769 Percent Change in the Total Population (1990-2000) 9.4% 9.6% 2005 Projected Population 12.671 4.246.743 Percent Change in the Projected Population (2000-2005) 5.8% 5.1% 2010 Projected Population 13.365 4,442,374 Percent Change in the Projected Population (2005-2010) 5.5% 4.6% 9.9% *Percent Change in the Projected Population (2000-2010)* 11.6% 2015 Projected Population 14,109 4,640,916

2020 Projected Population 2025 Projected Population

2030 Projected Population

These data are from the U.S. Census Bureau and were downloaded from the Kentucky State Data Center at http://ksdc.louisville.edu/

SEED (Social and Economic Education for Development) is a program of the Kentucky Cooperative Extension Service at the University of Kentucky. Faculty draw on the resources of the Social 'N Agricultural Resource Library (SNARL) and professional contacts at the University of Kentucky, other agencies, and community programs throughout the country. For more information contact your local Cooperative Extension office or Dr. Richard C. Maurer, Community and Economic Development Extension Programs, 500 Garrigus Building, University of Kentucky, Lexington, KY 40546 or call (859) 257-7582.

Educational programs of the Kentucky Cooperative Extension Service serves all people regardless of race, color, age, sex, religion, disability, or national origin.

14.871

15,620

16,347

4.843.219

5,043,016

5,235,685

KENTUCKY: BY THE NUMBERS COOPERATIVE Social and Economic EXTENSION Education for Development SERVICE ~ Population Projections Update ~ **Trigg County** UNIVERSITY OF KENTUCKY Community and Economic Julie N. Zimmerman and Alissa Meyer College of Agriculture Development Extension Programs Department of Community and Leadership Development June. 2003 With the 2000 Census, the calculation of population projections have been updated by the Census Bureau. In the next few years, most counties in Kentucky are projected to see population increases (106 counties). On the other hand, 14 counties are projected to see their population declines continue. This issue of "Kentucky: By the Numbers" provides the most recent population projections. "Kentucky: By the Numbers" is a series of county profiles produced on an occasional basis which are developed to support local decision making. The entire series is available online at http://www.ca.uky.edu/snarl. County <u>State</u> Total Population (1990 Census) 10,361 3,686,891

Total Population (2000 Census) 12.597 4.041.769 Percent Change in the Total Population (1990-2000) 21.6% 9.6% 2005 Projected Population 14.136 4.246.743 Percent Change in the Projected Population (2000-2005) 12.2% 5.1% 2010 Projected Population 15,740 4,442,374 Percent Change in the Projected Population (2005-2010) 11.3% 4.6% 9.9% *Percent Change in the Projected Population (2000-2010)* 25.0% 2015 Projected Population 17,472 4,640,916 2020 Projected Population 19.345 4.843.219 2025 Projected Population 21,352 5,043,016 2030 Projected Population 23,468 5,235,685

> These data are from the U.S. Census Bureau and were downloaded from the Kentucky State Data Center at http://ksdc.louisville.edu/

SEED (Social and Economic Education for Development) is a program of the Kentucky Cooperative Extension Service at the University of Kentucky. Faculty draw on the resources of the Social 'N Agricultural Resource Library (SNARL) and professional contacts at the University of Kentucky, other agencies, and community programs throughout the country. For more information contact your local Cooperative Extension office or Dr. Richard C. Maurer, Community and Economic Development Extension Programs, 500 Garrigus Building, University of Kentucky, Lexington, KY 40546 or call (859) 257-7582.

KENTUCKY: BY THE NUMBERS COOPERATIVE Social and Economic EXTENSION Education for Development SERVICE ~ Population Projections Update ~ **Trimble County** UNIVERSITY OF KENTUCKY Community and Economic Julie N. Zimmerman and Alissa Meyer College of Agriculture Development Extension Programs Department of Community and Leadership Development June 2003 With the 2000 Census, the calculation of population projections have been updated by the Census Bureau. In the next few years, most counties in Kentucky are projected to see population increases (106 counties). On the other hand, 14 counties are projected to see their population declines continue. This issue of

"Kentucky: By the Numbers" provides the most recent population projections.

"Kentucky: By the Numbers" is a series of county profiles produced on an occasional basis which are developed to support local decision making. The entire series is available online at http://www.ca.uky.edu/snarl.

	County	<u>State</u>
Total Population (1990 Census)	6,090	3,686,891
Total Population (2000 Census)	8,125	4,041,769
Percent Change in the Total Population (1990-2000)	33.4%	9.6%
2005 Projected Population	9,545	4,246,743
Percent Change in the Projected Population (2000-2005)	17.5%	5.1%
2010 Projected Population	11,134	4,442,374
Percent Change in the Projected Population (2005-2010)	16.6%	4.6%
Percent Change in the Projected Population (2000-2010)	37.0%	9.9%
2015 Projected Population	12,976	4,640,916
2020 Projected Population	15,079	4,843,219
2025 Projected Population	17,408	5,043,016
2030 Projected Population	19,984	5,235,685

These data are from the U.S. Census Bureau and were downloaded from the Kentucky State Data Center at <u>http://ksdc.louisville.edu/</u>

SEED (Social and Economic Education for Development) is a program of the Kentucky Cooperative Extension Service at the University of Kentucky. Faculty draw on the resources of the Social 'N Agricultural Resource Library (SNARL) and professional contacts at the University of Kentucky, other agencies, and community programs throughout the country. For more information contact your local Cooperative Extension office or Dr. Richard C. Maurer, Community and Economic Development Extension Programs, 500 Garrigus Building, University of Kentucky, Lexington, KY 40546 or call (859) 257-7582.

KENTUCKY: BY THE NUMBERS COOPERATIVE Social and Economic EXTENSION Education for Development SERVICE ~ Population Projections Update ~ **Union County** UNIVERSITY OF KENTUCKY Community and Economic Julie N. Zimmerman and Alissa Meyer College of Agriculture Development Extension Programs Department of Community and Leadership Development June 2003 With the 2000 Census, the calculation of population projections have been updated by the Census Bureau. In the next few years, most counties in Kentucky are projected to see population increases (106 counties). On the other hand, 14 counties are projected to see their population declines continue. This issue of "Kentucky: By the Numbers" provides the most recent population projections.

"Kentucky: By the Numbers" is a series of county profiles produced on an occasional basis which are developed to support local decision making. The entire series is available online at http://www.ca.uky.edu/snarl.

	County	State
Total Population (1990 Census)	16,557	3,686,891
Total Population (2000 Census)	15,637	4,041,769
Percent Change in the Total Population (1990-2000)	-5.6%	9.6%
2005 Projected Population	15,361	4,246,743
Percent Change in the Projected Population (2000-2005)	-1.8%	5.1%
2010 Projected Population	15,070	4,442,374
Percent Change in the Projected Population (2005-2010)	-1.9%	4.6%
Percent Change in the Projected Population (2000-2010)	-3.6%	9.9%
2015 Projected Population	14,776	4,640,916
2020 Projected Population	14,478	4,843,219
2025 Projected Population	14,157	5,043,016
2030 Projected Population	13,813	5,235,685

These data are from the U.S. Census Bureau and were downloaded from the Kentucky State Data Center at <u>http://ksdc.louisville.edu/</u>

SEED (Social and Economic Education for Development) is a program of the Kentucky Cooperative Extension Service at the University of Kentucky. Faculty draw on the resources of the Social 'N Agricultural Resource Library (SNARL) and professional contacts at the University of Kentucky, other agencies, and community programs throughout the country. For more information contact your local Cooperative Extension office or Dr. Richard C. Maurer, Community and Economic Development Extension Programs, 500 Garrigus Building, University of Kentucky, Lexington, KY 40546 or call (859) 257-7582.

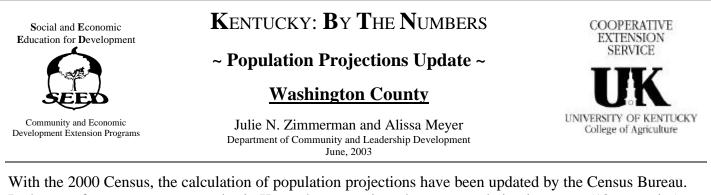
KENTUCKY: BY THE NUMBERS COOPERATIVE Social and Economic EXTENSION Education for Development SERVICE ~ Population Projections Update ~ Warren County UNIVERSITY OF KENTUCKY Community and Economic Julie N. Zimmerman and Alissa Meyer College of Agriculture Development Extension Programs Department of Community and Leadership Development June 2003 With the 2000 Census, the calculation of population projections have been updated by the Census Bureau. In the next few years, most counties in Kentucky are projected to see population increases (106 counties). On the other hand, 14 counties are projected to see their population declines continue. This issue of "Kentucky: By the Numbers" provides the most recent population projections.

"Kentucky: By the Numbers" is a series of county profiles produced on an occasional basis which are developed to support local decision making. The entire series is available online at http://www.ca.uky.edu/snarl.

	<u>County</u>	<u>State</u>
Total Population (1990 Census)	77,720	3,686,891
Total Population (2000 Census)	92,522	4,041,769
Percent Change in the Total Population (1990-2000)	19.0%	9.6%
2005 Projected Population	100,331	4,246,743
Percent Change in the Projected Population (2000-2005)	8.4%	5.1%
2010 Projected Population	108,054	4,442,374
Percent Change in the Projected Population (2005-2010)	7.7%	4.6%
Percent Change in the Projected Population (2000-2010)	16.8%	9.9%
2015 Projected Population	116,102	4,640,916
2020 Projected Population	124,518	4,843,219
2025 Projected Population	133,234	5,043,016
2030 Projected Population	142,201	5,235,685

These data are from the U.S. Census Bureau and were downloaded from the Kentucky State Data Center at <u>http://ksdc.louisville.edu/</u>

SEED (Social and Economic Education for Development) is a program of the Kentucky Cooperative Extension Service at the University of Kentucky. Faculty draw on the resources of the Social 'N Agricultural Resource Library (SNARL) and professional contacts at the University of Kentucky, other agencies, and community programs throughout the country. For more information contact your local Cooperative Extension office or Dr. Richard C. Maurer, Community and Economic Development Extension Programs, 500 Garrigus Building, University of Kentucky, Lexington, KY 40546 or call (859) 257-7582.



In the next few years, most counties in Kentucky are projected to see population increases (106 counties). On the other hand, 14 counties are projected to see their population declines continue. This issue of "Kentucky: By the Numbers" provides the most recent population projections.

"Kentucky: By the Numbers" is a series of county profiles produced on an occasional basis which are developed to support local decision making. The entire series is available online at http://www.ca.uky.edu/snarl.

	<u>County</u>	<u>State</u>
Total Population (1990 Census)	10,441	3,686,891
Total Population (2000 Census)	10,916	4,041,769
Percent Change in the Total Population (1990-2000)	4.5%	9.6%
2005 Projected Population	11,130	4,246,743
Percent Change in the Projected Population (2000-2005)	2.0%	5.1%
2010 Projected Population	11,301	4,442,374
Percent Change in the Projected Population (2005-2010)	1.5%	4.6%
Percent Change in the Projected Population (2000-2010)	3.5%	9.9 %
2015 Projected Population	11,457	4,640,916
2020 Projected Population	11,582	4,843,219
2025 Projected Population	11,654	5,043,016
2030 Projected Population	11,658	5,235,685

These data are from the U.S. Census Bureau and were downloaded from the Kentucky State Data Center at <u>http://ksdc.louisville.edu/</u>

SEED (Social and Economic Education for Development) is a program of the Kentucky Cooperative Extension Service at the University of Kentucky. Faculty draw on the resources of the Social 'N Agricultural Resource Library (SNARL) and professional contacts at the University of Kentucky, other agencies, and community programs throughout the country. For more information contact your local Cooperative Extension office or Dr. Richard C. Maurer, Community and Economic Development Extension Programs, 500 Garrigus Building, University of Kentucky, Lexington, KY 40546 or call (859) 257-7582.

KENTUCKY: BY THE NUMBERS COOPERATIVE Social and Economic EXTENSION Education for Development SERVICE ~ Population Projections Update ~ Wayne County UNIVERSITY OF KENTUCKY Community and Economic Julie N. Zimmerman and Alissa Meyer College of Agriculture Development Extension Programs Department of Community and Leadership Development June 2003 With the 2000 Census, the calculation of population projections have been updated by the Census Bureau. In the next few years, most counties in Kentucky are projected to see population increases (106 counties). On the other hand, 14 counties are projected to see their population declines continue. This issue of "Kentucky: By the Numbers" provides the most recent population projections.

"Kentucky: By the Numbers" is a series of county profiles produced on an occasional basis which are developed to support local decision making. The entire series is available online at http://www.ca.uky.edu/snarl.

	<u>County</u>	<u>State</u>
Total Population (1990 Census)	17,468	3,686,891
Total Population (2000 Census)	19,923	4,041,769
Percent Change in the Total Population (1990-2000)	14.1%	9.6%
2005 Projected Population	21,411	4,246,743
Percent Change in the Projected Population (2000-2005)	7.5%	5.1%
2010 Projected Population	22,863	4,442,374
Percent Change in the Projected Population (2005-2010)	6.8%	4.6%
Percent Change in the Projected Population (2000-2010)	14.8%	9.9 %
2015 Projected Population	24,348	4,640,916
2020 Projected Population	25,838	4,843,219
2025 Projected Population	27,284	5,043,016
2030 Projected Population	28,684	5,235,685

These data are from the U.S. Census Bureau and were downloaded from the Kentucky State Data Center at <u>http://ksdc.louisville.edu/</u>

SEED (Social and Economic Education for Development) is a program of the Kentucky Cooperative Extension Service at the University of Kentucky. Faculty draw on the resources of the Social 'N Agricultural Resource Library (SNARL) and professional contacts at the University of Kentucky, other agencies, and community programs throughout the country. For more information contact your local Cooperative Extension office or Dr. Richard C. Maurer, Community and Economic Development Extension Programs, 500 Garrigus Building, University of Kentucky, Lexington, KY 40546 or call (859) 257-7582.

KENTUCKY: BY THE NUMBERS COOPERATIVE Social and Economic EXTENSION Education for Development SERVICE ~ Population Projections Update ~ Webster County UNIVERSITY OF KENTUCKY Community and Economic Julie N. Zimmerman and Alissa Meyer College of Agriculture Development Extension Programs Department of Community and Leadership Development June 2003 With the 2000 Census, the calculation of population projections have been updated by the Census Bureau. In the next few years, most counties in Kentucky are projected to see population increases (106 counties). On the other hand, 14 counties are projected to see their population declines continue. This issue of

"Kentucky: By the Numbers" provides the most recent population projections.

"Kentucky: By the Numbers" is a series of county profiles produced on an occasional basis which are developed to support local decision making. The entire series is available online at http://www.ca.uky.edu/snarl.

	<u>County</u>	<u>State</u>
Total Population (1990 Census)	13,955	3,686,891
Total Population (2000 Census)	14,120	4,041,769
Percent Change in the Total Population (1990-2000)	1.2%	9.6%
2005 Projected Population	14,362	4,246,743
Percent Change in the Projected Population (2000-2005)	1.7%	5.1%
2010 Projected Population	14,573	4,442,374
Percent Change in the Projected Population (2005-2010)	1.5%	4.6%
Percent Change in the Projected Population (2000-2010)	3.2%	9.9%
2015 Projected Population	14,755	4,640,916
2020 Projected Population	14,856	4,843,219
2025 Projected Population	14,876	5,043,016
2030 Projected Population	14,824	5,235,685

These data are from the U.S. Census Bureau and were downloaded from the Kentucky State Data Center at <u>http://ksdc.louisville.edu/</u>

SEED (Social and Economic Education for Development) is a program of the Kentucky Cooperative Extension Service at the University of Kentucky. Faculty draw on the resources of the Social 'N Agricultural Resource Library (SNARL) and professional contacts at the University of Kentucky, other agencies, and community programs throughout the country. For more information contact your local Cooperative Extension office or Dr. Richard C. Maurer, Community and Economic Development Extension Programs, 500 Garrigus Building, University of Kentucky, Lexington, KY 40546 or call (859) 257-7582.

Social and Economic Education for Development

SEED

Community and Economic Development Extension Programs

KENTUCKY: BY THE NUMBERS

~ Population Projections Update ~

Whitley County



Julie N. Zimmerman and Alissa Meyer Department of Community and Leadership Development June, 2003

With the 2000 Census, the calculation of population projections have been updated by the Census Bureau. In the next few years, most counties in Kentucky are projected to see population increases (106 counties). On the other hand, 14 counties are projected to see their population declines continue. This issue of "Kentucky: By the Numbers" provides the most recent population projections.

"Kentucky: By the Numbers" is a series of county profiles produced on an occasional basis which are developed to support local decision making. The entire series is available online at http://www.ca.uky.edu/snarl.

	<u>County</u>	<u>State</u>
Total Population (1990 Census)	33,326	3,686,891
Total Population (2000 Census)	35,865	4,041,769
Percent Change in the Total Population (1990-2000)	7.6%	9.6%
2005 Projected Population	37,208	4,246,743
Percent Change in the Projected Population (2000-2005)	3.7%	5.1%
2010 Projected Population	38,411	4,442,374
Percent Change in the Projected Population (2005-2010)	3.2%	4.6%
Percent Change in the Projected Population (2000-2010)	7.1%	9.9 %
2015 Projected Population	39,522	4,640,916
2020 Projected Population	40,466	4,843,219
2025 Projected Population	41,201	5,043,016
2030 Projected Population	41,720	5,235,685

These data are from the U.S. Census Bureau and were downloaded from the Kentucky State Data Center at <u>http://ksdc.louisville.edu/</u>

SEED (Social and Economic Education for Development) is a program of the Kentucky Cooperative Extension Service at the University of Kentucky. Faculty draw on the resources of the Social 'N Agricultural Resource Library (SNARL) and professional contacts at the University of Kentucky, other agencies, and community programs throughout the country. For more information contact your local Cooperative Extension office or Dr. Richard C. Maurer, Community and Economic Development Extension Programs, 500 Garrigus Building, University of Kentucky, Lexington, KY 40546 or call (859) 257-7582.

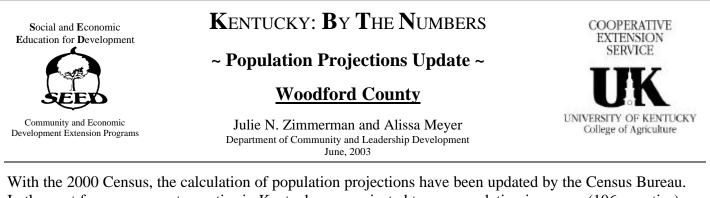
KENTUCKY: BY THE NUMBERS COOPERATIVE Social and Economic EXTENSION Education for Development SERVICE ~ Population Projections Update ~ **Wolfe County** UNIVERSITY OF KENTUCKY Community and Economic Julie N. Zimmerman and Alissa Meyer College of Agriculture Development Extension Programs Department of Community and Leadership Development June 2003 With the 2000 Census, the calculation of population projections have been updated by the Census Bureau. In the next few years, most counties in Kentucky are projected to see population increases (106 counties). On the other hand, 14 counties are projected to see their population declines continue. This issue of "Kentucky: By the Numbers" provides the most recent population projections.

"Kentucky: By the Numbers" is a series of county profiles produced on an occasional basis which are developed to support local decision making. The entire series is available online at http://www.ca.uky.edu/snarl.

	County	<u>State</u>
Total Population (1990 Census)	6,503	3,686,891
Total Population (2000 Census)	7,065	4,041,769
Percent Change in the Total Population (1990-2000)	8.6%	9.6%
2005 Projected Population	7,413	4,246,743
Percent Change in the Projected Population (2000-2005)	4.9%	5.1%
2010 Projected Population	7,715	4,442,374
Percent Change in the Projected Population (2005-2010)	4.1%	4.6%
Percent Change in the Projected Population (2000-2010)	9.2%	9.9 %
2015 Projected Population	7,975	4,640,916
2020 Projected Population	8,197	4,843,219
2025 Projected Population	8,376	5,043,016
2030 Projected Population	8,501	5,235,685

These data are from the U.S. Census Bureau and were downloaded from the Kentucky State Data Center at <u>http://ksdc.louisville.edu/</u>

SEED (Social and Economic Education for Development) is a program of the Kentucky Cooperative Extension Service at the University of Kentucky. Faculty draw on the resources of the Social 'N Agricultural Resource Library (SNARL) and professional contacts at the University of Kentucky, other agencies, and community programs throughout the country. For more information contact your local Cooperative Extension office or Dr. Richard C. Maurer, Community and Economic Development Extension Programs, 500 Garrigus Building, University of Kentucky, Lexington, KY 40546 or call (859) 257-7582.



In the next few years, most counties in Kentucky are projected to see population increases (106 counties). On the other hand, 14 counties are projected to see their population declines continue. This issue of "Kentucky: By the Numbers" provides the most recent population projections.

"Kentucky: By the Numbers" is a series of county profiles produced on an occasional basis which are developed to support local decision making. The entire series is available online at http://www.ca.uky.edu/snarl.

	<u>County</u>	<u>State</u>
Total Population (1990 Census)	19,955	3,686,891
Total Population (2000 Census)	23,208	4,041,769
Percent Change in the Total Population (1990-2000)	16.3%	9.6%
2005 Projected Population	24,896	4,246,743
Percent Change in the Projected Population (2000-2005)	7.3%	5.1%
2010 Projected Population	26,427	4,442,374
Percent Change in the Projected Population (2005-2010)	6.1%	4.6%
Percent Change in the Projected Population (2000-2010)	13.9%	9.9 %
2015 Projected Population	27,897	4,640,916
2020 Projected Population	29,288	4,843,219
2025 Projected Population	30,485	5,043,016
2030 Projected Population	31,408	5,235,685

These data are from the U.S. Census Bureau and were downloaded from the Kentucky State Data Center at <u>http://ksdc.louisville.edu/</u>

SEED (Social and Economic Education for Development) is a program of the Kentucky Cooperative Extension Service at the University of Kentucky. Faculty draw on the resources of the Social 'N Agricultural Resource Library (SNARL) and professional contacts at the University of Kentucky, other agencies, and community programs throughout the country. For more information contact your local Cooperative Extension office or Dr. Richard C. Maurer, Community and Economic Development Extension Programs, 500 Garrigus Building, University of Kentucky, Lexington, KY 40546 or call (859) 257-7582.