KENTUCKY: BY THE NUMBERS COOPERATIVE Social and Economic EXTENSION Education for Development SERVICE ~ Population Projections Update ~ **Knott County** UNIVERSITY OF KENTUCKY Community and Economic Julie N. Zimmerman and Alissa Meyer College of Agriculture Development Extension Programs Department of Community and Leadership Development June 2003 With the 2000 Census, the calculation of population projections have been updated by the Census Bureau. In the next few years, most counties in Kentucky are projected to see population increases (106 counties). On the other hand, 14 counties are projected to see their population declines continue. This issue of

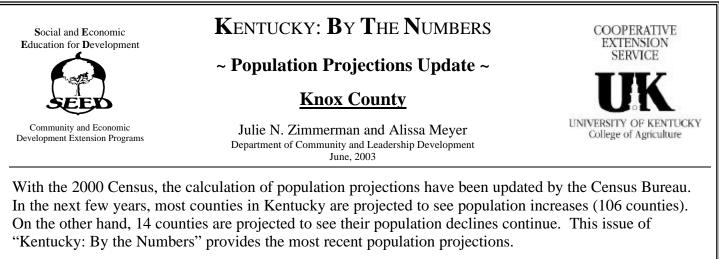
"Kentucky: By the Numbers" is a series of county profiles produced on an occasional basis which are developed to support local decision making. The entire series is available online at http://www.ca.uky.edu/snarl.

"Kentucky: By the Numbers" provides the most recent population projections.

	-	
	<u>County</u>	<u>State</u>
Total Population (1990 Census)	17,906	3,686,891
Total Population (2000 Census)	17,649	4,041,769
Percent Change in the Total Population (1990-2000)	-1.4%	9.6%
2005 Projected Population	17,449	4,246,743
Percent Change in the Projected Population (2000-2005)	-1.1%	5.1%
2010 Projected Population	17,145	4,442,374
Percent Change in the Projected Population (2005-2010)	-1.7%	4.6%
Percent Change in the Projected Population (2000-2010)	-2.9%	9.9 %
2015 Projected Population	16,726	4,640,916
2020 Projected Population	16,173	4,843,219
2025 Projected Population	15,497	5,043,016
2030 Projected Population	14,717	5,235,685

These data are from the U.S. Census Bureau and were downloaded from the Kentucky State Data Center at <u>http://ksdc.louisville.edu/</u>

SEED (Social and Economic Education for Development) is a program of the Kentucky Cooperative Extension Service at the University of Kentucky. Faculty draw on the resources of the Social 'N Agricultural Resource Library (SNARL) and professional contacts at the University of Kentucky, other agencies, and community programs throughout the country. For more information contact your local Cooperative Extension office or Dr. Richard C. Maurer, Community and Economic Development Extension Programs, 500 Garrigus Building, University of Kentucky, Lexington, KY 40546 or call (859) 257-7582.



"Kentucky: By the Numbers" is a series of county profiles produced on an occasional basis which are developed to support local decision making. The entire series is available online at http://www.ca.uky.edu/snarl.

	<u>County</u>	<u>State</u>
Total Population (1990 Census)	29,676	3,686,891
Total Population (2000 Census)	31,795	4,041,769
Percent Change in the Total Population (1990-2000)	7.1%	9.6%
2005 Projected Population	32,856	4,246,743
Percent Change in the Projected Population (2000-2005)	3.3%	5.1%
2010 Projected Population	33,751	4,442,374
Percent Change in the Projected Population (2005-2010)	2.7%	4.6%
Percent Change in the Projected Population (2000-2010)	6.2%	9.9 %
2015 Projected Population	34,527	4,640,916
2020 Projected Population	35,124	4,843,219
2025 Projected Population	35,521	5,043,016
2030 Projected Population	35,721	5,235,685

These data are from the U.S. Census Bureau and were downloaded from the Kentucky State Data Center at <u>http://ksdc.louisville.edu/</u>

SEED (Social and Economic Education for Development) is a program of the Kentucky Cooperative Extension Service at the University of Kentucky. Faculty draw on the resources of the Social 'N Agricultural Resource Library (SNARL) and professional contacts at the University of Kentucky, other agencies, and community programs throughout the country. For more information contact your local Cooperative Extension office or Dr. Richard C. Maurer, Community and Economic Development Extension Programs, 500 Garrigus Building, University of Kentucky, Lexington, KY 40546 or call (859) 257-7582.

KENTUCKY: BY THE NUMBERS COOPERATIVE Social and Economic EXTENSION Education for Development SERVICE ~ Population Projections Update ~ Larue County UNIVERSITY OF KENTUCKY Community and Economic Julie N. Zimmerman and Alissa Meyer College of Agriculture Development Extension Programs Department of Community and Leadership Development June 2003 With the 2000 Census, the calculation of population projections have been updated by the Census Bureau. In the next few years, most counties in Kentucky are projected to see population increases (106 counties). On the other hand, 14 counties are projected to see their population declines continue. This issue of

"Kentucky: By the Numbers" is a series of county profiles produced on an occasional basis which are developed to support local decision making. The entire series is available online at http://www.ca.uky.edu/snarl.

"Kentucky: By the Numbers" provides the most recent population projections.

	1 2	
	<u>County</u>	<u>State</u>
Total Population (1990 Census)	11,679	3,686,891
Total Population (2000 Census)	13,373	4,041,769
Percent Change in the Total Population (1990-2000)	14.5%	9.6 %
2005 Projected Population	14,397	4,246,743
Percent Change in the Projected Population (2000-2005)	7.7%	5.1%
2010 Projected Population	15,406	4,442,374
Percent Change in the Projected Population (2005-2010)	7.0%	4.6%
Percent Change in the Projected Population (2000-2010)	15.2%	9.9%
2015 Projected Population	16,481	4,640,916
2020 Projected Population	17,632	4,843,219
2025 Projected Population	18,797	5,043,016
2030 Projected Population	19,940	5,235,685

These data are from the U.S. Census Bureau and were downloaded from the Kentucky State Data Center at <u>http://ksdc.louisville.edu/</u>

SEED (Social and Economic Education for Development) is a program of the Kentucky Cooperative Extension Service at the University of Kentucky. Faculty draw on the resources of the Social 'N Agricultural Resource Library (SNARL) and professional contacts at the University of Kentucky, other agencies, and community programs throughout the country. For more information contact your local Cooperative Extension office or Dr. Richard C. Maurer, Community and Economic Development Extension Programs, 500 Garrigus Building, University of Kentucky, Lexington, KY 40546 or call (859) 257-7582.

KENTUCKY: BY THE NUMBERS COOPERATIVE Social and Economic EXTENSION Education for Development SERVICE ~ Population Projections Update ~ Laurel County UNIVERSITY OF KENTUCKY Community and Economic Julie N. Zimmerman and Alissa Meyer College of Agriculture Development Extension Programs Department of Community and Leadership Development June 2003 With the 2000 Census, the calculation of population projections have been updated by the Census Bureau. In the next few years, most counties in Kentucky are projected to see population increases (106 counties). On the other hand, 14 counties are projected to see their population declines continue. This issue of "Kentucky: By the Numbers" provides the most recent population projections.

"Kentucky: By the Numbers" is a series of county profiles produced on an occasional basis which are developed to support local decision making. The entire series is available online at http://www.ca.uky.edu/snarl.

	<u>County</u>	<u>State</u>
Total Population (1990 Census)	43,438	3,686,891
Total Population (2000 Census)	52,715	4,041,769
Percent Change in the Total Population (1990-2000)	21.4%	9.6%
2005 Projected Population	58,091	4,246,743
Percent Change in the Projected Population (2000-2005)	10.2%	5.1%
2010 Projected Population	63,370	4,442,374
Percent Change in the Projected Population (2005-2010)	9.1%	4.6%
Percent Change in the Projected Population (2000-2010)	20.2%	9.9%
2015 Projected Population	68,810	4,640,916
2020 Projected Population	74,334	4,843,219
2025 Projected Population	79,783	5,043,016
2030 Projected Population	85,088	5,235,685

These data are from the U.S. Census Bureau and were downloaded from the Kentucky State Data Center at <u>http://ksdc.louisville.edu/</u>

SEED (Social and Economic Education for Development) is a program of the Kentucky Cooperative Extension Service at the University of Kentucky. Faculty draw on the resources of the Social 'N Agricultural Resource Library (SNARL) and professional contacts at the University of Kentucky, other agencies, and community programs throughout the country. For more information contact your local Cooperative Extension office or Dr. Richard C. Maurer, Community and Economic Development Extension Programs, 500 Garrigus Building, University of Kentucky, Lexington, KY 40546 or call (859) 257-7582.

KENTUCKY: BY THE NUMBERS COOPERATIVE Social and Economic EXTENSION Education for Development SERVICE ~ Population Projections Update ~ Lawrence County UNIVERSITY OF KENTUCKY Community and Economic Julie N. Zimmerman and Alissa Meyer College of Agriculture Development Extension Programs Department of Community and Leadership Development June 2003 With the 2000 Census, the calculation of population projections have been updated by the Census Bureau.

In the next few years, most counties in Kentucky are projected to see population increases (106 counties). On the other hand, 14 counties are projected to see their population declines continue. This issue of "Kentucky: By the Numbers" provides the most recent population projections.

"Kentucky: By the Numbers" is a series of county profiles produced on an occasional basis which are developed to support local decision making. The entire series is available online at http://www.ca.uky.edu/snarl.

	County	<u>State</u>
Total Population (1990 Census)	13,998	3,686,891
Total Population (2000 Census)	15,569	4,041,769
Percent Change in the Total Population (1990-2000)	11.2%	9.6%
2005 Projected Population	16,678	4,246,743
Percent Change in the Projected Population (2000-2005)	7.1%	5.1%
2010 Projected Population	17,696	4,442,374
Percent Change in the Projected Population (2005-2010)	6.1%	4.6%
Percent Change in the Projected Population (2000-2010)	13.7%	9.9%
2015 Projected Population	18,643	4,640,916
2020 Projected Population	19,503	4,843,219
2025 Projected Population	20,287	5,043,016
2030 Projected Population	20,971	5,235,685

These data are from the U.S. Census Bureau and were downloaded from the Kentucky State Data Center at <u>http://ksdc.louisville.edu/</u>

SEED (Social and Economic Education for Development) is a program of the Kentucky Cooperative Extension Service at the University of Kentucky. Faculty draw on the resources of the Social 'N Agricultural Resource Library (SNARL) and professional contacts at the University of Kentucky, other agencies, and community programs throughout the country. For more information contact your local Cooperative Extension office or Dr. Richard C. Maurer, Community and Economic Development Extension Programs, 500 Garrigus Building, University of Kentucky, Lexington, KY 40546 or call (859) 257-7582.

KENTUCKY: BY THE NUMBERS COOPERATIVE Social and Economic EXTENSION Education for Development SERVICE ~ Population Projections Update ~ Lee County UNIVERSITY OF KENTUCKY Community and Economic Julie N. Zimmerman and Alissa Meyer College of Agriculture Development Extension Programs Department of Community and Leadership Development June. 2003 With the 2000 Census, the calculation of population projections have been updated by the Census Bureau. In the next few years, most counties in Kentucky are projected to see population increases (106 counties). On the other hand, 14 counties are projected to see their population declines continue. This issue of "Kentucky: By the Numbers" provides the most recent population projections. "Kentucky: By the Numbers" is a series of county profiles produced on an occasional basis which are developed to support local decision making. The entire series is available online at http://www.ca.uky.edu/snarl. County <u>State</u> Total Population (1990 Census) 7,422 3,686,891 Total Population (2000 Census) 7.916 4,041,769

Percent Change in the Total Population (1990-2000) 6.7% 9.6% 2005 Projected Population 8.214 4.246.743 Percent Change in the Projected Population (2000-2005) 3.8% 5.1% 2010 Projected Population 8,483 4,442,374 Percent Change in the Projected Population (2005-2010) 3.3% 4.6% 9.9% Percent Change in the Projected Population (2000-2010) 7.2%

 2015 Projected Population
 8,692
 4,640,916

 2020 Projected Population
 8,830
 4,843,219

 2025 Projected Population
 8,896
 5,043,016

 2030 Projected Population
 8,883
 5,235,685

These data are from the U.S. Census Bureau and were downloaded from the Kentucky State Data Center at <u>http://ksdc.louisville.edu/</u>

SEED (Social and Economic Education for Development) is a program of the Kentucky Cooperative Extension Service at the University of Kentucky. Faculty draw on the resources of the Social 'N Agricultural Resource Library (SNARL) and professional contacts at the University of Kentucky, other agencies, and community programs throughout the country. For more information contact your local Cooperative Extension office or Dr. Richard C. Maurer, Community and Economic Development Extension Programs, 500 Garrigus Building, University of Kentucky, Lexington, KY 40546 or call (859) 257-7582.

KENTUCKY: BY THE NUMBERS COOPERATIVE Social and Economic EXTENSION Education for Development SERVICE ~ Population Projections Update ~ Leslie County UNIVERSITY OF KENTUCKY Community and Economic Julie N. Zimmerman and Alissa Meyer College of Agriculture Development Extension Programs Department of Community and Leadership Development June 2003 With the 2000 Census, the calculation of population projections have been updated by the Census Bureau. In the next few years, most counties in Kentucky are projected to see population increases (106 counties). On the other hand, 14 counties are projected to see their population declines continue. This issue of

"Kentucky: By the Numbers" is a series of county profiles produced on an occasional basis which are developed to support local decision making. The entire series is available online at http://www.ca.uky.edu/snarl.

"Kentucky: By the Numbers" provides the most recent population projections.

	,		
	<u>County</u>	<u>State</u>	
Total Population (1990 Census)	13,642	3,686,891	
Total Population (2000 Census)	12,401	4,041,769	
Percent Change in the Total Population (1990-2000)	-9.1%	9.6%	
2005 Projected Population	11,713	4,246,743	
Percent Change in the Projected Population (2000-2005)	-5.5%	5.1%	
2010 Projected Population	10,999	4,442,374	
Percent Change in the Projected Population (2005-2010)	-6.1%	4.6%	
Percent Change in the Projected Population (2000-2010)	-11.3%	9.9 %	
2015 Projected Population	10,241	4,640,916	
2020 Projected Population	9,454	4,843,219	
2025 Projected Population	8,646	5,043,016	
2030 Projected Population	7,828	5,235,685	

These data are from the U.S. Census Bureau and were downloaded from the Kentucky State Data Center at <u>http://ksdc.louisville.edu/</u>

SEED (Social and Economic Education for Development) is a program of the Kentucky Cooperative Extension Service at the University of Kentucky. Faculty draw on the resources of the Social 'N Agricultural Resource Library (SNARL) and professional contacts at the University of Kentucky, other agencies, and community programs throughout the country. For more information contact your local Cooperative Extension office or Dr. Richard C. Maurer, Community and Economic Development Extension Programs, 500 Garrigus Building, University of Kentucky, Lexington, KY 40546 or call (859) 257-7582.

KENTUCKY: BY THE NUMBERS COOPERATIVE Social and Economic EXTENSION Education for Development SERVICE ~ Population Projections Update ~ **Letcher County** UNIVERSITY OF KENTUCKY Community and Economic Julie N. Zimmerman and Alissa Meyer College of Agriculture Development Extension Programs Department of Community and Leadership Development June 2003 With the 2000 Census, the calculation of population projections have been updated by the Census Bureau. In the next few years, most counties in Kentucky are projected to see population increases (106 counties). On the other hand, 14 counties are projected to see their population declines continue. This issue of

"Kentucky: By the Numbers" is a series of county profiles produced on an occasional basis which are developed to support local decision making. The entire series is available online at http://www.ca.uky.edu/snarl.

"Kentucky: By the Numbers" provides the most recent population projections.

	·····,··	
	<u>County</u>	<u>State</u>
Total Population (1990 Census)	27,000	3,686,891
Total Population (2000 Census)	25,277	4,041,769
Percent Change in the Total Population (1990-2000)	-6.4%	9.6%
2005 Projected Population	24,546	4,246,743
Percent Change in the Projected Population (2000-2005)	-2.9%	5.1%
2010 Projected Population	23,660	4,442,374
Percent Change in the Projected Population (2005-2010)	-3.6%	4.6%
Percent Change in the Projected Population (2000-2010)	-6.4%	9.9 %
2015 Projected Population	22,620	4,640,916
2020 Projected Population	21,452	4,843,219
2025 Projected Population	20,169	5,043,016
2030 Projected Population	18,772	5,235,685

These data are from the U.S. Census Bureau and were downloaded from the Kentucky State Data Center at <u>http://ksdc.louisville.edu/</u>

SEED (Social and Economic Education for Development) is a program of the Kentucky Cooperative Extension Service at the University of Kentucky. Faculty draw on the resources of the Social 'N Agricultural Resource Library (SNARL) and professional contacts at the University of Kentucky, other agencies, and community programs throughout the country. For more information contact your local Cooperative Extension office or Dr. Richard C. Maurer, Community and Economic Development Extension Programs, 500 Garrigus Building, University of Kentucky, Lexington, KY 40546 or call (859) 257-7582.

KENTUCKY: BY THE NUMBERS COOPERATIVE Social and Economic EXTENSION Education for Development SERVICE ~ Population Projections Update ~ **Lewis County** UNIVERSITY OF KENTUCKY Community and Economic Julie N. Zimmerman and Alissa Meyer College of Agriculture Development Extension Programs Department of Community and Leadership Development June 2003 With the 2000 Census, the calculation of population projections have been updated by the Census Bureau. In the next few years, most counties in Kentucky are projected to see population increases (106 counties). On the other hand, 14 counties are projected to see their population declines continue. This issue of

"Kentucky: By the Numbers" provides the most recent population projections.

"Kentucky: By the Numbers" is a series of county profiles produced on an occasional basis which are developed to support local decision making. The entire series is available online at http://www.ca.uky.edu/snarl.

	County	State
Total Population (1990 Census)	13,029	3,686,891
Total Population (2000 Census)	14,092	4,041,769
Percent Change in the Total Population (1990-2000)	8.2%	9.6%
2005 Projected Population	14,860	4,246,743
Percent Change in the Projected Population (2000-2005)	5.4%	5.1%
2010 Projected Population	15,577	4,442,374
Percent Change in the Projected Population (2005-2010)	4.8%	4.6%
Percent Change in the Projected Population (2000-2010)	10.5%	9.9 %
2015 Projected Population	16,253	4,640,916
2020 Projected Population	16,877	4,843,219
2025 Projected Population	17,446	5,043,016
2030 Projected Population	17,950	5,235,685

These data are from the U.S. Census Bureau and were downloaded from the Kentucky State Data Center at <u>http://ksdc.louisville.edu/</u>

SEED (Social and Economic Education for Development) is a program of the Kentucky Cooperative Extension Service at the University of Kentucky. Faculty draw on the resources of the Social 'N Agricultural Resource Library (SNARL) and professional contacts at the University of Kentucky, other agencies, and community programs throughout the country. For more information contact your local Cooperative Extension office or Dr. Richard C. Maurer, Community and Economic Development Extension Programs, 500 Garrigus Building, University of Kentucky, Lexington, KY 40546 or call (859) 257-7582.

KENTUCKY: BY THE NUMBERS COOPERATIVE Social and Economic EXTENSION Education for Development SERVICE ~ Population Projections Update ~ Lincoln County UNIVERSITY OF KENTUCKY Community and Economic Julie N. Zimmerman and Alissa Meyer College of Agriculture Development Extension Programs Department of Community and Leadership Development June 2003 With the 2000 Census, the calculation of population projections have been updated by the Census Bureau. In the next few years, most counties in Kentucky are projected to see population increases (106 counties). On the other hand, 14 counties are projected to see their population declines continue. This issue of

"Kentucky: By the Numbers" is a series of county profiles produced on an occasional basis which are developed to support local decision making. The entire series is available online at http://www.ca.uky.edu/snarl.

"Kentucky: By the Numbers" provides the most recent population projections.

	<u>County</u>	<u>State</u>	
Total Population (1990 Census)	20,045	3,686,891	
Total Population (2000 Census)	23,361	4,041,769	
Percent Change in the Total Population (1990-2000)	16.5%	9.6%	
2005 Projected Population	25,450	4,246,743	
Percent Change in the Projected Population (2000-2005)	8.9 %	5.1%	
2010 Projected Population	27,520	4,442,374	
Percent Change in the Projected Population (2005-2010)	8.1%	4.6%	
Percent Change in the Projected Population (2000-2010)	17.8%	9.9 %	
2015 Projected Population	29,709	4,640,916	
2020 Projected Population	32,012	4,843,219	
2025 Projected Population	34,336	5,043,016	
2030 Projected Population	36,637	5,235,685	

These data are from the U.S. Census Bureau and were downloaded from the Kentucky State Data Center at <u>http://ksdc.louisville.edu/</u>

SEED (Social and Economic Education for Development) is a program of the Kentucky Cooperative Extension Service at the University of Kentucky. Faculty draw on the resources of the Social 'N Agricultural Resource Library (SNARL) and professional contacts at the University of Kentucky, other agencies, and community programs throughout the country. For more information contact your local Cooperative Extension office or Dr. Richard C. Maurer, Community and Economic Development Extension Programs, 500 Garrigus Building, University of Kentucky, Lexington, KY 40546 or call (859) 257-7582.

KENTUCKY: BY THE NUMBERS COOPERATIVE Social and Economic EXTENSION Education for Development SERVICE ~ Population Projections Update ~ **Livingston County** UNIVERSITY OF KENTUCKY Community and Economic Julie N. Zimmerman and Alissa Meyer College of Agriculture Development Extension Programs Department of Community and Leadership Development June 2003 With the 2000 Census, the calculation of population projections have been updated by the Census Bureau. In the next few years, most counties in Kentucky are projected to see population increases (106 counties).

On the other hand, 14 counties are projected to see their population declines continue. This issue of "Kentucky: By the Numbers" provides the most recent population projections.

"Kentucky: By the Numbers" is a series of county profiles produced on an occasional basis which are developed to support local decision making. The entire series is available online at http://www.ca.uky.edu/snarl.

	County	<u>State</u>
Total Population (1990 Census)	9,062	3,686,891
Total Population (2000 Census)	9,804	4,041,769
Percent Change in the Total Population (1990-2000)	8.2%	9.6%
2005 Projected Population	10,298	4,246,743
Percent Change in the Projected Population (2000-2005)	5.0%	5.1%
2010 Projected Population	10,763	4,442,374
Percent Change in the Projected Population (2005-2010)	4.5%	4.6%
Percent Change in the Projected Population (2000-2010)	9.8%	9.9 %
2015 Projected Population	11,221	4,640,916
2020 Projected Population	11,651	4,843,219
2025 Projected Population	12,032	5,043,016
2030 Projected Population	12,350	5,235,685

These data are from the U.S. Census Bureau and were downloaded from the Kentucky State Data Center at <u>http://ksdc.louisville.edu/</u>

SEED (Social and Economic Education for Development) is a program of the Kentucky Cooperative Extension Service at the University of Kentucky. Faculty draw on the resources of the Social 'N Agricultural Resource Library (SNARL) and professional contacts at the University of Kentucky, other agencies, and community programs throughout the country. For more information contact your local Cooperative Extension office or Dr. Richard C. Maurer, Community and Economic Development Extension Programs, 500 Garrigus Building, University of Kentucky, Lexington, KY 40546 or call (859) 257-7582.

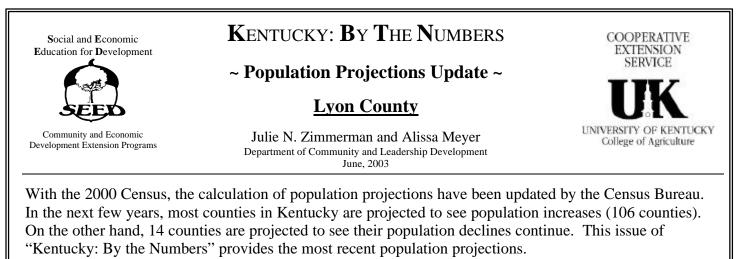
KENTUCKY: BY THE NUMBERS COOPERATIVE Social and Economic EXTENSION Education for Development SERVICE ~ Population Projections Update ~ Logan County UNIVERSITY OF KENTUCKY Community and Economic Julie N. Zimmerman and Alissa Meyer College of Agriculture Development Extension Programs Department of Community and Leadership Development June 2003 With the 2000 Census, the calculation of population projections have been updated by the Census Bureau. In the next few years, most counties in Kentucky are projected to see population increases (106 counties). On the other hand, 14 counties are projected to see their population declines continue. This issue of "Kentucky: By the Numbers" provides the most recent population projections.

"Kentucky: By the Numbers" is a series of county profiles produced on an occasional basis which are developed to support local decision making. The entire series is available online at http://www.ca.uky.edu/snarl.

	<u>County</u>	<u>State</u>
Total Population (1990 Census)	24,416	3,686,891
Total Population (2000 Census)	26,573	4,041,769
Percent Change in the Total Population (1990-2000)	8.8%	9.6%
2005 Projected Population	27,993	4,246,743
Percent Change in the Projected Population (2000-2005)	5.3%	5.1%
2010 Projected Population	29,362	4,442,374
Percent Change in the Projected Population (2005-2010)	4.9%	4.6%
Percent Change in the Projected Population (2000-2010)	10.5%	9.9 %
2015 Projected Population	30,754	4,640,916
2020 Projected Population	32,140	4,843,219
2025 Projected Population	33,450	5,043,016
2030 Projected Population	34,643	5,235,685

These data are from the U.S. Census Bureau and were downloaded from the Kentucky State Data Center at <u>http://ksdc.louisville.edu/</u>

SEED (Social and Economic Education for Development) is a program of the Kentucky Cooperative Extension Service at the University of Kentucky. Faculty draw on the resources of the Social 'N Agricultural Resource Library (SNARL) and professional contacts at the University of Kentucky, other agencies, and community programs throughout the country. For more information contact your local Cooperative Extension office or Dr. Richard C. Maurer, Community and Economic Development Extension Programs, 500 Garrigus Building, University of Kentucky, Lexington, KY 40546 or call (859) 257-7582.



"Kentucky: By the Numbers" is a series of county profiles produced on an occasional basis which are developed to support local decision making. The entire series is available online at http://www.ca.uky.edu/snarl.

	<u>County</u>	<u>State</u>
Total Population (1990 Census)	6,624	3,686,891
Total Population (2000 Census)	8,080	4,041,769
Percent Change in the Total Population (1990-2000)	22.0%	9.6%
2005 Projected Population	8,812	4,246,743
Percent Change in the Projected Population (2000-2005)	9.1%	5.1%
2010 Projected Population	9,609	4,442,374
Percent Change in the Projected Population (2005-2010)	9.0%	4.6%
Percent Change in the Projected Population (2000-2010)	18.9%	9.9 %
2015 Projected Population	10,522	4,640,916
2020 Projected Population	11,499	4,843,219
2025 Projected Population	12,509	5,043,016
2030 Projected Population	13,585	5,235,685

These data are from the U.S. Census Bureau and were downloaded from the Kentucky State Data Center at <u>http://ksdc.louisville.edu/</u>

SEED (Social and Economic Education for Development) is a program of the Kentucky Cooperative Extension Service at the University of Kentucky. Faculty draw on the resources of the Social 'N Agricultural Resource Library (SNARL) and professional contacts at the University of Kentucky, other agencies, and community programs throughout the country. For more information contact your local Cooperative Extension office or Dr. Richard C. Maurer, Community and Economic Development Extension Programs, 500 Garrigus Building, University of Kentucky, Lexington, KY 40546 or call (859) 257-7582.

KENTUCKY: BY THE NUMBERS COOPERATIVE Social and Economic EXTENSION Education for Development SERVICE ~ Population Projections Update ~ **McCracken County** UNIVERSITY OF KENTUCKY Community and Economic Julie N. Zimmerman and Alissa Meyer College of Agriculture Development Extension Programs Department of Community and Leadership Development June 2003 With the 2000 Census, the calculation of population projections have been updated by the Census Bureau. In the next few years, most counties in Kentucky are projected to see population increases (106 counties).

On the other hand, 14 counties are projected to see their population declines continue. This issue of "Kentucky: By the Numbers" provides the most recent population projections.

"Kentucky: By the Numbers" is a series of county profiles produced on an occasional basis which are developed to support local decision making. The entire series is available online at http://www.ca.uky.edu/snarl.

	<u>County</u>	<u>State</u>
Total Population (1990 Census)	62,879	3,686,891
Total Population (2000 Census)	65,514	4,041,769
Percent Change in the Total Population (1990-2000)	4.2%	9.6%
2005 Projected Population	66,566	4,246,743
Percent Change in the Projected Population (2000-2005)	1.6%	5.1%
2010 Projected Population	67,329	4,442,374
Percent Change in the Projected Population (2005-2010)	1.1%	4.6%
Percent Change in the Projected Population (2000-2010)	2.8%	9.9 %
2015 Projected Population	67,926	4,640,916
2020 Projected Population	68,329	4,843,219
2025 Projected Population	68,391	5,043,016
2030 Projected Population	68,004	5,235,685

These data are from the U.S. Census Bureau and were downloaded from the Kentucky State Data Center at <u>http://ksdc.louisville.edu/</u>

SEED (Social and Economic Education for Development) is a program of the Kentucky Cooperative Extension Service at the University of Kentucky. Faculty draw on the resources of the Social 'N Agricultural Resource Library (SNARL) and professional contacts at the University of Kentucky, other agencies, and community programs throughout the country. For more information contact your local Cooperative Extension office or Dr. Richard C. Maurer, Community and Economic Development Extension Programs, 500 Garrigus Building, University of Kentucky, Lexington, KY 40546 or call (859) 257-7582.

KENTUCKY: BY THE NUMBERS COOPERATIVE Social and Economic EXTENSION Education for Development SERVICE ~ Population Projections Update ~ **McCreary County** UNIVERSITY OF KENTUCKY Community and Economic Julie N. Zimmerman and Alissa Meyer College of Agriculture Development Extension Programs Department of Community and Leadership Development June 2003 With the 2000 Census, the calculation of population projections have been updated by the Census Bureau.

In the next few years, most counties in Kentucky are projected to see population increases (106 counties). On the other hand, 14 counties are projected to see their population declines continue. This issue of "Kentucky: By the Numbers" provides the most recent population projections.

"Kentucky: By the Numbers" is a series of county profiles produced on an occasional basis which are developed to support local decision making. The entire series is available online at http://www.ca.uky.edu/snarl.

	<u>County</u>	<u>State</u>
Total Population (1990 Census)	15,603	3,686,891
Total Population (2000 Census)	17,080	4,041,769
Percent Change in the Total Population (1990-2000)	9.5%	9.6%
2005 Projected Population	18,135	4,246,743
Percent Change in the Projected Population (2000-2005)	6.2%	5.1%
2010 Projected Population	19,082	4,442,374
Percent Change in the Projected Population (2005-2010)	5.2%	4.6%
Percent Change in the Projected Population (2000-2010)	11.7%	9.9 %
2015 Projected Population	19,954	4,640,916
2020 Projected Population	20,745	4,843,219
2025 Projected Population	21,439	5,043,016
2030 Projected Population	22,029	5,235,685

These data are from the U.S. Census Bureau and were downloaded from the Kentucky State Data Center at <u>http://ksdc.louisville.edu/</u>

SEED (Social and Economic Education for Development) is a program of the Kentucky Cooperative Extension Service at the University of Kentucky. Faculty draw on the resources of the Social 'N Agricultural Resource Library (SNARL) and professional contacts at the University of Kentucky, other agencies, and community programs throughout the country. For more information contact your local Cooperative Extension office or Dr. Richard C. Maurer, Community and Economic Development Extension Programs, 500 Garrigus Building, University of Kentucky, Lexington, KY 40546 or call (859) 257-7582.

KENTUCKY: BY THE NUMBERS COOPERATIVE Social and Economic EXTENSION Education for Development SERVICE ~ Population Projections Update ~ McLean County UNIVERSITY OF KENTUCKY Community and Economic Julie N. Zimmerman and Alissa Meyer College of Agriculture Development Extension Programs Department of Community and Leadership Development June 2003 With the 2000 Census, the calculation of population projections have been updated by the Census Bureau. In the next few years, most counties in Kentucky are projected to see population increases (106 counties). On the other hand, 14 counties are projected to see their population declines continue. This issue of

"Kentucky: By the Numbers" provides the most recent population projections.

"Kentucky: By the Numbers" is a series of county profiles produced on an occasional basis which are developed to support local decision making. The entire series is available online at http://www.ca.uky.edu/snarl.

	<u>County</u>	<u>State</u>
Total Population (1990 Census)	9,628	3,686,891
Total Population (2000 Census)	9,938	4,041,769
Percent Change in the Total Population (1990-2000)	3.2%	9.6%
2005 Projected Population	10,224	4,246,743
Percent Change in the Projected Population (2000-2005)	2.9%	5.1%
2010 Projected Population	10,457	4,442,374
Percent Change in the Projected Population (2005-2010)	2.3%	4.6%
Percent Change in the Projected Population (2000-2010)	5.2%	9.9 %
2015 Projected Population	10,683	4,640,916
2020 Projected Population	10,889	4,843,219
2025 Projected Population	11,042	5,043,016
2030 Projected Population	11,141	5,235,685

These data are from the U.S. Census Bureau and were downloaded from the Kentucky State Data Center at <u>http://ksdc.louisville.edu/</u>

SEED (Social and Economic Education for Development) is a program of the Kentucky Cooperative Extension Service at the University of Kentucky. Faculty draw on the resources of the Social 'N Agricultural Resource Library (SNARL) and professional contacts at the University of Kentucky, other agencies, and community programs throughout the country. For more information contact your local Cooperative Extension office or Dr. Richard C. Maurer, Community and Economic Development Extension Programs, 500 Garrigus Building, University of Kentucky, Lexington, KY 40546 or call (859) 257-7582.

KENTUCKY: BY THE NUMBERS COOPERATIVE Social and Economic EXTENSION Education for Development SERVICE ~ Population Projections Update ~ Madison County UNIVERSITY OF KENTUCKY Community and Economic Julie N. Zimmerman and Alissa Meyer College of Agriculture Development Extension Programs Department of Community and Leadership Development June 2003 With the 2000 Census, the calculation of population projections have been updated by the Census Bureau. In the next few years, most counties in Kentucky are projected to see population increases (106 counties). On the other hand, 14 counties are projected to see their population declines continue. This issue of

"Kentucky: By the Numbers" is a series of county profiles produced on an occasional basis which are developed to support local decision making. The entire series is available online at http://www.ca.uky.edu/snarl.

"Kentucky: By the Numbers" provides the most recent population projections.

	,,,,,,,,,,,,,,,,,,,,,	
	<u>County</u>	<u>State</u>
Total Population (1990 Census)	57,508	3,686,891
Total Population (2000 Census)	70,872	4,041,769
Percent Change in the Total Population (1990-2000)	23.2%	9.6%
2005 Projected Population	77,378	4,246,743
Percent Change in the Projected Population (2000-2005)	9.2%	5.1%
2010 Projected Population	83,629	4,442,374
Percent Change in the Projected Population (2005-2010)	8.1%	4.6%
Percent Change in the Projected Population (2000-2010)	18.0%	9.9 %
2015 Projected Population	89,741	4,640,916
2020 Projected Population	96,102	4,843,219
2025 Projected Population	102,500	5,043,016
2030 Projected Population	108,732	5,235,685

These data are from the U.S. Census Bureau and were downloaded from the Kentucky State Data Center at <u>http://ksdc.louisville.edu/</u>

SEED (Social and Economic Education for Development) is a program of the Kentucky Cooperative Extension Service at the University of Kentucky. Faculty draw on the resources of the Social 'N Agricultural Resource Library (SNARL) and professional contacts at the University of Kentucky, other agencies, and community programs throughout the country. For more information contact your local Cooperative Extension office or Dr. Richard C. Maurer, Community and Economic Development Extension Programs, 500 Garrigus Building, University of Kentucky, Lexington, KY 40546 or call (859) 257-7582.

KENTUCKY: BY THE NUMBERS COOPERATIVE Social and Economic EXTENSION Education for Development SERVICE ~ Population Projections Update ~ **Magoffin County** UNIVERSITY OF KENTUCKY Community and Economic Julie N. Zimmerman and Alissa Meyer College of Agriculture Development Extension Programs Department of Community and Leadership Development June 2003 With the 2000 Census, the calculation of population projections have been updated by the Census Bureau. In the next few years, most counties in Kentucky are projected to see population increases (106 counties). On the other hand, 14 counties are projected to see their population declines continue. This issue of

"Kentucky: By the Numbers" provides the most recent population projections.

"Kentucky: By the Numbers" is a series of county profiles produced on an occasional basis which are developed to support local decision making. The entire series is available online at http://www.ca.uky.edu/snarl.

	<u>County</u>	<u>State</u>
Total Population (1990 Census)	13,077	3,686,891
Total Population (2000 Census)	13,332	4,041,769
Percent Change in the Total Population (1990-2000)	1.9%	9.6%
2005 Projected Population	13,515	4,246,743
Percent Change in the Projected Population (2000-2005)	1.4%	5.1%
2010 Projected Population	13,590	4,442,374
Percent Change in the Projected Population (2005-2010)	0.6%	4.6%
Percent Change in the Projected Population (2000-2010)	1.9%	9.9 %
2015 Projected Population	13,559	4,640,916
2020 Projected Population	13,454	4,843,219
2025 Projected Population	13,253	5,043,016
2030 Projected Population	12,954	5,235,685

These data are from the U.S. Census Bureau and were downloaded from the Kentucky State Data Center at <u>http://ksdc.louisville.edu/</u>

SEED (Social and Economic Education for Development) is a program of the Kentucky Cooperative Extension Service at the University of Kentucky. Faculty draw on the resources of the Social 'N Agricultural Resource Library (SNARL) and professional contacts at the University of Kentucky, other agencies, and community programs throughout the country. For more information contact your local Cooperative Extension office or Dr. Richard C. Maurer, Community and Economic Development Extension Programs, 500 Garrigus Building, University of Kentucky, Lexington, KY 40546 or call (859) 257-7582.

KENTUCKY: BY THE NUMBERS COOPERATIVE Social and Economic EXTENSION Education for Development SERVICE ~ Population Projections Update ~ **Marion County** UNIVERSITY OF KENTUCKY Community and Economic Julie N. Zimmerman and Alissa Meyer College of Agriculture Development Extension Programs Department of Community and Leadership Development June 2003 With the 2000 Census, the calculation of population projections have been updated by the Census Bureau. In the next few years, most counties in Kentucky are projected to see population increases (106 counties). On the other hand, 14 counties are projected to see their population declines continue. This issue of "Kentucky: By the Numbers" provides the most recent population projections.

"Kentucky: By the Numbers" is a series of county profiles produced on an occasional basis which are developed to support local decision making. The entire series is available online at http://www.ca.uky.edu/snarl.

	<u>County</u>	<u>State</u>
Total Population (1990 Census)	16,499	3,686,891
Total Population (2000 Census)	18,212	4,041,769
Percent Change in the Total Population (1990-2000)	10.4%	9.6%
2005 Projected Population	19,138	4,246,743
Percent Change in the Projected Population (2000-2005)	5.1%	5.1%
2010 Projected Population	20,049	4,442,374
Percent Change in the Projected Population (2005-2010)	4.8%	4.6%
Percent Change in the Projected Population (2000-2010)	10.1%	9.9 %
2015 Projected Population	20,975	4,640,916
2020 Projected Population	21,886	4,843,219
2025 Projected Population	22,751	5,043,016
2030 Projected Population	23,533	5,235,685

These data are from the U.S. Census Bureau and were downloaded from the Kentucky State Data Center at <u>http://ksdc.louisville.edu/</u>

SEED (Social and Economic Education for Development) is a program of the Kentucky Cooperative Extension Service at the University of Kentucky. Faculty draw on the resources of the Social 'N Agricultural Resource Library (SNARL) and professional contacts at the University of Kentucky, other agencies, and community programs throughout the country. For more information contact your local Cooperative Extension office or Dr. Richard C. Maurer, Community and Economic Development Extension Programs, 500 Garrigus Building, University of Kentucky, Lexington, KY 40546 or call (859) 257-7582.

KENTUCKY: BY THE NUMBERS COOPERATIVE Social and Economic EXTENSION Education for Development SERVICE ~ Population Projections Update ~ **Marshall County** UNIVERSITY OF KENTUCKY Community and Economic Julie N. Zimmerman and Alissa Meyer College of Agriculture Development Extension Programs Department of Community and Leadership Development June 2003 With the 2000 Census, the calculation of population projections have been updated by the Census Bureau. In the next few years, most counties in Kentucky are projected to see population increases (106 counties). On the other hand, 14 counties are projected to see their population declines continue. This issue of

"Kentucky: By the Numbers" provides the most recent population projections. "Kentucky: By the Numbers" is a series of county profiles produced on an occasional basis which are developed to

support local decision making. The entire series is available online at http	://www.ca.uky.e	du/snarl.
	<u>County</u>	<u>State</u>
Total Population (1990 Census)	27,205	3,686,891
Total Population (2000 Census)	30,125	4,041,769
Percent Change in the Total Population (1990-2000)	10.7%	9.6%
2005 Projected Population	31,598	4,246,743
Percent Change in the Projected Population (2000-2005)	4.9%	5.1%
2010 Projected Population	32,970	4,442,374
Percent Change in the Projected Population (2005-2010)	4.3%	4.6%
Percent Change in the Projected Population (2000-2010)	9.4%	9.9 %
2015 Projected Population	34,325	4,640,916
2020 Projected Population	35,607	4,843,219
2025 Projected Population	36,736	5,043,016
2030 Projected Population	37,677	5,235,685

These data are from the U.S. Census Bureau and were downloaded from the Kentucky State Data Center at <u>http://ksdc.louisville.edu/</u>

SEED (Social and Economic Education for Development) is a program of the Kentucky Cooperative Extension Service at the University of Kentucky. Faculty draw on the resources of the Social 'N Agricultural Resource Library (SNARL) and professional contacts at the University of Kentucky, other agencies, and community programs throughout the country. For more information contact your local Cooperative Extension office or Dr. Richard C. Maurer, Community and Economic Development Extension Programs, 500 Garrigus Building, University of Kentucky, Lexington, KY 40546 or call (859) 257-7582.

KENTUCKY: BY THE NUMBERS COOPERATIVE Social and Economic EXTENSION Education for Development SERVICE ~ Population Projections Update ~ Martin County UNIVERSITY OF KENTUCKY Community and Economic Julie N. Zimmerman and Alissa Meyer College of Agriculture Development Extension Programs Department of Community and Leadership Development June 2003 With the 2000 Census, the calculation of population projections have been updated by the Census Bureau. In the next few years, most counties in Kentucky are projected to see population increases (106 counties). On the other hand, 14 counties are projected to see their population declines continue. This issue of "Kentucky: By the Numbers" provides the most recent population projections.

"Kentucky: By the Numbers" is a series of county profiles produced on an occasional basis which are developed to support local decision making. The entire series is available online at http://www.ca.uky.edu/snarl.

	<u>County</u>	<u>State</u>
Total Population (1990 Census)	12,526	3,686,891
Total Population (2000 Census)	12,578	4,041,769
Percent Change in the Total Population (1990-2000)	0.4%	9.6%
2005 Projected Population	12,652	4,246,743
Percent Change in the Projected Population (2000-2005)	0.6%	5.1%
2010 Projected Population	12,597	4,442,374
Percent Change in the Projected Population (2005-2010)	-0.4%	4.6%
Percent Change in the Projected Population (2000-2010)	0.2%	9.9%
2015 Projected Population	12,418	4,640,916
2020 Projected Population	12,165	4,843,219
2025 Projected Population	11,856	5,043,016
2030 Projected Population	11,459	5,235,685

These data are from the U.S. Census Bureau and were downloaded from the Kentucky State Data Center at <u>http://ksdc.louisville.edu/</u>

SEED (Social and Economic Education for Development) is a program of the Kentucky Cooperative Extension Service at the University of Kentucky. Faculty draw on the resources of the Social 'N Agricultural Resource Library (SNARL) and professional contacts at the University of Kentucky, other agencies, and community programs throughout the country. For more information contact your local Cooperative Extension office or Dr. Richard C. Maurer, Community and Economic Development Extension Programs, 500 Garrigus Building, University of Kentucky, Lexington, KY 40546 or call (859) 257-7582.

KENTUCKY: BY THE NUMBERS COOPERATIVE Social and Economic EXTENSION Education for Development SERVICE ~ Population Projections Update ~ Mason County UNIVERSITY OF KENTUCKY Community and Economic Julie N. Zimmerman and Alissa Meyer College of Agriculture Development Extension Programs Department of Community and Leadership Development June 2003 With the 2000 Census, the calculation of population projections have been updated by the Census Bureau. In the next few years, most counties in Kentucky are projected to see population increases (106 counties). On the other hand, 14 counties are projected to see their population declines continue. This issue of

"Kentucky: By the Numbers" provides the most recent population projections. "Kentucky: By the Numbers" is a series of county profiles produced on an occasional basis which are developed to support local decision making. The entire series is available online at http://www.ca.uky.edu/snarl.

support local decision making. The entire series is available online at map		
	County	<u>State</u>
Total Population (1990 Census)	16,666	3,686,891
Total Population (2000 Census)	16,800	4,041,769
Percent Change in the Total Population (1990-2000)	0.8%	9.6%
2005 Projected Population	16,929	4,246,743
Percent Change in the Projected Population (2000-2005)	0.8%	5.1%
2010 Projected Population	16,966	4,442,374
Percent Change in the Projected Population (2005-2010)	0.2%	4.6%
Percent Change in the Projected Population (2000-2010)	1.0%	9.9 %
2015 Projected Population	16,930	4,640,916
2020 Projected Population	16,834	4,843,219
2025 Projected Population	16,658	5,043,016
2030 Projected Population	16,362	5,235,685

These data are from the U.S. Census Bureau and were downloaded from the Kentucky State Data Center at <u>http://ksdc.louisville.edu/</u>

SEED (Social and Economic Education for Development) is a program of the Kentucky Cooperative Extension Service at the University of Kentucky. Faculty draw on the resources of the Social 'N Agricultural Resource Library (SNARL) and professional contacts at the University of Kentucky, other agencies, and community programs throughout the country. For more information contact your local Cooperative Extension office or Dr. Richard C. Maurer, Community and Economic Development Extension Programs, 500 Garrigus Building, University of Kentucky, Lexington, KY 40546 or call (859) 257-7582.

KENTUCKY: BY THE NUMBERS COOPERATIVE Social and Economic EXTENSION Education for Development SERVICE ~ Population Projections Update ~ **Meade County** UNIVERSITY OF KENTUCKY Community and Economic Julie N. Zimmerman and Alissa Meyer College of Agriculture Development Extension Programs Department of Community and Leadership Development June 2003 With the 2000 Census, the calculation of population projections have been updated by the Census Bureau. In the next few years, most counties in Kentucky are projected to see population increases (106 counties). On the other hand, 14 counties are projected to see their population declines continue. This issue of "Kentucky: By the Numbers" provides the most recent population projections.

"Kentucky: By the Numbers" is a series of county profiles produced on an occasional basis which are developed to support local decision making. The entire series is available online at http://www.ca.uky.edu/snarl.

	a ,	G ()
	<u>County</u>	<u>State</u>
Total Population (1990 Census)	24,170	3,686,891
Total Population (2000 Census)	26,349	4,041,769
Percent Change in the Total Population (1990-2000)	9.0%	9.6%
2005 Projected Population	27,647	4,246,743
Percent Change in the Projected Population (2000-2005)	4.9%	5.1%
2010 Projected Population	28,963	4,442,374
Percent Change in the Projected Population (2005-2010)	4.8%	4.6%
Percent Change in the Projected Population (2000-2010)	9.9%	9.9 %
2015 Projected Population	30,417	4,640,916
2020 Projected Population	32,045	4,843,219
2025 Projected Population	33,852	5,043,016
2030 Projected Population	35,873	5,235,685

These data are from the U.S. Census Bureau and were downloaded from the Kentucky State Data Center at <u>http://ksdc.louisville.edu/</u>

SEED (Social and Economic Education for Development) is a program of the Kentucky Cooperative Extension Service at the University of Kentucky. Faculty draw on the resources of the Social 'N Agricultural Resource Library (SNARL) and professional contacts at the University of Kentucky, other agencies, and community programs throughout the country. For more information contact your local Cooperative Extension office or Dr. Richard C. Maurer, Community and Economic Development Extension Programs, 500 Garrigus Building, University of Kentucky, Lexington, KY 40546 or call (859) 257-7582.

KENTUCKY: BY THE NUMBERS COOPERATIVE Social and Economic EXTENSION Education for Development SERVICE ~ Population Projections Update ~ **Menifee County** UNIVERSITY OF KENTUCKY Community and Economic Julie N. Zimmerman and Alissa Meyer College of Agriculture Development Extension Programs Department of Community and Leadership Development June 2003 With the 2000 Census, the calculation of population projections have been updated by the Census Bureau. In the next few years, most counties in Kentucky are projected to see population increases (106 counties). On the other hand, 14 counties are projected to see their population declines continue. This issue of

"Kentucky: By the Numbers" provides the most recent population projections.

"Kentucky: By the Numbers" is a series of county profiles produced on an occasional basis which are developed to support local decision making. The entire series is available online at http://www.ca.uky.edu/snarl.

	<u>County</u>	<u>State</u>
Total Population (1990 Census)	5,092	3,686,891
Total Population (2000 Census)	6,556	4,041,769
Percent Change in the Total Population (1990-2000)	28.8%	9.6%
2005 Projected Population	7,471	4,246,743
Percent Change in the Projected Population (2000-2005)	14.0%	5.1%
2010 Projected Population	8,407	4,442,374
Percent Change in the Projected Population (2005-2010)	12.5%	4.6%
Percent Change in the Projected Population (2000-2010)	28.2%	9.9 %
2015 Projected Population	9,403	4,640,916
2020 Projected Population	10,445	4,843,219
2025 Projected Population	11,526	5,043,016
2030 Projected Population	12,645	5,235,685

These data are from the U.S. Census Bureau and were downloaded from the Kentucky State Data Center at <u>http://ksdc.louisville.edu/</u>

SEED (Social and Economic Education for Development) is a program of the Kentucky Cooperative Extension Service at the University of Kentucky. Faculty draw on the resources of the Social 'N Agricultural Resource Library (SNARL) and professional contacts at the University of Kentucky, other agencies, and community programs throughout the country. For more information contact your local Cooperative Extension office or Dr. Richard C. Maurer, Community and Economic Development Extension Programs, 500 Garrigus Building, University of Kentucky, Lexington, KY 40546 or call (859) 257-7582.

KENTUCKY: BY THE NUMBERS COOPERATIVE Social and Economic EXTENSION Education for Development SERVICE ~ Population Projections Update ~ **Mercer County** UNIVERSITY OF KENTUCKY Community and Economic Julie N. Zimmerman and Alissa Meyer College of Agriculture Development Extension Programs Department of Community and Leadership Development June 2003 With the 2000 Census, the calculation of population projections have been updated by the Census Bureau. In the next few years, most counties in Kentucky are projected to see population increases (106 counties). On the other hand, 14 counties are projected to see their population declines continue. This issue of "Kentucky: By the Numbers" provides the most recent population projections.

"Kentucky: By the Numbers" is a series of county profiles produced on an occasional basis which are developed to support local decision making. The entire series is available online at http://www.ca.uky.edu/snarl.

	<u>County</u>	<u>State</u>
Total Population (1990 Census)	19,148	3,686,891
Total Population (2000 Census)	20,817	4,041,769
Percent Change in the Total Population (1990-2000)	8.7%	9.6%
2005 Projected Population	21,735	4,246,743
Percent Change in the Projected Population (2000-2005)	4.4%	5.1%
2010 Projected Population	22,549	4,442,374
Percent Change in the Projected Population (2005-2010)	3.7%	4.6%
Percent Change in the Projected Population (2000-2010)	8.3%	9.9 %
2015 Projected Population	23,339	4,640,916
2020 Projected Population	24,110	4,843,219
2025 Projected Population	24,795	5,043,016
2030 Projected Population	25,353	5,235,685

These data are from the U.S. Census Bureau and were downloaded from the Kentucky State Data Center at <u>http://ksdc.louisville.edu/</u>

SEED (Social and Economic Education for Development) is a program of the Kentucky Cooperative Extension Service at the University of Kentucky. Faculty draw on the resources of the Social 'N Agricultural Resource Library (SNARL) and professional contacts at the University of Kentucky, other agencies, and community programs throughout the country. For more information contact your local Cooperative Extension office or Dr. Richard C. Maurer, Community and Economic Development Extension Programs, 500 Garrigus Building, University of Kentucky, Lexington, KY 40546 or call (859) 257-7582.

KENTUCKY: BY THE NUMBERS COOPERATIVE Social and Economic EXTENSION Education for Development SERVICE ~ Population Projections Update ~ **Metcalfe County** UNIVERSITY OF KENTUCKY Community and Economic Julie N. Zimmerman and Alissa Meyer College of Agriculture Development Extension Programs Department of Community and Leadership Development June 2003 With the 2000 Census, the calculation of population projections have been updated by the Census Bureau. In the next few years, most counties in Kentucky are projected to see population increases (106 counties). On the other hand, 14 counties are projected to see their population declines continue. This issue of

"Kentucky: By the Numbers" is a series of county profiles produced on an occasional basis which are developed to support local decision making. The entire series is available online at http://www.ca.uky.edu/snarl.

"Kentucky: By the Numbers" provides the most recent population projections.

	<u>County</u>	<u>State</u>
Total Population (1990 Census)	8,963	3,686,891
Total Population (2000 Census)	10,037	4,041,769
Percent Change in the Total Population (1990-2000)	12.0%	9.6%
2005 Projected Population	10,719	4,246,743
Percent Change in the Projected Population (2000-2005)	6.8%	5.1%
2010 Projected Population	11,377	4,442,374
Percent Change in the Projected Population (2005-2010)	6.1%	4.6%
Percent Change in the Projected Population (2000-2010)	13.4%	9.9 %
2015 Projected Population	12,050	4,640,916
2020 Projected Population	12,727	4,843,219
2025 Projected Population	13,392	5,043,016
2030 Projected Population	14,044	5,235,685

These data are from the U.S. Census Bureau and were downloaded from the Kentucky State Data Center at <u>http://ksdc.louisville.edu/</u>

SEED (Social and Economic Education for Development) is a program of the Kentucky Cooperative Extension Service at the University of Kentucky. Faculty draw on the resources of the Social 'N Agricultural Resource Library (SNARL) and professional contacts at the University of Kentucky, other agencies, and community programs throughout the country. For more information contact your local Cooperative Extension office or Dr. Richard C. Maurer, Community and Economic Development Extension Programs, 500 Garrigus Building, University of Kentucky, Lexington, KY 40546 or call (859) 257-7582.

KENTUCKY: BY THE NUMBERS COOPERATIVE Social and Economic EXTENSION Education for Development SERVICE ~ Population Projections Update ~ **Monroe County** UNIVERSITY OF KENTUCKY Community and Economic Julie N. Zimmerman and Alissa Meyer College of Agriculture Development Extension Programs Department of Community and Leadership Development June 2003 With the 2000 Census, the calculation of population projections have been updated by the Census Bureau. In the next few years, most counties in Kentucky are projected to see population increases (106 counties). On the other hand, 14 counties are projected to see their population declines continue. This issue of

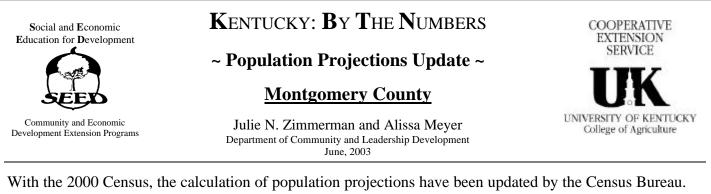
"Kentucky: By the Numbers" is a series of county profiles produced on an occasional basis which are developed to support local decision making. The entire series is available online at http://www.ca.uky.edu/snarl.

"Kentucky: By the Numbers" provides the most recent population projections.

	<u>County</u>	<u>State</u>
Total Population (1990 Census)	11,401	3,686,891
Total Population (2000 Census)	11,756	4,041,769
Percent Change in the Total Population (1990-2000)	3.1%	9.6%
2005 Projected Population	12,028	4,246,743
Percent Change in the Projected Population (2000-2005)	2.3%	5.1%
2010 Projected Population	12,246	4,442,374
Percent Change in the Projected Population (2005-2010)	1.8%	4.6%
Percent Change in the Projected Population (2000-2010)	4.2%	9.9%
2015 Projected Population	12,415	4,640,916
2020 Projected Population	12,538	4,843,219
2025 Projected Population	12,614	5,043,016
2030 Projected Population	12,644	5,235,685

These data are from the U.S. Census Bureau and were downloaded from the Kentucky State Data Center at <u>http://ksdc.louisville.edu/</u>

SEED (Social and Economic Education for Development) is a program of the Kentucky Cooperative Extension Service at the University of Kentucky. Faculty draw on the resources of the Social 'N Agricultural Resource Library (SNARL) and professional contacts at the University of Kentucky, other agencies, and community programs throughout the country. For more information contact your local Cooperative Extension office or Dr. Richard C. Maurer, Community and Economic Development Extension Programs, 500 Garrigus Building, University of Kentucky, Lexington, KY 40546 or call (859) 257-7582.



In the next few years, most counties in Kentucky are projected to see population increases (106 counties). On the other hand, 14 counties are projected to see their population declines continue. This issue of "Kentucky: By the Numbers" provides the most recent population projections.

"Kentucky: By the Numbers" is a series of county profiles produced on an occasional basis which are developed to support local decision making. The entire series is available online at http://www.ca.uky.edu/snarl.

	<u>County</u>	<u>State</u>
Total Population (1990 Census)	19,561	3,686,891
Total Population (2000 Census)	22,554	4,041,769
Percent Change in the Total Population (1990-2000)	15.3%	9.6%
2005 Projected Population	24,349	4,246,743
Percent Change in the Projected Population (2000-2005)	8.0%	5.1%
2010 Projected Population	26,089	4,442,374
Percent Change in the Projected Population (2005-2010)	7.1%	4.6%
Percent Change in the Projected Population (2000-2010)	15.7%	9.9 %
2015 Projected Population	27,841	4,640,916
2020 Projected Population	29,617	4,843,219
2025 Projected Population	31,394	5,043,016
2030 Projected Population	33,106	5,235,685

These data are from the U.S. Census Bureau and were downloaded from the Kentucky State Data Center at <u>http://ksdc.louisville.edu/</u>

SEED (Social and Economic Education for Development) is a program of the Kentucky Cooperative Extension Service at the University of Kentucky. Faculty draw on the resources of the Social 'N Agricultural Resource Library (SNARL) and professional contacts at the University of Kentucky, other agencies, and community programs throughout the country. For more information contact your local Cooperative Extension office or Dr. Richard C. Maurer, Community and Economic Development Extension Programs, 500 Garrigus Building, University of Kentucky, Lexington, KY 40546 or call (859) 257-7582.

KENTUCKY: BY THE NUMBERS COOPERATIVE Social and Economic EXTENSION Education for Development SERVICE ~ Population Projections Update ~ **Morgan County** UNIVERSITY OF KENTUCKY Community and Economic Julie N. Zimmerman and Alissa Meyer College of Agriculture Development Extension Programs Department of Community and Leadership Development June 2003 With the 2000 Census, the calculation of population projections have been updated by the Census Bureau. In the next few years, most counties in Kentucky are projected to see population increases (106 counties). On the other hand, 14 counties are projected to see their population declines continue. This issue of

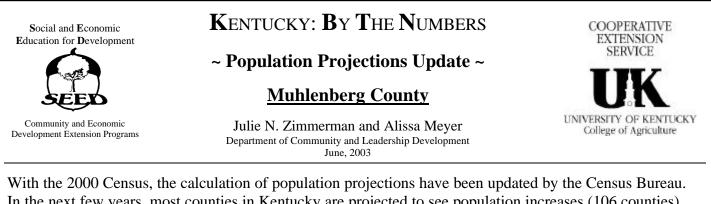
"Kentucky: By the Numbers" is a series of county profiles produced on an occasional basis which are developed to support local decision making. The entire series is available online at http://www.ca.uky.edu/snarl.

"Kentucky: By the Numbers" provides the most recent population projections.

	County	<u>State</u>
Total Population (1990 Census)	11,648	3,686,891
Total Population (2000 Census)	13,948	4,041,769
Percent Change in the Total Population (1990-2000)	19.7%	9.6%
2005 Projected Population	15,258	4,246,743
Percent Change in the Projected Population (2000-2005)	9.4%	5.1%
2010 Projected Population	16,621	4,442,374
Percent Change in the Projected Population (2005-2010)	8.9 %	4.6%
Percent Change in the Projected Population (2000-2010)	19.2%	9.9%
2015 Projected Population	18,026	4,640,916
2020 Projected Population	19,368	4,843,219
2025 Projected Population	20,635	5,043,016
2030 Projected Population	21,824	5,235,685

These data are from the U.S. Census Bureau and were downloaded from the Kentucky State Data Center at <u>http://ksdc.louisville.edu/</u>

SEED (Social and Economic Education for Development) is a program of the Kentucky Cooperative Extension Service at the University of Kentucky. Faculty draw on the resources of the Social 'N Agricultural Resource Library (SNARL) and professional contacts at the University of Kentucky, other agencies, and community programs throughout the country. For more information contact your local Cooperative Extension office or Dr. Richard C. Maurer, Community and Economic Development Extension Programs, 500 Garrigus Building, University of Kentucky, Lexington, KY 40546 or call (859) 257-7582.



In the next few years, most counties in Kentucky are projected to see population increases (106 counties). On the other hand, 14 counties are projected to see their population declines continue. This issue of "Kentucky: By the Numbers" provides the most recent population projections.

"Kentucky: By the Numbers" is a series of county profiles produced on an occasional basis which are developed to support local decision making. The entire series is available online at http://www.ca.uky.edu/snarl.

	County	<u>State</u>
Total Population (1990 Census)	31,318	3,686,891
Total Population (2000 Census)	31,839	4,041,769
Percent Change in the Total Population (1990-2000)	1.7%	9.6%
2005 Projected Population	32,072	4,246,743
Percent Change in the Projected Population (2000-2005)	0.7%	5.1%
2010 Projected Population	32,136	4,442,374
Percent Change in the Projected Population (2005-2010)	0.2%	4.6%
Percent Change in the Projected Population (2000-2010)	0.9%	9.9%
2015 Projected Population	32,033	4,640,916
2020 Projected Population	31,768	4,843,219
2025 Projected Population	31,323	5,043,016
2030 Projected Population	30,678	5,235,685

These data are from the U.S. Census Bureau and were downloaded from the Kentucky State Data Center at <u>http://ksdc.louisville.edu/</u>

SEED (Social and Economic Education for Development) is a program of the Kentucky Cooperative Extension Service at the University of Kentucky. Faculty draw on the resources of the Social 'N Agricultural Resource Library (SNARL) and professional contacts at the University of Kentucky, other agencies, and community programs throughout the country. For more information contact your local Cooperative Extension office or Dr. Richard C. Maurer, Community and Economic Development Extension Programs, 500 Garrigus Building, University of Kentucky, Lexington, KY 40546 or call (859) 257-7582.