

University of Kentucky, College of Agriculture

With the success of the county profiles used in the series "Welfare Reform: By the Numbers," we decided to provide updates through a new series called "Kentucky: By the Numbers." These updates will be provided on an occasional basis as new data become available. Copies are also available online at the Social, Natural and Agricultural Resources Information Laboratory at http://snril.ca.uky.edu

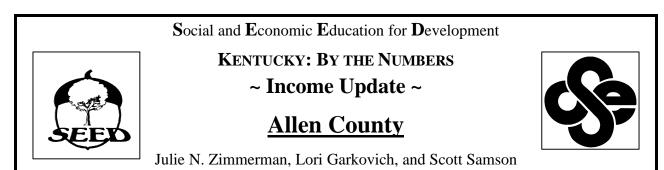
September, 1999

	<u>County</u>	<u>State</u>
Total Income (in \$1,000s)		
Total Personal Income (1997)	\$250,017	\$80,435,215
NonFarm Income (1997)	\$239,505	\$79,233,573
Farm Income (1997)	\$10,512	\$1,201,642
Income by Source (in \$1,000s)		
Net Earnings (1997)	\$137,895	\$51,944,967
Transfer Payments (1997)	\$81,096	\$16,485,864
Income Maintenance (1997)	\$9,701	\$1,620,515
Unemployment Insurance (1997)	\$4,956	\$249,385
Retirement and other (1997)	\$66,439	\$14,615,964
Dividends, Interest, and Rent (1997)	\$31,026	\$12,004,384

These data are from the Regional Economic Information System (REIS) at the U.S. Bureau of Economic Analysis. They were downloaded from University of Virginia Geospatial and Statistical Data Center website at http://fisher.lib.virginia.edu/

You can also find data from the REIS at the Government Information Sharing Project at http://govinfo.kerr.orst.edu/

SEED (Social and Economic Education for Development) is a program of the Kentucky Cooperative Extension Service at the University of Kentucky. Faculty draw on the resources of the Social and Natural Resources Information Laboratory and professional contacts at the University of Kentucky, other agencies, and community programs throughout the country. For more information contact your local Cooperative Extension office or Dr. Richard C. Maurer, SEED, 500 Garrigus Building, University of Kentucky, Lexington, KY 40546 or call (606) 257-7582.



University of Kentucky, College of Agriculture

September, 1999

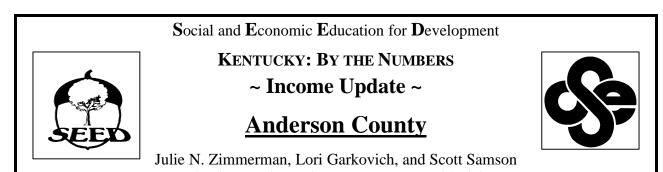
With the success of the county profiles used in the series "Welfare Reform: By the Numbers," we decided to provide updates through a new series called "Kentucky: By the Numbers." These updates will be provided on an occasional basis as new data become available. Copies are also available online at the Social, Natural and Agricultural Resources Information Laboratory at http://snril.ca.uky.edu

	<u>County</u>	<u>State</u>
Total Income (in \$1,000s)		
Total Personal Income (1997)	\$250,371	\$80,435,215
NonFarm Income (1997)	\$241,471	\$79,233,573
Farm Income (1997)	\$8,900	\$1,201,642
Income by Source (in \$1,000s)		
Net Earnings (1997)	\$156,392	\$51,944,967
Transfer Payments (1997)	\$63,910	\$16,485,864
Income Maintenance (1997)	\$6,043	\$1,620,515
Unemployment Insurance (1997)	\$1,617	\$249,385
Retirement and other (1997)	\$56,250	\$14,615,964
Dividends, Interest, and Rent (1997)	\$30,069	\$12,004,384

These data are from the Regional Economic Information System (REIS) at the U.S. Bureau of Economic Analysis. They were downloaded from University of Virginia Geospatial and Statistical Data Center website at http://fisher.lib.virginia.edu/

You can also find data from the REIS at the Government Information Sharing Project at http://govinfo.kerr.orst.edu/

SEED (Social and Economic Education for Development) is a program of the Kentucky Cooperative Extension Service at the University of Kentucky. Faculty draw on the resources of the Social and Natural Resources Information Laboratory and professional contacts at the University of Kentucky, other agencies, and community programs throughout the country. For more information contact your local Cooperative Extension office or Dr. Richard C. Maurer, SEED, 500 Garrigus Building, University of Kentucky, Lexington, KY 40546 or call (606) 257-7582.



University of Kentucky, College of Agriculture

September, 1999

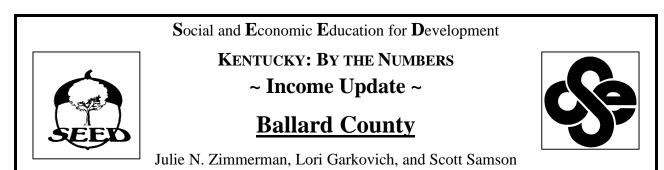
With the success of the county profiles used in the series "Welfare Reform: By the Numbers," we decided to provide updates through a new series called "Kentucky: By the Numbers." These updates will be provided on an occasional basis as new data become available. Copies are also available online at the Social, Natural and Agricultural Resources Information Laboratory at http://snril.ca.uky.edu

	<u>County</u>	<u>State</u>
Total Income (in \$1,000s)		
Total Personal Income (1997)	\$355,249	\$80,435,215
NonFarm Income (1997)	\$353,681	\$79,233,573
Farm Income (1997)	\$1,568	\$1,201,642
Income by Source (in \$1,000s)		
Net Earnings (1997)	\$261,946	\$51,944,967
Transfer Payments (1997)	\$51,202	\$16,485,864
Income Maintenance (1997)	\$2,621	\$1,620,515
Unemployment Insurance (1997)	\$1,162	\$249,385
Retirement and other (1997)	\$47,419	\$14,615,964
Dividends, Interest, and Rent (1997)	\$42,101	\$12,004,384

These data are from the Regional Economic Information System (REIS) at the U.S. Bureau of Economic Analysis. They were downloaded from University of Virginia Geospatial and Statistical Data Center website at http://fisher.lib.virginia.edu/

You can also find data from the REIS at the Government Information Sharing Project at http://govinfo.kerr.orst.edu/

SEED (Social and Economic Education for Development) is a program of the Kentucky Cooperative Extension Service at the University of Kentucky. Faculty draw on the resources of the Social and Natural Resources Information Laboratory and professional contacts at the University of Kentucky, other agencies, and community programs throughout the country. For more information contact your local Cooperative Extension office or Dr. Richard C. Maurer, SEED, 500 Garrigus Building, University of Kentucky, Lexington, KY 40546 or call (606) 257-7582.



University of Kentucky, College of Agriculture

September, 1999

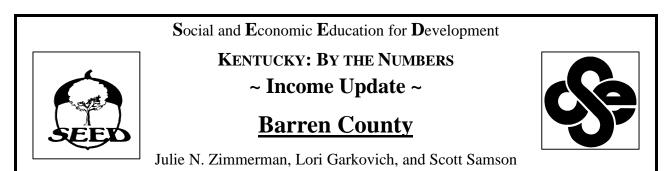
With the success of the county profiles used in the series "Welfare Reform: By the Numbers," we decided to provide updates through a new series called "Kentucky: By the Numbers." These updates will be provided on an occasional basis as new data become available. Copies are also available online at the Social, Natural and Agricultural Resources Information Laboratory at http://snril.ca.uky.edu

	<u>County</u>	<u>State</u>
Total Income (in \$1,000s)		
Total Personal Income (1997)	\$181,318	\$80,435,215
NonFarm Income (1997)	\$165,288	\$79,233,573
Farm Income (1997)	\$16,030	\$1,201,642
Income by Source (in \$1,000s)		
Net Earnings (1997)	\$118,449	\$51,944,967
Transfer Payments (1997)	\$42,678	\$16,485,864
Income Maintenance (1997)	\$2,426	\$1,620,515
Unemployment Insurance (1997)	\$811	\$249,385
Retirement and other (1997)	\$39,441	\$14,615,964
Dividends, Interest, and Rent (1997)	\$20,191	\$12,004,384

These data are from the Regional Economic Information System (REIS) at the U.S. Bureau of Economic Analysis. They were downloaded from University of Virginia Geospatial and Statistical Data Center website at http://fisher.lib.virginia.edu/

You can also find data from the REIS at the Government Information Sharing Project at http://govinfo.kerr.orst.edu/

SEED (Social and Economic Education for Development) is a program of the Kentucky Cooperative Extension Service at the University of Kentucky. Faculty draw on the resources of the Social and Natural Resources Information Laboratory and professional contacts at the University of Kentucky, other agencies, and community programs throughout the country. For more information contact your local Cooperative Extension office or Dr. Richard C. Maurer, SEED, 500 Garrigus Building, University of Kentucky, Lexington, KY 40546 or call (606) 257-7582.



University of Kentucky, College of Agriculture

September, 1999

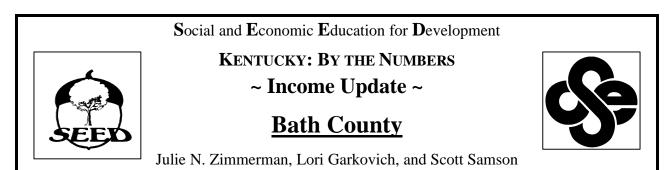
With the success of the county profiles used in the series "Welfare Reform: By the Numbers," we decided to provide updates through a new series called "Kentucky: By the Numbers." These updates will be provided on an occasional basis as new data become available. Copies are also available online at the Social, Natural and Agricultural Resources Information Laboratory at http://snril.ca.uky.edu

<u>County</u>	<u>State</u>
\$717,716	\$80,435,215
\$703,828	\$79,233,573
\$13,888	\$1,201,642
\$486,007	\$51,944,967
\$142,905	\$16,485,864
\$13,351	\$1,620,515
\$2,687	\$249,385
\$126,867	\$14,615,964
\$88,804	\$12,004,384
	\$717,716 \$703,828 \$13,888 \$486,007 \$142,905 \$13,351 \$2,687 \$126,867

These data are from the Regional Economic Information System (REIS) at the U.S. Bureau of Economic Analysis. They were downloaded from University of Virginia Geospatial and Statistical Data Center website at http://fisher.lib.virginia.edu/

You can also find data from the REIS at the Government Information Sharing Project at http://govinfo.kerr.orst.edu/

SEED (Social and Economic Education for Development) is a program of the Kentucky Cooperative Extension Service at the University of Kentucky. Faculty draw on the resources of the Social and Natural Resources Information Laboratory and professional contacts at the University of Kentucky, other agencies, and community programs throughout the country. For more information contact your local Cooperative Extension office or Dr. Richard C. Maurer, SEED, 500 Garrigus Building, University of Kentucky, Lexington, KY 40546 or call (606) 257-7582.



September, 1999

University of Kentucky, College of Agriculture

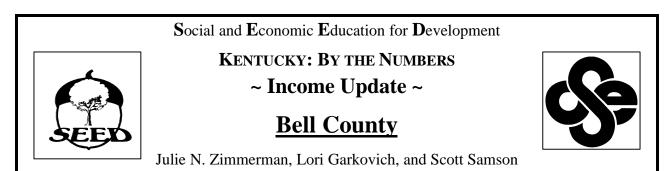
With the success of the county profiles used in the series "Welfare Reform: By the Numbers," we decided to provide updates through a new series called "Kentucky: By the Numbers." These updates will be provided on an occasional basis as new data become available. Copies are also available online at the Social, Natural and Agricultural Resources Information Laboratory at http://snril.ca.uky.edu

	<u>County</u>	<u>State</u>
Total Income (in \$1,000s)		
Total Personal Income (1997)	\$154,131	\$80,435,215
NonFarm Income (1997)	\$148,544	\$79,233,573
Farm Income (1997)	\$5,587	\$1,201,642
Income by Source (in \$1,000s)		
Net Earnings (1997)	\$94,476	\$51,944,967
Transfer Payments (1997)	\$44,168	\$16,485,864
Income Maintenance (1997)	\$7,546	\$1,620,515
Unemployment Insurance (1997)	\$813	\$249,385
Retirement and other (1997)	\$35,809	\$14,615,964
Dividends, Interest, and Rent (1997)	\$15,487	\$12,004,384

These data are from the Regional Economic Information System (REIS) at the U.S. Bureau of Economic Analysis. They were downloaded from University of Virginia Geospatial and Statistical Data Center website at http://fisher.lib.virginia.edu/

You can also find data from the REIS at the Government Information Sharing Project at http://govinfo.kerr.orst.edu/

SEED (Social and Economic Education for Development) is a program of the Kentucky Cooperative Extension Service at the University of Kentucky. Faculty draw on the resources of the Social and Natural Resources Information Laboratory and professional contacts at the University of Kentucky, other agencies, and community programs throughout the country. For more information contact your local Cooperative Extension office or Dr. Richard C. Maurer, SEED, 500 Garrigus Building, University of Kentucky, Lexington, KY 40546 or call (606) 257-7582.



September, 1999

University of Kentucky, College of Agriculture

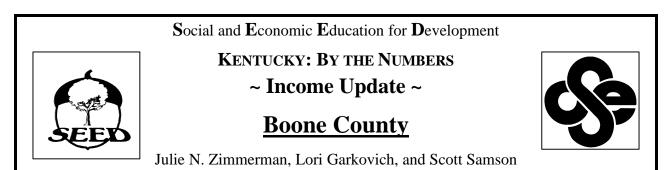
With the success of the county profiles used in the series "Welfare Reform: By the Numbers," we decided to provide updates through a new series called "Kentucky: By the Numbers." These updates will be provided on an occasional basis as new data become available. Copies are also available online at the Social, Natural and Agricultural Resources Information Laboratory at http://snril.ca.uky.edu

	<u>County</u>	<u>State</u>
Total Income (in \$1,000s)		
Total Personal Income (1997)	\$442,072	\$80,435,215
NonFarm Income (1997)	\$442,345	\$79,233,573
Farm Income (1997)	-\$273	\$1,201,642
Income by Source (in \$1,000s)		
Net Earnings (1997)	\$202,979	\$51,944,967
Transfer Payments (1997)	\$175,158	\$16,485,864
Income Maintenance (1997)	\$29,731	\$1,620,515
Unemployment Insurance (1997)	\$1,499	\$249,385
Retirement and other (1997)	\$143,928	\$14,615,964
Dividends, Interest, and Rent (1997)	\$63,935	\$12,004,384

These data are from the Regional Economic Information System (REIS) at the U.S. Bureau of Economic Analysis. They were downloaded from University of Virginia Geospatial and Statistical Data Center website at http://fisher.lib.virginia.edu/

You can also find data from the REIS at the Government Information Sharing Project at http://govinfo.kerr.orst.edu/

SEED (Social and Economic Education for Development) is a program of the Kentucky Cooperative Extension Service at the University of Kentucky. Faculty draw on the resources of the Social and Natural Resources Information Laboratory and professional contacts at the University of Kentucky, other agencies, and community programs throughout the country. For more information contact your local Cooperative Extension office or Dr. Richard C. Maurer, SEED, 500 Garrigus Building, University of Kentucky, Lexington, KY 40546 or call (606) 257-7582.



September, 1999

University of Kentucky, College of Agriculture

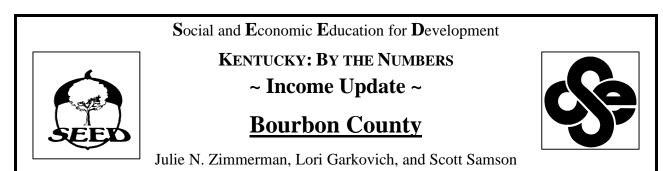
With the success of the county profiles used in the series "Welfare Reform: By the Numbers," we decided to provide updates through a new series called "Kentucky: By the Numbers." These updates will be provided on an occasional basis as new data become available. Copies are also available online at the Social, Natural and Agricultural Resources Information Laboratory at http://snril.ca.uky.edu

	<u>County</u>	<u>State</u>
Total Income (in \$1,000s)		
Total Personal Income (1997)	\$1,803,851	\$80,435,215
NonFarm Income (1997)	\$1,801,541	\$79,233,573
Farm Income (1997)	\$2,310	\$1,201,642
Income by Source (in \$1,000s)		
Net Earnings (1997)	\$1,415,481	\$51,944,967
Transfer Payments (1997)	\$202,340	\$16,485,864
Income Maintenance (1997)	\$9,249	\$1,620,515
Unemployment Insurance (1997)	\$3,326	\$249,385
Retirement and other (1997)	\$189,765	\$14,615,964
Dividends, Interest, and Rent (1997)	\$186,030	\$12,004,384

These data are from the Regional Economic Information System (REIS) at the U.S. Bureau of Economic Analysis. They were downloaded from University of Virginia Geospatial and Statistical Data Center website at http://fisher.lib.virginia.edu/

You can also find data from the REIS at the Government Information Sharing Project at http://govinfo.kerr.orst.edu/

SEED (Social and Economic Education for Development) is a program of the Kentucky Cooperative Extension Service at the University of Kentucky. Faculty draw on the resources of the Social and Natural Resources Information Laboratory and professional contacts at the University of Kentucky, other agencies, and community programs throughout the country. For more information contact your local Cooperative Extension office or Dr. Richard C. Maurer, SEED, 500 Garrigus Building, University of Kentucky, Lexington, KY 40546 or call (606) 257-7582.



University of Kentucky, College of Agriculture

September, 1999

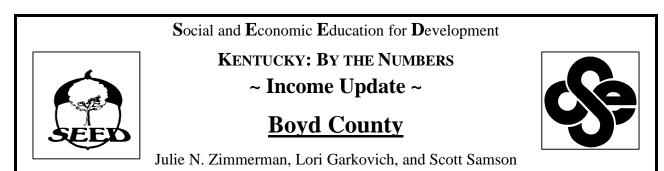
With the success of the county profiles used in the series "Welfare Reform: By the Numbers," we decided to provide updates through a new series called "Kentucky: By the Numbers." These updates will be provided on an occasional basis as new data become available. Copies are also available online at the Social, Natural and Agricultural Resources Information Laboratory at http://snril.ca.uky.edu

	<u>County</u>	<u>State</u>
Total Income (in \$1,000s)		
Total Personal Income (1997)	\$438,384	\$80,435,215
NonFarm Income (1997)	\$371,471	\$79,233,573
Farm Income (1997)	\$66,913	\$1,201,642
Income by Source (in \$1,000s)		
Net Earnings (1997)	\$304,559	\$51,944,967
Transfer Payments (1997)	\$72,493	\$16,485,864
Income Maintenance (1997)	\$6,415	\$1,620,515
Unemployment Insurance (1997)	\$699	\$249,385
Retirement and other (1997)	\$65,379	\$14,615,964
Dividends, Interest, and Rent (1997)	\$61,332	\$12,004,384

These data are from the Regional Economic Information System (REIS) at the U.S. Bureau of Economic Analysis. They were downloaded from University of Virginia Geospatial and Statistical Data Center website at http://fisher.lib.virginia.edu/

You can also find data from the REIS at the Government Information Sharing Project at http://govinfo.kerr.orst.edu/

SEED (Social and Economic Education for Development) is a program of the Kentucky Cooperative Extension Service at the University of Kentucky. Faculty draw on the resources of the Social and Natural Resources Information Laboratory and professional contacts at the University of Kentucky, other agencies, and community programs throughout the country. For more information contact your local Cooperative Extension office or Dr. Richard C. Maurer, SEED, 500 Garrigus Building, University of Kentucky, Lexington, KY 40546 or call (606) 257-7582.



September, 1999

University of Kentucky, College of Agriculture

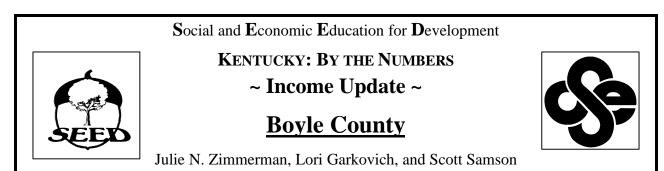
With the success of the county profiles used in the series "Welfare Reform: By the Numbers," we decided to provide updates through a new series called "Kentucky: By the Numbers." These updates will be provided on an occasional basis as new data become available. Copies are also available online at the Social, Natural and Agricultural Resources Information Laboratory at http://snril.ca.uky.edu

	<u>County</u>	<u>State</u>
Total Income (in \$1,000s)		
Total Personal Income (1997)	\$1,095,388	\$80,435,215
NonFarm Income (1997)	\$1,092,185	\$79,233,573
Farm Income (1997)	\$3,203	\$1,201,642
Income by Source (in \$1,000s)		
Net Earnings (1997)	\$667,330	\$51,944,967
Transfer Payments (1997)	\$257,073	\$16,485,864
Income Maintenance (1997)	\$21,881	\$1,620,515
Unemployment Insurance (1997)	\$3,750	\$249,385
Retirement and other (1997)	\$231,442	\$14,615,964
Dividends, Interest, and Rent (1997)	\$170,985	\$12,004,384

These data are from the Regional Economic Information System (REIS) at the U.S. Bureau of Economic Analysis. They were downloaded from University of Virginia Geospatial and Statistical Data Center website at http://fisher.lib.virginia.edu/

You can also find data from the REIS at the Government Information Sharing Project at http://govinfo.kerr.orst.edu/

SEED (Social and Economic Education for Development) is a program of the Kentucky Cooperative Extension Service at the University of Kentucky. Faculty draw on the resources of the Social and Natural Resources Information Laboratory and professional contacts at the University of Kentucky, other agencies, and community programs throughout the country. For more information contact your local Cooperative Extension office or Dr. Richard C. Maurer, SEED, 500 Garrigus Building, University of Kentucky, Lexington, KY 40546 or call (606) 257-7582.



University of Kentucky, College of Agriculture

September, 1999

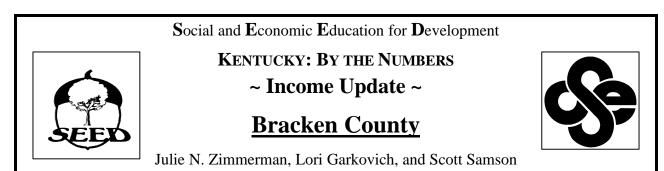
With the success of the county profiles used in the series "Welfare Reform: By the Numbers," we decided to provide updates through a new series called "Kentucky: By the Numbers." These updates will be provided on an occasional basis as new data become available. Copies are also available online at the Social, Natural and Agricultural Resources Information Laboratory at http://snril.ca.uky.edu

	<u>County</u>	<u>State</u>
Total Income (in \$1,000s)		
Total Personal Income (1997)	\$554,521	\$80,435,215
NonFarm Income (1997)	\$548,164	\$79,233,573
Farm Income (1997)	\$6,357	\$1,201,642
Income by Source (in \$1,000s)		
Net Earnings (1997)	\$343,684	\$51,944,967
Transfer Payments (1997)	\$106,945	\$16,485,864
Income Maintenance (1997)	\$8,761	\$1,620,515
Unemployment Insurance (1997)	\$1,393	\$249,385
Retirement and other (1997)	\$96,791	\$14,615,964
Dividends, Interest, and Rent (1997)	\$103,892	\$12,004,384

These data are from the Regional Economic Information System (REIS) at the U.S. Bureau of Economic Analysis. They were downloaded from University of Virginia Geospatial and Statistical Data Center website at http://fisher.lib.virginia.edu/

You can also find data from the REIS at the Government Information Sharing Project at http://govinfo.kerr.orst.edu/

SEED (Social and Economic Education for Development) is a program of the Kentucky Cooperative Extension Service at the University of Kentucky. Faculty draw on the resources of the Social and Natural Resources Information Laboratory and professional contacts at the University of Kentucky, other agencies, and community programs throughout the country. For more information contact your local Cooperative Extension office or Dr. Richard C. Maurer, SEED, 500 Garrigus Building, University of Kentucky, Lexington, KY 40546 or call (606) 257-7582.



University of Kentucky, College of Agriculture

September, 1999

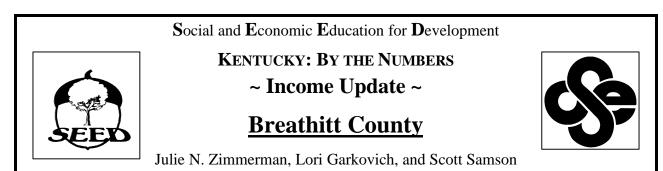
With the success of the county profiles used in the series "Welfare Reform: By the Numbers," we decided to provide updates through a new series called "Kentucky: By the Numbers." These updates will be provided on an occasional basis as new data become available. Copies are also available online at the Social, Natural and Agricultural Resources Information Laboratory at http://snril.ca.uky.edu

	<u>County</u>	<u>State</u>
Total Income (in \$1,000s)		
Total Personal Income (1997)	\$134,300	\$80,435,215
NonFarm Income (1997)	\$126,409	\$79,233,573
Farm Income (1997)	\$7,891	\$1,201,642
Income by Source (in \$1,000s)		
Net Earnings (1997)	\$89,451	\$51,944,967
Transfer Payments (1997)	\$30,372	\$16,485,864
Income Maintenance (1997)	\$2,903	\$1,620,515
Unemployment Insurance (1997)	\$370	\$249,385
Retirement and other (1997)	\$27,099	\$14,615,964
Dividends, Interest, and Rent (1997)	\$14,477	\$12,004,384

These data are from the Regional Economic Information System (REIS) at the U.S. Bureau of Economic Analysis. They were downloaded from University of Virginia Geospatial and Statistical Data Center website at http://fisher.lib.virginia.edu/

You can also find data from the REIS at the Government Information Sharing Project at http://govinfo.kerr.orst.edu/

SEED (Social and Economic Education for Development) is a program of the Kentucky Cooperative Extension Service at the University of Kentucky. Faculty draw on the resources of the Social and Natural Resources Information Laboratory and professional contacts at the University of Kentucky, other agencies, and community programs throughout the country. For more information contact your local Cooperative Extension office or Dr. Richard C. Maurer, SEED, 500 Garrigus Building, University of Kentucky, Lexington, KY 40546 or call (606) 257-7582.



University of Kentucky, College of Agriculture

September, 1999

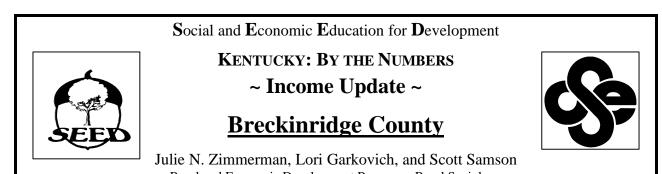
With the success of the county profiles used in the series "Welfare Reform: By the Numbers," we decided to provide updates through a new series called "Kentucky: By the Numbers." These updates will be provided on an occasional basis as new data become available. Copies are also available online at the Social, Natural and Agricultural Resources Information Laboratory at http://snril.ca.uky.edu

	<u>County</u>	<u>State</u>
Total Income (in \$1,000s)		
Total Personal Income (1997)	\$210,118	\$80,435,215
NonFarm Income (1997)	\$210,002	\$79,233,573
Farm Income (1997)	\$116	\$1,201,642
Income by Source (in \$1,000s)		
Net Earnings (1997)	\$92,439	\$51,944,967
Transfer Payments (1997)	\$92,252	\$16,485,864
Income Maintenance (1997)	\$20,999	\$1,620,515
Unemployment Insurance (1997)	\$609	\$249,385
Retirement and other (1997)	\$70,644	\$14,615,964
Dividends, Interest, and Rent (1997)	\$25,427	\$12,004,384

These data are from the Regional Economic Information System (REIS) at the U.S. Bureau of Economic Analysis. They were downloaded from University of Virginia Geospatial and Statistical Data Center website at http://fisher.lib.virginia.edu/

You can also find data from the REIS at the Government Information Sharing Project at http://govinfo.kerr.orst.edu/

SEED (Social and Economic Education for Development) is a program of the Kentucky Cooperative Extension Service at the University of Kentucky. Faculty draw on the resources of the Social and Natural Resources Information Laboratory and professional contacts at the University of Kentucky, other agencies, and community programs throughout the country. For more information contact your local Cooperative Extension office or Dr. Richard C. Maurer, SEED, 500 Garrigus Building, University of Kentucky, Lexington, KY 40546 or call (606) 257-7582.



University of Kentucky, College of Agriculture

September, 1999

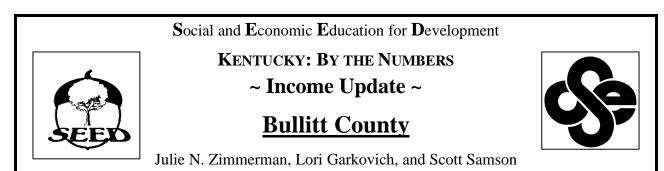
With the success of the county profiles used in the series "Welfare Reform: By the Numbers," we decided to provide updates through a new series called "Kentucky: By the Numbers." These updates will be provided on an occasional basis as new data become available. Copies are also available online at the Social, Natural and Agricultural Resources Information Laboratory at http://snril.ca.uky.edu

	<u>County</u>	<u>State</u>
Total Income (in \$1,000s)		
Total Personal Income (1997)	\$268,818	\$80,435,215
NonFarm Income (1997)	\$257,937	\$79,233,573
Farm Income (1997)	\$10,881	\$1,201,642
Income by Source (in \$1,000s)		
Net Earnings (1997)	\$156,464	\$51,944,967
Transfer Payments (1997)	\$72,609	\$16,485,864
Income Maintenance (1997)	\$7,909	\$1,620,515
Unemployment Insurance (1997)	\$1,283	\$249,385
Retirement and other (1997)	\$63,417	\$14,615,964
Dividends, Interest, and Rent (1997)	\$39,745	\$12,004,384

These data are from the Regional Economic Information System (REIS) at the U.S. Bureau of Economic Analysis. They were downloaded from University of Virginia Geospatial and Statistical Data Center website at http://fisher.lib.virginia.edu/

You can also find data from the REIS at the Government Information Sharing Project at http://govinfo.kerr.orst.edu/

SEED (Social and Economic Education for Development) is a program of the Kentucky Cooperative Extension Service at the University of Kentucky. Faculty draw on the resources of the Social and Natural Resources Information Laboratory and professional contacts at the University of Kentucky, other agencies, and community programs throughout the country. For more information contact your local Cooperative Extension office or Dr. Richard C. Maurer, SEED, 500 Garrigus Building, University of Kentucky, Lexington, KY 40546 or call (606) 257-7582.



University of Kentucky, College of Agriculture

September, 1999

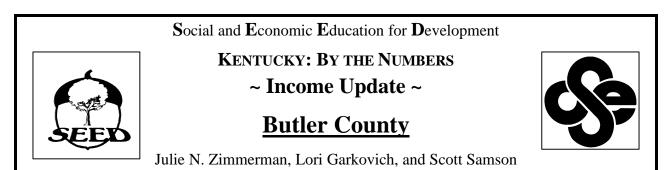
With the success of the county profiles used in the series "Welfare Reform: By the Numbers," we decided to provide updates through a new series called "Kentucky: By the Numbers." These updates will be provided on an occasional basis as new data become available. Copies are also available online at the Social, Natural and Agricultural Resources Information Laboratory at http://snril.ca.uky.edu

	<u>County</u>	<u>State</u>
Total Income (in \$1,000s)		
Total Personal Income (1997)	\$1,049,311	\$80,435,215
NonFarm Income (1997)	\$1,050,763	\$79,233,573
Farm Income (1997)	-\$1,452	\$1,201,642
Income by Source (in \$1,000s)		
meone by bource (m \$1,0003)		
Net Earnings (1997)	\$803,632	\$51,944,967
Transfer Payments (1997)	\$146,259	\$16,485,864
Income Maintenance (1997)	\$10,604	\$1,620,515
Unemployment Insurance (1997)	\$2,436	\$249,385
Retirement and other (1997)	\$133,219	\$14,615,964
Dividends, Interest, and Rent (1997)	\$99,420	\$12,004,384

These data are from the Regional Economic Information System (REIS) at the U.S. Bureau of Economic Analysis. They were downloaded from University of Virginia Geospatial and Statistical Data Center website at http://fisher.lib.virginia.edu/

You can also find data from the REIS at the Government Information Sharing Project at http://govinfo.kerr.orst.edu/

SEED (Social and Economic Education for Development) is a program of the Kentucky Cooperative Extension Service at the University of Kentucky. Faculty draw on the resources of the Social and Natural Resources Information Laboratory and professional contacts at the University of Kentucky, other agencies, and community programs throughout the country. For more information contact your local Cooperative Extension office or Dr. Richard C. Maurer, SEED, 500 Garrigus Building, University of Kentucky, Lexington, KY 40546 or call (606) 257-7582.



University of Kentucky, College of Agriculture

September, 1999

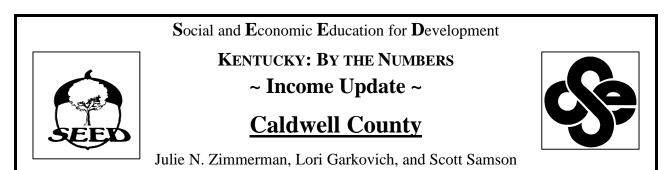
With the success of the county profiles used in the series "Welfare Reform: By the Numbers," we decided to provide updates through a new series called "Kentucky: By the Numbers." These updates will be provided on an occasional basis as new data become available. Copies are also available online at the Social, Natural and Agricultural Resources Information Laboratory at http://snril.ca.uky.edu

	<u>County</u>	<u>State</u>
Total Income (in \$1,000s)		
Total Personal Income (1997)	\$174,763	\$80,435,215
NonFarm Income (1997)	\$171,171	\$79,233,573
Farm Income (1997)	\$3,592	\$1,201,642
Income by Source (in \$1,000s)		
Net Earnings (1997)	\$105,769	\$51,944,967
Transfer Payments (1997)	\$51,635	\$16,485,864
Income Maintenance (1997)	\$5,465	\$1,620,515
Unemployment Insurance (1997)	\$869	\$249,385
Retirement and other (1997)	\$45,301	\$14,615,964
Dividends, Interest, and Rent (1997)	\$17,359	\$12,004,384

These data are from the Regional Economic Information System (REIS) at the U.S. Bureau of Economic Analysis. They were downloaded from University of Virginia Geospatial and Statistical Data Center website at http://fisher.lib.virginia.edu/

You can also find data from the REIS at the Government Information Sharing Project at http://govinfo.kerr.orst.edu/

SEED (Social and Economic Education for Development) is a program of the Kentucky Cooperative Extension Service at the University of Kentucky. Faculty draw on the resources of the Social and Natural Resources Information Laboratory and professional contacts at the University of Kentucky, other agencies, and community programs throughout the country. For more information contact your local Cooperative Extension office or Dr. Richard C. Maurer, SEED, 500 Garrigus Building, University of Kentucky, Lexington, KY 40546 or call (606) 257-7582.



University of Kentucky, College of Agriculture

September, 1999

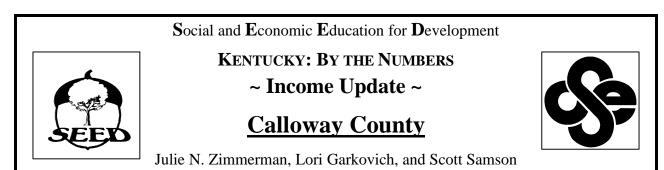
With the success of the county profiles used in the series "Welfare Reform: By the Numbers," we decided to provide updates through a new series called "Kentucky: By the Numbers." These updates will be provided on an occasional basis as new data become available. Copies are also available online at the Social, Natural and Agricultural Resources Information Laboratory at http://snril.ca.uky.edu

	<u>County</u>	<u>State</u>
Total Income (in \$1,000s)		
Total Personal Income (1997)	\$228,412	\$80,435,215
NonFarm Income (1997)	\$222,316	\$79,233,573
Farm Income (1997)	\$6,096	\$1,201,642
Income by Source (in \$1,000s)		
Net Earnings (1997)	\$130,072	\$51,944,967
Transfer Payments (1997)	\$60,700	\$16,485,864
Income Maintenance (1997)	\$4,579	\$1,620,515
Unemployment Insurance (1997)	\$1,325	\$249,385
Retirement and other (1997)	\$54,796	\$14,615,964
Dividends, Interest, and Rent (1997)	\$37,640	\$12,004,384

These data are from the Regional Economic Information System (REIS) at the U.S. Bureau of Economic Analysis. They were downloaded from University of Virginia Geospatial and Statistical Data Center website at http://fisher.lib.virginia.edu/

You can also find data from the REIS at the Government Information Sharing Project at http://govinfo.kerr.orst.edu/

SEED (Social and Economic Education for Development) is a program of the Kentucky Cooperative Extension Service at the University of Kentucky. Faculty draw on the resources of the Social and Natural Resources Information Laboratory and professional contacts at the University of Kentucky, other agencies, and community programs throughout the country. For more information contact your local Cooperative Extension office or Dr. Richard C. Maurer, SEED, 500 Garrigus Building, University of Kentucky, Lexington, KY 40546 or call (606) 257-7582.



University of Kentucky, College of Agriculture

September, 1999

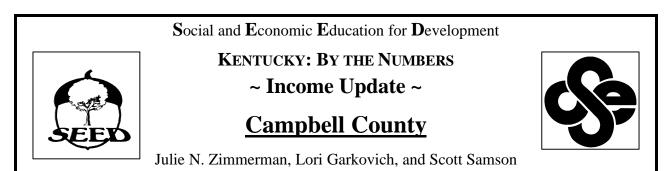
With the success of the county profiles used in the series "Welfare Reform: By the Numbers," we decided to provide updates through a new series called "Kentucky: By the Numbers." These updates will be provided on an occasional basis as new data become available. Copies are also available online at the Social, Natural and Agricultural Resources Information Laboratory at http://snril.ca.uky.edu

	<u>County</u>	<u>State</u>
Total Income (in \$1,000s)		
Total Personal Income (1997)	\$670,855	\$80,435,215
NonFarm Income (1997)	\$658,495	\$79,233,573
Farm Income (1997)	\$12,360	\$1,201,642
Income by Source (in \$1,000s)		
Net Earnings (1997)	\$423,785	\$51,944,967
Transfer Payments (1997)	\$135,889	\$16,485,864
Income Maintenance (1997)	\$7,917	\$1,620,515
Unemployment Insurance (1997)	\$2,122	\$249,385
Retirement and other (1997)	\$125,850	\$14,615,964
Dividends, Interest, and Rent (1997)	\$111,181	\$12,004,384

These data are from the Regional Economic Information System (REIS) at the U.S. Bureau of Economic Analysis. They were downloaded from University of Virginia Geospatial and Statistical Data Center website at http://fisher.lib.virginia.edu/

You can also find data from the REIS at the Government Information Sharing Project at http://govinfo.kerr.orst.edu/

SEED (Social and Economic Education for Development) is a program of the Kentucky Cooperative Extension Service at the University of Kentucky. Faculty draw on the resources of the Social and Natural Resources Information Laboratory and professional contacts at the University of Kentucky, other agencies, and community programs throughout the country. For more information contact your local Cooperative Extension office or Dr. Richard C. Maurer, SEED, 500 Garrigus Building, University of Kentucky, Lexington, KY 40546 or call (606) 257-7582.



University of Kentucky, College of Agriculture

September, 1999

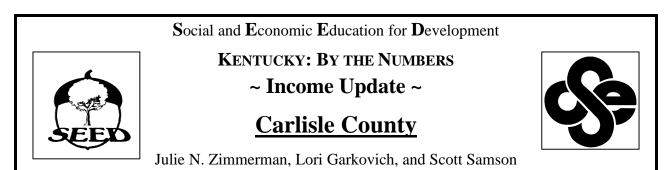
With the success of the county profiles used in the series "Welfare Reform: By the Numbers," we decided to provide updates through a new series called "Kentucky: By the Numbers." These updates will be provided on an occasional basis as new data become available. Copies are also available online at the Social, Natural and Agricultural Resources Information Laboratory at http://snril.ca.uky.edu

	<u>County</u>	<u>State</u>
Total Income (in \$1,000s)		
Total Personal Income (1997)	\$1,889,584	\$80,435,215
NonFarm Income (1997)	\$1,890,281	\$79,233,573
Farm Income (1997)	-\$697	\$1,201,642
Income by Source (in \$1,000s)		
Net Earnings (1997)	\$1,294,919	\$51,944,967
Transfer Payments (1997)	\$327,253	\$16,485,864
Income Maintenance (1997)	\$21,029	\$1,620,515
Unemployment Insurance (1997)	\$4,939	\$249,385
Retirement and other (1997)	\$301,285	\$14,615,964
Dividends, Interest, and Rent (1997)	\$267,412	\$12,004,384

These data are from the Regional Economic Information System (REIS) at the U.S. Bureau of Economic Analysis. They were downloaded from University of Virginia Geospatial and Statistical Data Center website at http://fisher.lib.virginia.edu/

You can also find data from the REIS at the Government Information Sharing Project at http://govinfo.kerr.orst.edu/

SEED (Social and Economic Education for Development) is a program of the Kentucky Cooperative Extension Service at the University of Kentucky. Faculty draw on the resources of the Social and Natural Resources Information Laboratory and professional contacts at the University of Kentucky, other agencies, and community programs throughout the country. For more information contact your local Cooperative Extension office or Dr. Richard C. Maurer, SEED, 500 Garrigus Building, University of Kentucky, Lexington, KY 40546 or call (606) 257-7582.



University of Kentucky, College of Agriculture

September, 1999

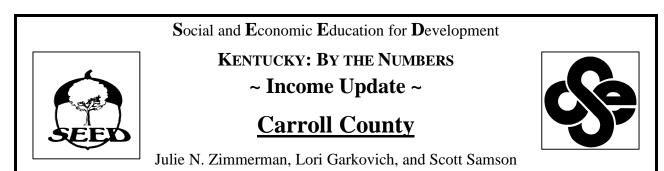
With the success of the county profiles used in the series "Welfare Reform: By the Numbers," we decided to provide updates through a new series called "Kentucky: By the Numbers." These updates will be provided on an occasional basis as new data become available. Copies are also available online at the Social, Natural and Agricultural Resources Information Laboratory at http://snril.ca.uky.edu

	<u>County</u>	<u>State</u>
Total Income (in \$1,000s)		
Total Personal Income (1997)	\$101,310	\$80,435,215
NonFarm Income (1997)	\$94,822	\$79,233,573
Farm Income (1997)	\$6,488	\$1,201,642
Income by Source (in \$1,000s)		
Net Earnings (1997)	\$63,106	\$51,944,967
Transfer Payments (1997)	\$22,407	\$16,485,864
Income Maintenance (1997)	\$1,529	\$1,620,515
Unemployment Insurance (1997)	\$376	\$249,385
Retirement and other (1997)	\$20,502	\$14,615,964
Dividends, Interest, and Rent (1997)	\$15,797	\$12,004,384

These data are from the Regional Economic Information System (REIS) at the U.S. Bureau of Economic Analysis. They were downloaded from University of Virginia Geospatial and Statistical Data Center website at http://fisher.lib.virginia.edu/

You can also find data from the REIS at the Government Information Sharing Project at http://govinfo.kerr.orst.edu/

SEED (Social and Economic Education for Development) is a program of the Kentucky Cooperative Extension Service at the University of Kentucky. Faculty draw on the resources of the Social and Natural Resources Information Laboratory and professional contacts at the University of Kentucky, other agencies, and community programs throughout the country. For more information contact your local Cooperative Extension office or Dr. Richard C. Maurer, SEED, 500 Garrigus Building, University of Kentucky, Lexington, KY 40546 or call (606) 257-7582.



University of Kentucky, College of Agriculture

September, 1999

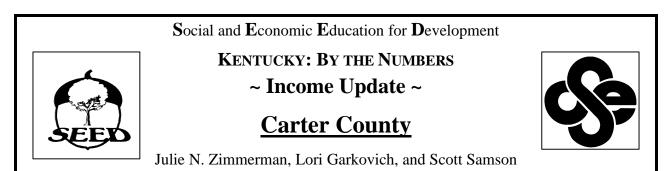
With the success of the county profiles used in the series "Welfare Reform: By the Numbers," we decided to provide updates through a new series called "Kentucky: By the Numbers." These updates will be provided on an occasional basis as new data become available. Copies are also available online at the Social, Natural and Agricultural Resources Information Laboratory at http://snril.ca.uky.edu

	<u>County</u>	<u>State</u>
Total Income (in \$1,000s)		
Total Personal Income (1997)	\$182,653	\$80,435,215
NonFarm Income (1997)	\$179,506	\$79,233,573
Farm Income (1997)	\$3,147	\$1,201,642
Income by Source (in \$1,000s)		
Net Earnings (1997)	\$119,734	\$51,944,967
Transfer Payments (1997)	\$41,359	\$16,485,864
Income Maintenance (1997)	\$4,008	\$1,620,515
Unemployment Insurance (1997)	\$541	\$249,385
Retirement and other (1997)	\$36,810	\$14,615,964
Dividends, Interest, and Rent (1997)	\$21,560	\$12,004,384

These data are from the Regional Economic Information System (REIS) at the U.S. Bureau of Economic Analysis. They were downloaded from University of Virginia Geospatial and Statistical Data Center website at http://fisher.lib.virginia.edu/

You can also find data from the REIS at the Government Information Sharing Project at http://govinfo.kerr.orst.edu/

SEED (Social and Economic Education for Development) is a program of the Kentucky Cooperative Extension Service at the University of Kentucky. Faculty draw on the resources of the Social and Natural Resources Information Laboratory and professional contacts at the University of Kentucky, other agencies, and community programs throughout the country. For more information contact your local Cooperative Extension office or Dr. Richard C. Maurer, SEED, 500 Garrigus Building, University of Kentucky, Lexington, KY 40546 or call (606) 257-7582.



University of Kentucky, College of Agriculture

September, 1999

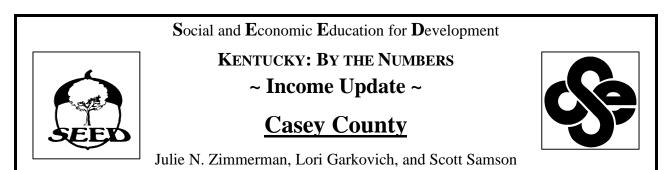
With the success of the county profiles used in the series "Welfare Reform: By the Numbers," we decided to provide updates through a new series called "Kentucky: By the Numbers." These updates will be provided on an occasional basis as new data become available. Copies are also available online at the Social, Natural and Agricultural Resources Information Laboratory at http://snril.ca.uky.edu

	<u>County</u>	<u>State</u>
Total Income (in \$1,000s)		
Total Personal Income (1997)	\$394,647	\$80,435,215
NonFarm Income (1997)	\$390,933	\$79,233,573
Farm Income (1997)	\$3,714	\$1,201,642
Income by Source (in \$1,000s)		
Net Earnings (1997)	\$243,197	\$51,944,967
Transfer Payments (1997)	\$116,651	\$16,485,864
Income Maintenance (1997)	\$16,978	\$1,620,515
Unemployment Insurance (1997)	\$2,326	\$249,385
Retirement and other (1997)	\$97,347	\$14,615,964
Dividends, Interest, and Rent (1997)	\$34,799	\$12,004,384

These data are from the Regional Economic Information System (REIS) at the U.S. Bureau of Economic Analysis. They were downloaded from University of Virginia Geospatial and Statistical Data Center website at http://fisher.lib.virginia.edu/

You can also find data from the REIS at the Government Information Sharing Project at http://govinfo.kerr.orst.edu/

SEED (Social and Economic Education for Development) is a program of the Kentucky Cooperative Extension Service at the University of Kentucky. Faculty draw on the resources of the Social and Natural Resources Information Laboratory and professional contacts at the University of Kentucky, other agencies, and community programs throughout the country. For more information contact your local Cooperative Extension office or Dr. Richard C. Maurer, SEED, 500 Garrigus Building, University of Kentucky, Lexington, KY 40546 or call (606) 257-7582.



Julie N. Zimmerman, Lori Garkovich, and Scott Samson Rural and Economic Development Programs, Rural Sociology

and Agricultural Resources Information Laboratory at http://snril.ca.uky.edu

University of Kentucky, College of Agriculture

With the success of the county profiles used in the series "Welfare Reform: By the Numbers," we decided to provide updates through a new series called "Kentucky: By the Numbers." These updates will be provided on an occasional basis as new data become available. Copies are also available online at the Social, Natural

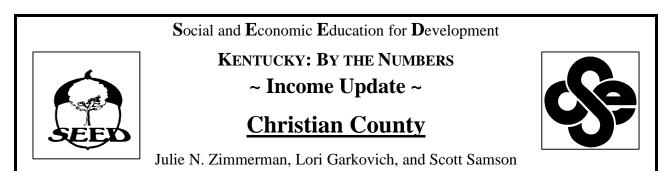
September, 1999

County	State
<u></u>	<u></u>
\$202,511	\$80,435,215
\$195,023	\$79,233,573
\$7,488	\$1,201,642
\$118,052	\$51,944,967
\$64,495	\$16,485,864
\$10,124	\$1,620,515
\$1,686	\$249,385
\$52,685	\$14,615,964
\$19,964	\$12,004,384
	\$195,023 \$7,488 \$118,052 \$64,495 \$10,124 \$1,686 \$52,685

These data are from the Regional Economic Information System (REIS) at the U.S. Bureau of Economic Analysis. They were downloaded from University of Virginia Geospatial and Statistical Data Center website at http://fisher.lib.virginia.edu/

You can also find data from the REIS at the Government Information Sharing Project at http://govinfo.kerr.orst.edu/

SEED (Social and Economic Education for Development) is a program of the Kentucky Cooperative Extension Service at the University of Kentucky. Faculty draw on the resources of the Social and Natural Resources Information Laboratory and professional contacts at the University of Kentucky, other agencies, and community programs throughout the country. For more information contact your local Cooperative Extension office or Dr. Richard C. Maurer, SEED, 500 Garrigus Building, University of Kentucky, Lexington, KY 40546 or call (606) 257-7582.



University of Kentucky, College of Agriculture

September, 1999

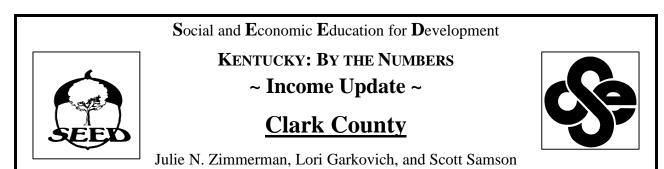
With the success of the county profiles used in the series "Welfare Reform: By the Numbers," we decided to provide updates through a new series called "Kentucky: By the Numbers." These updates will be provided on an occasional basis as new data become available. Copies are also available online at the Social, Natural and Agricultural Resources Information Laboratory at http://snril.ca.uky.edu

County	<u>State</u>
\$1,074,007	\$80,435,215
\$1,057,377	\$79,233,573
\$16,630	\$1,201,642
\$694,165	\$51,944,967
\$229,932	\$16,485,864
\$22,908	\$1,620,515
\$3,616	\$249,385
\$203,408	\$14,615,964
\$149,910	\$12,004,384
	\$1,074,007 \$1,057,377 \$16,630 \$694,165 \$229,932 \$22,908 \$3,616 \$203,408

These data are from the Regional Economic Information System (REIS) at the U.S. Bureau of Economic Analysis. They were downloaded from University of Virginia Geospatial and Statistical Data Center website at http://fisher.lib.virginia.edu/

You can also find data from the REIS at the Government Information Sharing Project at http://govinfo.kerr.orst.edu/

SEED (Social and Economic Education for Development) is a program of the Kentucky Cooperative Extension Service at the University of Kentucky. Faculty draw on the resources of the Social and Natural Resources Information Laboratory and professional contacts at the University of Kentucky, other agencies, and community programs throughout the country. For more information contact your local Cooperative Extension office or Dr. Richard C. Maurer, SEED, 500 Garrigus Building, University of Kentucky, Lexington, KY 40546 or call (606) 257-7582.



Julie N. Zimmerman, Lori Garkovich, and Scott Samson Rural and Economic Development Programs, Rural Sociology

September, 1999

University of Kentucky, College of Agriculture

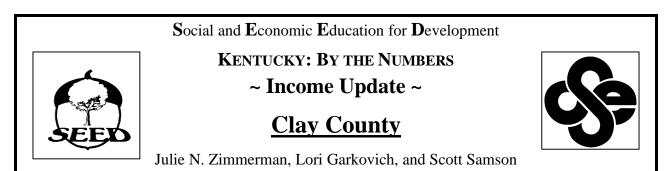
With the success of the county profiles used in the series "Welfare Reform: By the Numbers," we decided to provide updates through a new series called "Kentucky: By the Numbers." These updates will be provided on an occasional basis as new data become available. Copies are also available online at the Social, Natural and Agricultural Resources Information Laboratory at http://snril.ca.uky.edu

	<u>County</u>	<u>State</u>
Total Income (in \$1,000s)		
Total Personal Income (1997)	\$676,334	\$80,435,215
NonFarm Income (1997)	\$666,336	\$79,233,573
Farm Income (1997)	\$9,998	\$1,201,642
Income by Source (in \$1,000s)		
Net Earnings (1997)	\$458,607	\$51,944,967
Transfer Payments (1997)	\$128,393	\$16,485,864
Income Maintenance (1997)	\$10,363	\$1,620,515
Unemployment Insurance (1997)	\$1,804	\$249,385
Retirement and other (1997)	\$116,226	\$14,615,964
Dividends, Interest, and Rent (1997)	\$89,334	\$12,004,384

These data are from the Regional Economic Information System (REIS) at the U.S. Bureau of Economic Analysis. They were downloaded from University of Virginia Geospatial and Statistical Data Center website at http://fisher.lib.virginia.edu/

You can also find data from the REIS at the Government Information Sharing Project at http://govinfo.kerr.orst.edu/

SEED (Social and Economic Education for Development) is a program of the Kentucky Cooperative Extension Service at the University of Kentucky. Faculty draw on the resources of the Social and Natural Resources Information Laboratory and professional contacts at the University of Kentucky, other agencies, and community programs throughout the country. For more information contact your local Cooperative Extension office or Dr. Richard C. Maurer, SEED, 500 Garrigus Building, University of Kentucky, Lexington, KY 40546 or call (606) 257-7582.



September, 1999

University of Kentucky, College of Agriculture

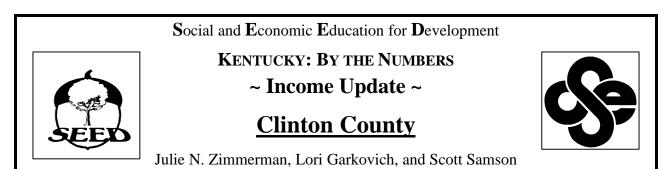
With the success of the county profiles used in the series "Welfare Reform: By the Numbers," we decided to provide updates through a new series called "Kentucky: By the Numbers." These updates will be provided on an occasional basis as new data become available. Copies are also available online at the Social, Natural and Agricultural Resources Information Laboratory at http://snril.ca.uky.edu

	<u>County</u>	<u>State</u>
Total Income (in \$1,000s)		
Total Personal Income (1997)	\$300,919	\$80,435,215
NonFarm Income (1997)	\$298,862	\$79,233,573
Farm Income (1997)	\$2,057	\$1,201,642
Income by Source (in \$1,000s)		
Net Earnings (1997)	\$154,499	\$51,944,967
Transfer Payments (1997)	\$118,647	\$16,485,864
Income Maintenance (1997)	\$30,476	\$1,620,515
Unemployment Insurance (1997)	\$940	\$249,385
Retirement and other (1997)	\$87,231	\$14,615,964
Dividends, Interest, and Rent (1997)	\$27,773	\$12,004,384

These data are from the Regional Economic Information System (REIS) at the U.S. Bureau of Economic Analysis. They were downloaded from University of Virginia Geospatial and Statistical Data Center website at http://fisher.lib.virginia.edu/

You can also find data from the REIS at the Government Information Sharing Project at http://govinfo.kerr.orst.edu/

SEED (Social and Economic Education for Development) is a program of the Kentucky Cooperative Extension Service at the University of Kentucky. Faculty draw on the resources of the Social and Natural Resources Information Laboratory and professional contacts at the University of Kentucky, other agencies, and community programs throughout the country. For more information contact your local Cooperative Extension office or Dr. Richard C. Maurer, SEED, 500 Garrigus Building, University of Kentucky, Lexington, KY 40546 or call (606) 257-7582.



Julie N. Zimmerman, Lori Garkovich, and Scott Samson Rural and Economic Development Programs, Rural Sociology

University of Kentucky, College of Agriculture

September, 1999

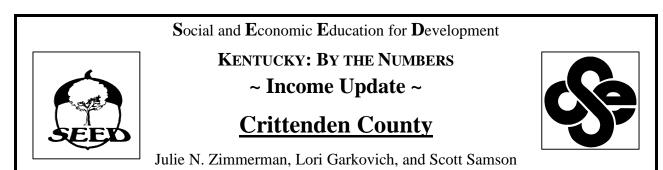
With the success of the county profiles used in the series "Welfare Reform: By the Numbers," we decided to provide updates through a new series called "Kentucky: By the Numbers." These updates will be provided on an occasional basis as new data become available. Copies are also available online at the Social, Natural and Agricultural Resources Information Laboratory at http://snril.ca.uky.edu

	<u>County</u>	<u>State</u>
Total Income (in \$1,000s)		
Total Personal Income (1997)	\$125,489	\$80,435,215
NonFarm Income (1997)	\$124,106	\$79,233,573
Farm Income (1997)	\$1,383	\$1,201,642
Income by Source (in \$1,000s)		
Net Earnings (1997)	\$55,712	\$51,944,967
Transfer Payments (1997)	\$57,145	\$16,485,864
Income Maintenance (1997)	\$8,588	\$1,620,515
Unemployment Insurance (1997)	\$984	\$249,385
Retirement and other (1997)	\$47,573	\$14,615,964
Dividends, Interest, and Rent (1997)	\$12,632	\$12,004,384

These data are from the Regional Economic Information System (REIS) at the U.S. Bureau of Economic Analysis. They were downloaded from University of Virginia Geospatial and Statistical Data Center website at http://fisher.lib.virginia.edu/

You can also find data from the REIS at the Government Information Sharing Project at http://govinfo.kerr.orst.edu/

SEED (Social and Economic Education for Development) is a program of the Kentucky Cooperative Extension Service at the University of Kentucky. Faculty draw on the resources of the Social and Natural Resources Information Laboratory and professional contacts at the University of Kentucky, other agencies, and community programs throughout the country. For more information contact your local Cooperative Extension office or Dr. Richard C. Maurer, SEED, 500 Garrigus Building, University of Kentucky, Lexington, KY 40546 or call (606) 257-7582.



University of Kentucky, College of Agriculture

With the success of the county profiles used in the series "Welfare Reform: By the Numbers," we decided to provide updates through a new series called "Kentucky: By the Numbers." These updates will be provided on an occasional basis as new data become available. Copies are also available online at the Social, Natural and Agricultural Resources Information Laboratory at http://snril.ca.uky.edu

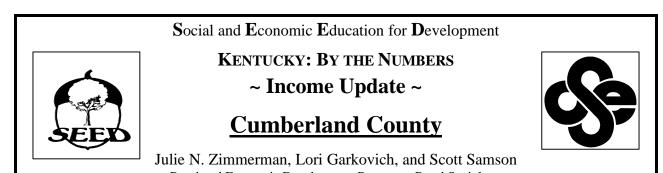
September, 1999

	<u>County</u>	<u>State</u>
Total Income (in \$1,000s)		
Total Personal Income (1997)	\$146,723	\$80,435,215
NonFarm Income (1997)	\$145,329	\$79,233,573
Farm Income (1997)	\$1,394	\$1,201,642
Income by Source (in \$1,000s)		
Net Earnings (1997)	\$84,112	\$51,944,967
Transfer Payments (1997)	\$44,168	\$16,485,864
Income Maintenance (1997)	\$3,360	\$1,620,515
Unemployment Insurance (1997)	\$757	\$249,385
Retirement and other (1997)	\$40,051	\$14,615,964
Dividends, Interest, and Rent (1997)	\$18,443	\$12,004,384

These data are from the Regional Economic Information System (REIS) at the U.S. Bureau of Economic Analysis. They were downloaded from University of Virginia Geospatial and Statistical Data Center website at http://fisher.lib.virginia.edu/

You can also find data from the REIS at the Government Information Sharing Project at http://govinfo.kerr.orst.edu/

SEED (Social and Economic Education for Development) is a program of the Kentucky Cooperative Extension Service at the University of Kentucky. Faculty draw on the resources of the Social and Natural Resources Information Laboratory and professional contacts at the University of Kentucky, other agencies, and community programs throughout the country. For more information contact your local Cooperative Extension office or Dr. Richard C. Maurer, SEED, 500 Garrigus Building, University of Kentucky, Lexington, KY 40546 or call (606) 257-7582.



University of Kentucky, College of Agriculture

With the success of the county profiles used in the series "Welfare Reform: By the Numbers," we decided to

September, 1999

provide updates through a new series called "Kentucky: By the Numbers." These updates will be provided on an occasional basis as new data become available. Copies are also available online at the Social, Natural and Agricultural Resources Information Laboratory at http://snril.ca.uky.edu

	<u>County</u>	<u>State</u>
Total Income (in \$1,000s)		
Total Personal Income (1997)	\$91,871	\$80,435,215
NonFarm Income (1997)	\$88,481	\$79,233,573
Farm Income (1997)	\$3,390	\$1,201,642
Income by Source (in \$1,000s)		
Net Earnings (1997)	\$40,105	\$51,944,967
Transfer Payments (1997)	\$41,030	\$16,485,864
Income Maintenance (1997)	\$5,868	\$1,620,515
Unemployment Insurance (1997)	\$1,057	\$249,385
Retirement and other (1997)	\$34,105	\$14,615,964
Dividends, Interest, and Rent (1997)	\$10,736	\$12,004,384

These data are from the Regional Economic Information System (REIS) at the U.S. Bureau of Economic Analysis. They were downloaded from University of Virginia Geospatial and Statistical Data Center website at http://fisher.lib.virginia.edu/

You can also find data from the REIS at the Government Information Sharing Project at http://govinfo.kerr.orst.edu/

SEED (Social and Economic Education for Development) is a program of the Kentucky Cooperative Extension Service at the University of Kentucky. Faculty draw on the resources of the Social and Natural Resources Information Laboratory and professional contacts at the University of Kentucky, other agencies, and community programs throughout the country. For more information contact your local Cooperative Extension office or Dr. Richard C. Maurer, SEED, 500 Garrigus Building, University of Kentucky, Lexington, KY 40546 or call (606) 257-7582.