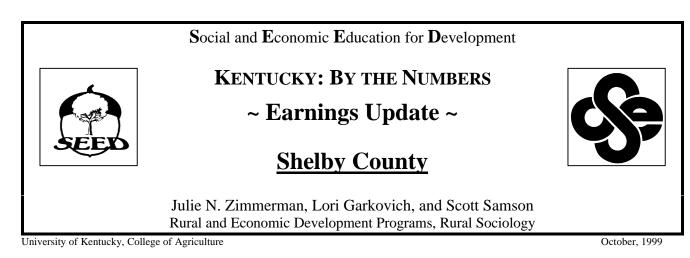


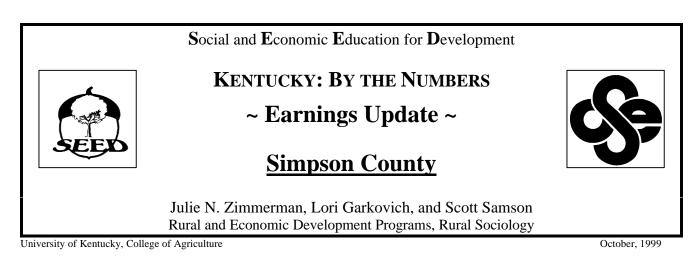
	<u>County</u>	<u>State</u>
<u>Total Earnings</u> (1997) (\$1,000s)		
Farm Earnings (1997)	\$48,197	\$1,201,642
NonFarm Earnings (1997)	\$938,739	\$55,306,868
Earnings by Sector (\$1,000s)		
All Private Earnings (1997)	\$898,310	\$46,141,064
Agriculture, Forestry, Fishing (1997)	\$6,276	\$377,603
Mining (1997)	\$2,037	\$1,326,851
Construction (1997)	\$22,201	\$3,390,130
Manufacturing (1997)	\$679,816	\$12,445,476
Transportation, Communications, and Utilities (1997)	\$27,535	\$4,195,375
Wholesale (1997)	\$34,398	\$3,051,504
Retail (1997)	\$39,517	\$5,761,806

KENTUCKY: BY THE NUM ~ Earnings Update ~		G
SEED <u>Scott County</u>		
Julie N. Zimmerman, Lori Garkovich, a Rural and Economic Development Program		
niversity of Kentucky, College of Agriculture		October, 1999
Earnings by Sector (Continued)	<u>County</u>	<u>State</u>
Private Earnings (Continued) (\$1,000s)		
Finance, Insurance, and Real Estate (1997)	\$7,896	\$2,844,71
Services (1997)	\$78,634	\$12,747,60
Government Earnings (1997) (\$1,000s)		
All Government Earnings (1997)	\$40,429	\$9,165,80
Federal Government (Civilian) (1997)	\$2,294	\$1,529,00
Military (1997)	\$873	\$1,113,70
State and Local Government (1997)	\$37,262	\$6,523,09
State Government (1997)	\$3,506	\$2,483,36
Local Government (1997)	\$33,756	\$4,039,72
These data are from the Regional Economic Infor U.S. Bureau of Economic Analysis. They v University of Virginia Geospatial and Statistic http://fisher.lib.virginia.e You can also find data from the REIS at the Governme	were downloaded from al Data Center website edu/ ent Information Sharing	at
http://govinfo.kerr.orst.e SEED (Social and Economic Education for Development) is a program of t University of Kentucky. Faculty draw on the resources of the Social and Natural	he Kentucky Cooperative Exte	



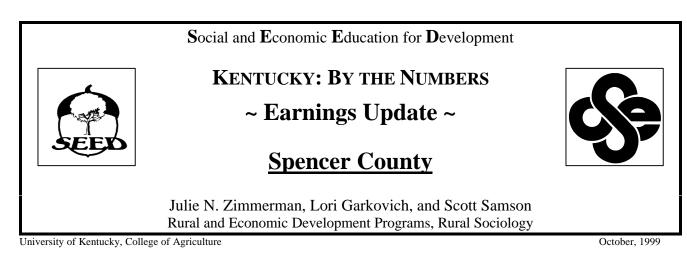
	<u>County</u>	<u>State</u>
<u>Total Earnings</u> (1997) (\$1,000s)		
Farm Earnings (1997)	\$15,113	\$1,201,642
NonFarm Earnings (1997)	\$377,481	\$55,306,868
Earnings by Sector (\$1,000s)		
All Private Earnings (1997)	\$340,032	\$46,141,064
Agriculture, Forestry, Fishing (1997)	\$4,322	\$377,603
Mining (1997)	\$343	\$1,326,851
Construction (1997)	\$19,231	\$3,390,130
Manufacturing (1997)	\$170,316	\$12,445,476
Transportation, Communications, and Utilities (1997)	\$9,041	\$4,195,375
Wholesale (1997)	\$12,697	\$3,051,504
Retail (1997)	\$38,266	\$5,761,806

Social and Economic Education for D KENTUCKY: BY THE NUMBE ~ Earnings Update ~	- Г	G
SEED Shelby County		
Julie N. Zimmerman, Lori Garkovich, and Rural and Economic Development Programs,		
niversity of Kentucky, College of Agriculture		October, 1999
Earnings by Sector (Continued)	<u>County</u>	<u>State</u>
Private Earnings (Continued) (\$1,000s)		
Finance, Insurance, and Real Estate (1997)	\$13,374	\$2,844,718
Services (1997)	\$72,442	\$12,747,60
Government Earnings (1997) (\$1,000s)		
All Government Earnings (1997)	\$37,449	\$9,165,804
Federal Government (Civilian) (1997)	\$3,101	\$1,529,004
Military (1997)	\$854	\$1,113,70
State and Local Government (1997)	\$33,494	\$6,523,09
State Government (1997)	\$9,423	\$2,483,362
Local Government (1997)	\$24,071	\$4,039,72
These data are from the Regional Economic Informa U.S. Bureau of Economic Analysis. They wer University of Virginia Geospatial and Statistical http://fisher.lib.virginia.ed You can also find data from the REIS at the Government	re downloaded from Data Center website u/ Information Sharing	at
SEED (Social and Economic Education for Development) is a program of the University of Kentucky. Faculty draw on the resources of the Social and Natural Re contacts at the University of Kentucky, other agencies, and community programs contact your local Cooperative Extension office or Dr. Richard C. Maurer, SEED,	Kentucky Cooperative Exte esources Information Labora throughout the country. F	tory and professional for more information



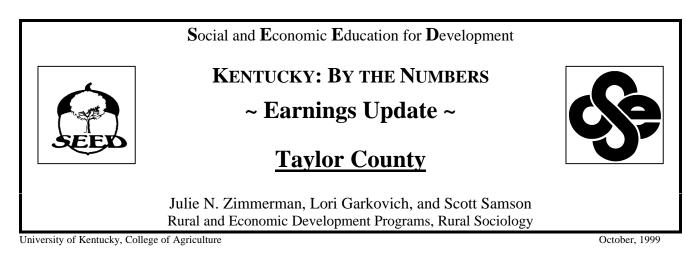
	<u>County</u>	<u>State</u>
<u>Total Earnings</u> (1997) (\$1,000s)		
Farm Earnings (1997)	\$5,169	\$1,201,642
NonFarm Earnings (1997)	\$224,664	\$55,306,868
Earnings by Sector (\$1,000s)		
All Private Earnings (1997)	\$202,688	\$46,141,064
Agriculture, Forestry, Fishing (1997)	\$1,424	\$377,603
Mining (1997)	\$672	\$1,326,851
Construction (1997)	\$7,595	\$3,390,130
Manufacturing (1997)	\$127,465	\$12,445,476
Transportation, Communications, and Utilities (1997)	\$5,997	\$4,195,375
Wholesale (1997)	\$4,832	\$3,051,504
Retail (1997)	\$27,568	\$5,761,806

KENTUCKY: BY THE NUM ~ Earnings Update		G
SEED Simpson County		
Julie N. Zimmerman, Lori Garkovich, Rural and Economic Development Program		
niversity of Kentucky, College of Agriculture		October, 1999
Earnings by Sector (Continued)	<u>County</u>	<u>State</u>
Private Earnings (Continued) (\$1,000s)		
Finance, Insurance, and Real Estate (1997)	\$4,875	\$2,844,71
Services (1997)	\$22,260	\$12,747,60
Government Earnings (1997) (\$1,000s)		
All Government Earnings (1997)	\$21,976	\$9,165,80
Federal Government (Civilian) (1997)	\$1,514	\$1,529,00
Military (1997)	\$480	\$1,113,70
State and Local Government (1997)	\$19,982	\$6,523,09
State Government (1997)	\$1,933	\$2,483,36
Local Government (1997)	\$18,049	\$4,039,72
These data are from the Regional Economic Info U.S. Bureau of Economic Analysis. They University of Virginia Geospatial and Statistic http://fisher.lib.virginia. You can also find data from the REIS at the Governm	were downloaded from cal Data Center website .edu/	at
http://govinfo.kerr.orst.	.edu/	
SEED (Social and Economic Education for Development) is a program of University of Kentucky. Faculty draw on the resources of the Social and Natura contacts at the University of Kentucky, other agencies, and community progr contact your local Cooperative Extension office or Dr. Richard C. Maurer, SE Lexington, KY 40546 or call (606) 257-7582.	al Resources Information Laborations throughout the country. F	tory and professional for more information
Educational programs of the Kentucky Cooperative Extension Service		



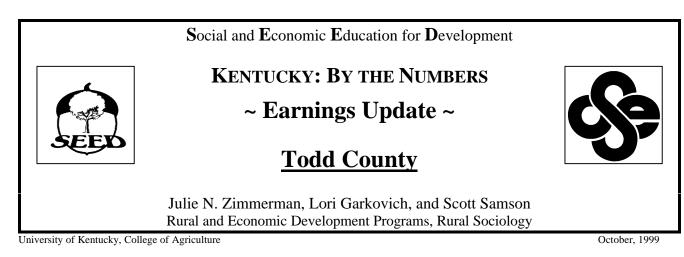
	<u>County</u>	<u>State</u>
<u>Total Earnings</u> (1997) (\$1,000s)		
Farm Earnings (1997)	\$1,889	\$1,201,642
NonFarm Earnings (1997)	\$35,289	\$55,306,868
Earnings by Sector (\$1,000s)		
All Private Earnings (1997)	\$25,002	\$46,141,064
Agriculture, Forestry, Fishing (1997)	\$989	\$377,603
Mining (1997)	\$0	\$1,326,851
Construction (1997)	\$5,565	\$3,390,130
Manufacturing (1997)	\$2,954	\$12,445,476
Transportation, Communications, and Utilities (1997)	\$1,239	\$4,195,375
Wholesale (1997)	\$1,279	\$3,051,504
Retail (1997)	\$4,169	\$5,761,806

KENTUCKY: BY THE NU. ~ Earnings Update		G
SEED Spencer County		
Julie N. Zimmerman, Lori Garkovich Rural and Economic Development Progra		
niversity of Kentucky, College of Agriculture		October, 1999
Earnings by Sector (Continued)	<u>County</u>	<u>State</u>
Private Earnings (Continued) (\$1,000s)		
Finance, Insurance, and Real Estate (1997)	\$1,875	\$2,844,71
Services (1997)	\$6,932	\$12,747,60
Government Earnings (1997) (\$1,000s)		
All Government Earnings (1997)	\$10,287	\$9,165,80
Federal Government (Civilian) (1997)	\$925	\$1,529,00
Military (1997)	\$272	\$1,113,70
State and Local Government (1997)	\$9,090	\$6,523,09
State Government (1997)	\$1,117	\$2,483,36
Local Government (1997)	\$7,973	\$4,039,72
These data are from the Regional Economic Infe U.S. Bureau of Economic Analysis. They University of Virginia Geospatial and Statist http://fisher.lib.virginia	were downloaded from tical Data Center website	
You can also find data from the REIS at the Governm http://govinfo.kerr.ors	0	Project at
SEED (Social and Economic Education for Development) is a program of University of Kentucky. Faculty draw on the resources of the Social and Natu contacts at the University of Kentucky, other agencies, and community prog- contact your local Cooperative Extension office or Dr. Richard C. Maurer, St Lexington, KY 40546 or call (606) 257-7582.	ral Resources Information Labora grams throughout the country. F	tory and professiona or more information
Educational programs of the Kentucky Cooperative Extension Servic	e serves all people recardless of ra	ace. color.



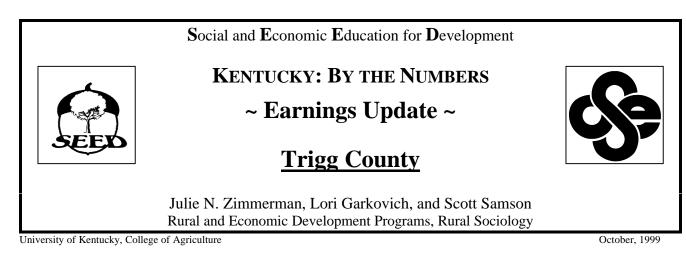
	<u>County</u>	<u>State</u>
<u>Total Earnings</u> (1997) (\$1,000s)		
Farm Earnings (1997)	\$8,409	\$1,201,642
NonFarm Earnings (1997)	\$278,207	\$55,306,868
Earnings by Sector (\$1,000s)		
All Private Earnings (1997)	\$239,523	\$46,141,064
Agriculture, Forestry, Fishing (1997)	\$1,958	\$377,603
Mining (1997)	\$256	\$1,326,851
Construction (1997)	\$12,151	\$3,390,130
Manufacturing (1997)	\$116,513	\$12,445,476
Transportation, Communications, and Utilities (1997)	\$16,311	\$4,195,375
Wholesale (1997)	\$8,815	\$3,051,504
Retail (1997)	\$31,404	\$5,761,806

Social and Economic Education KENTUCKY: BY THE ~ Earnings Upd	NUMBERS	ß
SEED <u>Taylor Coun</u>	<u>tv</u>	
Julie N. Zimmerman, Lori Garkov Rural and Economic Development Pr		
niversity of Kentucky, College of Agriculture		October, 1999
Earnings by Sector (Continued)	<u>County</u>	<u>State</u>
Private Earnings (Continued) (\$1,000s)		
Finance, Insurance, and Real Estate (1997)	\$12,308	\$2,844,718
Services (1997)	\$39,807	\$12,747,60
Government Earnings (1997) (\$1,000s)		
All Government Earnings (1997)	\$38,684	\$9,165,804
Federal Government (Civilian) (1997)	\$3,366	\$1,529,004
Military (1997)	\$680	\$1,113,709
State and Local Government (1997)	\$34,638	\$6,523,09
State Government (1997)	\$3,539	\$2,483,362
Local Government (1997)	\$31,099	\$4,039,729
These data are from the Regional Economic U.S. Bureau of Economic Analysis. T University of Virginia Geospatial and Sta http://fisher.lib.virg You can also find data from the REIS at the Gove http://govinfo.kerr.e	hey were downloaded from itistical Data Center website inia.edu/ ernment Information Sharing	at
You can also find data from the REIS at the Gove	ernment Information Sharing orst.edu/ m of the Kentucky Cooperative Exte Natural Resources Information Labora programs throughout the country. F	ension Service at t tory and profession or more informati



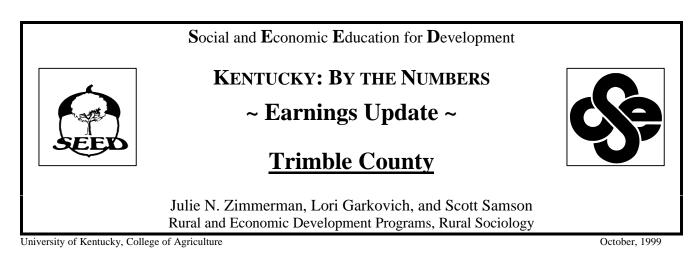
	<u>County</u>	<u>State</u>
<u>Total Earnings</u> (1997) (\$1,000s)		
Farm Earnings (1997)	\$34,110	\$1,201,642
NonFarm Earnings (1997)	\$85,778	\$55,306,868
Earnings by Sector (\$1,000s)		
All Private Earnings (1997)	\$73,517	\$46,141,064
Agriculture, Forestry, Fishing (1997)	\$1,801	\$377,603
Mining (1997)	\$852	\$1,326,851
Construction (1997)	\$3,753	\$3,390,130
Manufacturing (1997)	\$36,650	\$12,445,476
Transportation, Communications, and Utilities (1997)	\$6,387	\$4,195,375
Wholesale (1997)	\$6,597	\$3,051,504
Retail (1997)	\$6,420	\$5,761,806

Social and Economic Education for Development KENTUCKY: BY THE NUMBERS ~ Earnings Update ~		ß
SEED Tod	<u>d County</u>	
Rural and Economic Develo	i Garkovich, and Scott Samson	
niversity of Kentucky, College of Agriculture		October, 1999
Earnings by Sector (Continued)	<u>County</u>	<u>State</u>
Private Earnings (Continued) (\$1,000s)		
Finance, Insurance, and Real Estate (19)	97) \$2,369	\$2,844,718
Services (1997)	\$8,688	\$12,747,603
Government Earnings (1997) (\$1,000s)		
All Government Earnings (1997)	\$12,261	\$9,165,804
Federal Government (Civilian) (1997)	\$1,372	\$1,529,004
Military (1997)	\$332	\$1,113,709
State and Local Government (1997)	\$10,557	\$6,523,09
State Government (1997)	\$1,064	\$2,483,362
Local Government (1997)	\$9,493	\$4,039,729
U.S. Bureau of Economic Ana University of Virginia Geospatia http://fisher You can also find data from the REIS at	conomic Information System (REIS) a alysis. They were downloaded from al and Statistical Data Center website a r.lib.virginia.edu/ the Government Information Sharing nfo.kerr.orst.edu/	at
SEED (Social and Economic Education for Development) University of Kentucky. Faculty draw on the resources of the S contacts at the University of Kentucky, other agencies, and c contact your local Cooperative Extension office or Dr. Richard Lexington, KY 40546 or call (606) 257-7582. Educational programs of the Kentucky Cooperative E	Social and Natural Resources Information Laborat community programs throughout the country. For rd C. Maurer, SEED, 500 Garrigus Building, Uni	tory and professional for more information iversity of Kentucky,



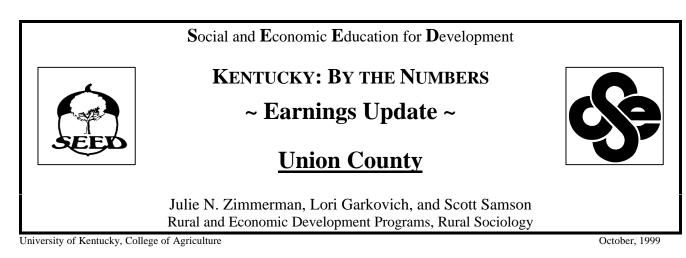
	<u>County</u>	<u>State</u>
<u>Total Earnings</u> (1997) (\$1,000s)		
Farm Earnings (1997)	\$10,623	\$1,201,642
NonFarm Earnings (1997)	\$91,199	\$55,306,868
Earnings by Sector (\$1,000s)		
All Private Earnings (1997)	\$70,048	\$46,141,064
Agriculture, Forestry, Fishing (1997)	\$917	\$377,603
Mining (1997)	\$659	\$1,326,851
Construction (1997)	\$4,723	\$3,390,130
Manufacturing (1997)	\$35,813	\$12,445,476
Transportation, Communications, and Utilities (1997)	\$2,469	\$4,195,375
Wholesale (1997)	\$2,547	\$3,051,504
Retail (1997)	\$9,105	\$5,761,806

KENTUCKY: BY THE NUL ~ Earnings Update		G
SEED <u>Trigg County</u>		
Julie N. Zimmerman, Lori Garkovich Rural and Economic Development Progra		
niversity of Kentucky, College of Agriculture		October, 1999
Earnings by Sector (Continued)	<u>County</u>	<u>State</u>
Private Earnings (Continued) (\$1,000s)		
Finance, Insurance, and Real Estate (1997)	\$2,904	\$2,844,71
Services (1997)	\$10,911	\$12,747,60
Government Earnings (1997) (\$1,000s)		
All Government Earnings (1997)	\$21,151	\$9,165,80
Federal Government (Civilian) (1997)	\$6,773	\$1,529,00
Military (1997)	\$358	\$1,113,70
State and Local Government (1997)	\$14,020	\$6,523,09
State Government (1997)	\$4,650	\$2,483,362
Local Government (1997)	\$9,370	\$4,039,72
These data are from the Regional Economic Info U.S. Bureau of Economic Analysis. They University of Virginia Geospatial and Statist http://fisher.lib.virginia You can also find data from the REIS at the Governm	were downloaded from ical Data Center website a.edu/	at
http://govinfo.kerr.ors	t.edu/	
SEED (Social and Economic Education for Development) is a program o University of Kentucky. Faculty draw on the resources of the Social and Nature contacts at the University of Kentucky, other agencies, and community prog- contact your local Cooperative Extension office or Dr. Richard C. Maurer, SI Lexington, KY 40546 or call (606) 257-7582.	ral Resources Information Labora grams throughout the country. F	tory and professional or more information
Educational programs of the Kentucky Cooperative Extension Service	e serves all neonle regardless of ra	ace color



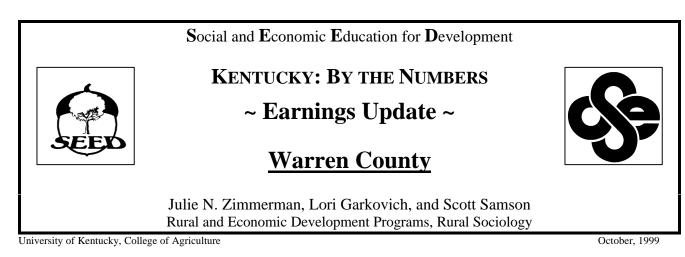
	<u>County</u>	<u>State</u>
<u>Total Earnings</u> (1997) (\$1,000s)		
Farm Earnings (1997)	\$4,787	\$1,201,642
NonFarm Earnings (1997)	\$28,087	\$55,306,868
Earnings by Sector (\$1,000s)		
All Private Earnings (1997)	\$20,487	\$46,141,064
Agriculture, Forestry, Fishing (1997)	\$356	\$377,603
Mining (1997)	data n/a	\$1,326,851
Construction (1997)	\$1,635	\$3,390,130
Manufacturing (1997)	\$768	\$12,445,476
Transportation, Communications, and Utilities (1997)	data n/a	\$4,195,375
Wholesale (1997)	\$206	\$3,051,504
Retail (1997)	\$2,717	\$5,761,806

Social and Economic Edu KENTUCKY: BY ~ Earnings	THE NUMBERS	ß
SEED <u>Trimble</u>	<u>County</u>	
Julie N. Zimmerman, Lori Ga Rural and Economic Developme		
Iniversity of Kentucky, College of Agriculture		October, 1999
Earnings by Sector (Continued)	<u>County</u>	<u>State</u>
Private Earnings (Continued) (\$1,000s)		
Finance, Insurance, and Real Estate (1997)	\$1,594	\$2,844,718
Services (1997)	\$4,302	\$12,747,60
Government Earnings (1997) (\$1,000s)		
All Government Earnings (1997)	\$7,600	\$9,165,804
Federal Government (Civilian) (1997)	\$629	\$1,529,004
Military (1997)	\$216	\$1,113,709
State and Local Government (1997)	\$6,755	\$6,523,091
State Government (1997)	\$889	\$2,483,362
Local Government (1997)	\$5,866	\$4,039,729
These data are from the Regional Econo U.S. Bureau of Economic Analysi University of Virginia Geospatial and http://fisher.lib You can also find data from the REIS at the http://govinfo.k	is. They were downloaded from d Statistical Data Center website .virginia.edu/ Government Information Sharing	at
	kerr.orst.edu/ program of the Kentucky Cooperative Externation Laboration Laboration Laboration Unity programs throughout the country. F Maurer, SEED, 500 Garrigus Building, United States Sta	ension Service at th tory and professiona or more information versity of Kentucky



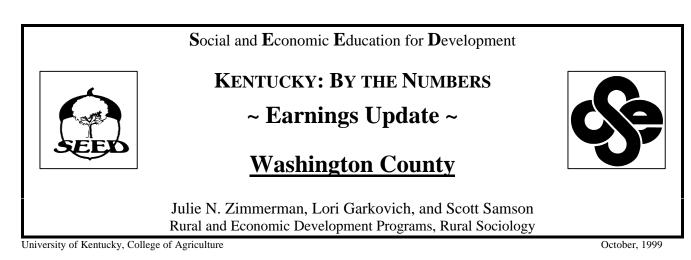
	<u>County</u>	<u>State</u>
<u>Total Earnings</u> (1997) (\$1,000s)		
Farm Earnings (1997)	\$14,396	\$1,201,642
NonFarm Earnings (1997)	\$205,436	\$55,306,868
Earnings by Sector (\$1,000s)		
All Private Earnings (1997)	\$186,282	\$46,141,064
Agriculture, Forestry, Fishing (1997)	\$2,706	\$377,603
Mining (1997)	\$74,121	\$1,326,851
Construction (1997)	\$6,853	\$3,390,130
Manufacturing (1997)	\$28,622	\$12,445,476
Transportation, Communications, and Utilities (1997)	\$10,605	\$4,195,375
Wholesale (1997)	\$4,957	\$3,051,504
Retail (1997)	\$16,803	\$5,761,806

KENTUCKY: BY THE ~ Earnings Upd		G
SEED <u>Union Count</u>	ty	
Julie N. Zimmerman, Lori Garkov Rural and Economic Development Pr		
niversity of Kentucky, College of Agriculture		October, 1999
Earnings by Sector (Continued)	<u>County</u>	<u>State</u>
Private Earnings (Continued) (\$1,000s)		
Finance, Insurance, and Real Estate (1997)	\$4,218	\$2,844,71
Services (1997)	\$37,397	\$12,747,60
Government Earnings (1997) (\$1,000s)		
All Government Earnings (1997)	\$19,154	\$9,165,80
Federal Government (Civilian) (1997)	\$1,891	\$1,529,004
Military (1997)	\$490	\$1,113,70
State and Local Government (1997)	\$16,773	\$6,523,09
State Government (1997)	\$1,582	\$2,483,362
Local Government (1997)	\$15,191	\$4,039,72
These data are from the Regional Economic U.S. Bureau of Economic Analysis. T University of Virginia Geospatial and Sta http://fisher.lib.virg You can also find data from the REIS at the Gove	hey were downloaded from tistical Data Center website inia.edu/	at
http://govinfo.kerr.	-	Project at
SEED (Social and Economic Education for Development) is a progra University of Kentucky. Faculty draw on the resources of the Social and I contacts at the University of Kentucky, other agencies, and community contact your local Cooperative Extension office or Dr. Richard C. Maure Lexington, KY 40546 or call (606) 257-7582.	Natural Resources Information Laborat programs throughout the country. F	tory and professional for more information
Educational programs of the Kentucky Cooperative Extension Se	arvice serves all people regardless of ra	and onlar



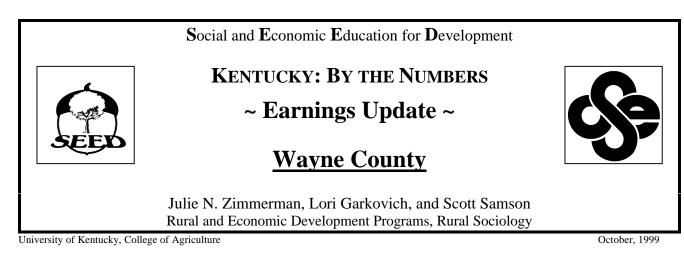
	<u>County</u>	<u>State</u>
<u>Total Earnings</u> (1997) (\$1,000s)		
Farm Earnings (1997)	\$17,851	\$1,201,642
NonFarm Earnings (1997)	\$1,472,936	\$55,306,868
Earnings by Sector (\$1,000s)		
All Private Earnings (1997)	\$1,263,598	\$46,141,064
Agriculture, Forestry, Fishing (1997)	\$6,150	\$377,603
Mining (1997)	\$5,093	\$1,326,851
Construction (1997)	\$115,013	\$3,390,130
Manufacturing (1997)	\$411,952	\$12,445,476
Transportation, Communications, and Utilities (1997)	\$60,300	\$4,195,375
Wholesale (1997)	\$72,341	\$3,051,504
Retail (1997)	\$189,410	\$5,761,806

KENTUCKY: BY THE NUM ~ Earnings Update ~		G
SEED <u>Warren County</u>		
Julie N. Zimmerman, Lori Garkovich, a Rural and Economic Development Program		
niversity of Kentucky, College of Agriculture		October, 1999
Earnings by Sector (Continued)	<u>County</u>	<u>State</u>
Private Earnings (Continued) (\$1,000s)		
Finance, Insurance, and Real Estate (1997)	\$79,648	\$2,844,71
Services (1997)	\$323,691	\$12,747,60
Government Earnings (1997) (\$1,000s)		
All Government Earnings (1997)	\$209,338	\$9,165,80
Federal Government (Civilian) (1997)	\$27,118	\$1,529,00
Military (1997)	\$2,905	\$1,113,70
State and Local Government (1997)	\$179,315	\$6,523,09
State Government (1997)	\$94,674	\$2,483,36
Local Government (1997)	\$84,641	\$4,039,72
These data are from the Regional Economic Infor U.S. Bureau of Economic Analysis. They University of Virginia Geospatial and Statistic http://fisher.lib.virginia. You can also find data from the REIS at the Governme http://govinfo.kerr.orst.	were downloaded from cal Data Center website edu/ ent Information Sharing	at
SEED (Social and Economic Education for Development) is a program of tuniversity of Kentucky. Faculty draw on the resources of the Social and Natural	the Kentucky Cooperative Exte	



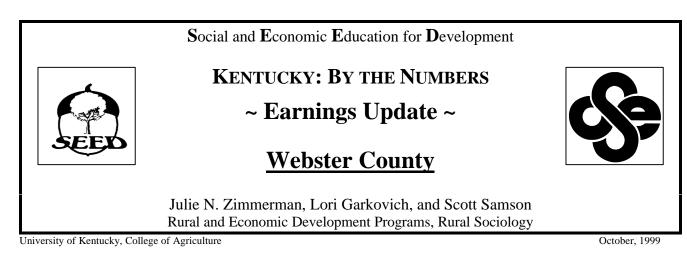
	<u>County</u>	<u>State</u>
<u>Total Earnings</u> (1997) (\$1,000s)		
Farm Earnings (1997)	\$7,232	\$1,201,642
NonFarm Earnings (1997)	\$84,999	\$55,306,868
Earnings by Sector (\$1,000s)		
All Private Earnings (1997)	\$72,921	\$46,141,064
Agriculture, Forestry, Fishing (1997)	\$1,365	\$377,603
Mining (1997)	\$919	\$1,326,851
Construction (1997)	\$10,658	\$3,390,130
Manufacturing (1997)	\$31,935	\$12,445,476
Transportation, Communications, and Utilities (1997)	\$2,829	\$4,195,375
Wholesale (1997)	\$2,357	\$3,051,504
Retail (1997)	\$8,160	\$5,761,806

Social and Economic Education for Development KENTUCKY: BY THE NUMBERS ~ Earnings Update ~			
SEED	Washington Count	<u>×</u>	
	Julie N. Zimmerman, Lori Garkovich, Rural and Economic Development Progra		
niversity of Kentucky, Colleg	ze of Agriculture		October, 1999
Earnings by Secto	<u>or</u> (Continued)	<u>County</u>	<u>State</u>
Private Earnir	ngs (Continued) (\$1,000s)		
Finance, In	surance, and Real Estate (1997)	\$3,101	\$2,844,718
Services (19	997)	\$11,597	\$12,747,601
Government F	Earnings (1997) (\$1,000s)		
All Governme	nt Earnings (1997)	\$12,078	\$9,165,804
Federal Go	vernment (Civilian) (1997)	\$1,247	\$1,529,004
Military (19	997)	\$318	\$1,113,709
State and L	ocal Government (1997)	\$10,513	\$6,523,09
State C	Government (1997)	\$1,458	\$2,483,362
Local	Government (1997)	\$9,055	\$4,039,729
U Univ	lata are from the Regional Economic Info J.S. Bureau of Economic Analysis. They versity of Virginia Geospatial and Statisti http://fisher.lib.virginia o find data from the REIS at the Governm http://govinfo.kerr.orst	were downloaded from ical Data Center website a.edu/ nent Information Sharing	at
University of Kentucky. contacts at the University contact your local Coope Lexington, KY 40546 or	nomic Education for Development) is a program of Faculty draw on the resources of the Social and Natur y of Kentucky, other agencies, and community progrative Extension office or Dr. Richard C. Maurer, SE c call (606) 257-7582. rograms of the Kentucky Cooperative Extension Service age, sex, religion, disability, or natio	ral Resources Information Labora grams throughout the country. F EED, 500 Garrigus Building, Uni e serves all people regardless of ra	tory and professional for more information iversity of Kentucky,



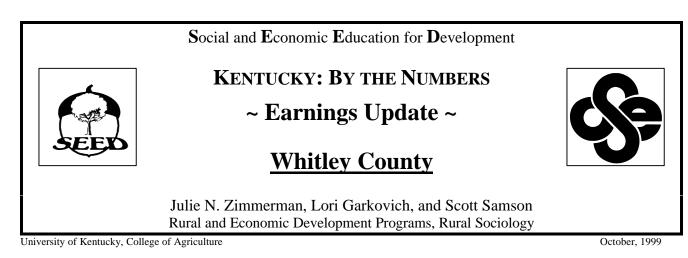
	<u>County</u>	<u>State</u>
<u>Total Earnings</u> (1997) (\$1,000s)		
Farm Earnings (1997)	\$13,352	\$1,201,642
NonFarm Earnings (1997)	\$118,135	\$55,306,868
Earnings by Sector (\$1,000s)		
All Private Earnings (1997)	\$94,021	\$46,141,064
Agriculture, Forestry, Fishing (1997)	\$600	\$377,603
Mining (1997)	\$615	\$1,326,851
Construction (1997)	\$3,666	\$3,390,130
Manufacturing (1997)	\$42,866	\$12,445,476
Transportation, Communications, and Utilities (1997)	\$4,433	\$4,195,375
Wholesale (1997)	\$1,340	\$3,051,504
Retail (1997)	\$14,934	\$5,761,806

KENTUCKY: BY THE NUMB ~ Earnings Update ~	ERS	
SEED <u>Wayne County</u>		
Julie N. Zimmerman, Lori Garkovich, an Rural and Economic Development Programs		
niversity of Kentucky, College of Agriculture		October, 1999
Earnings by Sector (Continued)	<u>County</u>	<u>State</u>
Private Earnings (Continued) (\$1,000s)		
Finance, Insurance, and Real Estate (1997)	\$4,525	\$2,844,71
Services (1997)	\$21,042	\$12,747,60
Government Earnings (1997) (\$1,000s)		
All Government Earnings (1997)	\$24,114	\$9,165,80
Federal Government (Civilian) (1997)	\$1,217	\$1,529,00
Military (1997)	\$554	\$1,113,70
State and Local Government (1997)	\$22,343	\$6,523,09
State Government (1997)	\$4,527	\$2,483,36
Local Government (1997)	\$17,816	\$4,039,72
These data are from the Regional Economic Inform U.S. Bureau of Economic Analysis. They we University of Virginia Geospatial and Statistical http://fisher.lib.virginia.ec You can also find data from the REIS at the Governmen http://govinfo.kerr.orst.ec	ere downloaded from l Data Center website du/ at Information Sharing	at
SEED (Social and Economic Education for Development) is a program of the University of Kentucky. Faculty draw on the resources of the Social and Natural R contacts at the University of Kentucky, other agencies, and community program	e Kentucky Cooperative Exte Resources Information Labora	tory and professiona



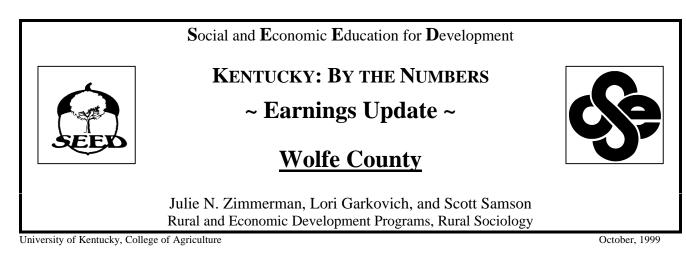
	<u>County</u>	<u>State</u>
<u>Total Earnings</u> (1997) (\$1,000s)		
Farm Earnings (1997)	\$7,104	\$1,201,642
NonFarm Earnings (1997)	\$151,781	\$55,306,868
Earnings by Sector (\$1,000s)		
All Private Earnings (1997)	\$134,612	\$46,141,064
Agriculture, Forestry, Fishing (1997)	\$1,506	\$377,603
Mining (1997)	\$57,568	\$1,326,851
Construction (1997)	\$5,565	\$3,390,130
Manufacturing (1997)	\$19,273	\$12,445,476
Transportation, Communications, and Utilities (1997)	data n/a	\$4,195,375
Wholesale (1997)	\$1,660	\$3,051,504
Retail (1997)	\$11,340	\$5,761,806

Social and Economic Education for Development KENTUCKY: BY THE NUMBERS ~ Earnings Update ~ <u>Webster County</u>			
	Julie N. Zimmerman, Lori Garkovich, Rural and Economic Development Progra	•	
niversity of Kentucky, College of	f Agriculture		October, 1999
Earnings by Sector	(Continued)	<u>County</u>	<u>State</u>
Private Earnings	s (Continued) (\$1,000s)		
Finance, Insur	ance, and Real Estate (1997)	\$4,242	\$2,844,71
Services (199	7)	data n/a	\$12,747,60
Government Ear	mings (1997) (\$1,000s)		
All Government	Earnings (1997)	\$17,169	\$9,165,80
Federal Gover	rnment (Civilian) (1997)	\$1,419	\$1,529,004
Military (1997	7)	\$401	\$1,113,70
State and Loc	al Government (1997)	\$15,349	\$6,523,09
State Gov	vernment (1997)	\$1,910	\$2,483,362
Local Go	vernment (1997)	\$13,439	\$4,039,72
U.S Univer	a are from the Regional Economic Info Bureau of Economic Analysis. They sity of Virginia Geospatial and Statistic http://fisher.lib.virginia nd data from the REIS at the Governn http://govinfo.kerr.orst	were downloaded from ical Data Center website a.edu/ nent Information Sharing	at
University of Kentucky. Fac contacts at the University o contact your local Cooperati Lexington, KY 40546 or cal	tic Education for Development) is a program of ulty draw on the resources of the Social and Natur f Kentucky, other agencies, and community prog ve Extension office or Dr. Richard C. Maurer, SE 1 (606) 257-7582. Tams of the Kentucky Cooperative Extension Service age, sex, religion, disability, or natio	ral Resources Information Labora grams throughout the country. F EED, 500 Garrigus Building, Uni e serves all people regardless of ra	tory and professional for more information iversity of Kentucky



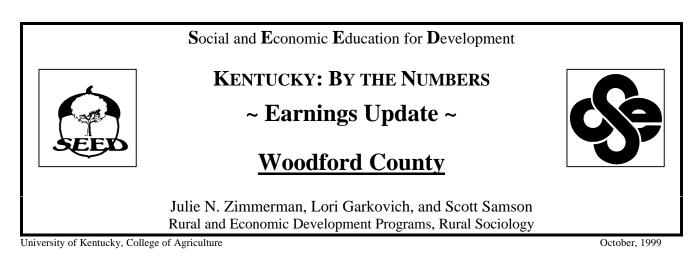
	<u>County</u>	<u>State</u>
<u>Total Earnings</u> (1997) (\$1,000s)		
Farm Earnings (1997)	-\$486	\$1,201,642
NonFarm Earnings (1997)	\$329,041	\$55,306,868
Earnings by Sector (\$1,000s)		
All Private Earnings (1997)	\$277,689	\$46,141,064
Agriculture, Forestry, Fishing (1997)	\$448	\$377,603
Mining (1997)	\$7,282	\$1,326,851
Construction (1997)	\$16,604	\$3,390,130
Manufacturing (1997)	\$43,383	\$12,445,476
Transportation, Communications, and Utilities (1997)	\$45,883	\$4,195,375
Wholesale (1997)	\$18,225	\$3,051,504
Retail (1997)	\$36,701	\$5,761,806

Social and Economic Education for I KENTUCKY: BY THE NUMB ~ Earnings Update ~		G
SEED Whitley County		
Julie N. Zimmerman, Lori Garkovich, and Scott Samson Rural and Economic Development Programs, Rural Sociology		
niversity of Kentucky, College of Agriculture		October, 1999
Earnings by Sector (Continued)	<u>County</u>	<u>State</u>
Private Earnings (Continued) (\$1,000s)		
Finance, Insurance, and Real Estate (1997)	\$15,808	\$2,844,71
Services (1997)	\$93,355	\$12,747,60
Government Earnings (1997) (\$1,000s)		
All Government Earnings (1997)	\$51,352	\$9,165,80
Federal Government (Civilian) (1997)	\$4,500	\$1,529,00
Military (1997)	\$1,054	\$1,113,70
State and Local Government (1997)	\$45,798	\$6,523,09
State Government (1997)	\$8,150	\$2,483,36
Local Government (1997)	\$37,648	\$4,039,72
These data are from the Regional Economic Inform U.S. Bureau of Economic Analysis. They we University of Virginia Geospatial and Statistica http://fisher.lib.virginia.ed You can also find data from the REIS at the Governmen	ere downloaded from l Data Center website a du/ nt Information Sharing	at
SEED (Social and Economic Education for Development) is a program of the University of Kentucky. Faculty draw on the resources of the Social and Natural F contacts at the University of Kentucky, other agencies, and community program	e Kentucky Cooperative Exte Resources Information Laborat	tory and professional



	<u>County</u>	<u>State</u>
<u>Total Earnings</u> (1997) (\$1,000s)		
Farm Earnings (1997)	\$1,255	\$1,201,642
NonFarm Earnings (1997)	\$33,953	\$55,306,868
Earnings by Sector (\$1,000s)		
All Private Earnings (1997)	\$22,724	\$46,141,064
Agriculture, Forestry, Fishing (1997)	data n/a	\$377,603
Mining (1997)	data n/a	\$1,326,851
Construction (1997)	\$610	\$3,390,130
Manufacturing (1997)	\$6,699	\$12,445,476
Transportation, Communications, and Utilities (1997)	\$2,250	\$4,195,375
Wholesale (1997)	\$267	\$3,051,504
Retail (1997)	\$5,494	\$5,761,806

tt Samson I Sociology County \$586 \$6,447	October, 1999 State \$2,844,715 \$12,747,60
<u>County</u> \$586 \$6,447	<u>State</u> \$2,844,71
\$586 \$6,447	<u>State</u> \$2,844,71
\$586 \$6,447	\$2,844,71
\$6,447	
\$6,447	
	\$12,747,60
\$11,229	\$9,165,80
\$1,141	\$1,529,004
\$217	\$1,113,70
\$9,871	\$6,523,09
\$2,077	\$2,483,362
\$7,794	\$4,039,72
System (REIS) a wnloaded from Center website a rmation Sharing	at
	\$217 \$9,871 \$2,077 \$7,794 System (REIS) a wnloaded from Center website



	<u>County</u>	<u>State</u>
<u>Total Earnings</u> (1997) (\$1,000s)		
Farm Earnings (1997)	\$104,516	\$1,201,642
NonFarm Earnings (1997)	\$333,317	\$55,306,868
Earnings by Sector (\$1,000s)		
All Private Earnings (1997)	\$307,768	\$46,141,064
Agriculture, Forestry, Fishing (1997)	\$34,749	\$377,603
Mining (1997)	\$4,298	\$1,326,851
Construction (1997)	\$23,219	\$3,390,130
Manufacturing (1997)	\$148,460	\$12,445,476
Transportation, Communications, and Utilities (1997)	\$7,062	\$4,195,375
Wholesale (1997)	\$9,764	\$3,051,504
Retail (1997)	\$20,691	\$5,761,806

Social and Economic Education for Development KENTUCKY: BY THE NUMBERS Carnings Update ~ Woodford County Woodford County			
	N. Zimmerman, Lori Garkovich and Economic Development Progra		
niversity of Kentucky, College of Agricul	ture		October, 1999
Earnings by Sector (Cont	inued)	<u>County</u>	<u>State</u>
Private Earnings (Con	tinued) (\$1,000s)		
Finance, Insurance,	and Real Estate (1997)	\$10,638	\$2,844,718
Services (1997)		\$48,887	\$12,747,601
Government Earnings	s (1997) (\$1,000s)		
All Government Earn	ings (1997)	\$25,549	\$9,165,804
Federal Governmen	t (Civilian) (1997)	\$2,026	\$1,529,004
Military (1997)		\$662	\$1,113,709
State and Local Gov	vernment (1997)	\$22,861	\$6,523,091
State Governm	ent (1997)	\$1,969	\$2,483,362
Local Governm	nent (1997)	\$20,892	\$4,039,729
U.S. Bure University o	rom the Regional Economic Info au of Economic Analysis. They f Virginia Geospatial and Statist http://fisher.lib.virginia ta from the REIS at the Governm http://govinfo.kerr.ors	were downloaded from ical Data Center website a.edu/ nent Information Sharing	at
University of Kentucky. Faculty dra contacts at the University of Kentu contact your local Cooperative Exter Lexington, KY 40546 or call (606)	cation for Development) is a program o aw on the resources of the Social and Natur cky, other agencies, and community prog nsion office or Dr. Richard C. Maurer, SI 257-7582. the Kentucky Cooperative Extension Service age, sex, religion, disability, or natio	ral Resources Information Labora grams throughout the country. F EED, 500 Garrigus Building, Uni e serves all people regardless of ra	tory and professional for more information iversity of Kentucky,