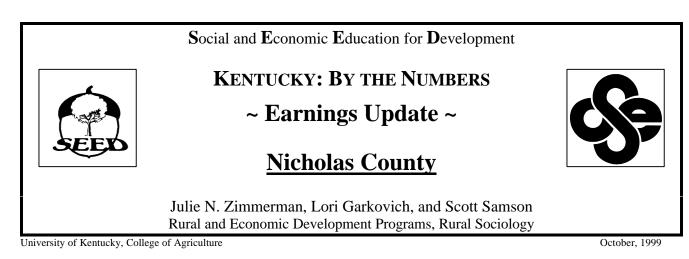


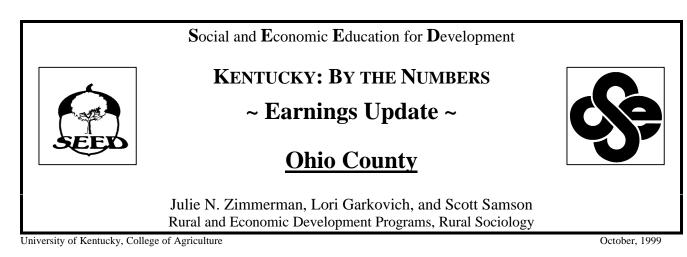
|  | <u>County</u> | <u>State</u> |
|--|---------------|--------------|
| <u>Total Earnings</u> (1997) <b>(\$1,000s)</b>       |               |              |
| Farm Earnings (1997)                                 | \$8,804       | \$1,201,642  |
| NonFarm Earnings (1997)                              | \$376,006     | \$55,306,868 |
| Earnings by Sector (\$1,000s)                        |               |              |
| All Private Earnings (1997)                          | \$338,586     | \$46,141,064 |
| Agriculture, Forestry, Fishing (1997)                | \$1,485       | \$377,603    |
| Mining (1997)  | \$1,393       | \$1,326,851  |
| Construction (1997)                                  | \$47,043      | \$3,390,130  |
| Manufacturing (1997)                                 | \$143,811     | \$12,445,476 |
| Transportation, Communications, and Utilities (1997) | \$18,822      | \$4,195,375  |
| Wholesale (1997)                                     | \$14,274      | \$3,051,504  |
| Retail (1997)  | \$42,812      | \$5,761,806  |

| ~ Earnings Update ~   | KENTUCKY: BY THE N<br>~ Earnings Upda  |
|---|--|
| Nelson County   | SEED <u>Nelson Count</u>   |
| e N. Zimmerman, Lori Garkovich, and Scott Samson<br>and Economic Development Programs, Rural Sociology  | Rural and Economic Development Pro-  |
|   | ersity of Kentucky, College of Agriculture   |
|   | arnings by Sector (Continued)  |
|   | Private Earnings (Continued) (\$1,000s)  |
| e, and Real Estate (1997) \$11,429 \$2,844,7  | Finance, Insurance, and Real Estate (1997)   |
| \$57,517 \$12,747,6   | Services (1997)  |
| ys (1997) <b>(\$1,000s)</b>   | Government Earnings (1997) (\$1,000s)  |
| nings (1997) \$37,420 \$9,165,8   | All Government Earnings (1997)   |
| nt (Civilian) (1997) \$2,957 \$1,529,0  | Federal Government (Civilian) (1997)   |
| \$1,042 \$1,113,7   | Military (1997)  |
| overnment (1997) \$33,421 \$6,523,0   | State and Local Government (1997)  |
| nent (1997) \$4,338 \$2,483,5   | State Government (1997)  |
| ment (1997) \$29,083 \$4,039,7  | Local Government (1997)  |
| from the Regional Economic Information System (REIS) at the<br>eau of Economic Analysis. They were downloaded from<br>of Virginia Geospatial and Statistical Data Center website at<br>http://fisher.lib.virginia.edu/<br>ata from the REIS at the Government Information Sharing Project at<br>http://govinfo.kerr.orst.edu/ | U.S. Bureau of Economic Analysis. Th<br>University of Virginia Geospatial and Stati<br>http://fisher.lib.virgir<br>You can also find data from the REIS at the Gover   |
| <ul> <li>eau of Economic Analysis. They were downloaded from of Virginia Geospatial and Statistical Data Center website at http://fisher.lib.virginia.edu/</li> <li>ata from the REIS at the Government Information Sharing Proj http://govinfo.kerr.orst.edu/</li> </ul>   | U.S. Bureau of Economic Analysis. Th<br>University of Virginia Geospatial and Stati<br>http://fisher.lib.virgir<br>You can also find data from the REIS at the Gover<br>http://govinfo.kerr.o<br>ED (Social and Economic Education for Development) is a program<br>iversity of Kentucky. Faculty draw on the resources of the Social and Na |



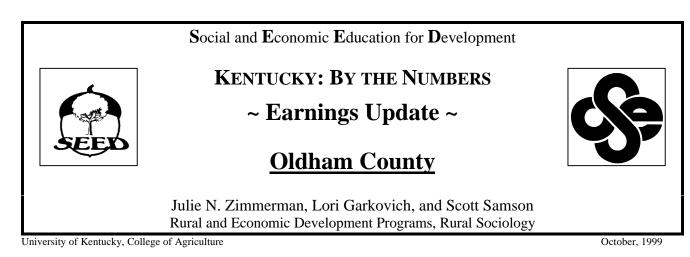
|  | <u>County</u> | <u>State</u> |
|--|---------------|--------------|
| <u>Total Earnings</u> (1997) <b>(\$1,000s)</b>       |               |              |
| Farm Earnings (1997)                                 | \$4,380       | \$1,201,642  |
| NonFarm Earnings (1997)                              | \$41,567      | \$55,306,868 |
| Earnings by Sector (\$1,000s)                        |               |              |
| All Private Earnings (1997)                          | \$33,362      | \$46,141,064 |
| Agriculture, Forestry, Fishing (1997)                | \$596         | \$377,603    |
| Mining (1997)  | \$0           | \$1,326,851  |
| Construction (1997)                                  | \$1,707       | \$3,390,130  |
| Manufacturing (1997)                                 | \$18,824      | \$12,445,476 |
| Transportation, Communications, and Utilities (1997) | \$364         | \$4,195,375  |
| Wholesale (1997)                                     | \$197         | \$3,051,504  |
| Retail (1997)  | \$3,094       | \$5,761,806  |

| Nicholas County  |   |   |
|--|---|---|
| SEED <u>Nicholas County</u>  |   |   |
| Julie N. Zimmerman, Lori Garkovich, and<br>Rural and Economic Development Programs,  |   |   |
| niversity of Kentucky, College of Agriculture  |   | October, 1999                               |
| Earnings by Sector (Continued)   | <u>County</u>   | <u>State</u>                                |
| Private Earnings (Continued) (\$1,000s)  |   |   |
| Finance, Insurance, and Real Estate (1997)   | \$1,168   | \$2,844,71                                  |
| Services (1997)  | \$7,412   | \$12,747,60                                 |
| Government Earnings (1997) (\$1,000s)  |   |   |
| All Government Earnings (1997)   | \$8,205   | \$9,165,80                                  |
| Federal Government (Civilian) (1997)   | \$631   | \$1,529,00                                  |
| Military (1997)  | \$208   | \$1,113,70                                  |
| State and Local Government (1997)  | \$7,366   | \$6,523,09                                  |
| State Government (1997)  | \$951   | \$2,483,36                                  |
| Local Government (1997)  | \$6,415   | \$4,039,72                                  |
| These data are from the Regional Economic Informa<br>U.S. Bureau of Economic Analysis. They we<br>University of Virginia Geospatial and Statistical<br>http://fisher.lib.virginia.ed   | re downloaded from<br>Data Center website a<br>u/         | at  |
| You can also find data from the REIS at the Government<br>http://govinfo.kerr.orst.ed  |   | Project at                                  |
| <b>SEED</b> (Social and Economic Education for Development) is a program of the University of Kentucky. Faculty draw on the resources of the Social and Natural Recontacts at the University of Kentucky, other agencies, and community programs contact your local Cooperative Extension office or Dr. Richard C. Maurer, SEED, Lexington, KY 40546 or call (606) 257-7582. | esources Information Laborat<br>throughout the country. F | tory and professiona<br>or more information |



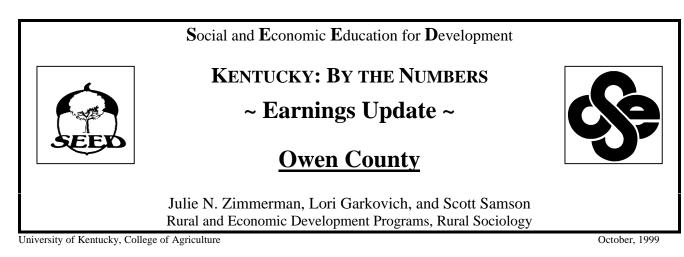
|  | <u>County</u> | <u>State</u> |
|--|---------------|--------------|
| <u>Total Earnings</u> (1997) <b>(\$1,000s)</b>       |               |              |
| Farm Earnings (1997)                                 | \$22,515      | \$1,201,642  |
| NonFarm Earnings (1997)                              | \$156,497     | \$55,306,868 |
| Earnings by Sector (\$1,000s)                        |               |              |
| All Private Earnings (1997)                          | \$125,183     | \$46,141,064 |
| Agriculture, Forestry, Fishing (1997)                | \$634         | \$377,603    |
| Mining (1997)  | \$12,935      | \$1,326,851  |
| Construction (1997)                                  | \$7,238       | \$3,390,130  |
| Manufacturing (1997)                                 | \$45,117      | \$12,445,476 |
| Transportation, Communications, and Utilities (1997) | \$14,223      | \$4,195,375  |
| Wholesale (1997)                                     | \$3,243       | \$3,051,504  |
| Retail (1997)  | \$16,035      | \$5,761,806  |

| KENTUCKY: BY THE N<br>~ Earnings Upda   |  | G   |
|---|--|---|
| SEED Ohio County  | <u>z</u>   |   |
| Julie N. Zimmerman, Lori Garkovi<br>Rural and Economic Development Pro  |  |   |
| niversity of Kentucky, College of Agriculture   |  | October, 1999                               |
| Earnings by Sector (Continued)  | <u>County</u>  | <u>State</u>                                |
| <b>Private Earnings</b> (Continued) (\$1,000s)  |  |   |
| Finance, Insurance, and Real Estate (1997)  | \$4,001  | \$2,844,71                                  |
| Services (1997)   | \$21,757   | \$12,747,60                                 |
| Government Earnings (1997) (\$1,000s)   |  |   |
| All Government Earnings (1997)  | \$31,314   | \$9,165,80                                  |
| Federal Government (Civilian) (1997)  | \$3,134  | \$1,529,00                                  |
| Military (1997)   | \$650  | \$1,113,70                                  |
| State and Local Government (1997)   | \$27,530   | \$6,523,09                                  |
| State Government (1997)   | \$3,403  | \$2,483,36                                  |
| Local Government (1997)   | \$24,127   | \$4,039,72                                  |
| These data are from the Regional Economic I<br>U.S. Bureau of Economic Analysis. Th<br>University of Virginia Geospatial and Stat<br>http://fisher.lib.virgi<br>You can also find data from the REIS at the Gover   | hey were downloaded from<br>tistical Data Center website<br>nia.edu/         | at  |
| http://govinfo.kerr.c   | -  | 1 10j001 dt                                 |
| <b>SEED</b> (Social and Economic Education for Development) is a program<br>University of Kentucky. Faculty draw on the resources of the Social and N<br>contacts at the University of Kentucky, other agencies, and community p<br>contact your local Cooperative Extension office or Dr. Richard C. Mauren<br>Lexington, KY 40546 or call (606) 257-7582. | Natural Resources Information Laborate<br>programs throughout the country. F | tory and professiona<br>or more informatior |
| Educational programs of the Kentucky Cooperative Extension Se   | rvice serves all people regardless of ra                                     | ace, color,                                 |



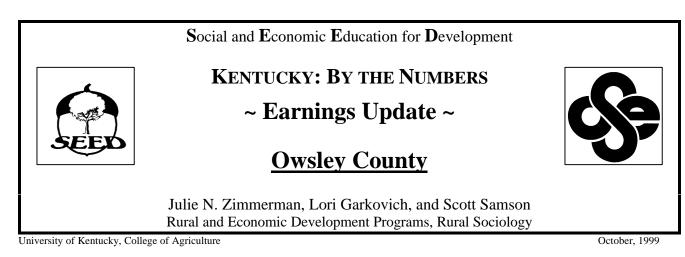
|  | <u>County</u> | <u>State</u> |
|--|---------------|--------------|
| <u>Total Earnings</u> (1997) <b>(\$1,000s)</b>       |               |              |
| Farm Earnings (1997)                                 | \$23,625      | \$1,201,642  |
| NonFarm Earnings (1997)                              | \$374,150     | \$55,306,868 |
| Earnings by Sector (\$1,000s)                        |               |              |
| All Private Earnings (1997)                          | \$295,250     | \$46,141,064 |
| Agriculture, Forestry, Fishing (1997)                | \$7,917       | \$377,603    |
| Mining (1997)  | \$2,782       | \$1,326,851  |
| Construction (1997)                                  | \$48,470      | \$3,390,130  |
| Manufacturing (1997)                                 | \$50,638      | \$12,445,476 |
| Transportation, Communications, and Utilities (1997) | \$3,883       | \$4,195,375  |
| Wholesale (1997)                                     | \$19,237      | \$3,051,504  |
| Retail (1997)  | \$39,118      | \$5,761,806  |

| Social and Economic Education<br>KENTUCKY: BY THE N<br>~ Earnings Upda  | NUMBERS  | ß  |
|---|--|--|
| SEED <u>Oldham Coun</u>   | ty   |  |
| Julie N. Zimmerman, Lori Garkovi<br>Rural and Economic Development Pro  |  |  |
| niversity of Kentucky, College of Agriculture   |  | October, 1999                                |
| Earnings by Sector (Continued)  | <u>County</u>  | <u>State</u>                                 |
| Private Earnings (Continued) (\$1,000s)   |  |  |
| Finance, Insurance, and Real Estate (1997)  | \$18,078   | \$2,844,71                                   |
| Services (1997)   | \$105,127  | \$12,747,60                                  |
| Government Earnings (1997) (\$1,000s)   |  |  |
| All Government Earnings (1997)  | \$78,900   | \$9,165,804                                  |
| Federal Government (Civilian) (1997)  | \$2,515  | \$1,529,004                                  |
| Military (1997)   | \$1,289  | \$1,113,70                                   |
| State and Local Government (1997)   | \$75,096   | \$6,523,09                                   |
| State Government (1997)   | \$38,903   | \$2,483,362                                  |
| Local Government (1997)   | \$36,193   | \$4,039,72                                   |
| These data are from the Regional Economic I<br>U.S. Bureau of Economic Analysis. Th<br>University of Virginia Geospatial and Stat<br>http://fisher.lib.virgin<br>You can also find data from the REIS at the Gover  | ney were downloaded from<br>tistical Data Center website<br>nia.edu/       | at   |
| http://govinfo.kerr.c   |  |  |
| <b>SEED</b> (Social and Economic Education for Development) is a program<br>University of Kentucky. Faculty draw on the resources of the Social and N<br>contacts at the University of Kentucky, other agencies, and community p<br>contact your local Cooperative Extension office or Dr. Richard C. Maurer<br>Lexington, KY 40546 or call (606) 257-7582. | latural Resources Information Labora<br>programs throughout the country. F | tory and professional<br>or more information |
| Educational programs of the Kentucky Cooperative Extension Se   | ruice serves all neonle regardless of ra                                   |  |



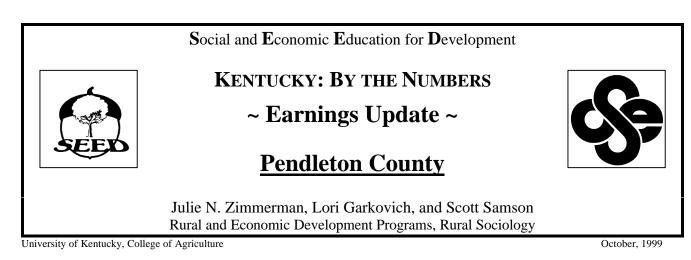
|  | <u>County</u> | <u>State</u> |
|--|---------------|--------------|
| <u>Total Earnings</u> (1997) <b>(\$1,000s)</b>       |               |              |
| Farm Earnings (1997)                                 | \$6,569       | \$1,201,642  |
| NonFarm Earnings (1997)                              | \$50,347      | \$55,306,868 |
| Earnings by Sector (\$1,000s)                        |               |              |
| All Private Earnings (1997)                          | \$38,206      | \$46,141,064 |
| Agriculture, Forestry, Fishing (1997)                | \$461         | \$377,603    |
| Mining (1997)  | \$0           | \$1,326,851  |
| Construction (1997)                                  | \$5,183       | \$3,390,130  |
| Manufacturing (1997)                                 | \$8,471       | \$12,445,476 |
| Transportation, Communications, and Utilities (1997) | \$5,954       | \$4,195,375  |
| Wholesale (1997)                                     | \$872         | \$3,051,504  |
| Retail (1997)  | \$3,849       | \$5,761,806  |

| KENTUCKY:  | Education for Development By THE NUMBERS  |  |
|--|---|--|
|  | ings Update ~<br>en County  |  |
| <b>\$</b>  |   | V  |
| Rural and Economic Develo  | ri Garkovich, and Scott Samson ppment Programs, Rural Sociology   |  |
| Jniversity of Kentucky, College of Agriculture   |   | October, 1999  |
| Earnings by Sector (Continued)   | <u>County</u>   | <u>State</u>   |
| Private Earnings (Continued) (\$1,000s)  |   |  |
| Finance, Insurance, and Real Estate (19  | 997) \$2,081  | \$2,844,718  |
| Services (1997)  | \$11,335  | \$12,747,601   |
| Government Earnings (1997) <b>(\$1,000s)</b>   |   |  |
| All Government Earnings (1997)   | \$12,141  | \$9,165,804  |
| Federal Government (Civilian) (1997)   | \$794   | \$1,529,004  |
| Military (1997)  | \$299   | \$1,113,709  |
| State and Local Government (1997)  | \$11,048  | \$6,523,091  |
| State Government (1997)  | \$1,459   | \$2,483,362  |
| Local Government (1997)  | \$9,589   | \$4,039,729  |
| U.S. Bureau of Economic Ana<br>University of Virginia Geospatia<br>http://fishe<br>You can also find data from the REIS at   | conomic Information System (REIS) a<br>alysis. They were downloaded from<br>al and Statistical Data Center website a<br>r.lib.virginia.edu/<br>the Government Information Sharing<br>nfo.kerr.orst.edu/ | at   |
| SEED (Social and Economic Education for Development)<br>University of Kentucky. Faculty draw on the resources of the scontacts at the University of Kentucky, other agencies, and contact your local Cooperative Extension office or Dr. Richar<br>Lexington, KY 40546 or call (606) 257-7582.<br>Educational programs of the Kentucky Cooperative E | Social and Natural Resources Information Laborat<br>community programs throughout the country. F<br>rd C. Maurer, SEED, 500 Garrigus Building, Uni  | tory and professional<br>for more information<br>iversity of Kentucky, |



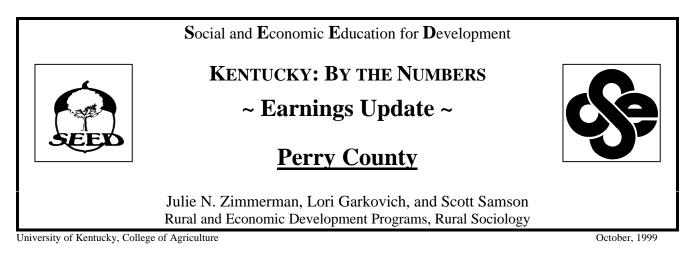
|  | <u>County</u> | State        |
|--|---------------|--------------|
| <u>Total Earnings</u> (1997) <b>(\$1,000s)</b>       |               |              |
| Farm Earnings (1997)                                 | \$1,093       | \$1,201,642  |
| NonFarm Earnings (1997)                              | \$16,302      | \$55,306,868 |
| Earnings by Sector (\$1,000s)                        |               |              |
| All Private Earnings (1997)                          | \$8,639       | \$46,141,064 |
| Agriculture, Forestry, Fishing (1997)                | data n/a      | \$377,603    |
| Mining (1997)  | data n/a      | \$1,326,851  |
| Construction (1997)                                  | \$667         | \$3,390,130  |
| Manufacturing (1997)                                 | \$273         | \$12,445,476 |
| Transportation, Communications, and Utilities (1997) | \$1,246       | \$4,195,375  |
| Wholesale (1997)                                     | data n/a      | \$3,051,504  |
| Retail (1997)  | \$1,884       | \$5,761,806  |

|   | Social and Economic Education for<br>KENTUCKY: BY THE NUN<br>~ Earnings Update   | MBERS   | ß  |
|---|--|---|--|
| SEED Owsley County  |  |   |  |
|   | Julie N. Zimmerman, Lori Garkovich,<br>Rural and Economic Development Progra   |   |  |
| niversity of Kentucky, College of   | of Agriculture   |   | October, 1999  |
| Earnings by Sector  | (Continued)  | <u>County</u>   | <u>State</u>   |
| <b>Private Earning</b>  | s (Continued) (\$1,000s)   |   |  |
| Finance, Insu   | rance, and Real Estate (1997)  | data n/a  | \$2,844,718  |
| Services (199   | 17)  | \$3,876   | \$12,747,601   |
| Government Ea   | rnings (1997) <b>(\$1,000s)</b>  |   |  |
| All Government  | t Earnings (1997)  | \$7,663   | \$9,165,804  |
| Federal Gove  | ernment (Civilian) (1997)  | \$450   | \$1,529,004  |
| Military (199   | 7)   | \$159   | \$1,113,709  |
| State and Loc   | cal Government (1997)  | \$7,054   | \$6,523,09   |
| State Go  | vernment (1997)  | \$1,010   | \$2,483,362  |
| Local Go  | overnment (1997)   | \$6,044   | \$4,039,729  |
| U.S<br>Unive  | a are from the Regional Economic Info<br>B. Bureau of Economic Analysis. They<br>rsity of Virginia Geospatial and Statisti<br>http://fisher.lib.virginia<br>Find data from the REIS at the Governm<br>http://govinfo.kerr.orst   | were downloaded from<br>ical Data Center website<br>.edu/<br>nent Information Sharing   | at   |
| University of Kentucky. Fa<br>contacts at the University of<br>contact your local Cooperat<br>Lexington, KY 40546 or ca | nic Education for Development) is a program of<br>aculty draw on the resources of the Social and Nature<br>of Kentucky, other agencies, and community progrative<br>Extension office or Dr. Richard C. Maurer, SE<br>all (606) 257-7582.<br>grams of the Kentucky Cooperative Extension Service<br>age, sex, religion, disability, or nation | ral Resources Information Labora<br>rams throughout the country. F<br>EED, 500 Garrigus Building, Uni<br>e serves all people regardless of ra | tory and professional<br>for more information<br>iversity of Kentucky, |



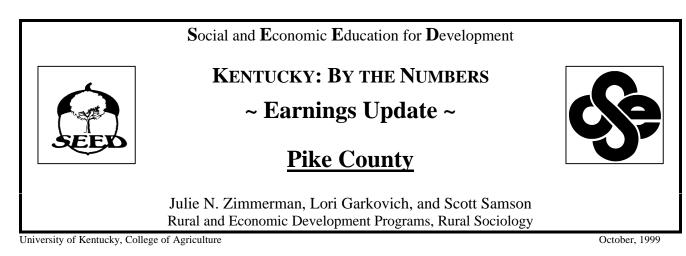
|  | <u>County</u> | State        |
|--|---------------|--------------|
| <u>Total Earnings</u> (1997) <b>(\$1,000s)</b>       |               |              |
| Farm Earnings (1997)                                 | \$1,702       | \$1,201,642  |
| NonFarm Earnings (1997)                              | \$72,753      | \$55,306,868 |
| Earnings by Sector (\$1,000s)                        |               |              |
| All Private Earnings (1997)                          | \$56,681      | \$46,141,064 |
| Agriculture, Forestry, Fishing (1997)                | \$1,060       | \$377,603    |
| Mining (1997)  | data n/a      | \$1,326,851  |
| Construction (1997)                                  | \$7,449       | \$3,390,130  |
| Manufacturing (1997)                                 | \$10,750      | \$12,445,476 |
| Transportation, Communications, and Utilities (1997) | \$3,968       | \$4,195,375  |
| Wholesale (1997)                                     | \$1,280       | \$3,051,504  |
| Retail (1997)  | \$6,149       | \$5,761,806  |

| Social and Economic Education for Development         KENTUCKY: BY THE NUMBERS         ~ Earnings Update ~         Pendleton County         Julie N. Zimmerman, Lori Garkovich, and Scott Samson         Rural and Economic Development Programs, Rural Sociology |  |  |  |      |               |               |
|---|--|--|--|------|---------------|---------------|
|   |  |  | niversity of Kentucky, College of Agricultu                          | re   |               | October, 1999 |
|   |  |  | Earnings by Sector (Contin   | ued) | <u>County</u> | <u>State</u>  |
| Private Earnings (Conti   | inued) ( <b>\$1,000</b> s)   |  |  |      |               |               |
| Finance, Insurance, a   | nd Real Estate (1997)  | \$2,715  | \$2,844,71   |      |               |               |
| Services (1997)   |  | data n/a   | \$12,747,60  |      |               |               |
| Government Earnings (   | (1997) <b>(\$1,000s)</b>   |  |  |      |               |               |
| All Government Earnin   | ngs (1997)   | \$16,072   | \$9,165,80   |      |               |               |
| Federal Government  | (Civilian) (1997)  | \$1,050  | \$1,529,00   |      |               |               |
| Military (1997)   |  | \$411  | \$1,113,70   |      |               |               |
| State and Local Gove  | ernment (1997)   | \$14,611   | \$6,523,09   |      |               |               |
| State Governme  | nt (1997)  | \$2,136  | \$2,483,36   |      |               |               |
| Local Governme  | ent (1997)   | \$12,475   | \$4,039,72   |      |               |               |
| U.S. Burea<br>University of   | om the Regional Economic Inf<br>u of Economic Analysis. They<br>Virginia Geospatial and Statis<br>http://fisher.lib.virginia<br>from the REIS at the Govern<br>http://govinfo.kerr.ors   | y were downloaded from<br>tical Data Center website<br>a.edu/<br>ment Information Sharing  | at   |      |               |               |
| University of Kentucky. Faculty draw<br>contacts at the University of Kentuck<br>contact your local Cooperative Extens<br>Lexington, KY 40546 or call (606) 25  | tion for Development) is a program of<br>r on the resources of the Social and Natu<br>cy, other agencies, and community pro<br>sion office or Dr. Richard C. Maurer, S<br>77-7582.<br>e Kentucky Cooperative Extension Servic<br>age, sex, religion, disability, or natu | ural Resources Information Labora<br>ograms throughout the country. F<br>SEED, 500 Garrigus Building, Uni<br>ce serves all people regardless of ra | tory and professiona<br>for more information<br>iversity of Kentucky |      |               |               |



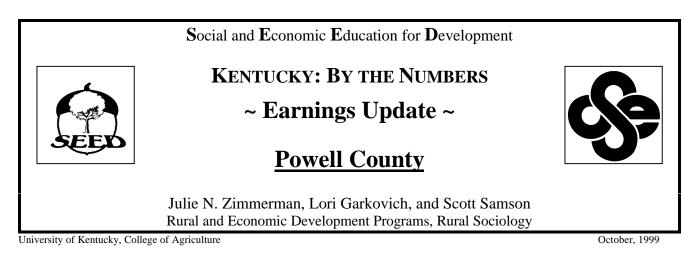
|  | <u>County</u> | <u>State</u> |
|--|---------------|--------------|
| <u>Total Earnings</u> (1997) <b>(\$1,000s)</b>       |               |              |
| Farm Earnings (1997)                                 | \$271         | \$1,201,642  |
| NonFarm Earnings (1997)                              | \$360,593     | \$55,306,868 |
| Earnings by Sector (\$1,000s)                        |               |              |
| All Private Earnings (1997)                          | \$297,797     | \$46,141,064 |
| Agriculture, Forestry, Fishing (1997)                | \$724         | \$377,603    |
| Mining (1997)  | \$56,063      | \$1,326,851  |
| Construction (1997)                                  | \$9,972       | \$3,390,130  |
| Manufacturing (1997)                                 | \$19,898      | \$12,445,476 |
| Transportation, Communications, and Utilities (1997) | \$36,503      | \$4,195,375  |
| Wholesale (1997)                                     | \$18,159      | \$3,051,504  |
| Retail (1997)  | \$44,711      | \$5,761,806  |

| KENTUCKY: BY THE NUMB<br>~ Earnings Update ~   | Development<br>ERS                                    | ß                 |  |
|--|---|-------------------|--|
| SEED Perry County  |   |                   |  |
| Julie N. Zimmerman, Lori Garkovich, and Scott Samson<br>Rural and Economic Development Programs, Rural Sociology   |   |                   |  |
| niversity of Kentucky, College of Agriculture  |   | October, 1999     |  |
| Earnings by Sector (Continued)   | <u>County</u>   | <u>State</u>      |  |
| Private Earnings (Continued) (\$1,000s)  |   | <b>\$2.044.71</b> |  |
| Finance, Insurance, and Real Estate (1997)   | \$11,549  | \$2,844,71        |  |
| Services (1997)  | \$100,218   | \$12,747,60       |  |
| Government Earnings (1997) (\$1,000s)  |   |                   |  |
| All Government Earnings (1997)   | \$62,796  | \$9,165,804       |  |
| Federal Government (Civilian) (1997)   | \$5,661   | \$1,529,004       |  |
| Military (1997)  | \$922   | \$1,113,70        |  |
| State and Local Government (1997)  | \$56,213  | \$6,523,09        |  |
| State Government (1997)  | \$18,825  | \$2,483,362       |  |
| Local Government (1997)  | \$37,388  | \$4,039,72        |  |
| These data are from the Regional Economic Inform<br>U.S. Bureau of Economic Analysis. They we<br>University of Virginia Geospatial and Statistical<br>http://fisher.lib.virginia.ec<br>You can also find data from the REIS at the Governmen | ere downloaded from<br>1 Data Center website a<br>du/ | at                |  |



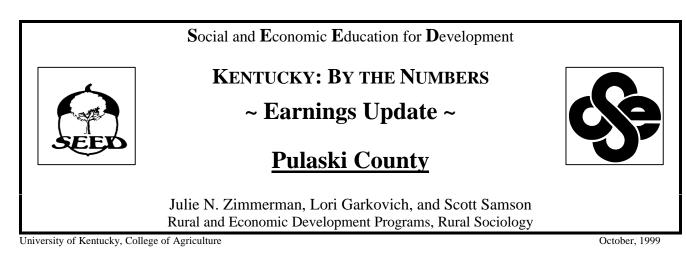
|  | <u>County</u> | <u>State</u> |
|--|---------------|--------------|
| <u>Total Earnings</u> (1997) <b>(\$1,000s)</b>       |               |              |
| Farm Earnings (1997)                                 | \$206         | \$1,201,642  |
| NonFarm Earnings (1997)                              | \$817,565     | \$55,306,868 |
| Earnings by Sector (\$1,000s)                        |               |              |
| All Private Earnings (1997)                          | \$713,632     | \$46,141,064 |
| Agriculture, Forestry, Fishing (1997)                | \$3,252       | \$377,603    |
| Mining (1997)  | \$247,851     | \$1,326,851  |
| Construction (1997)                                  | \$26,704      | \$3,390,130  |
| Manufacturing (1997)                                 | \$14,042      | \$12,445,476 |
| Transportation, Communications, and Utilities (1997) | \$71,621      | \$4,195,375  |
| Wholesale (1997)                                     | \$33,142      | \$3,051,504  |
| Retail (1997)  | \$97,921      | \$5,761,806  |

| KENTUCKY: BY THE NUMBERS       ~ Earnings Update ~       Pike County  |   |  |                                       |  |
|---|---|--|---------------------------------------|--|
|   |   |  | Rural and Economic Development Progra | Julie N. Zimmerman, Lori Garkovich, and Scott Samson<br>Rural and Economic Development Programs, Rural Sociology |
| niversity of Kentucky, College of Agriculture   |   | October, 1999                                |                                       |  |
| Earnings by Sector (Continued)  | <u>County</u>   | <u>State</u>                                 |                                       |  |
| Private Earnings (Continued) (\$1,000s)   |   |  |                                       |  |
| Finance, Insurance, and Real Estate (1997)  | \$28,272  | \$2,844,71                                   |                                       |  |
| Services (1997)   | \$190,827   | \$12,747,60                                  |                                       |  |
| Government Earnings (1997) (\$1,000s)   |   |  |                                       |  |
| All Government Earnings (1997)  | \$103,933   | \$9,165,80                                   |                                       |  |
| Federal Government (Civilian) (1997)  | \$12,503  | \$1,529,00                                   |                                       |  |
| Military (1997)   | \$2,151   | \$1,113,70                                   |                                       |  |
| State and Local Government (1997)   | \$89,279  | \$6,523,09                                   |                                       |  |
| State Government (1997)   | \$20,344  | \$2,483,36                                   |                                       |  |
| Local Government (1997)   | \$68,935  | \$4,039,72                                   |                                       |  |
| These data are from the Regional Economic Info<br>U.S. Bureau of Economic Analysis. They<br>University of Virginia Geospatial and Statisti<br>http://fisher.lib.virginia  | were downloaded from<br>cal Data Center website                   |  |                                       |  |
| You can also find data from the REIS at the Governm<br>http://govinfo.kerr.orst   | -   | Project at                                   |                                       |  |
| <b>SEED</b> (Social and Economic Education for Development) is a program of<br>University of Kentucky. Faculty draw on the resources of the Social and Nature<br>contacts at the University of Kentucky, other agencies, and community program<br>contact your local Cooperative Extension office or Dr. Richard C. Maurer, SE<br>Lexington, KY 40546 or call (606) 257-7582. | al Resources Information Labora<br>rams throughout the country. F | tory and professional<br>or more information |                                       |  |
| Educational programs of the Kentucky Cooperative Extension Service  | serves all people regardless of ra                                | ace. color.                                  |                                       |  |



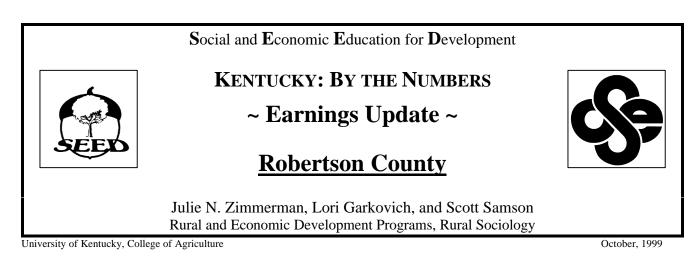
|  | <u>County</u> | <u>State</u> |
|--|---------------|--------------|
| <u>Total Earnings</u> (1997) <b>(\$1,000s)</b>       |               |              |
| Farm Earnings (1997)                                 | \$141         | \$1,201,642  |
| NonFarm Earnings (1997)                              | \$82,746      | \$55,306,868 |
| Earnings by Sector (\$1,000s)                        |               |              |
| All Private Earnings (1997)                          | \$64,447      | \$46,141,064 |
| Agriculture, Forestry, Fishing (1997)                | -\$298        | \$377,603    |
| Mining (1997)  | \$1,260       | \$1,326,851  |
| Construction (1997)                                  | \$3,624       | \$3,390,130  |
| Manufacturing (1997)                                 | \$26,343      | \$12,445,476 |
| Transportation, Communications, and Utilities (1997) | \$8,564       | \$4,195,375  |
| Wholesale (1997)                                     | \$2,333       | \$3,051,504  |
| Retail (1997)  | \$10,512      | \$5,761,806  |

| KENTUCKY: BY THE NUME<br>~ Earnings Update ~   | BERS   | G                     |  |
|--|--|-----------------------|--|
| SEED Powell County   |  |                       |  |
| Julie N. Zimmerman, Lori Garkovich, and Scott Samson<br>Rural and Economic Development Programs, Rural Sociology   |  |                       |  |
| niversity of Kentucky, College of Agriculture  |  | October, 1999         |  |
| Earnings by Sector (Continued)   | <u>County</u>  | <u>State</u>          |  |
| <b>Private Earnings</b> (Continued) (\$1,000s)   |  |                       |  |
| Finance, Insurance, and Real Estate (1997)   | \$1,734  | \$2,844,71            |  |
| Services (1997)  | \$10,375   | \$12,747,60           |  |
| Government Earnings (1997) (\$1,000s)  |  |                       |  |
| All Government Earnings (1997)   | \$18,299   | \$9,165,80            |  |
| Federal Government (Civilian) (1997)   | \$1,469  | \$1,529,004           |  |
| Military (1997)  | \$374  | \$1,113,70            |  |
| State and Local Government (1997)  | \$16,456   | \$6,523,09            |  |
| State Government (1997)  | \$3,715  | \$2,483,362           |  |
| Local Government (1997)  | \$12,741   | \$4,039,72            |  |
| These data are from the Regional Economic Inform<br>U.S. Bureau of Economic Analysis. They w<br>University of Virginia Geospatial and Statistica<br>http://fisher.lib.virginia.e<br>You can also find data from the REIS at the Government | vere downloaded from<br>al Data Center website<br>adu/<br>nt Information Sharing | at                    |  |
| http://govinfo.kerr.orst.e   |  | ension Service at the |  |



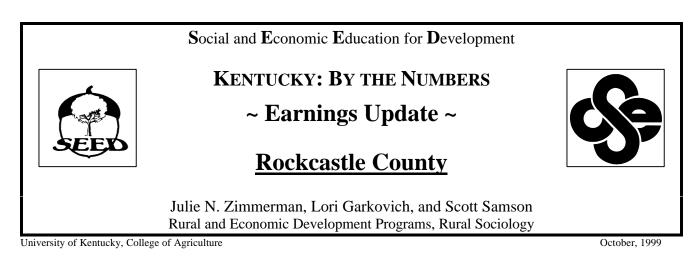
|  | <u>County</u> | <u>State</u> |
|--|---------------|--------------|
| <u>Total Earnings</u> (1997) <b>(\$1,000s)</b>       |               |              |
| Farm Earnings (1997)                                 | \$9,227       | \$1,201,642  |
| NonFarm Earnings (1997)                              | \$624,505     | \$55,306,868 |
| Earnings by Sector (\$1,000s)                        |               |              |
| All Private Earnings (1997)                          | \$529,397     | \$46,141,064 |
| Agriculture, Forestry, Fishing (1997)                | \$1,369       | \$377,603    |
| Mining (1997)  | \$2,892       | \$1,326,851  |
| Construction (1997)                                  | \$38,081      | \$3,390,130  |
| Manufacturing (1997)                                 | \$134,679     | \$12,445,476 |
| Transportation, Communications, and Utilities (1997) | \$57,828      | \$4,195,375  |
| Wholesale (1997)                                     | \$36,412      | \$3,051,504  |
| Retail (1997)  | \$82,967      | \$5,761,806  |

| KENTUCKY: BY THE NUMB<br>~ Earnings Update ~   | BERS   | G             |  |  |
|--|--|---------------|--|--|
| SEED Pulaski County  |  |               |  |  |
| Rural and Economic Development Program   | Julie N. Zimmerman, Lori Garkovich, and Scott Samson<br>Rural and Economic Development Programs, Rural Sociology |               |  |  |
| niversity of Kentucky, College of Agriculture  |  | October, 1999 |  |  |
| Earnings by Sector (Continued)   | <u>County</u>  | <u>State</u>  |  |  |
| <b>Private Earnings</b> (Continued) (\$1,000s)   |  |               |  |  |
| Finance, Insurance, and Real Estate (1997)   | \$27,810   | \$2,844,718   |  |  |
| Services (1997)  | \$147,359  | \$12,747,60   |  |  |
| Government Earnings (1997) (\$1,000s)  |  |               |  |  |
| All Government Earnings (1997)   | \$95,108   | \$9,165,804   |  |  |
| Federal Government (Civilian) (1997)   | \$7,355  | \$1,529,004   |  |  |
| Military (1997)  | \$1,682  | \$1,113,70    |  |  |
| State and Local Government (1997)  | \$86,071   | \$6,523,09    |  |  |
| State Government (1997)  | \$37,536   | \$2,483,362   |  |  |
| Local Government (1997)  | \$48,535   | \$4,039,72    |  |  |
| These data are from the Regional Economic Inform<br>U.S. Bureau of Economic Analysis. They w<br>University of Virginia Geospatial and Statistica<br>http://fisher.lib.virginia.e | vere downloaded from<br>al Data Center website a   | at            |  |  |



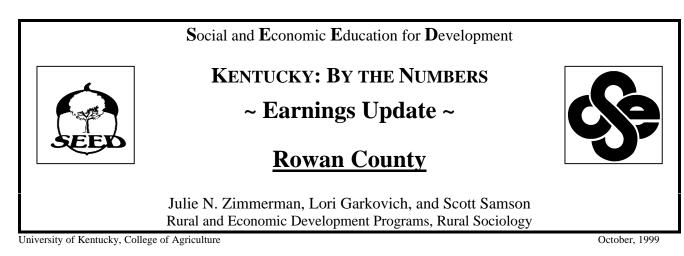
|  | <u>County</u> | <u>State</u> |
|--|---------------|--------------|
| <u>Total Earnings</u> (1997) <b>(\$1,000s)</b>       |               |              |
| Farm Earnings (1997)                                 | \$4,644       | \$1,201,642  |
| NonFarm Earnings (1997)                              | \$7,621       | \$55,306,868 |
| Earnings by Sector (\$1,000s)                        |               |              |
| All Private Earnings (1997)                          | \$4,840       | \$46,141,064 |
| Agriculture, Forestry, Fishing (1997)                | \$113         | \$377,603    |
| Mining (1997)  | \$0           | \$1,326,851  |
| Construction (1997)                                  | \$167         | \$3,390,130  |
| Manufacturing (1997)                                 | data n/a      | \$12,445,476 |
| Transportation, Communications, and Utilities (1997) | data n/a      | \$4,195,375  |
| Wholesale (1997)                                     | \$54          | \$3,051,504  |
| Retail (1997)  | \$942         | \$5,761,806  |

|  | Social and Economic Education fo<br>KENTUCKY: BY THE NUN<br>~ Earnings Update  | MBERS  | ß  |
|--|--|--|--|
| Robertson County   |  |  |  |
|  | Julie N. Zimmerman, Lori Garkovich,<br>Rural and Economic Development Progra   | •  |  |
| niversity of Kentucky, Co  | llege of Agriculture   |  | October, 1999  |
| Earnings by Sec  | <u>etor (Continued)</u>  | <u>County</u>  | <u>State</u>   |
| Private Earı   | nings (Continued) (\$1,000s)   |  |  |
| Finance,   | Insurance, and Real Estate (1997)  | data n/a   | \$2,844,718  |
| Services   | (1997)   | \$1,540  | \$12,747,601   |
| Government   | t Earnings (1997) <b>(\$1,000s)</b>  |  |  |
| All Governn  | nent Earnings (1997)   | \$2,781  | \$9,165,804  |
| Federal C  | Government (Civilian) (1997)   | \$139  | \$1,529,004  |
| Military (   | (1997)   | \$65   | \$1,113,709  |
| State and  | Local Government (1997)  | \$2,577  | \$6,523,09   |
| State  | e Government (1997)  | \$855  | \$2,483,362  |
| Loca   | al Government (1997)   | \$1,722  | \$4,039,72   |
| Uı   | e data are from the Regional Economic Info<br>U.S. Bureau of Economic Analysis. They<br>niversity of Virginia Geospatial and Statisti<br>http://fisher.lib.virginia<br>lso find data from the REIS at the Governm<br>http://govinfo.kerr.orst  | were downloaded from<br>ical Data Center website<br>a.edu/<br>nent Information Sharing   | at   |
| University of Kentuck<br>contacts at the Univer<br>contact your local Coo<br>Lexington, KY 40546 | conomic Education for Development) is a program of<br>y. Faculty draw on the resources of the Social and Natur<br>rsity of Kentucky, other agencies, and community progr<br>operative Extension office or Dr. Richard C. Maurer, SE<br>5 or call (606) 257-7582.<br>al programs of the Kentucky Cooperative Extension Service<br>age, sex, religion, disability, or nation | ral Resources Information Labora<br>grams throughout the country. F<br>EED, 500 Garrigus Building, Uni<br>e serves all people regardless of ra | tory and professional<br>for more information<br>iversity of Kentucky, |



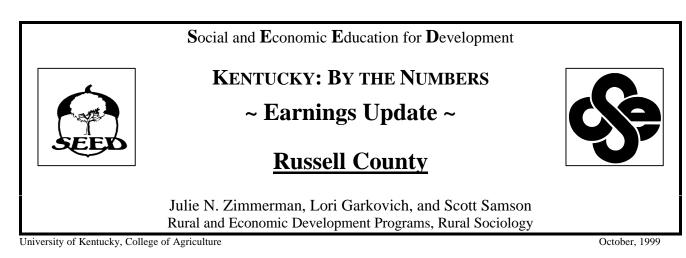
|  | <u>County</u> | <u>State</u> |
|--|---------------|--------------|
| <u>Total Earnings</u> (1997) <b>(\$1,000s)</b>       |               |              |
| Farm Earnings (1997)                                 | \$3,309       | \$1,201,642  |
| NonFarm Earnings (1997)                              | \$84,648      | \$55,306,868 |
| Earnings by Sector (\$1,000s)                        |               |              |
| All Private Earnings (1997)                          | \$65,387      | \$46,141,064 |
| Agriculture, Forestry, Fishing (1997)                | \$477         | \$377,603    |
| Mining (1997)  | data n/a      | \$1,326,851  |
| Construction (1997)                                  | \$4,938       | \$3,390,130  |
| Manufacturing (1997)                                 | \$15,869      | \$12,445,476 |
| Transportation, Communications, and Utilities (1997) | \$4,713       | \$4,195,375  |
| Wholesale (1997)                                     | \$1,068       | \$3,051,504  |
| Retail (1997)  | \$9,030       | \$5,761,806  |

| Social and Economic Education for Development<br>KENTUCKY: BY THE NUMBERS<br>~ Earnings Update ~ |   |   |  |
|--|---|---|--|
| SEED   | <b>Rockcastle County</b>  | <u>7</u>  |  |
|  | Julie N. Zimmerman, Lori Garkovich,<br>Rural and Economic Development Progra  | -   |  |
| niversity of Kentucky, Co  | llege of Agriculture  |   | October, 1999  |
| Earnings by Sec  | <u>etor</u> (Continued)   | <u>County</u>   | <u>State</u>   |
| Private Ear  | nings (Continued) (\$1,000s)  |   |  |
| Finance,   | Insurance, and Real Estate (1997)   | data n/a  | \$2,844,718  |
| Services   | (1997)  | \$25,304  | \$12,747,601   |
| Governmen  | t Earnings (1997) <b>(\$1,000s)</b>   |   |  |
| All Governn  | nent Earnings (1997)  | \$19,261  | \$9,165,804  |
| Federal C  | Government (Civilian) (1997)  | \$1,171   | \$1,529,004  |
| Military (   | (1997)  | \$466   | \$1,113,709  |
| State and  | Local Government (1997)   | \$17,624  | \$6,523,09   |
| State  | e Government (1997)   | \$2,493   | \$2,483,362  |
| Loca   | al Government (1997)  | \$15,131  | \$4,039,72   |
| U  | e data are from the Regional Economic Info<br>U.S. Bureau of Economic Analysis. They<br>niversity of Virginia Geospatial and Statisti<br>http://fisher.lib.virginia<br>lso find data from the REIS at the Governm<br>http://govinfo.kerr.orst   | were downloaded from<br>ical Data Center website<br>.edu/<br>nent Information Sharing   | at   |
| University of Kentuck<br>contacts at the Univer<br>contact your local Coo<br>Lexington, KY 40546 | conomic Education for Development) is a program of<br>y. Faculty draw on the resources of the Social and Nature<br>rsity of Kentucky, other agencies, and community progr<br>operative Extension office or Dr. Richard C. Maurer, SE<br>5 or call (606) 257-7582.<br>al programs of the Kentucky Cooperative Extension Service<br>age, sex, religion, disability, or nation | ral Resources Information Labora<br>rams throughout the country. F<br>EED, 500 Garrigus Building, Uni<br>e serves all people regardless of ra | tory and professional<br>for more information<br>iversity of Kentucky, |



|  | <u>County</u> | <u>State</u> |
|--|---------------|--------------|
| <u>Total Earnings</u> (1997) <b>(\$1,000s)</b>       |               |              |
| Farm Earnings (1997)                                 | \$395         | \$1,201,642  |
| NonFarm Earnings (1997)                              | \$217,045     | \$55,306,868 |
| Earnings by Sector (\$1,000s)                        |               |              |
| All Private Earnings (1997)                          | \$140,203     | \$46,141,064 |
| Agriculture, Forestry, Fishing (1997)                | \$437         | \$377,603    |
| Mining (1997)  | \$534         | \$1,326,851  |
| Construction (1997)                                  | \$10,362      | \$3,390,130  |
| Manufacturing (1997)                                 | \$19,645      | \$12,445,476 |
| Transportation, Communications, and Utilities (1997) | \$6,936       | \$4,195,375  |
| Wholesale (1997)                                     | \$6,039       | \$3,051,504  |
| Retail (1997)  | \$27,992      | \$5,761,806  |

| KENTUCKY: BY THE NUMBERS<br>~ Earnings Update ~   |   |               |
|---|---|---------------|
| SEED Rowan County   |   |               |
| Julie N. Zimmerman, Lori Garkovich, a<br>Rural and Economic Development Program   |   |               |
| niversity of Kentucky, College of Agriculture   |   | October, 1999 |
| Earnings by Sector (Continued)  | <u>County</u>   | <u>State</u>  |
| Private Earnings (Continued) (\$1,000s)   |   |               |
| Finance, Insurance, and Real Estate (1997)  | \$6,156   | \$2,844,71    |
| Services (1997)   | \$62,102  | \$12,747,60   |
| Government Earnings (1997) (\$1,000s)   |   |               |
| All Government Earnings (1997)  | \$76,842  | \$9,165,80    |
| Federal Government (Civilian) (1997)  | \$3,388   | \$1,529,00    |
| Military (1997)   | \$931   | \$1,113,70    |
| State and Local Government (1997)   | \$72,523  | \$6,523,09    |
| State Government (1997)   | \$54,562  | \$2,483,36    |
| Local Government (1997)   | \$17,961  | \$4,039,72    |
| These data are from the Regional Economic Infor-<br>U.S. Bureau of Economic Analysis. They w<br>University of Virginia Geospatial and Statistic<br>http://fisher.lib.virginia.e<br>You can also find data from the REIS at the Governme | vere downloaded from<br>al Data Center website<br>edu/<br>ent Information Sharing | at            |
| http://govinfo.kerr.orst.e<br>SEED (Social and Economic Education for Development) is a program of t<br>University of Kentucky. Faculty draw on the resources of the Social and Natural   | he Kentucky Cooperative Exte  |               |



|  | <u>County</u> | <u>State</u> |
|--|---------------|--------------|
| <u>Total Earnings</u> (1997) <b>(\$1,000s)</b>       |               |              |
| Farm Earnings (1997)                                 | \$11,707      | \$1,201,642  |
| NonFarm Earnings (1997)                              | \$145,543     | \$55,306,868 |
| Earnings by Sector (\$1,000s)                        |               |              |
| All Private Earnings (1997)                          | \$119,549     | \$46,141,064 |
| Agriculture, Forestry, Fishing (1997)                | data n/a      | \$377,603    |
| Mining (1997)  | \$158         | \$1,326,851  |
| Construction (1997)                                  | \$8,988       | \$3,390,130  |
| Manufacturing (1997)                                 | \$47,961      | \$12,445,476 |
| Transportation, Communications, and Utilities (1997) | \$6,617       | \$4,195,375  |
| Wholesale (1997)                                     | data n/a      | \$3,051,504  |
| Retail (1997)  | \$22,719      | \$5,761,806  |

| KENTUCKY: BY THE NU<br>~ Earnings Updat   |  | G   |
|---|--|---|
| SEED Russell County   |  |   |
| Julie N. Zimmerman, Lori Garkovic<br>Rural and Economic Development Prog  |  |   |
| niversity of Kentucky, College of Agriculture   |  | October, 1999                               |
| Earnings by Sector (Continued)  | <u>County</u>  | <u>State</u>                                |
| Private Earnings (Continued) (\$1,000s)   |  |   |
| Finance, Insurance, and Real Estate (1997)  | \$4,281  | \$2,844,71                                  |
| Services (1997)   | \$20,933   | \$12,747,60                                 |
| Government Earnings (1997) (\$1,000s)   |  |   |
| All Government Earnings (1997)  | \$25,994   | \$9,165,80                                  |
| Federal Government (Civilian) (1997)  | \$2,365  | \$1,529,00                                  |
| Military (1997)   | \$484  | \$1,113,70                                  |
| State and Local Government (1997)   | \$23,145   | \$6,523,09                                  |
| State Government (1997)   | \$5,064  | \$2,483,36                                  |
| Local Government (1997)   | \$18,081   | \$4,039,72                                  |
| These data are from the Regional Economic In<br>U.S. Bureau of Economic Analysis. The<br>University of Virginia Geospatial and Statis<br>http://fisher.lib.virgini  | ey were downloaded from<br>stical Data Center website<br>a.edu/    | at  |
| You can also find data from the REIS at the Govern<br>http://govinfo.kerr.ors   | 6  | Project at                                  |
| <b>SEED (Social and Economic Education for Development)</b> is a program University of Kentucky. Faculty draw on the resources of the Social and Nat contacts at the University of Kentucky, other agencies, and community procontact your local Cooperative Extension office or Dr. Richard C. Maurer, S Lexington, KY 40546 or call (606) 257-7582. | ural Resources Information Labora ograms throughout the country. F | tory and professiona<br>or more information |
| Educational programs of the Kentucky Cooperative Extension Servi  | ice serves all people reaardless of ra                             | ace. color.                                 |