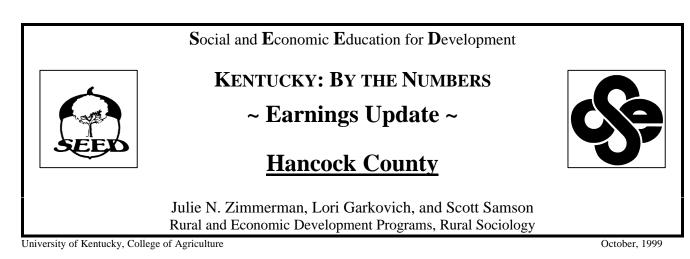


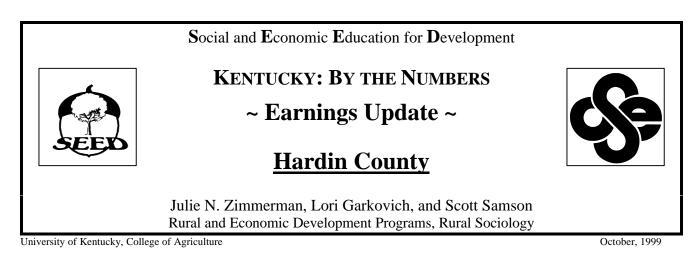
|  | <u>County</u> | <u>State</u> |
|--|---------------|--------------|
| <u>Total Earnings</u> (1997) <b>(\$1,000s)</b>       |               |              |
| Farm Earnings (1997)                                 | -\$291        | \$1,201,642  |
| NonFarm Earnings (1997)                              | \$329,173     | \$55,306,868 |
| <u>Earnings by Sector</u> (\$1,000s)                 |               |              |
| All Private Earnings (1997)                          | \$289,115     | \$46,141,064 |
| Agriculture, Forestry, Fishing (1997)                | data n/a      | \$377,603    |
| Mining (1997)  | data n/a      | \$1,326,851  |
| Construction (1997)                                  | \$13,413      | \$3,390,130  |
| Manufacturing (1997)                                 | \$128,779     | \$12,445,476 |
| Transportation, Communications, and Utilities (1997) | \$60,987      | \$4,195,375  |
| Wholesale (1997)                                     | \$4,866       | \$3,051,504  |
| Retail (1997)  | \$25,797      | \$5,761,806  |

| KENTUCKY: BY THE NUM<br>~ Earnings Update ~  |   | G             |
|--|---|---------------|
| SEED <u>Greenup County</u>   |   |               |
| Julie N. Zimmerman, Lori Garkovich, a<br>Rural and Economic Development Program  |   |               |
| niversity of Kentucky, College of Agriculture  |   | October, 1999 |
| Earnings by Sector (Continued)   | <u>County</u>   | <u>State</u>  |
| Private Earnings (Continued) (\$1,000s)  |   |               |
| Finance, Insurance, and Real Estate (1997)   | \$7,589   | \$2,844,718   |
| Services (1997)  | \$44,277  | \$12,747,60   |
| Government Earnings (1997) (\$1,000s)  |   |               |
| All Government Earnings (1997)   | \$40,058  | \$9,165,804   |
| Federal Government (Civilian) (1997)   | \$2,702   | \$1,529,004   |
| Military (1997)  | \$1,100   | \$1,113,709   |
| State and Local Government (1997)  | \$36,256  | \$6,523,09    |
| State Government (1997)  | \$4,251   | \$2,483,362   |
| Local Government (1997)  | \$32,005  | \$4,039,729   |
| These data are from the Regional Economic Infor<br>U.S. Bureau of Economic Analysis. They w<br>University of Virginia Geospatial and Statistic<br>http://fisher.lib.virginia.e<br>You can also find data from the REIS at the Governme | were downloaded from<br>al Data Center website<br>edu/<br>ent Information Sharing | at            |
| http://govinfo.kerr.orst.e<br>SEED (Social and Economic Education for Development) is a program of t<br>University of Kentucky. Faculty draw on the resources of the Social and Natural  | he Kentucky Cooperative Exte  |               |



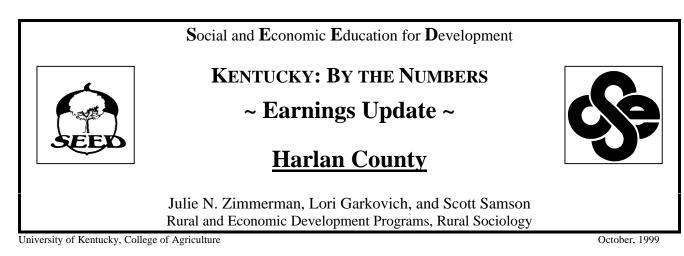
|  | <u>County</u> | <u>State</u> |
|--|---------------|--------------|
| <u>Total Earnings</u> (1997) <b>(\$1,000s)</b>       |               |              |
| Farm Earnings (1997)                                 | \$7,593       | \$1,201,642  |
| NonFarm Earnings (1997)                              | \$236,816     | \$55,306,868 |
| Earnings by Sector (\$1,000s)                        |               |              |
| All Private Earnings (1997)                          | \$226,300     | \$46,141,064 |
| Agriculture, Forestry, Fishing (1997)                | \$179         | \$377,603    |
| Mining (1997)  | \$60          | \$1,326,851  |
| Construction (1997)                                  | \$27,375      | \$3,390,130  |
| Manufacturing (1997)                                 | \$176,843     | \$12,445,476 |
| Transportation, Communications, and Utilities (1997) | data n/a      | \$4,195,375  |
| Wholesale (1997)                                     | \$886         | \$3,051,504  |
| Retail (1997)  | \$4,547       | \$5,761,806  |

|   | Social and Economic Education for<br>KENTUCKY: BY THE NUM<br>~ Earnings Update  | MBERS  | ß   |
|---|---|--|---|
| SEED  | Hancock County  |  |   |
|   | ulie N. Zimmerman, Lori Garkovich,<br>aural and Economic Development Progra   |  |   |
| niversity of Kentucky, College of   | Agriculture   |  | October, 1999   |
| Earnings by Sector (  | Continued)  | <u>County</u>  | <u>State</u>  |
| <b>Private Earnings</b>   | (Continued) (\$1,000s)  |  |   |
| Finance, Insura   | ince, and Real Estate (1997)  | \$1,765  | \$2,844,713   |
| Services (1997  | )   | data n/a   | \$12,747,60   |
| Government Earr   | nings (1997) <b>(\$1,000s)</b>  |  |   |
| All Government I  | Earnings (1997)   | \$10,516   | <b>\$9,165,80</b> 4   |
| Federal Govern  | nment (Civilian) (1997)   | \$744  | \$1,529,004   |
| Military (1997)   | )   | \$262  | \$1,113,70  |
| State and Loca  | l Government (1997)   | \$9,510  | \$6,523,09  |
| State Gove  | ernment (1997)  | \$856  | \$2,483,362   |
| Local Gov   | vernment (1997)   | \$8,654  | \$4,039,72  |
| U.S.<br>Univers   | are from the Regional Economic Info<br>Bureau of Economic Analysis. They<br>ity of Virginia Geospatial and Statisti<br>http://fisher.lib.virginia<br>d data from the REIS at the Governn<br>http://govinfo.kerr.orst  | were downloaded from<br>ical Data Center website<br>a.edu/<br>nent Information Sharing   | at  |
| University of Kentucky. Facu<br>contacts at the University of<br>contact your local Cooperativ<br>Lexington, KY 40546 or call | c Education for Development) is a program of<br>lty draw on the resources of the Social and Natur<br>Kentucky, other agencies, and community prog<br>e Extension office or Dr. Richard C. Maurer, SE<br>(606) 257-7582.<br>ms of the Kentucky Cooperative Extension Service<br>age, sex, religion, disability, or natio | ral Resources Information Labora<br>grams throughout the country. F<br>EED, 500 Garrigus Building, Uni<br>e serves all people regardless of ra | tory and professional<br>for more information<br>iversity of Kentucky |



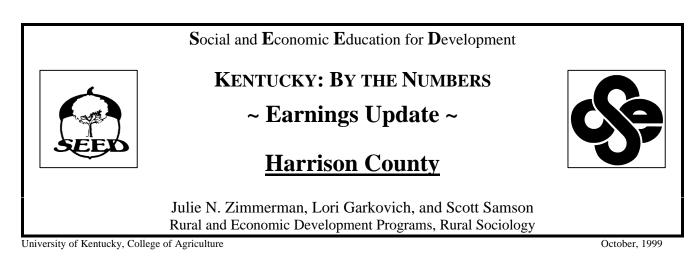
|  | <u>County</u> | <u>State</u> |
|--|---------------|--------------|
| <u>Total Earnings</u> (1997) <b>(\$1,000s)</b>       |               |              |
| Farm Earnings (1997)                                 | \$5,409       | \$1,201,642  |
| NonFarm Earnings (1997)                              | \$1,439,005   | \$55,306,868 |
| Earnings by Sector (\$1,000s)                        |               |              |
| All Private Earnings (1997)                          | \$825,406     | \$46,141,064 |
| Agriculture, Forestry, Fishing (1997)                | \$5,177       | \$377,603    |
| Mining (1997)  | \$2,167       | \$1,326,851  |
| Construction (1997)                                  | \$65,601      | \$3,390,130  |
| Manufacturing (1997)                                 | \$264,356     | \$12,445,476 |
| Transportation, Communications, and Utilities (1997) | \$61,084      | \$4,195,375  |
| Wholesale (1997)                                     | \$31,187      | \$3,051,504  |
| Retail (1997)  | \$133,761     | \$5,761,806  |

| KENTUCKY: BY THE NU<br>~ Earnings Updat   |   | G  |
|---|---|--|
| SEED Hardin County  |   |  |
| Julie N. Zimmerman, Lori Garkovich<br>Rural and Economic Development Prog   |   |  |
| niversity of Kentucky, College of Agriculture   |   | October, 1999                                |
| Earnings by Sector (Continued)  | <u>County</u>   | <u>State</u>                                 |
| Private Earnings (Continued) (\$1,000s)   |   |  |
| Finance, Insurance, and Real Estate (1997)  | \$36,992  | \$2,844,71                                   |
| Services (1997)   | \$225,081   | \$12,747,60                                  |
| Government Earnings (1997) (\$1,000s)   |   |  |
| All Government Earnings (1997)  | \$613,599   | \$9,165,804                                  |
| Federal Government (Civilian) (1997)  | \$183,781   | \$1,529,004                                  |
| Military (1997)   | \$276,725   | \$1,113,70                                   |
| State and Local Government (1997)   | \$153,093   | \$6,523,09                                   |
| State Government (1997)   | \$29,219  | \$2,483,362                                  |
| Local Government (1997)   | \$123,874   | \$4,039,72                                   |
| These data are from the Regional Economic In<br>U.S. Bureau of Economic Analysis. The<br>University of Virginia Geospatial and Statis<br>http://fisher.lib.virgini<br>You can also find data from the REIS at the Govern  | ey were downloaded from<br>stical Data Center website<br>ia.edu/    | at   |
| http://govinfo.kerr.org   |   |  |
| <b>SEED (Social and Economic Education for Development)</b> is a program University of Kentucky. Faculty draw on the resources of the Social and Nat contacts at the University of Kentucky, other agencies, and community procontact your local Cooperative Extension office or Dr. Richard C. Maurer, Statistical and National Context (New York) (2017) 257 2582 | tural Resources Information Labora ograms throughout the country. F | tory and professional<br>or more information |
| Lexington, KY 40546 or call (606) 257-7582.   | iao aanvaa all naanta ragardhaaa af r                               | an onlar                                     |



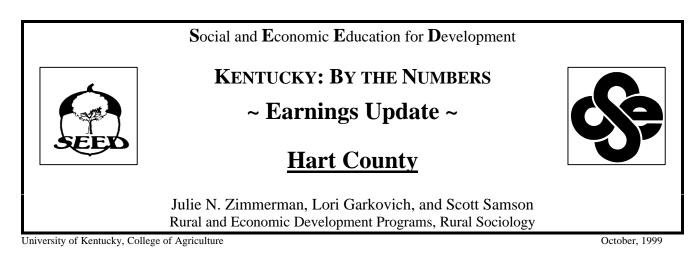
|  | <u>County</u> | State        |
|--|---------------|--------------|
| <u>Total Earnings</u> (1997) <b>(\$1,000s)</b>       |               |              |
| Farm Earnings (1997)                                 | data n/a      | \$1,201,642  |
| NonFarm Earnings (1997)                              | \$266,690     | \$55,306,868 |
| Earnings by Sector (\$1,000s)                        |               |              |
| All Private Earnings (1997)                          | \$210,351     | \$46,141,064 |
| Agriculture, Forestry, Fishing (1997)                | data n/a      | \$377,603    |
| Mining (1997)  | \$73,993      | \$1,326,851  |
| Construction (1997)                                  | data n/a      | \$3,390,130  |
| Manufacturing (1997)                                 | \$7,721       | \$12,445,476 |
| Transportation, Communications, and Utilities (1997) | \$16,062      | \$4,195,375  |
| Wholesale (1997)                                     | \$10,821      | \$3,051,504  |
| Retail (1997)  | \$26,176      | \$5,761,806  |

| KENTUCKY: BY THE N<br>~ Earnings Upda   |   | G  |
|---|---|--|
| SEED Harlan Count   | <u>tv</u>   |  |
| Julie N. Zimmerman, Lori Garkovi<br>Rural and Economic Development Pro  |   |  |
| Iniversity of Kentucky, College of Agriculture  |   | October, 1999                                |
| Earnings by Sector (Continued)  | <u>County</u>   | <u>State</u>                                 |
| Private Earnings (Continued) (\$1,000s)   |   |  |
| Finance, Insurance, and Real Estate (1997)  | \$8,730   | \$2,844,71                                   |
| Services (1997)   | \$59,249  | \$12,747,60                                  |
| Government Earnings (1997) (\$1,000s)   |   |  |
| All Government Earnings (1997)  | \$56,339  | \$9,165,80                                   |
| Federal Government (Civilian) (1997)  | \$4,609   | \$1,529,00                                   |
| Military (1997)   | \$1,048   | \$1,113,70                                   |
| State and Local Government (1997)   | \$50,682  | \$6,523,09                                   |
| State Government (1997)   | \$15,411  | \$2,483,36                                   |
| Local Government (1997)   | \$35,271  | \$4,039,72                                   |
| These data are from the Regional Economic I<br>U.S. Bureau of Economic Analysis. Th<br>University of Virginia Geospatial and Stat<br>http://fisher.lib.virgi  | ney were downloaded from<br>tistical Data Center website<br>nia.edu/        | at   |
| You can also find data from the REIS at the Gove<br>http://govinfo.kerr.c   |   | Project at                                   |
| <b>SEED</b> (Social and Economic Education for Development) is a program<br>University of Kentucky. Faculty draw on the resources of the Social and N<br>contacts at the University of Kentucky, other agencies, and community p<br>contact your local Cooperative Extension office or Dr. Richard C. Mauren<br>Lexington, KY 40546 or call (606) 257-7582. | fatural Resources Information Laboration brograms throughout the country. F | tory and professiona<br>for more information |
| Educational programs of the Kentucky Cooperative Extension Se   | rvice serves all people regardless of ra                                    | ace. color.                                  |



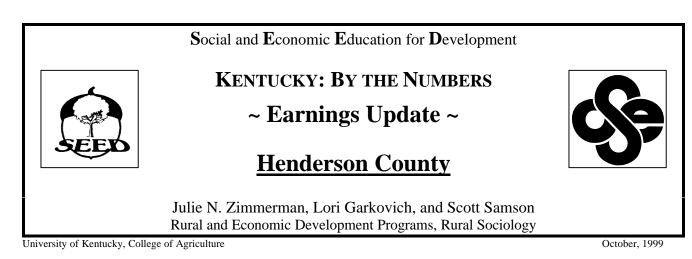
|  | <u>County</u> | <u>State</u> |
|--|---------------|--------------|
| <u>Total Earnings</u> (1997) <b>(\$1,000s)</b>       |               |              |
| Farm Earnings (1997)                                 | \$10,138      | \$1,201,642  |
| NonFarm Earnings (1997)                              | \$156,531     | \$55,306,868 |
| Earnings by Sector (\$1,000s)                        |               |              |
| All Private Earnings (1997)                          | \$134,161     | \$46,141,064 |
| Agriculture, Forestry, Fishing (1997)                | \$1,387       | \$377,603    |
| Mining (1997)  | \$0           | \$1,326,851  |
| Construction (1997)                                  | \$9,714       | \$3,390,130  |
| Manufacturing (1997)                                 | \$69,503      | \$12,445,476 |
| Transportation, Communications, and Utilities (1997) | \$3,528       | \$4,195,375  |
| Wholesale (1997)                                     | \$3,090       | \$3,051,504  |
| Retail (1997)  | \$17,139      | \$5,761,806  |

| Social and Economic Education for<br>KENTUCKY: BY THE NUN<br>~ Earnings Update  | MBERS  | ß  |
|---|--|--|
| SEED Harrison County  |  |  |
| Julie N. Zimmerman, Lori Garkovich,<br>Rural and Economic Development Progra  |  |  |
| niversity of Kentucky, College of Agriculture   |  | October, 1999                              |
| Earnings by Sector (Continued)  | <u>County</u>  | <u>State</u>                               |
| Private Earnings (Continued) (\$1,000s)   |  |  |
| Finance, Insurance, and Real Estate (1997)  | \$3,840  | \$2,844,71                                 |
| Services (1997)   | \$25,960   | \$12,747,60                                |
| Government Earnings (1997) (\$1,000s)   |  |  |
| All Government Earnings (1997)  | \$22,370   | \$9,165,80                                 |
| Federal Government (Civilian) (1997)  | \$2,286  | \$1,529,00                                 |
| Military (1997)   | \$514  | \$1,113,70                                 |
| State and Local Government (1997)   | \$19,570   | \$6,523,09                                 |
| State Government (1997)   | \$2,292  | \$2,483,36                                 |
| Local Government (1997)   | \$17,278   | \$4,039,72                                 |
| These data are from the Regional Economic Info<br>U.S. Bureau of Economic Analysis. They<br>University of Virginia Geospatial and Statisti<br>http://fisher.lib.virginia<br>You can also find data from the REIS at the Governm   | were downloaded from<br>ical Data Center website<br>a.edu/<br>nent Information Sharing | at   |
| http://govinfo.kerr.orst  | f the Kentucky Cooperative Exte  |  |
| <b>SEED</b> (Social and Economic Education for Development) is a program of<br>University of Kentucky. Faculty draw on the resources of the Social and Natur<br>contacts at the University of Kentucky, other agencies, and community prog<br>contact your local Cooperative Extension office or Dr. Richard C. Maurer, SE<br>Lexington, KY 40546 or call (606) 257-7582. | ral Resources Information Labora<br>rams throughout the country. F                     | tory and profession<br>or more information |
| Educational programs of the Kentucky Cooperative Extension Service  | serves all neonle regardless of ra   | and color                                  |



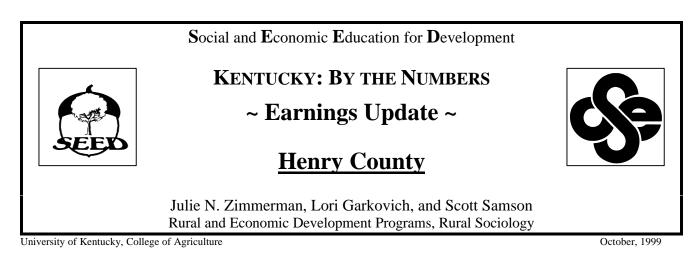
|  | <u>County</u> | State        |
|--|---------------|--------------|
| <u>Total Earnings</u> (1997) <b>(\$1,000s)</b>       |               |              |
| Farm Earnings (1997)                                 | \$10,072      | \$1,201,642  |
| NonFarm Earnings (1997)                              | \$96,716      | \$55,306,868 |
| Earnings by Sector (\$1,000s)                        |               |              |
| All Private Earnings (1997)                          | \$77,653      | \$46,141,064 |
| Agriculture, Forestry, Fishing (1997)                | \$1,329       | \$377,603    |
| Mining (1997)  | \$565         | \$1,326,851  |
| Construction (1997)                                  | \$4,448       | \$3,390,130  |
| Manufacturing (1997)                                 | \$32,090      | \$12,445,476 |
| Transportation, Communications, and Utilities (1997) | \$2,127       | \$4,195,375  |
| Wholesale (1997)                                     | \$4,515       | \$3,051,504  |
| Retail (1997)  | \$12,378      | \$5,761,806  |

| Kentu  | omic Education for Development<br>ICKY: BY THE NUMBERS<br>Earnings Update ~   |   |   |
|--|---|---|---|
| SEED   | Hart County   | Y   |   |
|  | n, Lori Garkovich, and Scott Samso<br>Development Programs, Rural Sociolo   |   |   |
| Iniversity of Kentucky, College of Agriculture   |   | 0   | ctober, 1999                                    |
| Earnings by Sector (Continued)   | <u>County</u>   | <u>v §</u>  | <u>State</u>                                    |
| Private Earnings (Continued) (\$1,00   | 90s)  |   |   |
| Finance, Insurance, and Real Esta  | te (1997) \$4   | 4,146   | 52,844,718                                      |
| Services (1997)  | \$16  | 5,055 \$1   | 2,747,601                                       |
| Government Earnings (1997) <b>(\$1,0</b>   | 100s)   |   |   |
| All Government Earnings (1997)   | \$19  | 9,063   | 69,165,804                                      |
| Federal Government (Civilian) (19  | 997) \$1  | 1,653   | 51,529,004                                      |
| Military (1997)  |   | \$490   | 51,113,709                                      |
| State and Local Government (199  | 7) \$16   | 5,920   | 6,523,09  |
| State Government (1997)  | \$1   | 1,964   | 52,483,362                                      |
| Local Government (1997)  | \$14  | 4,956   | 54,039,729                                      |
| U.S. Bureau of Econom<br>University of Virginia Geo<br>http://<br>You can also find data from the RE | onal Economic Information System<br>ic Analysis. They were downloade<br>ospatial and Statistical Data Center<br>/fisher.lib.virginia.edu/<br>EIS at the Government Information<br>/govinfo.kerr.orst.edu/ | ed from<br>website at   | ct at   |
|  | s of the Social and Natural Resources Informat<br>s, and community programs throughout the c  | tion Laboratory and<br>country. For more<br>hilding, University | l professional<br>e information<br>of Kentucky, |



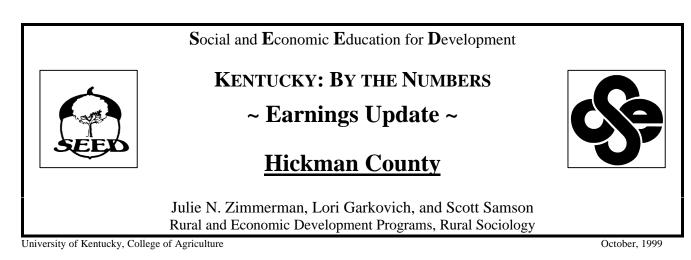
|  | <u>County</u> | <u>State</u> |
|--|---------------|--------------|
| <u>Total Earnings</u> (1997) <b>(\$1,000s)</b>       |               |              |
| Farm Earnings (1997)                                 | \$22,190      | \$1,201,642  |
| NonFarm Earnings (1997)                              | \$673,117     | \$55,306,868 |
| Earnings by Sector (\$1,000s)                        |               |              |
| All Private Earnings (1997)                          | \$606,487     | \$46,141,064 |
| Agriculture, Forestry, Fishing (1997)                | \$1,274       | \$377,603    |
| Mining (1997)  | \$11,053      | \$1,326,851  |
| Construction (1997)                                  | \$43,854      | \$3,390,130  |
| Manufacturing (1997)                                 | \$270,662     | \$12,445,476 |
| Transportation, Communications, and Utilities (1997) | \$32,560      | \$4,195,375  |
| Wholesale (1997)                                     | \$30,181      | \$3,051,504  |
| Retail (1997)  | \$56,496      | \$5,761,806  |

| KENTUCKY: BY THE NUMBERS<br>~ Earnings Update ~  |   | G  |
|--|---|--|
| SEED <u>Henderson County</u>   |   |  |
| Julie N. Zimmerman, Lori Garkovich, and Scott Samson<br>Rural and Economic Development Programs, Rural Sociology   |   |  |
| niversity of Kentucky, College of Agriculture  |   | October, 1999                            |
| Earnings by Sector (Continued)   | <u>County</u>   | <u>State</u>                             |
| Private Earnings (Continued) (\$1,000s)  |   |  |
| Finance, Insurance, and Real Estate (1997)   | \$18,042  | \$2,844,71                               |
| Services (1997)  | \$142,365   | \$12,747,60                              |
| Government Earnings (1997) (\$1,000s)  |   |  |
| All Government Earnings (1997)   | \$66,630  | \$9,165,80                               |
| Federal Government (Civilian) (1997)   | \$4,805   | \$1,529,00                               |
| Military (1997)  | \$1,323   | \$1,113,70                               |
| State and Local Government (1997)  | \$60,502  | \$6,523,09                               |
| State Government (1997)  | \$13,395  | \$2,483,36                               |
| Local Government (1997)  | \$47,107  | \$4,039,72                               |
| These data are from the Regional Economic Infor<br>U.S. Bureau of Economic Analysis. They w<br>University of Virginia Geospatial and Statistic<br>http://fisher.lib.virginia.e<br>You can also find data from the REIS at the Governme<br>http://govinfo.kerr.orst.e | were downloaded from<br>al Data Center website<br>edu/<br>ent Information Sharing               | at                                       |
|  | ent Information Sharing<br>edu/<br>he Kentucky Cooperative Exte<br>Resources Information Labora | ension Service at<br>tory and profession |



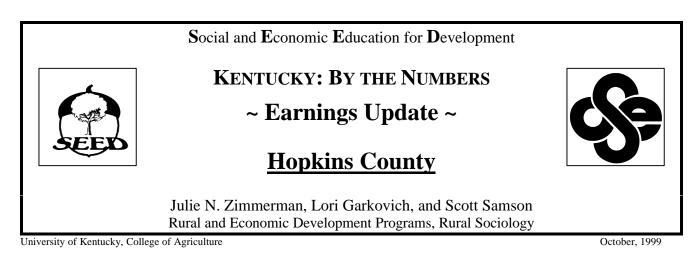
|  | <u>County</u> | <u>State</u> |
|--|---------------|--------------|
| <u>Total Earnings</u> (1997) <b>(\$1,000s)</b>       |               |              |
| Farm Earnings (1997)                                 | \$6,926       | \$1,201,642  |
| NonFarm Earnings (1997)                              | \$91,264      | \$55,306,868 |
| Earnings by Sector (\$1,000s)                        |               |              |
| All Private Earnings (1997)                          | \$73,554      | \$46,141,064 |
| Agriculture, Forestry, Fishing (1997)                | data n/a      | \$377,603    |
| Mining (1997)  | data n/a      | \$1,326,851  |
| Construction (1997)                                  | \$5,601       | \$3,390,130  |
| Manufacturing (1997)                                 | \$27,415      | \$12,445,476 |
| Transportation, Communications, and Utilities (1997) | \$3,190       | \$4,195,375  |
| Wholesale (1997)                                     | \$4,198       | \$3,051,504  |
| Retail (1997)  | \$9,774       | \$5,761,806  |

| KENTUCKY: BY THE NUM<br>~ Earnings Update ~  |  | G             |
|--|--|---------------|
| SEED Henry County  |  |               |
| Julie N. Zimmerman, Lori Garkovich, and Scott Samson<br>Rural and Economic Development Programs, Rural Sociology   |  |               |
| niversity of Kentucky, College of Agriculture  |  | October, 1999 |
| Earnings by Sector (Continued)   | <u>County</u>  | <u>State</u>  |
| Private Earnings (Continued) (\$1,000s)  |  |               |
| Finance, Insurance, and Real Estate (1997)   | \$3,912  | \$2,844,71    |
| Services (1997)  | \$17,302   | \$12,747,60   |
| Government Earnings (1997) (\$1,000s)  |  |               |
| All Government Earnings (1997)   | \$17,710   | \$9,165,80    |
| Federal Government (Civilian) (1997)   | \$2,012  | \$1,529,00    |
| Military (1997)  | \$436  | \$1,113,70    |
| State and Local Government (1997)  | \$15,262   | \$6,523,09    |
| State Government (1997)  | \$2,480  | \$2,483,36    |
| Local Government (1997)  | \$12,782   | \$4,039,72    |
| These data are from the Regional Economic Infor<br>U.S. Bureau of Economic Analysis. They<br>University of Virginia Geospatial and Statistic<br>http://fisher.lib.virginia.c<br>You can also find data from the REIS at the Governme | were downloaded from<br>cal Data Center website<br>edu/<br>ent Information Sharing | at            |
| http://govinfo.kerr.orst.org<br>SEED (Social and Economic Education for Development) is a program of the<br>University of Kentucky. Faculty draw on the resources of the Social and Natural  | the Kentucky Cooperative Exte  |               |



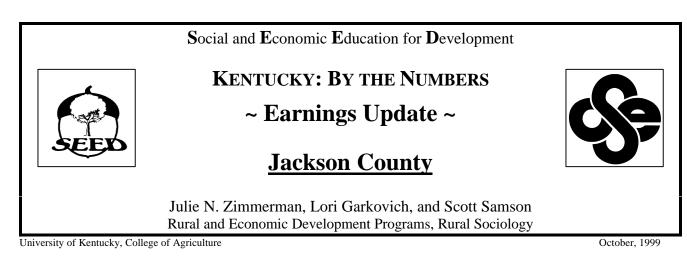
|  | <u>County</u> | <u>State</u> |
|--|---------------|--------------|
| <u>Total Earnings</u> (1997) <b>(\$1,000s)</b>       |               |              |
| Farm Earnings (1997)                                 | \$10,722      | \$1,201,642  |
| NonFarm Earnings (1997)                              | \$32,741      | \$55,306,868 |
| Earnings by Sector (\$1,000s)                        |               |              |
| All Private Earnings (1997)                          | \$26,090      | \$46,141,064 |
| Agriculture, Forestry, Fishing (1997)                | \$222         | \$377,603    |
| Mining (1997)  | \$0           | \$1,326,851  |
| Construction (1997)                                  | \$2,643       | \$3,390,130  |
| Manufacturing (1997)                                 | \$6,180       | \$12,445,476 |
| Transportation, Communications, and Utilities (1997) | \$3,443       | \$4,195,375  |
| Wholesale (1997)                                     | \$1,880       | \$3,051,504  |
| Retail (1997)  | \$2,682       | \$5,761,806  |

| KENTUCKY: BY THE NUMB<br>~ Earnings Update ~  | ERS   | G                     |
|---|---|-----------------------|
| SEED <u>Hickman County</u>  |   |                       |
| Julie N. Zimmerman, Lori Garkovich, and Scott Samson<br>Rural and Economic Development Programs, Rural Sociology  |   |                       |
| niversity of Kentucky, College of Agriculture   |   | October, 1999         |
| Earnings by Sector (Continued)  | <u>County</u>   | <u>State</u>          |
| Private Earnings (Continued) (\$1,000s)   |   |                       |
| Finance, Insurance, and Real Estate (1997)  | \$1,654   | \$2,844,71            |
| Services (1997)   | \$7,386   | \$12,747,60           |
| Government Earnings (1997) (\$1,000s)   |   |                       |
| All Government Earnings (1997)  | \$6,651   | \$9,165,804           |
| Federal Government (Civilian) (1997)  | \$852   | \$1,529,004           |
| Military (1997)   | \$153   | \$1,113,70            |
| State and Local Government (1997)   | \$5,646   | \$6,523,09            |
| State Government (1997)   | \$1,347   | \$2,483,362           |
| Local Government (1997)   | \$4,299   | \$4,039,72            |
| These data are from the Regional Economic Inform<br>U.S. Bureau of Economic Analysis. They we<br>University of Virginia Geospatial and Statistica<br>http://fisher.lib.virginia.ed<br>You can also find data from the REIS at the Governmen | ere downloaded from<br>l Data Center website<br>du/<br>nt Information Sharing | at                    |
| http://govinfo.kerr.orst.ed   |   | ension Service at the |



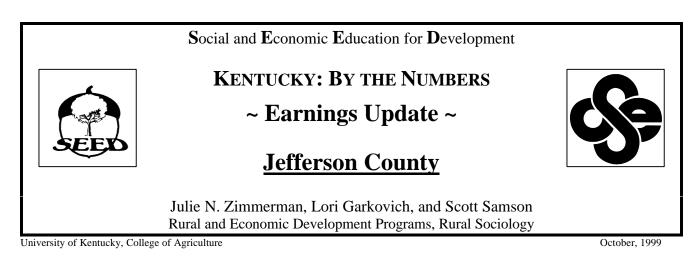
|  | <u>County</u> | <u>State</u> |
|--|---------------|--------------|
| <u>Total Earnings</u> (1997) <b>(\$1,000s)</b>       |               |              |
| Farm Earnings (1997)                                 | \$5,070       | \$1,201,642  |
| NonFarm Earnings (1997)                              | \$591,732     | \$55,306,868 |
| Earnings by Sector (\$1,000s)                        |               |              |
| All Private Earnings (1997)                          | \$506,872     | \$46,141,064 |
| Agriculture, Forestry, Fishing (1997)                | \$3,849       | \$377,603    |
| Mining (1997)  | \$54,644      | \$1,326,851  |
| Construction (1997)                                  | \$30,360      | \$3,390,130  |
| Manufacturing (1997)                                 | \$111,871     | \$12,445,476 |
| Transportation, Communications, and Utilities (1997) | \$34,147      | \$4,195,375  |
| Wholesale (1997)                                     | \$24,046      | \$3,051,504  |
| Retail (1997)  | \$58,858      | \$5,761,806  |

| KENTUCKY: BY THE NUN<br>~ Earnings Update  |  | G   |  |
|--|--|---|--|
| SEED Hopkins County  |  |   |  |
| Rural and Economic Development Progra  | Julie N. Zimmerman, Lori Garkovich, and Scott Samson<br>Rural and Economic Development Programs, Rural Sociology |   |  |
| niversity of Kentucky, College of Agriculture  |  | October, 1999                               |  |
| Earnings by Sector (Continued)   | <u>County</u>  | <u>State</u>                                |  |
| Private Earnings (Continued) (\$1,000s)  | <b>†2</b> 1 021  | <b>\$2.044.54</b>                           |  |
| Finance, Insurance, and Real Estate (1997)   | \$21,031   | \$2,844,71                                  |  |
| Services (1997)  | \$168,066  | \$12,747,60                                 |  |
| Government Earnings (1997) (\$1,000s)  |  |   |  |
| All Government Earnings (1997)   | \$84,860   | \$9,165,80                                  |  |
| Federal Government (Civilian) (1997)   | \$12,013   | \$1,529,00                                  |  |
| Military (1997)  | \$1,372  | \$1,113,70                                  |  |
| State and Local Government (1997)  | \$71,475   | \$6,523,09                                  |  |
| State Government (1997)  | \$23,982   | \$2,483,36                                  |  |
| Local Government (1997)  | \$47,493   | \$4,039,72                                  |  |
| These data are from the Regional Economic Info<br>U.S. Bureau of Economic Analysis. They<br>University of Virginia Geospatial and Statisti<br>http://fisher.lib.virginia<br>You can also find data from the REIS at the Governm<br>http://govinfo.kerr.orst  | were downloaded from<br>ical Data Center website<br>.edu/<br>nent Information Sharing                            | at  |  |
| http://govinio.ken.orst  | edu/   |   |  |
| <b>SEED</b> (Social and Economic Education for Development) is a program of<br>University of Kentucky. Faculty draw on the resources of the Social and Natur<br>contacts at the University of Kentucky, other agencies, and community progr<br>contact your local Cooperative Extension office or Dr. Richard C. Maurer, SE<br>Lexington, KY 40546 or call (606) 257-7582. | al Resources Information Labora<br>rams throughout the country. F  | tory and professiona<br>or more information |  |
| Educational programs of the Kentucky Cooperative Extension Service   |  |   |  |



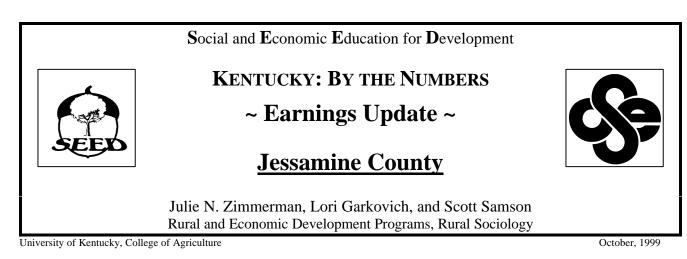
|  | <u>County</u> | <u>State</u> |
|--|---------------|--------------|
| <u>Total Earnings</u> (1997) <b>(\$1,000s)</b>       |               |              |
| Farm Earnings (1997)                                 | \$3,679       | \$1,201,642  |
| NonFarm Earnings (1997)                              | \$69,443      | \$55,306,868 |
| Earnings by Sector (\$1,000s)                        |               |              |
| All Private Earnings (1997)                          | \$53,432      | \$46,141,064 |
| Agriculture, Forestry, Fishing (1997)                | \$269         | \$377,603    |
| Mining (1997)  | \$0           | \$1,326,851  |
| Construction (1997)                                  | \$4,209       | \$3,390,130  |
| Manufacturing (1997)                                 | \$20,471      | \$12,445,476 |
| Transportation, Communications, and Utilities (1997) | \$9,841       | \$4,195,375  |
| Wholesale (1997)                                     | data n/a      | \$3,051,504  |
| Retail (1997)  | \$6,733       | \$5,761,806  |

| KENTUCKY: BY THE N<br>~ Earnings Upda   |   | G  |
|---|---|--|
| SEED Jackson Coun   | ty  |  |
| Julie N. Zimmerman, Lori Garkovich, and Scott Samson<br>Rural and Economic Development Programs, Rural Sociology  |   |  |
| niversity of Kentucky, College of Agriculture   |   | October, 1999                                |
| Earnings by Sector (Continued)  | <u>County</u>   | <u>State</u>                                 |
| Private Earnings (Continued) (\$1,000s)   |   |  |
| Finance, Insurance, and Real Estate (1997)  | \$1,457   | \$2,844,71                                   |
| Services (1997)   | \$9,029   | \$12,747,60                                  |
| Government Earnings (1997) (\$1,000s)   |   |  |
| All Government Earnings (1997)  | \$16,011  | \$9,165,804                                  |
| Federal Government (Civilian) (1997)  | \$1,182   | \$1,529,004                                  |
| Military (1997)   | \$380   | \$1,113,70                                   |
| State and Local Government (1997)   | \$14,449  | \$6,523,09                                   |
| State Government (1997)   | \$1,515   | \$2,483,362                                  |
| Local Government (1997)   | \$12,934  | \$4,039,72                                   |
| These data are from the Regional Economic I<br>U.S. Bureau of Economic Analysis. Th<br>University of Virginia Geospatial and Stat<br>http://fisher.lib.virgin<br>You can also find data from the REIS at the Gover  | ney were downloaded from<br>tistical Data Center website<br>nia.edu/        | at   |
| http://govinfo.kerr.c   | 0   |  |
| <b>SEED</b> (Social and Economic Education for Development) is a program<br>University of Kentucky. Faculty draw on the resources of the Social and N<br>contacts at the University of Kentucky, other agencies, and community p<br>contact your local Cooperative Extension office or Dr. Richard C. Maurer<br>Lexington, KY 40546 or call (606) 257-7582. | latural Resources Information Laboratory programs throughout the country. F | tory and professional<br>or more information |
| Educational programs of the Kentucky Cooperative Extension Sel  | rvice serves all people regardless of ra                                    | ace, color,                                  |



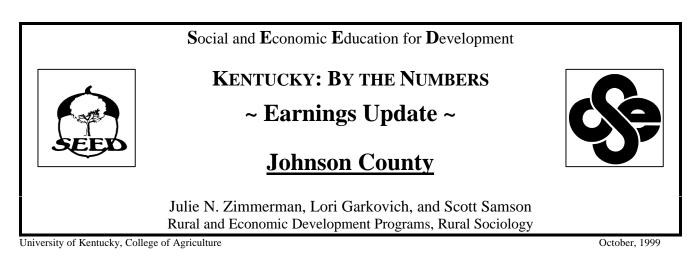
|  | <u>County</u> | <u>State</u> |
|--|---------------|--------------|
| <u>Total Earnings</u> (1997) <b>(\$1,000s)</b>       |               |              |
| Farm Earnings (1997)                                 | \$4,661       | \$1,201,642  |
| NonFarm Earnings (1997)                              | \$15,333,774  | \$55,306,868 |
| Earnings by Sector (\$1,000s)                        |               |              |
| All Private Earnings (1997)                          | \$13,798,997  | \$46,141,064 |
| Agriculture, Forestry, Fishing (1997)                | \$54,547      | \$377,603    |
| Mining (1997)  | \$27,401      | \$1,326,851  |
| Construction (1997)                                  | \$829,486     | \$3,390,130  |
| Manufacturing (1997)                                 | \$3,150,656   | \$12,445,476 |
| Transportation, Communications, and Utilities (1997) | \$1,451,146   | \$4,195,375  |
| Wholesale (1997)                                     | \$1,180,520   | \$3,051,504  |
| Retail (1997)  | \$1,472,007   | \$5,761,806  |

| KENTUCKY: BY THE NUMBERS<br>~ Earnings Update ~<br><u>Jefferson County</u>   |  | G             |  |
|--|--|---------------|--|
|  |  |               |  |
| Julie N. Zimmerman, Lori Garkovich,<br>Rural and Economic Development Progra   | Julie N. Zimmerman, Lori Garkovich, and Scott Samson |               |  |
| niversity of Kentucky, College of Agriculture  |  | October, 1999 |  |
| Earnings by Sector (Continued)   | <u>County</u>  | <u>State</u>  |  |
| Private Earnings (Continued) (\$1,000s)  |  |               |  |
| Finance, Insurance, and Real Estate (1997)   | \$1,265,977  | \$2,844,718   |  |
| Services (1997)  | \$4,367,257  | \$12,747,60   |  |
| Government Earnings (1997) (\$1,000s)  |  |               |  |
| All Government Earnings (1997)   | \$1,534,777  | \$9,165,804   |  |
| Federal Government (Civilian) (1997)   | \$359,305  | \$1,529,004   |  |
| Military (1997)  | \$27,387   | \$1,113,709   |  |
| State and Local Government (1997)  | \$1,148,085  | \$6,523,09    |  |
| State Government (1997)  | \$394,480  | \$2,483,362   |  |
| Local Government (1997)  | \$753,605  | \$4,039,729   |  |
| These data are from the Regional Economic Info<br>U.S. Bureau of Economic Analysis. They<br>University of Virginia Geospatial and Statisti<br>http://fisher.lib.virginia | were downloaded from<br>cal Data Center website      |               |  |
| You can also find data from the REIS at the Governm<br>http://govinfo.kerr.orst  | 0  | Project at    |  |



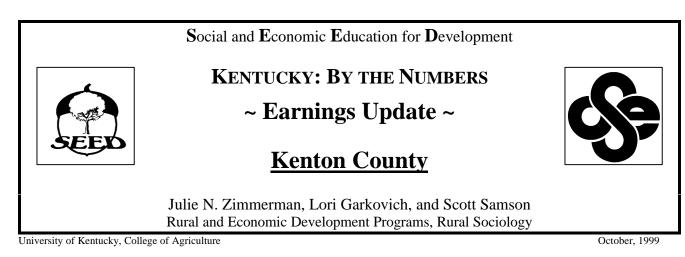
|  | <u>County</u> | <u>State</u> |
|--|---------------|--------------|
| <u>Total Earnings</u> (1997) <b>(\$1,000s)</b>       |               |              |
| Farm Earnings (1997)                                 | \$16,941      | \$1,201,642  |
| NonFarm Earnings (1997)                              | \$360,256     | \$55,306,868 |
| Earnings by Sector (\$1,000s)                        |               |              |
| All Private Earnings (1997)                          | \$311,489     | \$46,141,064 |
| Agriculture, Forestry, Fishing (1997)                | data n/a      | \$377,603    |
| Mining (1997)  | data n/a      | \$1,326,851  |
| Construction (1997)                                  | \$52,063      | \$3,390,130  |
| Manufacturing (1997)                                 | \$86,704      | \$12,445,476 |
| Transportation, Communications, and Utilities (1997) | \$11,462      | \$4,195,375  |
| Wholesale (1997)                                     | \$35,424      | \$3,051,504  |
| Retail (1997)  | \$45,413      | \$5,761,806  |

| KENTUCKY: BY THE NUMB<br>~ Earnings Update ~  | BERS   | ß                     |  |
|---|--|-----------------------|--|
| SEED Jessamine County   |  |                       |  |
| Rural and Economic Development Program  | Julie N. Zimmerman, Lori Garkovich, and Scott Samson<br>Rural and Economic Development Programs, Rural Sociology |                       |  |
| niversity of Kentucky, College of Agriculture   |  | October, 1999         |  |
| Earnings by Sector (Continued)  | <u>County</u>  | <u>State</u>          |  |
| Private Earnings (Continued) (\$1,000s)   |  |                       |  |
| Finance, Insurance, and Real Estate (1997)  | \$9,669  | \$2,844,71            |  |
| Services (1997)   | \$60,281   | \$12,747,60           |  |
| Government Earnings (1997) (\$1,000s)   |  |                       |  |
| All Government Earnings (1997)  | \$48,767   | <b>\$9,165,80</b>     |  |
| Federal Government (Civilian) (1997)  | \$2,759  | \$1,529,004           |  |
| Military (1997)   | \$1,068  | \$1,113,70            |  |
| State and Local Government (1997)   | \$44,940   | \$6,523,09            |  |
| State Government (1997)   | \$12,694   | \$2,483,362           |  |
| Local Government (1997)   | \$32,246   | \$4,039,72            |  |
| These data are from the Regional Economic Inform<br>U.S. Bureau of Economic Analysis. They w<br>University of Virginia Geospatial and Statistica<br>http://fisher.lib.virginia.e<br>You can also find data from the REIS at the Governmen   | ere downloaded from<br>al Data Center website<br>du/<br>nt Information Sharing                                   | at                    |  |
| SEED (Social and Economic Education for Development) is a program of th   University of Kentucky. Faculty draw on the resources of the Social and Natural 1   contacts at the University of Kentucky, other agencies, and community program | e Kentucky Cooperative Exte<br>Resources Information Laborat   | tory and professional |  |



|  | <u>County</u> | <u>State</u> |
|--|---------------|--------------|
| <u>Total Earnings</u> (1997) <b>(\$1,000s)</b>       |               |              |
| Farm Earnings (1997)                                 | -\$76         | \$1,201,642  |
| NonFarm Earnings (1997)                              | \$191,904     | \$55,306,868 |
| Earnings by Sector (\$1,000s)                        |               |              |
| All Private Earnings (1997)                          | \$150,260     | \$46,141,064 |
| Agriculture, Forestry, Fishing (1997)                | \$493         | \$377,603    |
| Mining (1997)  | \$9,747       | \$1,326,851  |
| Construction (1997)                                  | \$10,754      | \$3,390,130  |
| Manufacturing (1997)                                 | \$10,665      | \$12,445,476 |
| Transportation, Communications, and Utilities (1997) | \$24,380      | \$4,195,375  |
| Wholesale (1997)                                     | \$8,920       | \$3,051,504  |
| Retail (1997)  | \$33,418      | \$5,761,806  |

| Social and Economic Education<br>KENTUCKY: BY THE NU<br>~ Earnings Update   | JMBERS   | ß  |
|---|--|--|
| SEED Johnson County   | <u>/</u>   |  |
| Julie N. Zimmerman, Lori Garkovich, and Scott Samson<br>Rural and Economic Development Programs, Rural Sociology  |  |  |
| niversity of Kentucky, College of Agriculture   |  | October, 1999                                |
| Earnings by Sector (Continued)  | <u>County</u>  | <u>State</u>                                 |
| Private Earnings (Continued) (\$1,000s)   |  |  |
| Finance, Insurance, and Real Estate (1997)  | \$6,599  | \$2,844,71                                   |
| Services (1997)   | \$45,284   | \$12,747,60                                  |
| Government Earnings (1997) (\$1,000s)   |  |  |
| All Government Earnings (1997)  | \$41,644   | \$9,165,804                                  |
| Federal Government (Civilian) (1997)  | \$3,430  | \$1,529,004                                  |
| Military (1997)   | \$714  | \$1,113,70                                   |
| State and Local Government (1997)   | \$37,500   | \$6,523,09                                   |
| State Government (1997)   | \$11,114   | \$2,483,362                                  |
| Local Government (1997)   | \$26,386   | \$4,039,729                                  |
| These data are from the Regional Economic Int<br>U.S. Bureau of Economic Analysis. The<br>University of Virginia Geospatial and Statis<br>http://fisher.lib.virgini   | y were downloaded from stical Data Center website                  |  |
| You can also find data from the REIS at the Govern http://govinfo.kerr.ors  |  | Project at                                   |
| <b>SEED</b> (Social and Economic Education for Development) is a program<br>University of Kentucky. Faculty draw on the resources of the Social and Natic<br>contacts at the University of Kentucky, other agencies, and community pro-<br>contact your local Cooperative Extension office or Dr. Richard C. Maurer, S<br>Lexington, KY 40546 or call (606) 257-7582. | ural Resources Information Laboratograms throughout the country. F | tory and professional<br>or more information |
| Educational programs of the Kentucky Cooperative Extension Servi  | ce serves all people regardless of ra                              | ace color                                    |



|  | <u>County</u> | <u>State</u> |
|--|---------------|--------------|
| <u>Total Earnings</u> (1997) <b>(\$1,000s)</b>       |               |              |
| Farm Earnings (1997)                                 | -\$1,277      | \$1,201,642  |
| NonFarm Earnings (1997)                              | \$1,801,859   | \$55,306,868 |
| Earnings by Sector (\$1,000s)                        |               |              |
| All Private Earnings (1997)                          | \$1,508,040   | \$46,141,064 |
| Agriculture, Forestry, Fishing (1997)                | \$5,580       | \$377,603    |
| Mining (1997)  | data n/a      | \$1,326,851  |
| Construction (1997)                                  | \$171,176     | \$3,390,130  |
| Manufacturing (1997)                                 | \$175,997     | \$12,445,476 |
| Transportation, Communications, and Utilities (1997) | \$66,428      | \$4,195,375  |
| Wholesale (1997)                                     | \$114,088     | \$3,051,504  |
| Retail (1997)  | \$227,997     | \$5,761,806  |

| KENTUCKY:  | Education for Development<br>BY THE NUMBERS<br>ings Update ~  | ß   |  |
|--|---|---|--|
| SEED Kent  | on County   |   |  |
| Rural and Economic Develo  | Julie N. Zimmerman, Lori Garkovich, and Scott Samson<br>Rural and Economic Development Programs, Rural Sociology                        |   |  |
| niversity of Kentucky, College of Agriculture  |   | October, 1999                                 |  |
| Earnings by Sector (Continued)   | <u>County</u>   | <u>State</u>                                  |  |
| Private Earnings (Continued) (\$1,000s)  |   |   |  |
| Finance, Insurance, and Real Estate (19  | 97) \$130,724   | \$2,844,71                                    |  |
| Services (1997)  | \$616,002   | \$12,747,60                                   |  |
| Government Earnings (1997) (\$1,000s)  |   |   |  |
| All Government Earnings (1997)   | \$293,819   | \$9,165,80                                    |  |
| Federal Government (Civilian) (1997)   | \$124,563   | \$1,529,00                                    |  |
| Military (1997)  | \$4,366   | \$1,113,70                                    |  |
| State and Local Government (1997)  | \$164,890   | \$6,523,09                                    |  |
| State Government (1997)  | \$24,810  | \$2,483,36                                    |  |
| Local Government (1997)  | \$140,080   | \$4,039,72                                    |  |
| U.S. Bureau of Economic An<br>University of Virginia Geospatia   | conomic Information System (REIS)<br>alysis. They were downloaded from<br>al and Statistical Data Center website<br>r.lib.virginia.edu/ |   |  |
| You can also find data from the REIS at http://govir   | the Government Information Sharing<br>nfo.kerr.orst.edu/  | g Project at                                  |  |
| <b>SEED</b> (Social and Economic Education for Development)<br>University of Kentucky. Faculty draw on the resources of the<br>contacts at the University of Kentucky, other agencies, and<br>contact your local Cooperative Extension office or Dr. Richar<br>Lexington, KY 40546 or call (606) 257-7582. | Social and Natural Resources Information Labor community programs throughout the country.   | atory and professiona<br>For more informatior |  |
| Educational programs of the Kentucky Cooperative I   | Extension Service serves all people regardless of i   | race color                                    |  |