#### Robertson County



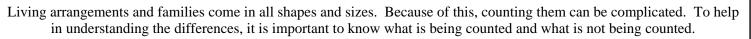


Department of Community and Leadership Development University of Kentucky

By The Number

Kentucky

Julie N. Zimmerman September, 2011



A Household includes all people "who occupy a housing unit as their usual place of residence."

**Nonfamily households** are those households where either someone is living alone or they live with people to whom they are not related. Some examples include: roommates, same sex couples without children (even if they are legally married in their state of residence), unmarried couples without children, a single householder with unrelated children such as a foster child, etc.

**Family households** have 2 or more people who are related by birth, marriage, or adoption. While we think of family households as having children, a married couple without children still meets the definition of a family household.

**Children under 18 years old** can also be counted in different ways. This issue of Kentucky: By The Numbers provides the number of family households with their **own children** – those who are related to the householder by birth, marriage (stepchild), or adoption.

For more information on data from the 2010 Decennial Census, see the publication: <u>The 2010 Census: New Decade, New Data</u> on the Kentucky: By The Numbers website.

The Kentucky: By the Numbers Data Series provides county profiles developed to support local decision making. The entire series is available at http://www.ca.uky.edu/snarl.

	<u>County</u>	<u>State</u>
Total Number of Households	902	1,719,965
Total Number of Households with Individuals under 18 years old Percent of all Households that have Individuals under 18 years old	289 32.0%	560,330 32.6%
Total Number of Nonfamily Households	267	570,060
Householder Lives Alone	224	473,447
Total Number of Family Households	635	1,149,905
Family Households with own children under 18 years old	255	492,953
Husband-Wife with own children under 18 years old	189	329,086
Percent of Family Households with own children that are Husband-Wife with own children under 18 years old	74.1%	66.8%
Single Householder (no spouse present) with own children under 18 years old	66	163,867
Percent of Family Households with own children that are Single Householder (no spouse present) with own children under 18 years old	25.9%	33.2%

These data are from the **2010 Census**.

Additional data are available at the U.S. Census Bureau's <u>NEW</u> American FactFinder Website

#### http://factfinder2.census.gov

or at the Kentucky State Data Center

http://ksdc.louisville.edu/

Kentucky: By The Numbers is a program in the Department of Community and Leadership Development and the Kentucky Cooperative Extension Service at the University of Kentucky. For more information contact your local Cooperative Extension office or Dr. Julie N. Zimmerman. Associate Professor, Rural Sociology. Department of Community and Leadership Development, 500 Garrigus Building, University of Kentucky, Lexington, KY 40546-0215. email: jzimm@email.uky.edu.



Rockcastle County



Department of Community and Leadership Development University of Kentucky

By The Number

Kentucky

Julie N. Zimmerman September, 2011

Living arrangements and families come in all shapes and sizes. Because of this, counting them can be complicated. To help in understanding the differences, it is important to know what is being counted and what is not being counted.

A Household includes all people "who occupy a housing unit as their usual place of residence."

**Nonfamily households** are those households where either someone is living alone or they live with people to whom they are not related. Some examples include: roommates, same sex couples without children (even if they are legally married in their state of residence), unmarried couples without children, a single householder with unrelated children such as a foster child, etc.

**Family households** have 2 or more people who are related by birth, marriage, or adoption. While we think of family households as having children, a married couple without children still meets the definition of a family household.

**Children under 18 years old** can also be counted in different ways. This issue of Kentucky: By The Numbers provides the number of family households with their **own children** – those who are related to the householder by birth, marriage (stepchild), or adoption.

For more information on data from the 2010 Decennial Census, see the publication: *The 2010 Census: New Decade, New Data* on the Kentucky: By The Numbers website.

The Kentucky: By the Numbers Data Series provides county profiles developed to support local decision making. The entire series is available at http://www.ca.uky.edu/snarl.

	<b>County</b>	<u>State</u>
Total Number of Households	6,750	1,719,965
Total Number of Households with Individuals under 18 years old Percent of all Households that have Individuals under 18 years old	2,235 33.1%	560,330 32.6%
Total Number of Nonfamily Households	1,957	570,060
Householder Lives Alone	1,730	473,447
Total Number of Family Households	4,793	1,149,905
Family Households with own children under 18 years old	1,857	492,953
Husband-Wife with own children under 18 years old	1,298	329,086
Percent of Family Households with own children that are Husband-Wife with own children under 18 years old	69.9%	66.8%
Single Householder (no spouse present) with own children under 18 years old	559	163,867
Percent of Family Households with own children that are Single Householder (no spouse present) with own children under 18 years old	30.1%	33.2%

These data are from the **2010 Census**.

Additional data are available at the U.S. Census Bureau's NEW American FactFinder Website

http://factfinder2.census.gov

or at the Kentucky State Data Center

http://ksdc.louisville.edu/

Kentucky: By The Numbers is a program in the Department of Community and Leadership Development and the Kentucky Cooperative Extension Service at the University of Kentucky. For more information contact your local Cooperative Extension office or Dr. Julie N. Zimmerman. Associate Professor, Rural Sociology. Department of Community and Leadership Development, 500 Garrigus Building, University of Kentucky, Lexington, KY 40546-0215. email: jzimm@email.uky.edu.

#### Rowan County

Department of Community and Leadership Development University of Kentucky

By The Number

Kentucky

Julie N. Zimmerman September, 2011



Living arrangements and families come in all shapes and sizes. Because of this, counting them can be complicated. To help in understanding the differences, it is important to know what is being counted and what is not being counted.

A Household includes all people "who occupy a housing unit as their usual place of residence."

**Nonfamily households** are those households where either someone is living alone or they live with people to whom they are not related. Some examples include: roommates, same sex couples without children (even if they are legally married in their state of residence), unmarried couples without children, a single householder with unrelated children such as a foster child, etc.

**Family households** have 2 or more people who are related by birth, marriage, or adoption. While we think of family households as having children, a married couple without children still meets the definition of a family household.

**Children under 18 years old** can also be counted in different ways. This issue of Kentucky: By The Numbers provides the number of family households with their **own children** – those who are related to the householder by birth, marriage (stepchild), or adoption.

For more information on data from the 2010 Decennial Census, see the publication: *The 2010 Census: New Decade, New Data* on the Kentucky: By The Numbers website.

The Kentucky: By the Numbers Data Series provides county profiles developed to support local decision making. The entire series is available at http://www.ca.uky.edu/snarl.

	<b>County</b>	<u>State</u>
Total Number of Households	8,864	1,719,965
Total Number of Households with Individuals under 18 years old Percent of all Households that have Individuals under 18 years old	2,608 29.4%	560,330 32.6%
Total Number of Nonfamily Households	3,377	570,060
Householder Lives Alone	2,537	473,447
Total Number of Family Households	5,487	1,149,905
Family Households with own children under 18 years old	2,298	492,953
Husband-Wife with own children under 18 years old	1,509	329,086
Percent of Family Households with own children that are Husband-Wife with own children under 18 years old	65.7%	66.8%
Single Householder (no spouse present) with own children under 18 years old	789	163,867
Percent of Family Households with own children that are Single Householder (no spouse present) with own children under 18 years old	34.3%	33.2%

These data are from the **2010 Census**.

Additional data are available at the U.S. Census Bureau's NEW American FactFinder Website

http://factfinder2.census.gov

or at the Kentucky State Data Center

http://ksdc.louisville.edu/

Kentucky: By The Numbers is a program in the Department of Community and Leadership Development and the Kentucky Cooperative Extension Service at the University of Kentucky. For more information contact your local Cooperative Extension office or Dr. Julie N. Zimmerman. Associate Professor, Rural Sociology. Department of Community and Leadership Development, 500 Garrigus Building, University of Kentucky, Lexington, KY 40546-0215. email: jzimm@email.uky.edu.

#### Russell County

Department of Community and Leadership Development University of Kentucky

By The Number

Kentucky

Julie N. Zimmerman September, 2011



Living arrangements and families come in all shapes and sizes. Because of this, counting them can be complicated. To help in understanding the differences, it is important to know what is being counted and what is not being counted.

A Household includes all people "who occupy a housing unit as their usual place of residence."

**Nonfamily households** are those households where either someone is living alone or they live with people to whom they are not related. Some examples include: roommates, same sex couples without children (even if they are legally married in their state of residence), unmarried couples without children, a single householder with unrelated children such as a foster child, etc.

**Family households** have 2 or more people who are related by birth, marriage, or adoption. While we think of family households as having children, a married couple without children still meets the definition of a family household.

**Children under 18 years old** can also be counted in different ways. This issue of Kentucky: By The Numbers provides the number of family households with their <u>own children</u> – those who are related to the householder by birth, marriage (stepchild), or adoption.

For more information on data from the 2010 Decennial Census, see the publication: *The 2010 Census: New Decade, New Data* on the Kentucky: By The Numbers website.

The Kentucky: By the Numbers Data Series provides county profiles developed to support local decision making. The entire series is available at http://www.ca.uky.edu/snarl.

	<b>County</b>	<u>State</u>
Total Number of Households	7,401	1,719,965
Total Number of Households with Individuals under 18 years old Percent of all Households that have Individuals under 18 years old	2,239 30.3%	560,330 32.6%
Total Number of Nonfamily Households	2,412	570,060
Householder Lives Alone	2,122	473,447
Total Number of Family Households	4,989	1,149,905
Family Households with own children under 18 years old	1,946	492,953
Husband-Wife with own children under 18 years old	1,246	329,086
Percent of Family Households with own children that are Husband-Wife with own children under 18 years old	64.0%	66.8%
Single Householder (no spouse present) with own children under 18 years old	700	163,867
Percent of Family Households with own children that are Single Householder (no spouse present) with own children under 18 years old	36.0%	33.2%

These data are from the **2010 Census**.

Additional data are available at the U.S. Census Bureau's <u>NEW</u> American FactFinder Website

http://factfinder2.census.gov

or at the Kentucky State Data Center

http://ksdc.louisville.edu/

Kentucky: By The Numbers is a program in the Department of Community and Leadership Development and the Kentucky Cooperative Extension Service at the University of Kentucky. For more information contact your local Cooperative Extension office or Dr. Julie N. Zimmerman. Associate Professor, Rural Sociology. Department of Community and Leadership Development, 500 Garrigus Building, University of Kentucky, Lexington, KY 40546-0215. email: jzimm@email.uky.edu.

#### Scott County

COOPERATIVE EXTENSION SERVICE UNVERSITY OF KENTUCKY College of Agriculture

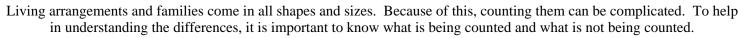
**a**, ,

Department of Community and Leadership Development University of Kentucky

By The Number

Kentucky

Julie N. Zimmerman September, 2011



A Household includes all people "who occupy a housing unit as their usual place of residence."

**Nonfamily households** are those households where either someone is living alone or they live with people to whom they are not related. Some examples include: roommates, same sex couples without children (even if they are legally married in their state of residence), unmarried couples without children, a single householder with unrelated children such as a foster child, etc.

**Family households** have 2 or more people who are related by birth, marriage, or adoption. While we think of family households as having children, a married couple without children still meets the definition of a family household.

**Children under 18 years old** can also be counted in different ways. This issue of Kentucky: By The Numbers provides the number of family households with their **own children** – those who are related to the householder by birth, marriage (stepchild), or adoption.

For more information on data from the 2010 Decennial Census, see the publication: <u>The 2010 Census: New Decade, New Data</u> on the Kentucky: By The Numbers website.

The Kentucky: By the Numbers Data Series provides county profiles developed to support local decision making. The entire series is available at http://www.ca.uky.edu/snarl.

	<b>County</b>	<u>State</u>
Total Number of Households	17,408	1,719,965
Total Number of Households with Individuals under 18 years old Percent of all Households that have Individuals under 18 years old	6,879 39.5%	560,330 32.6%
Total Number of Nonfamily Households	4,743	570,060
Householder Lives Alone	3,830	473,447
Total Number of Family Households	12,665	1,149,905
Family Households with own children under 18 years old	6,285	492,953
Husband-Wife with own children under 18 years old	4,484	329,086
Percent of Family Households with own children that are Husband-Wife with own children under 18 years old	71.3%	66.8%
Single Householder (no spouse present) with own children under 18 years old	1,801	163,867
Percent of Family Households with own children that are Single Householder (no spouse present) with own children under 18 years old	28.7%	33.2%

These data are from the **2010 Census**.

Additional data are available at the U.S. Census Bureau's <u>NEW</u> American FactFinder Website

#### http://factfinder2.census.gov

or at the Kentucky State Data Center

http://ksdc.louisville.edu/

Kentucky: By The Numbers is a program in the Department of Community and Leadership Development and the Kentucky Cooperative Extension Service at the University of Kentucky. For more information contact your local Cooperative Extension office or Dr. Julie N. Zimmerman. Associate Professor, Rural Sociology. Department of Community and Leadership Development, 500 Garrigus Building, University of Kentucky, Lexington, KY 40546-0215. email: jzimm@email.uky.edu.

#### Shelby County

Department of Community and Leadership Development University of Kentucky

Kentucky

Julie N. Zimmerman September, 2011



Living arrangements and families come in all shapes and sizes. Because of this, counting them can be complicated. To help in understanding the differences, it is important to know what is being counted and what is not being counted.

A Household includes all people "who occupy a housing unit as their usual place of residence."

**Nonfamily households** are those households where either someone is living alone or they live with people to whom they are not related. Some examples include: roommates, same sex couples without children (even if they are legally married in their state of residence), unmarried couples without children, a single householder with unrelated children such as a foster child, etc.

**Family households** have 2 or more people who are related by birth, marriage, or adoption. While we think of family households as having children, a married couple without children still meets the definition of a family household.

**Children under 18 years old** can also be counted in different ways. This issue of Kentucky: By The Numbers provides the number of family households with their <u>own children</u> – those who are related to the householder by birth, marriage (stepchild), or adoption.

For more information on data from the 2010 Decennial Census, see the publication: *The 2010 Census: New Decade, New Data* on the Kentucky: By The Numbers website.

The Kentucky: By the Numbers Data Series provides county profiles developed to support local decision making. The entire series is available at http://www.ca.uky.edu/snarl.

	<b>County</b>	<u>State</u>
Total Number of Households	15,321	1,719,965
Total Number of Households with Individuals under 18 years old Percent of all Households that have Individuals under 18 years old	5,548 36.2%	560,330 32.6%
Total Number of Nonfamily Households	4,014	570,060
Householder Lives Alone	3,241	473,447
Total Number of Family Households	11,307	1,149,905
Family Households with own children under 18 years old	4,982	492,953
Husband-Wife with own children under 18 years old	3,494	329,086
Percent of Family Households with own children that are Husband-Wife with own children under 18 years old	70.1%	66.8%
Single Householder (no spouse present) with own children under 18 years old	1,488	163,867
Percent of Family Households with own children that are Single Householder (no spouse present) with own children under 18 years old	29.9%	33.2%

These data are from the **2010 Census**.

Additional data are available at the U.S. Census Bureau's NEW American FactFinder Website

http://factfinder2.census.gov

or at the Kentucky State Data Center

http://ksdc.louisville.edu/

Kentucky: By The Numbers is a program in the Department of Community and Leadership Development and the Kentucky Cooperative Extension Service at the University of Kentucky. For more information contact your local Cooperative Extension office or Dr. Julie N. Zimmerman. Associate Professor, Rural Sociology. Department of Community and Leadership Development, 500 Garrigus Building, University of Kentucky, Lexington, KY 40546-0215. email: jzimm@email.uky.edu.

## Simpson County



Department of Community and Leadership Development University of Kentucky

By The Number

Kentucky

Julie N. Zimmerman September, 2011

Living arrangements and families come in all shapes and sizes. Because of this, counting them can be complicated. To help in understanding the differences, it is important to know what is being counted and what is not being counted.

A Household includes all people "who occupy a housing unit as their usual place of residence."

**Nonfamily households** are those households where either someone is living alone or they live with people to whom they are not related. Some examples include: roommates, same sex couples without children (even if they are legally married in their state of residence), unmarried couples without children, a single householder with unrelated children such as a foster child, etc.

**Family households** have 2 or more people who are related by birth, marriage, or adoption. While we think of family households as having children, a married couple without children still meets the definition of a family household.

**Children under 18 years old** can also be counted in different ways. This issue of Kentucky: By The Numbers provides the number of family households with their **<u>own</u> children** – those who are related to the householder by birth, marriage (stepchild), or adoption.

For more information on data from the 2010 Decennial Census, see the publication: <u>The 2010 Census: New Decade, New Data</u> on the Kentucky: By The Numbers website.

The Kentucky: By the Numbers Data Series provides county profiles developed to support local decision making. The entire series is available at http://www.ca.uky.edu/snarl.

	<b>County</b>	<u>State</u>
Total Number of Households	6,753	1,719,965
Total Number of Households with Individuals under 18 years old Percent of all Households that have Individuals under 18 years old	2,316 34.3%	560,330 32.6%
Total Number of Nonfamily Households	2,020	570,060
Householder Lives Alone	1,708	473,447
Total Number of Family Households	4,733	1,149,905
Family Households with own children under 18 years old	2,016	492,953
Husband-Wife with own children under 18 years old	1,343	329,086
Percent of Family Households with own children that are Husband-Wife with own children under 18 years old	66.6%	66.8%
Single Householder (no spouse present) with own children under 18 years old	673	163,867
Percent of Family Households with own children that are Single Householder (no spouse present) with own children under 18 years old	33.4%	33.2%

These data are from the **2010 Census**.

Additional data are available at the U.S. Census Bureau's NEW American FactFinder Website

http://factfinder2.census.gov

or at the Kentucky State Data Center

http://ksdc.louisville.edu/

Kentucky: By The Numbers is a program in the Department of Community and Leadership Development and the Kentucky Cooperative Extension Service at the University of Kentucky. For more information contact your local Cooperative Extension office or Dr. Julie N. Zimmerman. Associate Professor, Rural Sociology. Department of Community and Leadership Development, 500 Garrigus Building, University of Kentucky, Lexington, KY 40546-0215. email: jzimm@email.uky.edu.

## Spencer County

Department of Community and Leadership Development University of Kentucky

By The Number

Kentucky

Julie N. Zimmerman September, 2011



Living arrangements and families come in all shapes and sizes. Because of this, counting them can be complicated. To help in understanding the differences, it is important to know what is being counted and what is not being counted.

A Household includes all people "who occupy a housing unit as their usual place of residence."

**Nonfamily households** are those households where either someone is living alone or they live with people to whom they are not related. Some examples include: roommates, same sex couples without children (even if they are legally married in their state of residence), unmarried couples without children, a single householder with unrelated children such as a foster child, etc.

**Family households** have 2 or more people who are related by birth, marriage, or adoption. While we think of family households as having children, a married couple without children still meets the definition of a family household.

**Children under 18 years old** can also be counted in different ways. This issue of Kentucky: By The Numbers provides the number of family households with their <u>own children</u> – those who are related to the householder by birth, marriage (stepchild), or adoption.

For more information on data from the 2010 Decennial Census, see the publication: *The 2010 Census: New Decade, New Data* on the Kentucky: By The Numbers website.

The Kentucky: By the Numbers Data Series provides county profiles developed to support local decision making. The entire series is available at http://www.ca.uky.edu/snarl.

	<b>County</b>	<u>State</u>
Total Number of Households	6,165	1,719,965
Total Number of Households with Individuals under 18 years old Percent of all Households that have Individuals under 18 years old	2,402 39.0%	560,330 32.6%
Total Number of Nonfamily Households	1,267	570,060
Householder Lives Alone	985	473,447
Total Number of Family Households	4,898	1,149,905
Family Households with own children under 18 years old	2,142	492,953
Husband-Wife with own children under 18 years old	1,715	329,086
Percent of Family Households with own children that are Husband-Wife with own children under 18 years old	80.1%	66.8%
Single Householder (no spouse present) with own children under 18 years old	427	163,867
Percent of Family Households with own children that are Single Householder (no spouse present) with own children under 18 years old	19.9%	33.2%

These data are from the **2010 Census**.

Additional data are available at the U.S. Census Bureau's NEW American FactFinder Website

http://factfinder2.census.gov

or at the Kentucky State Data Center

http://ksdc.louisville.edu/

Kentucky: By The Numbers is a program in the Department of Community and Leadership Development and the Kentucky Cooperative Extension Service at the University of Kentucky. For more information contact your local Cooperative Extension office or Dr. Julie N. Zimmerman. Associate Professor, Rural Sociology. Department of Community and Leadership Development, 500 Garrigus Building, University of Kentucky, Lexington, KY 40546-0215. email: jzimm@email.uky.edu.

#### Taylor County

Department of Community and Leadership Development University of Kentucky

By The Number

Kentucky

Julie N. Zimmerman September, 2011



Living arrangements and families come in all shapes and sizes. Because of this, counting them can be complicated. To help in understanding the differences, it is important to know what is being counted and what is not being counted.

A Household includes all people "who occupy a housing unit as their usual place of residence."

**Nonfamily households** are those households where either someone is living alone or they live with people to whom they are not related. Some examples include: roommates, same sex couples without children (even if they are legally married in their state of residence), unmarried couples without children, a single householder with unrelated children such as a foster child, etc.

**Family households** have 2 or more people who are related by birth, marriage, or adoption. While we think of family households as having children, a married couple without children still meets the definition of a family household.

**Children under 18 years old** can also be counted in different ways. This issue of Kentucky: By The Numbers provides the number of family households with their <u>own children</u> – those who are related to the householder by birth, marriage (stepchild), or adoption.

For more information on data from the 2010 Decennial Census, see the publication: *The 2010 Census: New Decade, New Data* on the Kentucky: By The Numbers website.

The Kentucky: By the Numbers Data Series provides county profiles developed to support local decision making. The entire series is available at http://www.ca.uky.edu/snarl.

	<u>County</u>	<u>State</u>
Total Number of Households	9,832	1,719,965
Total Number of Households with Individuals under 18 years old Percent of all Households that have Individuals under 18 years old	3,033 30.8%	560,330 32.6%
Total Number of Nonfamily Households	3,191	570,060
Householder Lives Alone	2,742	473,447
Total Number of Family Households	6,641	1,149,905
Family Households with own children under 18 years old	2,679	492,953
Husband-Wife with own children under 18 years old	1,811	329,086
Percent of Family Households with own children that are Husband-Wife with own children under 18 years old	67.6%	66.8%
Single Householder (no spouse present) with own children under 18 years old	868	163,867
Percent of Family Households with own children that are Single Householder (no spouse present) with own children under 18 years old	32.4%	33.2%

These data are from the **2010 Census**.

Additional data are available at the U.S. Census Bureau's NEW American FactFinder Website

http://factfinder2.census.gov

or at the Kentucky State Data Center

http://ksdc.louisville.edu/

Kentucky: By The Numbers is a program in the Department of Community and Leadership Development and the Kentucky Cooperative Extension Service at the University of Kentucky. For more information contact your local Cooperative Extension office or Dr. Julie N. Zimmerman. Associate Professor, Rural Sociology. Department of Community and Leadership Development, 500 Garrigus Building, University of Kentucky, Lexington, KY 40546-0215. email: jzimm@email.uky.edu.

#### Todd County

Department of Community and Leadership Development University of Kentucky

By The Number

Kentucky

Julie N. Zimmerman September, 2011



Living arrangements and families come in all shapes and sizes. Because of this, counting them can be complicated. To help in understanding the differences, it is important to know what is being counted and what is not being counted.

A Household includes all people "who occupy a housing unit as their usual place of residence."

**Nonfamily households** are those households where either someone is living alone or they live with people to whom they are not related. Some examples include: roommates, same sex couples without children (even if they are legally married in their state of residence), unmarried couples without children, a single householder with unrelated children such as a foster child, etc.

**Family households** have 2 or more people who are related by birth, marriage, or adoption. While we think of family households as having children, a married couple without children still meets the definition of a family household.

**Children under 18 years old** can also be counted in different ways. This issue of Kentucky: By The Numbers provides the number of family households with their **own children** – those who are related to the householder by birth, marriage (stepchild), or adoption.

For more information on data from the 2010 Decennial Census, see the publication: *The 2010 Census: New Decade, New Data* on the Kentucky: By The Numbers website.

The Kentucky: By the Numbers Data Series provides county profiles developed to support local decision making. The entire series is available at http://www.ca.uky.edu/snarl.

	<b>County</b>	<u>State</u>
Total Number of Households	4,647	1,719,965
Total Number of Households with Individuals under 18 years old Percent of all Households that have Individuals under 18 years old	1,673 36.0%	560,330 32.6%
Total Number of Nonfamily Households	1,293	570,060
Householder Lives Alone	1,129	473,447
Total Number of Family Households	3,354	1,149,905
Family Households with own children under 18 years old	1,459	492,953
Husband-Wife with own children under 18 years old	1,008	329,086
Percent of Family Households with own children that are Husband-Wife with own children under 18 years old	69.1%	66.8%
Single Householder (no spouse present) with own children under 18 years old	451	163,867
Percent of Family Households with own children that are Single Householder (no spouse present) with own children under 18 years old	30.9%	33.2%

These data are from the **2010 Census**.

Additional data are available at the U.S. Census Bureau's NEW American FactFinder Website

http://factfinder2.census.gov

or at the Kentucky State Data Center

http://ksdc.louisville.edu/

Kentucky: By The Numbers is a program in the Department of Community and Leadership Development and the Kentucky Cooperative Extension Service at the University of Kentucky. For more information contact your local Cooperative Extension office or Dr. Julie N. Zimmerman. Associate Professor, Rural Sociology. Department of Community and Leadership Development, 500 Garrigus Building, University of Kentucky, Lexington, KY 40546-0215. email: jzimm@email.uky.edu.

#### Trigg County

Department of Community and Leadership Development University of Kentucky

Kentucky

Julie N. Zimmerman September, 2011



Living arrangements and families come in all shapes and sizes. Because of this, counting them can be complicated. To help in understanding the differences, it is important to know what is being counted and what is not being counted.

A Household includes all people "who occupy a housing unit as their usual place of residence."

**Nonfamily households** are those households where either someone is living alone or they live with people to whom they are not related. Some examples include: roommates, same sex couples without children (even if they are legally married in their state of residence), unmarried couples without children, a single householder with unrelated children such as a foster child, etc.

**Family households** have 2 or more people who are related by birth, marriage, or adoption. While we think of family households as having children, a married couple without children still meets the definition of a family household.

**Children under 18 years old** can also be counted in different ways. This issue of Kentucky: By The Numbers provides the number of family households with their **own children** – those who are related to the householder by birth, marriage (stepchild), or adoption.

For more information on data from the 2010 Decennial Census, see the publication: *The 2010 Census: New Decade, New Data* on the Kentucky: By The Numbers website.

The Kentucky: By the Numbers Data Series provides county profiles developed to support local decision making. The entire series is available at http://www.ca.uky.edu/snarl.

	<b>County</b>	<u>State</u>
Total Number of Households	5,883	1,719,965
Total Number of Households with Individuals under 18 years old Percent of all Households that have Individuals under 18 years old	1,696 28.8%	560,330 32.6%
Total Number of Nonfamily Households	1,700	570,060
Householder Lives Alone	1,470	473,447
Total Number of Family Households	4,183	1,149,905
Family Households with own children under 18 years old	1,486	492,953
Husband-Wife with own children under 18 years old	1,001	329,086
Percent of Family Households with own children that are Husband-Wife with own children under 18 years old	67.4%	66.8%
Single Householder (no spouse present) with own children under 18 years old	485	163,867
Percent of Family Households with own children that are Single Householder (no spouse present) with own children under 18 years old	32.6%	33.2%

These data are from the **2010 Census**.

Additional data are available at the U.S. Census Bureau's NEW American FactFinder Website

#### http://factfinder2.census.gov

or at the Kentucky State Data Center

http://ksdc.louisville.edu/

Kentucky: By The Numbers is a program in the Department of Community and Leadership Development and the Kentucky Cooperative Extension Service at the University of Kentucky. For more information contact your local Cooperative Extension office or Dr. Julie N. Zimmerman. Associate Professor, Rural Sociology. Department of Community and Leadership Development, 500 Garrigus Building, University of Kentucky, Lexington, KY 40546-0215. email: jzimm@email.uky.edu.



## Trimble County



Julie N. Zimmerman September, 2011

Living arrangements and families come in all shapes and sizes. Because of this, counting them can be complicated. To help in understanding the differences, it is important to know what is being counted and what is not being counted.

A Household includes all people "who occupy a housing unit as their usual place of residence."

**Nonfamily households** are those households where either someone is living alone or they live with people to whom they are not related. Some examples include: roommates, same sex couples without children (even if they are legally married in their state of residence), unmarried couples without children, a single householder with unrelated children such as a foster child, etc.

**Family households** have 2 or more people who are related by birth, marriage, or adoption. While we think of family households as having children, a married couple without children still meets the definition of a family household.

**Children under 18 years old** can also be counted in different ways. This issue of Kentucky: By The Numbers provides the number of family households with their <u>own children</u> – those who are related to the householder by birth, marriage (stepchild), or adoption.

For more information on data from the 2010 Decennial Census, see the publication: *The 2010 Census: New Decade, New Data* on the Kentucky: By The Numbers website.

The Kentucky: By the Numbers Data Series provides county profiles developed to support local decision making. The entire series is available at http://www.ca.uky.edu/snarl.

	<b>County</b>	<u>State</u>
Total Number of Households	3,420	1,719,965
Total Number of Households with Individuals under 18 years old Percent of all Households that have Individuals under 18 years old	1,202 35.1%	560,330 32.6%
Total Number of Nonfamily Households	985	570,060
Householder Lives Alone	808	473,447
Total Number of Family Households	2,435	1,149,905
Family Households with own children under 18 years old	1,040	492,953
Husband-Wife with own children under 18 years old	740	329,086
Percent of Family Households with own children that are Husband-Wife with own children under 18 years old	71.2%	66.8%
Single Householder (no spouse present) with own children under 18 years old	300	163,867
Percent of Family Households with own children that are Single Householder (no spouse present) with own children under 18 years old	28.8%	33.2%

These data are from the **2010 Census**.

Additional data are available at the U.S. Census Bureau's <u>NEW</u> American FactFinder Website

http://factfinder2.census.gov

or at the Kentucky State Data Center

http://ksdc.louisville.edu/

Kentucky: By The Numbers is a program in the Department of Community and Leadership Development and the Kentucky Cooperative Extension Service at the University of Kentucky. For more information contact your local Cooperative Extension office or Dr. Julie N. Zimmerman. Associate Professor, Rural Sociology. Department of Community and Leadership Development, 500 Garrigus Building, University of Kentucky, Lexington, KY 40546-0215. email: jzimm@email.uky.edu.

#### Union County

Department of Community and Leadership Development University of Kentucky

By The Number

Kentucky

Julie N. Zimmerman September, 2011



Living arrangements and families come in all shapes and sizes. Because of this, counting them can be complicated. To help in understanding the differences, it is important to know what is being counted and what is not being counted.

A Household includes all people "who occupy a housing unit as their usual place of residence."

**Nonfamily households** are those households where either someone is living alone or they live with people to whom they are not related. Some examples include: roommates, same sex couples without children (even if they are legally married in their state of residence), unmarried couples without children, a single householder with unrelated children such as a foster child, etc.

**Family households** have 2 or more people who are related by birth, marriage, or adoption. While we think of family households as having children, a married couple without children still meets the definition of a family household.

**Children under 18 years old** can also be counted in different ways. This issue of Kentucky: By The Numbers provides the number of family households with their <u>own children</u> – those who are related to the householder by birth, marriage (stepchild), or adoption.

For more information on data from the 2010 Decennial Census, see the publication: *The 2010 Census: New Decade, New Data* on the Kentucky: By The Numbers website.

The Kentucky: By the Numbers Data Series provides county profiles developed to support local decision making. The entire series is available at http://www.ca.uky.edu/snarl.

	<b>County</b>	<u>State</u>
Total Number of Households	5,549	1,719,965
Total Number of Households with Individuals under 18 years old Percent of all Households that have Individuals under 18 years old	1,821 32.8%	560,330 32.6%
Total Number of Nonfamily Households	1,697	570,060
Householder Lives Alone	1,461	473,447
Total Number of Family Households	3,852	1,149,905
Family Households with own children under 18 years old	1,577	492,953
Husband-Wife with own children under 18 years old	1,081	329,086
Percent of Family Households with own children that are Husband-Wife with own children under 18 years old	68.5%	66.8%
Single Householder (no spouse present) with own children under 18 years old	496	163,867
Percent of Family Households with own children that are Single Householder (no spouse present) with own children under 18 years old	31.5%	33.2%

These data are from the **2010 Census**.

Additional data are available at the U.S. Census Bureau's NEW American FactFinder Website

http://factfinder2.census.gov

or at the Kentucky State Data Center

http://ksdc.louisville.edu/

Kentucky: By The Numbers is a program in the Department of Community and Leadership Development and the Kentucky Cooperative Extension Service at the University of Kentucky. For more information contact your local Cooperative Extension office or Dr. Julie N. Zimmerman. Associate Professor, Rural Sociology. Department of Community and Leadership Development, 500 Garrigus Building, University of Kentucky, Lexington, KY 40546-0215. email: jzimm@email.uky.edu.

#### Warren County

Department of Community and Leadership Development University of Kentucky

By The Number

Kentucky

Julie N. Zimmerman September, 2011



Living arrangements and families come in all shapes and sizes. Because of this, counting them can be complicated. To help in understanding the differences, it is important to know what is being counted and what is not being counted.

A Household includes all people "who occupy a housing unit as their usual place of residence."

**Nonfamily households** are those households where either someone is living alone or they live with people to whom they are not related. Some examples include: roommates, same sex couples without children (even if they are legally married in their state of residence), unmarried couples without children, a single householder with unrelated children such as a foster child, etc.

**Family households** have 2 or more people who are related by birth, marriage, or adoption. While we think of family households as having children, a married couple without children still meets the definition of a family household.

**Children under 18 years old** can also be counted in different ways. This issue of Kentucky: By The Numbers provides the number of family households with their <u>own children</u> – those who are related to the householder by birth, marriage (stepchild), or adoption.

For more information on data from the 2010 Decennial Census, see the publication: *The 2010 Census: New Decade, New Data* on the Kentucky: By The Numbers website.

The Kentucky: By the Numbers Data Series provides county profiles developed to support local decision making. The entire series is available at http://www.ca.uky.edu/snarl.

	<u>County</u>	<u>State</u>
Total Number of Households	43,674	1,719,965
Total Number of Households with Individuals under 18 years old Percent of all Households that have Individuals under 18 years old	14,094 32.3%	560,330 32.6%
Total Number of Nonfamily Households	15,912	570,060
Householder Lives Alone	12,079	473,447
Total Number of Family Households	27,762	1,149,905
Family Households with own children under 18 years old	12,691	492,953
Husband-Wife with own children under 18 years old	8,633	329,086
Percent of Family Households with own children that are Husband-Wife with own children under 18 years old	68.0%	66.8%
Single Householder (no spouse present) with own children under 18 years old	4,058	163,867
Percent of Family Households with own children that are Single Householder (no spouse present) with own children under 18 years old	32.0%	33.2%

These data are from the **2010 Census**.

Additional data are available at the U.S. Census Bureau's <u>NEW</u> American FactFinder Website

http://factfinder2.census.gov

or at the Kentucky State Data Center

http://ksdc.louisville.edu/

Kentucky: By The Numbers is a program in the Department of Community and Leadership Development and the Kentucky Cooperative Extension Service at the University of Kentucky. For more information contact your local Cooperative Extension office or Dr. Julie N. Zimmerman. Associate Professor, Rural Sociology. Department of Community and Leadership Development, 500 Garrigus Building, University of Kentucky, Lexington, KY 40546-0215. email: jzimm@email.uky.edu.



#### Department of Community and Leadership Development University of Kentucky

# ~ Households & Families ~

Washington County



COOPERATIVE EXTENSION

Julie N. Zimmerman September, 2011

Living arrangements and families come in all shapes and sizes. Because of this, counting them can be complicated. To help in understanding the differences, it is important to know what is being counted and what is not being counted.

A Household includes all people "who occupy a housing unit as their usual place of residence."

**Nonfamily households** are those households where either someone is living alone or they live with people to whom they are not related. Some examples include: roommates, same sex couples without children (even if they are legally married in their state of residence), unmarried couples without children, a single householder with unrelated children such as a foster child, etc.

**Family households** have 2 or more people who are related by birth, marriage, or adoption. While we think of family households as having children, a married couple without children still meets the definition of a family household.

**Children under 18 years old** can also be counted in different ways. This issue of Kentucky: By The Numbers provides the number of family households with their **<u>own</u> children** – those who are related to the householder by birth, marriage (stepchild), or adoption.

For more information on data from the 2010 Decennial Census, see the publication: <u>The 2010 Census: New Decade, New Data</u> on the Kentucky: By The Numbers website.

The Kentucky: By the Numbers Data Series provides county profiles developed to support local decision making. The entire series is available at http://www.ca.uky.edu/snarl.

	<b>County</b>	<u>State</u>
Total Number of Households	4,507	1,719,965
Total Number of Households with Individuals under 18 years old Percent of all Households that have Individuals under 18 years old	1,462 32.4%	560,330 32.6%
Total Number of Nonfamily Households	1,318	570,060
Householder Lives Alone	1,117	473,447
Total Number of Family Households	3,189	1,149,905
Family Households with own children under 18 years old	1,295	492,953
Husband-Wife with own children under 18 years old	940	329,086
Percent of Family Households with own children that are Husband-Wife with own children under 18 years old	72.6%	66.8%
Single Householder (no spouse present) with own children under 18 years old	355	163,867
Percent of Family Households with own children that are Single Householder (no spouse present) with own children under 18 years old	27.4%	33.2%

These data are from the **2010 Census**.

Additional data are available at the U.S. Census Bureau's NEW American FactFinder Website

#### http://factfinder2.census.gov

or at the Kentucky State Data Center

http://ksdc.louisville.edu/

Kentucky: By The Numbers is a program in the Department of Community and Leadership Development and the Kentucky Cooperative Extension Service at the University of Kentucky. For more information contact your local Cooperative Extension office or Dr. Julie N. Zimmerman. Associate Professor, Rural Sociology. Department of Community and Leadership Development, 500 Garrigus Building, University of Kentucky, Lexington, KY 40546-0215. email: jzimm@email.uky.edu.

#### Wayne County

Department of Community and Leadership Development University of Kentucky

Kentucky

Julie N. Zimmerman September, 2011



Living arrangements and families come in all shapes and sizes. Because of this, counting them can be complicated. To help in understanding the differences, it is important to know what is being counted and what is not being counted.

A Household includes all people "who occupy a housing unit as their usual place of residence."

**Nonfamily households** are those households where either someone is living alone or they live with people to whom they are not related. Some examples include: roommates, same sex couples without children (even if they are legally married in their state of residence), unmarried couples without children, a single householder with unrelated children such as a foster child, etc.

**Family households** have 2 or more people who are related by birth, marriage, or adoption. While we think of family households as having children, a married couple without children still meets the definition of a family household.

**Children under 18 years old** can also be counted in different ways. This issue of Kentucky: By The Numbers provides the number of family households with their <u>own children</u> – those who are related to the householder by birth, marriage (stepchild), or adoption.

For more information on data from the 2010 Decennial Census, see the publication: *The 2010 Census: New Decade, New Data* on the Kentucky: By The Numbers website.

The Kentucky: By the Numbers Data Series provides county profiles developed to support local decision making. The entire series is available at http://www.ca.uky.edu/snarl.

	<b>County</b>	<u>State</u>
Total Number of Households	8,646	1,719,965
Total Number of Households with Individuals under 18 years old Percent of all Households that have Individuals under 18 years old	2,651 30.7%	560,330 32.6%
Total Number of Nonfamily Households	2,733	570,060
Householder Lives Alone	2,397	473,447
Total Number of Family Households	5,913	1,149,905
Family Households with own children under 18 years old	2,282	492,953
Husband-Wife with own children under 18 years old	1,575	329,086
Percent of Family Households with own children that are Husband-Wife with own children under 18 years old	69.0%	66.8%
Single Householder (no spouse present) with own children under 18 years old	707	163,867
Percent of Family Households with own children that are Single Householder (no spouse present) with own children under 18 years old	31.0%	33.2%

These data are from the **2010 Census**.

Additional data are available at the U.S. Census Bureau's <u>NEW</u> American FactFinder Website

#### http://factfinder2.census.gov

or at the Kentucky State Data Center

http://ksdc.louisville.edu/

Kentucky: By The Numbers is a program in the Department of Community and Leadership Development and the Kentucky Cooperative Extension Service at the University of Kentucky. For more information contact your local Cooperative Extension office or Dr. Julie N. Zimmerman. Associate Professor, Rural Sociology. Department of Community and Leadership Development, 500 Garrigus Building, University of Kentucky, Lexington, KY 40546-0215. email: jzimm@email.uky.edu.

## Webster County



Department of Community and Leadership Development University of Kentucky

By The Number

Kentucky

Julie N. Zimmerman September, 2011

Living arrangements and families come in all shapes and sizes. Because of this, counting them can be complicated. To help in understanding the differences, it is important to know what is being counted and what is not being counted.

A Household includes all people "who occupy a housing unit as their usual place of residence."

**Nonfamily households** are those households where either someone is living alone or they live with people to whom they are not related. Some examples include: roommates, same sex couples without children (even if they are legally married in their state of residence), unmarried couples without children, a single householder with unrelated children such as a foster child, etc.

**Family households** have 2 or more people who are related by birth, marriage, or adoption. While we think of family households as having children, a married couple without children still meets the definition of a family household.

**Children under 18 years old** can also be counted in different ways. This issue of Kentucky: By The Numbers provides the number of family households with their **<u>own</u> children** – those who are related to the householder by birth, marriage (stepchild), or adoption.

For more information on data from the 2010 Decennial Census, see the publication: *The 2010 Census: New Decade, New Data* on the Kentucky: By The Numbers website.

The Kentucky: By the Numbers Data Series provides county profiles developed to support local decision making. The entire series is available at http://www.ca.uky.edu/snarl.

	<u>County</u>	<u>State</u>
Total Number of Households	5,272	1,719,965
Total Number of Households with Individuals under 18 years old Percent of all Households that have Individuals under 18 years old	1,714 32.5%	560,330 32.6%
Total Number of Nonfamily Households	1,556	570,060
Householder Lives Alone	1,341	473,447
Total Number of Family Households	3,716	1,149,905
Family Households with own children under 18 years old	1,433	492,953
Husband-Wife with own children under 18 years old	1,017	329,086
Percent of Family Households with own children that are Husband-Wife with own children under 18 years old	71.0%	66.8%
Single Householder (no spouse present) with own children under 18 years old	416	163,867
Percent of Family Households with own children that are Single Householder (no spouse present) with own children under 18 years old	29.0%	33.2%

These data are from the **2010 Census**.

Additional data are available at the U.S. Census Bureau's <u>NEW</u> American FactFinder Website

#### http://factfinder2.census.gov

or at the Kentucky State Data Center

http://ksdc.louisville.edu/

Kentucky: By The Numbers is a program in the Department of Community and Leadership Development and the Kentucky Cooperative Extension Service at the University of Kentucky. For more information contact your local Cooperative Extension office or Dr. Julie N. Zimmerman. Associate Professor, Rural Sociology. Department of Community and Leadership Development, 500 Garrigus Building, University of Kentucky, Lexington, KY 40546-0215. email: jzimm@email.uky.edu.



#### Whitley County



Kentucky

Julie N. Zimmerman September, 2011



Living arrangements and families come in all shapes and sizes. Because of this, counting them can be complicated. To help in understanding the differences, it is important to know what is being counted and what is not being counted.

A Household includes all people "who occupy a housing unit as their usual place of residence."

**Nonfamily households** are those households where either someone is living alone or they live with people to whom they are not related. Some examples include: roommates, same sex couples without children (even if they are legally married in their state of residence), unmarried couples without children, a single householder with unrelated children such as a foster child, etc.

**Family households** have 2 or more people who are related by birth, marriage, or adoption. While we think of family households as having children, a married couple without children still meets the definition of a family household.

**Children under 18 years old** can also be counted in different ways. This issue of Kentucky: By The Numbers provides the number of family households with their <u>own children</u> – those who are related to the householder by birth, marriage (stepchild), or adoption.

For more information on data from the 2010 Decennial Census, see the publication: *The 2010 Census: New Decade, New Data* on the Kentucky: By The Numbers website.

The Kentucky: By the Numbers Data Series provides county profiles developed to support local decision making. The entire series is available at http://www.ca.uky.edu/snarl.

	<b>County</b>	<u>State</u>
Total Number of Households	13,575	1,719,965
Total Number of Households with Individuals under 18 years old Percent of all Households that have Individuals under 18 years old	4,658 34.3%	560,330 32.6%
Total Number of Nonfamily Households	4,024	570,060
Householder Lives Alone	3,530	473,447
Total Number of Family Households	9,551	1,149,905
Family Households with own children under 18 years old	3,921	492,953
Husband-Wife with own children under 18 years old	2,553	329,086
Percent of Family Households with own children that are Husband-Wife with own children under 18 years old	65.1%	66.8%
Single Householder (no spouse present) with own children under 18 years old	1,368	163,867
Percent of Family Households with own children that are Single Householder (no spouse present) with own children under 18 years old	34.9%	33.2%

These data are from the **2010 Census**.

Additional data are available at the U.S. Census Bureau's <u>NEW</u> American FactFinder Website

http://factfinder2.census.gov

or at the Kentucky State Data Center

http://ksdc.louisville.edu/

Kentucky: By The Numbers is a program in the Department of Community and Leadership Development and the Kentucky Cooperative Extension Service at the University of Kentucky. For more information contact your local Cooperative Extension office or Dr. Julie N. Zimmerman. Associate Professor, Rural Sociology. Department of Community and Leadership Development, 500 Garrigus Building, University of Kentucky, Lexington, KY 40546-0215. email: jzimm@email.uky.edu.

#### Wolfe County

Department of Community and Leadership Development University of Kentucky

Kentucky

Julie N. Zimmerman September, 2011



Living arrangements and families come in all shapes and sizes. Because of this, counting them can be complicated. To help in understanding the differences, it is important to know what is being counted and what is not being counted.

A Household includes all people "who occupy a housing unit as their usual place of residence."

**Nonfamily households** are those households where either someone is living alone or they live with people to whom they are not related. Some examples include: roommates, same sex couples without children (even if they are legally married in their state of residence), unmarried couples without children, a single householder with unrelated children such as a foster child, etc.

**Family households** have 2 or more people who are related by birth, marriage, or adoption. While we think of family households as having children, a married couple without children still meets the definition of a family household.

**Children under 18 years old** can also be counted in different ways. This issue of Kentucky: By The Numbers provides the number of family households with their <u>own children</u> – those who are related to the householder by birth, marriage (stepchild), or adoption.

For more information on data from the 2010 Decennial Census, see the publication: *The 2010 Census: New Decade, New Data* on the Kentucky: By The Numbers website.

The Kentucky: By the Numbers Data Series provides county profiles developed to support local decision making. The entire series is available at http://www.ca.uky.edu/snarl.

	<b>County</b>	<u>State</u>
Total Number of Households	3,065	1,719,965
Total Number of Households with Individuals under 18 years old Percent of all Households that have Individuals under 18 years old	983 32.1%	560,330 32.6%
Total Number of Nonfamily Households	1,000	570,060
Householder Lives Alone	902	473,447
Total Number of Family Households	2,065	1,149,905
Family Households with own children under 18 years old	851	492,953
Husband-Wife with own children under 18 years old	551	329,086
Percent of Family Households with own children that are Husband-Wife with own children under 18 years old	64.7%	66.8%
Single Householder (no spouse present) with own children under 18 years old	300	163,867
Percent of Family Households with own children that are Single Householder (no spouse present) with own children under 18 years old	35.3%	33.2%

These data are from the **2010 Census**.

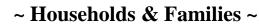
Additional data are available at the U.S. Census Bureau's NEW American FactFinder Website

http://factfinder2.census.gov

or at the Kentucky State Data Center

http://ksdc.louisville.edu/

Kentucky: By The Numbers is a program in the Department of Community and Leadership Development and the Kentucky Cooperative Extension Service at the University of Kentucky. For more information contact your local Cooperative Extension office or Dr. Julie N. Zimmerman. Associate Professor, Rural Sociology. Department of Community and Leadership Development, 500 Garrigus Building, University of Kentucky, Lexington, KY 40546-0215. email: jzimm@email.uky.edu.



## Woodford County



**a**, ,

Department of Community and Leadership Development University of Kentucky

By The Number

Kentucky

Julie N. Zimmerman September, 2011

Living arrangements and families come in all shapes and sizes. Because of this, counting them can be complicated. To help in understanding the differences, it is important to know what is being counted and what is not being counted.

A Household includes all people "who occupy a housing unit as their usual place of residence."

**Nonfamily households** are those households where either someone is living alone or they live with people to whom they are not related. Some examples include: roommates, same sex couples without children (even if they are legally married in their state of residence), unmarried couples without children, a single householder with unrelated children such as a foster child, etc.

**Family households** have 2 or more people who are related by birth, marriage, or adoption. While we think of family households as having children, a married couple without children still meets the definition of a family household.

**Children under 18 years old** can also be counted in different ways. This issue of Kentucky: By The Numbers provides the number of family households with their **own children** – those who are related to the householder by birth, marriage (stepchild), or adoption.

For more information on data from the 2010 Decennial Census, see the publication: <u>The 2010 Census: New Decade, New Data</u> on the Kentucky: By The Numbers website.

The Kentucky: By the Numbers Data Series provides county profiles developed to support local decision making. The entire series is available at http://www.ca.uky.edu/snarl.

	<u>County</u>	<u>State</u>
Total Number of Households	9,806	1,719,965
Total Number of Households with Individuals under 18 years old Percent of all Households that have Individuals under 18 years old	3,299 33.6%	560,330 32.6%
Total Number of Nonfamily Households	2,785	570,060
Householder Lives Alone	2,302	473,447
Total Number of Family Households	7,021	1,149,905
Family Households with own children under 18 years old	2,981	492,953
Husband-Wife with own children under 18 years old	2,162	329,086
Percent of Family Households with own children that are Husband-Wife with own children under 18 years old	72.5%	66.8%
Single Householder (no spouse present) with own children under 18 years old	819	163,867
Percent of Family Households with own children that are Single Householder (no spouse present) with own children under 18 years old	27.5%	33.2%

These data are from the **2010 Census**.

Additional data are available at the U.S. Census Bureau's NEW American FactFinder Website

#### http://factfinder2.census.gov

or at the Kentucky State Data Center

http://ksdc.louisville.edu/

Kentucky: By The Numbers is a program in the Department of Community and Leadership Development and the Kentucky Cooperative Extension Service at the University of Kentucky. For more information contact your local Cooperative Extension office or Dr. Julie N. Zimmerman. Associate Professor, Rural Sociology. Department of Community and Leadership Development, 500 Garrigus Building, University of Kentucky, Lexington, KY 40546-0215. email: jzimm@email.uky.edu.