Mason County

Department of Community and Leadership Development University of Kentucky

By The Number

Kentucky

Julie N. Zimmerman September, 2011



Living arrangements and families come in all shapes and sizes. Because of this, counting them can be complicated. To help in understanding the differences, it is important to know what is being counted and what is not being counted.

A Household includes all people "who occupy a housing unit as their usual place of residence."

Nonfamily households are those households where either someone is living alone or they live with people to whom they are not related. Some examples include: roommates, same sex couples without children (even if they are legally married in their state of residence), unmarried couples without children, a single householder with unrelated children such as a foster child, etc.

Family households have 2 or more people who are related by birth, marriage, or adoption. While we think of family households as having children, a married couple without children still meets the definition of a family household.

Children under 18 years old can also be counted in different ways. This issue of Kentucky: By The Numbers provides the number of family households with their **own children** – those who are related to the householder by birth, marriage (stepchild), or adoption.

For more information on data from the 2010 Decennial Census, see the publication: *The 2010 Census: New Decade, New Data* on the Kentucky: By The Numbers website.

The Kentucky: By the Numbers Data Series provides county profiles developed to support local decision making. The entire series is available at http://www.ca.uky.edu/snarl.

| | County | <u>State</u> |
|---|----------------|------------------|
| Total Number of Households | 7,031 | 1,719,965 |
| Total Number of Households with Individuals under 18 years old Percent of all Households that have Individuals under 18 years old | 2,320 33.0% | 560,330 32.6% |
| Total Number of Nonfamily Households | 2,240 | 570,060 |
| Householder Lives Alone | 1,950 | 473,447 |
| Total Number of Family Households | 4,791 | 1,149,905 |
| Family Households with own children under 18 years old | 2,050 | 492,953 |
| Husband-Wife with own children under 18 years old | 1,299 | 329,086 |
| Percent of Family Households with own children that are Husband-Wife with own children under 18 years old | 63.4% | 66.8% |
| Single Householder (no spouse present) with own children under 18 years old | 751 | 163,867 |
| Percent of Family Households with own children that are Single Householder (no spouse present) with own children under 18 years old | 36.6% | 33.2% |

These data are from the **2010 Census**.

Additional data are available at the U.S. Census Bureau's NEW American FactFinder Website

http://factfinder2.census.gov

or at the Kentucky State Data Center

http://ksdc.louisville.edu/

Kentucky: By The Numbers is a program in the Department of Community and Leadership Development and the Kentucky Cooperative Extension Service at the University of Kentucky. For more information contact your local Cooperative Extension office or Dr. Julie N. Zimmerman. Associate Professor, Rural Sociology. Department of Community and Leadership Development, 500 Garrigus Building, University of Kentucky, Lexington, KY 40546-0215. email: jzimm@email.uky.edu.

Meade County

Department of Community and Leadership Development University of Kentucky

By The Number

Kentucky

Julie N. Zimmerman September, 2011



Living arrangements and families come in all shapes and sizes. Because of this, counting them can be complicated. To help in understanding the differences, it is important to know what is being counted and what is not being counted.

A Household includes all people "who occupy a housing unit as their usual place of residence."

Nonfamily households are those households where either someone is living alone or they live with people to whom they are not related. Some examples include: roommates, same sex couples without children (even if they are legally married in their state of residence), unmarried couples without children, a single householder with unrelated children such as a foster child, etc.

Family households have 2 or more people who are related by birth, marriage, or adoption. While we think of family households as having children, a married couple without children still meets the definition of a family household.

Children under 18 years old can also be counted in different ways. This issue of Kentucky: By The Numbers provides the number of family households with their **own children** – those who are related to the householder by birth, marriage (stepchild), or adoption.

For more information on data from the 2010 Decennial Census, see the publication: *The 2010 Census: New Decade, New Data* on the Kentucky: By The Numbers website.

The Kentucky: By the Numbers Data Series provides county profiles developed to support local decision making. The entire series is available at http://www.ca.uky.edu/snarl.

| | <u>County</u> | <u>State</u> |
|---|----------------|------------------|
| Total Number of Households | 10,471 | 1,719,965 |
| Total Number of Households with Individuals under 18 years old Percent of all Households that have Individuals under 18 years old | 4,107 39.2% | 560,330 32.6% |
| Total Number of Nonfamily Households | 2,620 | 570,060 |
| Householder Lives Alone | 2,174 | 473,447 |
| Total Number of Family Households | 7,851 | 1,149,905 |
| Family Households with own children under 18 years old | 3,605 | 492,953 |
| Husband-Wife with own children under 18 years old | 2,637 | 329,086 |
| Percent of Family Households with own children that are Husband-Wife with own children under 18 years old | 73.1% | 66.8% |
| Single Householder (no spouse present) with own children under 18 years old | 968 | 163,867 |
| Percent of Family Households with own children that are Single Householder (no spouse present) with own children under 18 years old | 26.9% | 33.2% |

These data are from the **2010 Census**.

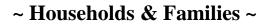
Additional data are available at the U.S. Census Bureau's NEW American FactFinder Website

http://factfinder2.census.gov

or at the Kentucky State Data Center

http://ksdc.louisville.edu/

Kentucky: By The Numbers is a program in the Department of Community and Leadership Development and the Kentucky Cooperative Extension Service at the University of Kentucky. For more information contact your local Cooperative Extension office or Dr. Julie N. Zimmerman. Associate Professor, Rural Sociology. Department of Community and Leadership Development, 500 Garrigus Building, University of Kentucky, Lexington, KY 40546-0215. email: jzimm@email.uky.edu.



Menifee County



Kentucky

By The Number

Department of Community and

Leadership Development

University of Kentucky

Julie N. Zimmerman September, 2011

Living arrangements and families come in all shapes and sizes. Because of this, counting them can be complicated. To help in understanding the differences, it is important to know what is being counted and what is not being counted.

A Household includes all people "who occupy a housing unit as their usual place of residence."

Nonfamily households are those households where either someone is living alone or they live with people to whom they are not related. Some examples include: roommates, same sex couples without children (even if they are legally married in their state of residence), unmarried couples without children, a single householder with unrelated children such as a foster child, etc.

Family households have 2 or more people who are related by birth, marriage, or adoption. While we think of family households as having children, a married couple without children still meets the definition of a family household.

Children under 18 years old can also be counted in different ways. This issue of Kentucky: By The Numbers provides the number of family households with their **<u>own</u> children** – those who are related to the householder by birth, marriage (stepchild), or adoption.

For more information on data from the 2010 Decennial Census, see the publication: <u>The 2010 Census: New Decade, New Data</u> on the Kentucky: By The Numbers website.

The Kentucky: By the Numbers Data Series provides county profiles developed to support local decision making. The entire series is available at http://www.ca.uky.edu/snarl.

| | County | <u>State</u> |
|---|---------------|------------------|
| Total Number of Households | 2,440 | 1,719,965 |
| Total Number of Households with Individuals under 18 years old Percent of all Households that have Individuals under 18 years old | 777 31.8% | 560,330 32.6% |
| Total Number of Nonfamily Households | 716 | 570,060 |
| Householder Lives Alone | 625 | 473,447 |
| Total Number of Family Households | 1,724 | 1,149,905 |
| Family Households with own children under 18 years old | 634 | 492,953 |
| Husband-Wife with own children under 18 years old | 454 | 329,086 |
| Percent of Family Households with own children that are Husband-Wife with own children under 18 years old | 71.6% | 66.8% |
| Single Householder (no spouse present) with own children under 18 years old | 180 | 163,867 |
| Percent of Family Households with own children that are Single Householder (no spouse present) with own children under 18 years old | 28.4% | 33.2% |

These data are from the **2010 Census**.

Additional data are available at the U.S. Census Bureau's <u>NEW</u> American FactFinder Website

http://factfinder2.census.gov

or at the Kentucky State Data Center

http://ksdc.louisville.edu/

Kentucky: By The Numbers is a program in the Department of Community and Leadership Development and the Kentucky Cooperative Extension Service at the University of Kentucky. For more information contact your local Cooperative Extension office or Dr. Julie N. Zimmerman. Associate Professor, Rural Sociology. Department of Community and Leadership Development, 500 Garrigus Building, University of Kentucky, Lexington, KY 40546-0215. email: jzimm@email.uky.edu.

Mercer County

Department of Community and Leadership Development University of Kentucky

By The Number

Kentucky

Julie N. Zimmerman September, 2011



Living arrangements and families come in all shapes and sizes. Because of this, counting them can be complicated. To help in understanding the differences, it is important to know what is being counted and what is not being counted.

A Household includes all people "who occupy a housing unit as their usual place of residence."

Nonfamily households are those households where either someone is living alone or they live with people to whom they are not related. Some examples include: roommates, same sex couples without children (even if they are legally married in their state of residence), unmarried couples without children, a single householder with unrelated children such as a foster child, etc.

Family households have 2 or more people who are related by birth, marriage, or adoption. While we think of family households as having children, a married couple without children still meets the definition of a family household.

Children under 18 years old can also be counted in different ways. This issue of Kentucky: By The Numbers provides the number of family households with their <u>own children</u> – those who are related to the householder by birth, marriage (stepchild), or adoption.

For more information on data from the 2010 Decennial Census, see the publication: *The 2010 Census: New Decade, New Data* on the Kentucky: By The Numbers website.

The Kentucky: By the Numbers Data Series provides county profiles developed to support local decision making. The entire series is available at http://www.ca.uky.edu/snarl.

| | <u>County</u> | <u>State</u> |
|---|----------------|------------------|
| Total Number of Households | 8,682 | 1,719,965 |
| Total Number of Households with Individuals under 18 years old Percent of all Households that have Individuals under 18 years old | 2,850 32.8% | 560,330 32.6% |
| Total Number of Nonfamily Households | 2,629 | 570,060 |
| Householder Lives Alone | 2,268 | 473,447 |
| Total Number of Family Households | 6,053 | 1,149,905 |
| Family Households with own children under 18 years old | 2,467 | 492,953 |
| Husband-Wife with own children under 18 years old | 1,733 | 329,086 |
| Percent of Family Households with own children that are Husband-Wife with own children under 18 years old | 70.2% | 66.8% |
| Single Householder (no spouse present) with own children under 18 years old | 734 | 163,867 |
| Percent of Family Households with own children that are Single Householder (no spouse present) with own children under 18 years old | 29.8% | 33.2% |

These data are from the **2010 Census**.

Additional data are available at the U.S. Census Bureau's NEW American FactFinder Website

http://factfinder2.census.gov

or at the Kentucky State Data Center

http://ksdc.louisville.edu/

Kentucky: By The Numbers is a program in the Department of Community and Leadership Development and the Kentucky Cooperative Extension Service at the University of Kentucky. For more information contact your local Cooperative Extension office or Dr. Julie N. Zimmerman. Associate Professor, Rural Sociology. Department of Community and Leadership Development, 500 Garrigus Building, University of Kentucky, Lexington, KY 40546-0215. email: jzimm@email.uky.edu.



Metcalfe County



Department of Community and Leadership Development University of Kentucky

By The Number

Kentucky

Julie N. Zimmerman September, 2011

Living arrangements and families come in all shapes and sizes. Because of this, counting them can be complicated. To help in understanding the differences, it is important to know what is being counted and what is not being counted.

A Household includes all people "who occupy a housing unit as their usual place of residence."

Nonfamily households are those households where either someone is living alone or they live with people to whom they are not related. Some examples include: roommates, same sex couples without children (even if they are legally married in their state of residence), unmarried couples without children, a single householder with unrelated children such as a foster child, etc.

Family households have 2 or more people who are related by birth, marriage, or adoption. While we think of family households as having children, a married couple without children still meets the definition of a family household.

Children under 18 years old can also be counted in different ways. This issue of Kentucky: By The Numbers provides the number of family households with their **<u>own</u> children** – those who are related to the householder by birth, marriage (stepchild), or adoption.

For more information on data from the 2010 Decennial Census, see the publication: *The 2010 Census: New Decade, New Data* on the Kentucky: By The Numbers website.

The Kentucky: By the Numbers Data Series provides county profiles developed to support local decision making. The entire series is available at http://www.ca.uky.edu/snarl.

| | County | <u>State</u> |
|---|----------------|------------------|
| Total Number of Households | 4,055 | 1,719,965 |
| Total Number of Households with Individuals under 18 years old Percent of all Households that have Individuals under 18 years old | 1,302 32.1% | 560,330 32.6% |
| Total Number of Nonfamily Households | 1,253 | 570,060 |
| Householder Lives Alone | 1,087 | 473,447 |
| Total Number of Family Households | 2,802 | 1,149,905 |
| Family Households with own children under 18 years old | 1,142 | 492,953 |
| Husband-Wife with own children under 18 years old | 812 | 329,086 |
| Percent of Family Households with own children that are Husband-Wife with own children under 18 years old | 71.1% | 66.8% |
| Single Householder (no spouse present) with own children under 18 years old | 330 | 163,867 |
| Percent of Family Households with own children that are Single Householder (no spouse present) with own children under 18 years old | 28.9% | 33.2% |

These data are from the **2010 Census**.

Additional data are available at the U.S. Census Bureau's NEW American FactFinder Website

http://factfinder2.census.gov

or at the Kentucky State Data Center

http://ksdc.louisville.edu/

Kentucky: By The Numbers is a program in the Department of Community and Leadership Development and the Kentucky Cooperative Extension Service at the University of Kentucky. For more information contact your local Cooperative Extension office or Dr. Julie N. Zimmerman. Associate Professor, Rural Sociology. Department of Community and Leadership Development, 500 Garrigus Building, University of Kentucky, Lexington, KY 40546-0215. email: jzimm@email.uky.edu.



Monroe County



Kentucky

Julie N. Zimmerman September, 2011



Living arrangements and families come in all shapes and sizes. Because of this, counting them can be complicated. To help in understanding the differences, it is important to know what is being counted and what is not being counted.

A Household includes all people "who occupy a housing unit as their usual place of residence."

Nonfamily households are those households where either someone is living alone or they live with people to whom they are not related. Some examples include: roommates, same sex couples without children (even if they are legally married in their state of residence), unmarried couples without children, a single householder with unrelated children such as a foster child, etc.

Family households have 2 or more people who are related by birth, marriage, or adoption. While we think of family households as having children, a married couple without children still meets the definition of a family household.

Children under 18 years old can also be counted in different ways. This issue of Kentucky: By The Numbers provides the number of family households with their <u>own children</u> – those who are related to the householder by birth, marriage (stepchild), or adoption.

For more information on data from the 2010 Decennial Census, see the publication: *The 2010 Census: New Decade, New Data* on the Kentucky: By The Numbers website.

The Kentucky: By the Numbers Data Series provides county profiles developed to support local decision making. The entire series is available at http://www.ca.uky.edu/snarl.

| | County | <u>State</u> |
|---|----------------|------------------|
| Total Number of Households | 4,509 | 1,719,965 |
| Total Number of Households with Individuals under 18 years old Percent of all Households that have Individuals under 18 years old | 1,397 31.0% | 560,330 32.6% |
| Total Number of Nonfamily Households | 1,507 | 570,060 |
| Householder Lives Alone | 1,343 | 473,447 |
| Total Number of Family Households | 3,002 | 1,149,905 |
| Family Households with own children under 18 years old | 1,203 | 492,953 |
| Husband-Wife with own children under 18 years old | 826 | 329,086 |
| Percent of Family Households with own children that are Husband-Wife with own children under 18 years old | 68.7% | 66.8% |
| Single Householder (no spouse present) with own children under 18 years old | 377 | 163,867 |
| Percent of Family Households with own children that are Single Householder (no spouse present) with own children under 18 years old | 31.3% | 33.2% |

These data are from the **2010 Census**.

Additional data are available at the U.S. Census Bureau's NEW American FactFinder Website

http://factfinder2.census.gov

or at the Kentucky State Data Center

http://ksdc.louisville.edu/

Kentucky: By The Numbers is a program in the Department of Community and Leadership Development and the Kentucky Cooperative Extension Service at the University of Kentucky. For more information contact your local Cooperative Extension office or Dr. Julie N. Zimmerman. Associate Professor, Rural Sociology. Department of Community and Leadership Development, 500 Garrigus Building, University of Kentucky, Lexington, KY 40546-0215. email: jzimm@email.uky.edu.



Montgomery County

EXTENSION SERVICE UNIVERSITY OF KENTUCKY College of Agriculture

COOPERATIVE

Julie N. Zimmerman September, 2011

Living arrangements and families come in all shapes and sizes. Because of this, counting them can be complicated. To help in understanding the differences, it is important to know what is being counted and what is not being counted.

A Household includes all people "who occupy a housing unit as their usual place of residence."

Nonfamily households are those households where either someone is living alone or they live with people to whom they are not related. Some examples include: roommates, same sex couples without children (even if they are legally married in their state of residence), unmarried couples without children, a single householder with unrelated children such as a foster child, etc.

Family households have 2 or more people who are related by birth, marriage, or adoption. While we think of family households as having children, a married couple without children still meets the definition of a family household.

Children under 18 years old can also be counted in different ways. This issue of Kentucky: By The Numbers provides the number of family households with their **own children** – those who are related to the householder by birth, marriage (stepchild), or adoption.

For more information on data from the 2010 Decennial Census, see the publication: *The 2010 Census: New Decade, New Data* on the Kentucky: By The Numbers website.

The Kentucky: By the Numbers Data Series provides county profiles developed to support local decision making. The entire series is available at http://www.ca.uky.edu/snarl.

| | <u>County</u> | <u>State</u> |
|---|----------------|------------------|
| Total Number of Households | 10,435 | 1,719,965 |
| Total Number of Households with Individuals under 18 years old Percent of all Households that have Individuals under 18 years old | 3,657 35.0% | 560,330 32.6% |
| Total Number of Nonfamily Households | 3,171 | 570,060 |
| Householder Lives Alone | 2,623 | 473,447 |
| Total Number of Family Households | 7,264 | 1,149,905 |
| Family Households with own children under 18 years old | 3,113 | 492,953 |
| Husband-Wife with own children under 18 years old | 2,081 | 329,086 |
| Percent of Family Households with own children that are Husband-Wife with own children under 18 years old | 66.8% | 66.8% |
| Single Householder (no spouse present) with own children under 18 years old | 1,032 | 163,867 |
| Percent of Family Households with own children that are Single Householder (no spouse present) with own children under 18 years old | 33.2% | 33.2% |

These data are from the **2010 Census**.

Additional data are available at the U.S. Census Bureau's NEW American FactFinder Website

http://factfinder2.census.gov

or at the Kentucky State Data Center

http://ksdc.louisville.edu/

Kentucky: By The Numbers is a program in the Department of Community and Leadership Development and the Kentucky Cooperative Extension Service at the University of Kentucky. For more information contact your local Cooperative Extension office or Dr. Julie N. Zimmerman. Associate Professor, Rural Sociology. Department of Community and Leadership Development, 500 Garrigus Building, University of Kentucky, Lexington, KY 40546-0215. email: jzimm@email.uky.edu.



Morgan County

Department of Community and Leadership Development University of Kentucky

By The Number

Kentucky

Julie N. Zimmerman September, 2011



Living arrangements and families come in all shapes and sizes. Because of this, counting them can be complicated. To help in understanding the differences, it is important to know what is being counted and what is not being counted.

A Household includes all people "who occupy a housing unit as their usual place of residence."

Nonfamily households are those households where either someone is living alone or they live with people to whom they are not related. Some examples include: roommates, same sex couples without children (even if they are legally married in their state of residence), unmarried couples without children, a single householder with unrelated children such as a foster child, etc.

Family households have 2 or more people who are related by birth, marriage, or adoption. While we think of family households as having children, a married couple without children still meets the definition of a family household.

Children under 18 years old can also be counted in different ways. This issue of Kentucky: By The Numbers provides the number of family households with their <u>own children</u> – those who are related to the householder by birth, marriage (stepchild), or adoption.

For more information on data from the 2010 Decennial Census, see the publication: *The 2010 Census: New Decade, New Data* on the Kentucky: By The Numbers website.

The Kentucky: By the Numbers Data Series provides county profiles developed to support local decision making. The entire series is available at http://www.ca.uky.edu/snarl.

| | County | <u>State</u> |
|---|----------------|------------------|
| Total Number of Households | 4,860 | 1,719,965 |
| Total Number of Households with Individuals under 18 years old Percent of all Households that have Individuals under 18 years old | 1,578 32.5% | 560,330 32.6% |
| Total Number of Nonfamily Households | 1,363 | 570,060 |
| Householder Lives Alone | 1,197 | 473,447 |
| Total Number of Family Households | 3,497 | 1,149,905 |
| Family Households with own children under 18 years old | 1,382 | 492,953 |
| Husband-Wife with own children under 18 years old | 1,008 | 329,086 |
| Percent of Family Households with own children that are Husband-Wife with own children under 18 years old | 72.9% | 66.8% |
| Single Householder (no spouse present) with own children under 18 years old | 374 | 163,867 |
| Percent of Family Households with own children that are Single Householder (no spouse present) with own children under 18 years old | 27.1% | 33.2% |

These data are from the **2010 Census**.

Additional data are available at the U.S. Census Bureau's NEW American FactFinder Website

http://factfinder2.census.gov

or at the Kentucky State Data Center

http://ksdc.louisville.edu/

Kentucky: By The Numbers is a program in the Department of Community and Leadership Development and the Kentucky Cooperative Extension Service at the University of Kentucky. For more information contact your local Cooperative Extension office or Dr. Julie N. Zimmerman. Associate Professor, Rural Sociology. Department of Community and Leadership Development, 500 Garrigus Building, University of Kentucky, Lexington, KY 40546-0215. email: jzimm@email.uky.edu.



Muhlenberg County



Julie N. Zimmerman September, 2011

Living arrangements and families come in all shapes and sizes. Because of this, counting them can be complicated. To help in understanding the differences, it is important to know what is being counted and what is not being counted.

A Household includes all people "who occupy a housing unit as their usual place of residence."

Nonfamily households are those households where either someone is living alone or they live with people to whom they are not related. Some examples include: roommates, same sex couples without children (even if they are legally married in their state of residence), unmarried couples without children, a single householder with unrelated children such as a foster child, etc.

Family households have 2 or more people who are related by birth, marriage, or adoption. While we think of family households as having children, a married couple without children still meets the definition of a family household.

Children under 18 years old can also be counted in different ways. This issue of Kentucky: By The Numbers provides the number of family households with their <u>own</u> children – those who are related to the householder by birth, marriage (stepchild), or adoption.

For more information on data from the 2010 Decennial Census, see the publication: <u>The 2010 Census: New Decade, New Data</u> on the Kentucky: By The Numbers website.

The Kentucky: By the Numbers Data Series provides county profiles developed to support local decision making. The entire series is available at http://www.ca.uky.edu/snarl.

| | County | <u>State</u> |
|---|----------------|------------------|
| Total Number of Households | 12,052 | 1,719,965 |
| Total Number of Households with Individuals under 18 years old Percent of all Households that have Individuals under 18 years old | 3,823 31.7% | 560,330 32.6% |
| Total Number of Nonfamily Households | 3,471 | 570,060 |
| Householder Lives Alone | 3,006 | 473,447 |
| Total Number of Family Households | 8,581 | 1,149,905 |
| Family Households with own children under 18 years old | 3,248 | 492,953 |
| Husband-Wife with own children under 18 years old | 2,276 | 329,086 |
| Percent of Family Households with own children that are Husband-Wife with own children under 18 years old | 70.1% | 66.8% |
| Single Householder (no spouse present) with own children under 18 years old | 972 | 163,867 |
| Percent of Family Households with own children that are Single Householder (no spouse present) with own children under 18 years old | 29.9% | 33.2% |

These data are from the **2010 Census**.

Additional data are available at the U.S. Census Bureau's <u>NEW</u> American FactFinder Website

http://factfinder2.census.gov

or at the Kentucky State Data Center

http://ksdc.louisville.edu/

Kentucky: By The Numbers is a program in the Department of Community and Leadership Development and the Kentucky Cooperative Extension Service at the University of Kentucky. For more information contact your local Cooperative Extension office or Dr. Julie N. Zimmerman. Associate Professor, Rural Sociology. Department of Community and Leadership Development, 500 Garrigus Building, University of Kentucky, Lexington, KY 40546-0215. email: jzimm@email.uky.edu.

Nelson County

Department of Community and Leadership Development University of Kentucky

Kentucky

Julie N. Zimmerman September, 2011



Living arrangements and families come in all shapes and sizes. Because of this, counting them can be complicated. To help in understanding the differences, it is important to know what is being counted and what is not being counted.

A Household includes all people "who occupy a housing unit as their usual place of residence."

Nonfamily households are those households where either someone is living alone or they live with people to whom they are not related. Some examples include: roommates, same sex couples without children (even if they are legally married in their state of residence), unmarried couples without children, a single householder with unrelated children such as a foster child, etc.

Family households have 2 or more people who are related by birth, marriage, or adoption. While we think of family households as having children, a married couple without children still meets the definition of a family household.

Children under 18 years old can also be counted in different ways. This issue of Kentucky: By The Numbers provides the number of family households with their <u>own</u> children – those who are related to the householder by birth, marriage (stepchild), or adoption.

For more information on data from the 2010 Decennial Census, see the publication: *The 2010 Census: New Decade, New Data* on the Kentucky: By The Numbers website.

The Kentucky: By the Numbers Data Series provides county profiles developed to support local decision making. The entire series is available at http://www.ca.uky.edu/snarl.

| | County | <u>State</u> |
|---|----------------|------------------|
| Total Number of Households | 16,826 | 1,719,965 |
| Total Number of Households with Individuals under 18 years old Percent of all Households that have Individuals under 18 years old | 6,159 36.6% | 560,330 32.6% |
| Total Number of Nonfamily Households | 4,941 | 570,060 |
| Householder Lives Alone | 4,108 | 473,447 |
| Total Number of Family Households | 11,885 | 1,149,905 |
| Family Households with own children under 18 years old | 5,538 | 492,953 |
| Husband-Wife with own children under 18 years old | 3,595 | 329,086 |
| Percent of Family Households with own children that are Husband-Wife with own children under 18 years old | 64.9% | 66.8% |
| Single Householder (no spouse present) with own children under 18 years old | 1,943 | 163,867 |
| Percent of Family Households with own children that are Single Householder (no spouse present) with own children under 18 years old | 35.1% | 33.2% |

These data are from the **2010 Census**.

Additional data are available at the U.S. Census Bureau's NEW American FactFinder Website

http://factfinder2.census.gov

or at the Kentucky State Data Center

http://ksdc.louisville.edu/

Kentucky: By The Numbers is a program in the Department of Community and Leadership Development and the Kentucky Cooperative Extension Service at the University of Kentucky. For more information contact your local Cooperative Extension office or Dr. Julie N. Zimmerman. Associate Professor, Rural Sociology. Department of Community and Leadership Development, 500 Garrigus Building, University of Kentucky, Lexington, KY 40546-0215. email: jzimm@email.uky.edu.

Nicholas County



a, ,

Department of Community and Leadership Development University of Kentucky

By The Number

Kentucky

Julie N. Zimmerman September, 2011

Living arrangements and families come in all shapes and sizes. Because of this, counting them can be complicated. To help in understanding the differences, it is important to know what is being counted and what is not being counted.

A Household includes all people "who occupy a housing unit as their usual place of residence."

Nonfamily households are those households where either someone is living alone or they live with people to whom they are not related. Some examples include: roommates, same sex couples without children (even if they are legally married in their state of residence), unmarried couples without children, a single householder with unrelated children such as a foster child, etc.

Family households have 2 or more people who are related by birth, marriage, or adoption. While we think of family households as having children, a married couple without children still meets the definition of a family household.

Children under 18 years old can also be counted in different ways. This issue of Kentucky: By The Numbers provides the number of family households with their <u>own</u> children – those who are related to the householder by birth, marriage (stepchild), or adoption.

For more information on data from the 2010 Decennial Census, see the publication: *The 2010 Census: New Decade, New Data* on the Kentucky: By The Numbers website.

The Kentucky: By the Numbers Data Series provides county profiles developed to support local decision making. The entire series is available at http://www.ca.uky.edu/snarl.

| | <u>County</u> | <u>State</u> |
|---|---------------|------------------|
| Total Number of Households | 2,809 | 1,719,965 |
| Total Number of Households with Individuals under 18 years old Percent of all Households that have Individuals under 18 years old | 977 34.8% | 560,330 32.6% |
| Total Number of Nonfamily Households | 853 | 570,060 |
| Householder Lives Alone | 718 | 473,447 |
| Total Number of Family Households | 1,956 | 1,149,905 |
| Family Households with own children under 18 years old | 821 | 492,953 |
| Husband-Wife with own children under 18 years old | 556 | 329,086 |
| Percent of Family Households with own children that are Husband-Wife with own children under 18 years old | 67.7% | 66.8% |
| Single Householder (no spouse present) with own children under 18 years old | 265 | 163,867 |
| Percent of Family Households with own children that are Single Householder (no spouse present) with own children under 18 years old | 32.3% | 33.2% |

These data are from the **2010 Census**.

Additional data are available at the U.S. Census Bureau's NEW American FactFinder Website

http://factfinder2.census.gov

or at the Kentucky State Data Center

http://ksdc.louisville.edu/

Kentucky: By The Numbers is a program in the Department of Community and Leadership Development and the Kentucky Cooperative Extension Service at the University of Kentucky. For more information contact your local Cooperative Extension office or Dr. Julie N. Zimmerman. Associate Professor, Rural Sociology. Department of Community and Leadership Development, 500 Garrigus Building, University of Kentucky, Lexington, KY 40546-0215. email: jzimm@email.uky.edu.

Ohio County

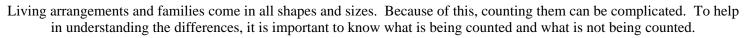
COOPERATIVE EXTENSION SERVICE UNIVERSITY OF KENTUCKY College of Agriculture

Department of Community and Leadership Development University of Kentucky

By The Number

Kentucky

Julie N. Zimmerman September, 2011



A Household includes all people "who occupy a housing unit as their usual place of residence."

Nonfamily households are those households where either someone is living alone or they live with people to whom they are not related. Some examples include: roommates, same sex couples without children (even if they are legally married in their state of residence), unmarried couples without children, a single householder with unrelated children such as a foster child, etc.

Family households have 2 or more people who are related by birth, marriage, or adoption. While we think of family households as having children, a married couple without children still meets the definition of a family household.

Children under 18 years old can also be counted in different ways. This issue of Kentucky: By The Numbers provides the number of family households with their **<u>own</u> children** – those who are related to the householder by birth, marriage (stepchild), or adoption.

For more information on data from the 2010 Decennial Census, see the publication: *The 2010 Census: New Decade, New Data* on the Kentucky: By The Numbers website.

The Kentucky: By the Numbers Data Series provides county profiles developed to support local decision making. The entire series is available at http://www.ca.uky.edu/snarl.

| | County | <u>State</u> |
|---|----------------|------------------|
| Total Number of Households | 9,176 | 1,719,965 |
| Total Number of Households with Individuals under 18 years old Percent of all Households that have Individuals under 18 years old | 3,132 34.1% | 560,330 32.6% |
| Total Number of Nonfamily Households | 2,581 | 570,060 |
| Householder Lives Alone | 2,202 | 473,447 |
| Total Number of Family Households | 6,595 | 1,149,905 |
| Family Households with own children under 18 years old | 2,702 | 492,953 |
| Husband-Wife with own children under 18 years old | 1,922 | 329,086 |
| Percent of Family Households with own children that are Husband-Wife with own children under 18 years old | 71.1% | 66.8% |
| Single Householder (no spouse present) with own children under 18 years old | 780 | 163,867 |
| Percent of Family Households with own children that are Single Householder (no spouse present) with own children under 18 years old | 28.9% | 33.2% |

These data are from the **2010 Census**.

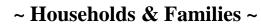
Additional data are available at the U.S. Census Bureau's <u>NEW</u> American FactFinder Website

http://factfinder2.census.gov

or at the Kentucky State Data Center

http://ksdc.louisville.edu/

Kentucky: By The Numbers is a program in the Department of Community and Leadership Development and the Kentucky Cooperative Extension Service at the University of Kentucky. For more information contact your local Cooperative Extension office or Dr. Julie N. Zimmerman. Associate Professor, Rural Sociology. Department of Community and Leadership Development, 500 Garrigus Building, University of Kentucky, Lexington, KY 40546-0215. email: jzimm@email.uky.edu.



Oldham County

Department of Community and Leadership Development University of Kentucky

By The Number

Kentucky

Julie N. Zimmerman September, 2011



Living arrangements and families come in all shapes and sizes. Because of this, counting them can be complicated. To help in understanding the differences, it is important to know what is being counted and what is not being counted.

A Household includes all people "who occupy a housing unit as their usual place of residence."

Nonfamily households are those households where either someone is living alone or they live with people to whom they are not related. Some examples include: roommates, same sex couples without children (even if they are legally married in their state of residence), unmarried couples without children, a single householder with unrelated children such as a foster child, etc.

Family households have 2 or more people who are related by birth, marriage, or adoption. While we think of family households as having children, a married couple without children still meets the definition of a family household.

Children under 18 years old can also be counted in different ways. This issue of Kentucky: By The Numbers provides the number of family households with their <u>own</u> children – those who are related to the householder by birth, marriage (stepchild), or adoption.

For more information on data from the 2010 Decennial Census, see the publication: *The 2010 Census: New Decade, New Data* on the Kentucky: By The Numbers website.

The Kentucky: By the Numbers Data Series provides county profiles developed to support local decision making. The entire series is available at http://www.ca.uky.edu/snarl.

| | <u>County</u> | <u>State</u> |
|---|----------------|------------------|
| Total Number of Households | 19,431 | 1,719,965 |
| Total Number of Households with Individuals under 18 years old Percent of all Households that have Individuals under 18 years old | 8,703 44.8% | 560,330 32.6% |
| Total Number of Nonfamily Households | 3,683 | 570,060 |
| Householder Lives Alone | 3,012 | 473,447 |
| Total Number of Family Households | 15,748 | 1,149,905 |
| Family Households with own children under 18 years old | 8,143 | 492,953 |
| Husband-Wife with own children under 18 years old | 6,561 | 329,086 |
| Percent of Family Households with own children that are Husband-Wife with own children under 18 years old | 80.6% | 66.8% |
| Single Householder (no spouse present) with own children under 18 years old | 1,582 | 163,867 |
| Percent of Family Households with own children that are Single Householder (no spouse present) with own children under 18 years old | 19.4% | 33.2% |

These data are from the **2010 Census**.

Additional data are available at the U.S. Census Bureau's NEW American FactFinder Website

http://factfinder2.census.gov

or at the Kentucky State Data Center

http://ksdc.louisville.edu/

Kentucky: By The Numbers is a program in the Department of Community and Leadership Development and the Kentucky Cooperative Extension Service at the University of Kentucky. For more information contact your local Cooperative Extension office or Dr. Julie N. Zimmerman. Associate Professor, Rural Sociology. Department of Community and Leadership Development, 500 Garrigus Building, University of Kentucky, Lexington, KY 40546-0215. email: jzimm@email.uky.edu.

Owen County

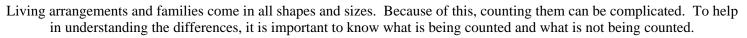
COOPERATIVE EXTENSION SERVICE UNIVERSITY OF KENTUCKY College of Agriculture

Department of Community and Leadership Development University of Kentucky

By The Number

Kentucky

Julie N. Zimmerman September, 2011



A Household includes all people "who occupy a housing unit as their usual place of residence."

Nonfamily households are those households where either someone is living alone or they live with people to whom they are not related. Some examples include: roommates, same sex couples without children (even if they are legally married in their state of residence), unmarried couples without children, a single householder with unrelated children such as a foster child, etc.

Family households have 2 or more people who are related by birth, marriage, or adoption. While we think of family households as having children, a married couple without children still meets the definition of a family household.

Children under 18 years old can also be counted in different ways. This issue of Kentucky: By The Numbers provides the number of family households with their **<u>own</u> children** – those who are related to the householder by birth, marriage (stepchild), or adoption.

For more information on data from the 2010 Decennial Census, see the publication: *The 2010 Census: New Decade, New Data* on the Kentucky: By The Numbers website.

The Kentucky: By the Numbers Data Series provides county profiles developed to support local decision making. The entire series is available at http://www.ca.uky.edu/snarl.

| | County | <u>State</u> |
|---|----------------|------------------|
| Total Number of Households | 4,296 | 1,719,965 |
| Total Number of Households with Individuals under 18 years old Percent of all Households that have Individuals under 18 years old | 1,422 33.1% | 560,330 32.6% |
| Total Number of Nonfamily Households | 1,273 | 570,060 |
| Householder Lives Alone | 1,087 | 473,447 |
| Total Number of Family Households | 3,023 | 1,149,905 |
| Family Households with own children under 18 years old | 1,239 | 492,953 |
| Husband-Wife with own children under 18 years old | 886 | 329,086 |
| Percent of Family Households with own children that are Husband-Wife with own children under 18 years old | 71.5% | 66.8% |
| Single Householder (no spouse present) with own children under 18 years old | 353 | 163,867 |
| Percent of Family Households with own children that are Single Householder (no spouse present) with own children under 18 years old | 28.5% | 33.2% |

These data are from the **2010 Census**.

Additional data are available at the U.S. Census Bureau's <u>NEW</u> American FactFinder Website

http://factfinder2.census.gov

or at the Kentucky State Data Center

http://ksdc.louisville.edu/

Kentucky: By The Numbers is a program in the Department of Community and Leadership Development and the Kentucky Cooperative Extension Service at the University of Kentucky. For more information contact your local Cooperative Extension office or Dr. Julie N. Zimmerman. Associate Professor, Rural Sociology. Department of Community and Leadership Development, 500 Garrigus Building, University of Kentucky, Lexington, KY 40546-0215. email: jzimm@email.uky.edu.



Owsley County

Department of Community and Leadership Development University of Kentucky

By The Number

Kentucky

Julie N. Zimmerman September, 2011



Living arrangements and families come in all shapes and sizes. Because of this, counting them can be complicated. To help in understanding the differences, it is important to know what is being counted and what is not being counted.

A Household includes all people "who occupy a housing unit as their usual place of residence."

Nonfamily households are those households where either someone is living alone or they live with people to whom they are not related. Some examples include: roommates, same sex couples without children (even if they are legally married in their state of residence), unmarried couples without children, a single householder with unrelated children such as a foster child, etc.

Family households have 2 or more people who are related by birth, marriage, or adoption. While we think of family households as having children, a married couple without children still meets the definition of a family household.

Children under 18 years old can also be counted in different ways. This issue of Kentucky: By The Numbers provides the number of family households with their <u>own</u> children – those who are related to the householder by birth, marriage (stepchild), or adoption.

For more information on data from the 2010 Decennial Census, see the publication: *The 2010 Census: New Decade, New Data* on the Kentucky: By The Numbers website.

The Kentucky: By the Numbers Data Series provides county profiles developed to support local decision making. The entire series is available at http://www.ca.uky.edu/snarl.

| | <u>County</u> | <u>State</u> |
|---|---------------|------------------|
| Total Number of Households | 1,914 | 1,719,965 |
| Total Number of Households with Individuals under 18 years old Percent of all Households that have Individuals under 18 years old | 620 32.4% | 560,330 32.6% |
| Total Number of Nonfamily Households | 621 | 570,060 |
| Householder Lives Alone | 543 | 473,447 |
| Total Number of Family Households | 1,293 | 1,149,905 |
| Family Households with own children under 18 years old | 496 | 492,953 |
| Husband-Wife with own children under 18 years old | 315 | 329,086 |
| Percent of Family Households with own children that are Husband-Wife with own children under 18 years old | 63.5% | 66.8% |
| Single Householder (no spouse present) with own children under 18 years old | 181 | 163,867 |
| Percent of Family Households with own children that are Single Householder (no spouse present) with own children under 18 years old | 36.5% | 33.2% |

These data are from the **2010 Census**.

Additional data are available at the U.S. Census Bureau's <u>NEW</u> American FactFinder Website

http://factfinder2.census.gov

or at the Kentucky State Data Center

http://ksdc.louisville.edu/

Kentucky: By The Numbers is a program in the Department of Community and Leadership Development and the Kentucky Cooperative Extension Service at the University of Kentucky. For more information contact your local Cooperative Extension office or Dr. Julie N. Zimmerman. Associate Professor, Rural Sociology. Department of Community and Leadership Development, 500 Garrigus Building, University of Kentucky, Lexington, KY 40546-0215. email: jzimm@email.uky.edu.



Pendleton County



Kentucky

Julie N. Zimmerman September, 2011



Living arrangements and families come in all shapes and sizes. Because of this, counting them can be complicated. To help in understanding the differences, it is important to know what is being counted and what is not being counted.

A Household includes all people "who occupy a housing unit as their usual place of residence."

Nonfamily households are those households where either someone is living alone or they live with people to whom they are not related. Some examples include: roommates, same sex couples without children (even if they are legally married in their state of residence), unmarried couples without children, a single householder with unrelated children such as a foster child, etc.

Family households have 2 or more people who are related by birth, marriage, or adoption. While we think of family households as having children, a married couple without children still meets the definition of a family household.

Children under 18 years old can also be counted in different ways. This issue of Kentucky: By The Numbers provides the number of family households with their **own children** – those who are related to the householder by birth, marriage (stepchild), or adoption.

For more information on data from the 2010 Decennial Census, see the publication: *The 2010 Census: New Decade, New Data* on the Kentucky: By The Numbers website.

The Kentucky: By the Numbers Data Series provides county profiles developed to support local decision making. The entire series is available at http://www.ca.uky.edu/snarl.

| | County | <u>State</u> |
|---|----------------|------------------|
| Total Number of Households | 5,494 | 1,719,965 |
| Total Number of Households with Individuals under 18 years old Percent of all Households that have Individuals under 18 years old | 1,976 36.0% | 560,330 32.6% |
| Total Number of Nonfamily Households | 1,433 | 570,060 |
| Householder Lives Alone | 1,177 | 473,447 |
| Total Number of Family Households | 4,061 | 1,149,905 |
| Family Households with own children under 18 years old | 1,696 | 492,953 |
| Husband-Wife with own children under 18 years old | 1,174 | 329,086 |
| Percent of Family Households with own children that are Husband-Wife with own children under 18 years old | <i>69.2%</i> | 66.8% |
| Single Householder (no spouse present) with own children under 18 years old | 522 | 163,867 |
| Percent of Family Households with own children that are Single Householder (no spouse present) with own children under 18 years old | 30.8% | 33.2% |

These data are from the **2010 Census**.

Additional data are available at the U.S. Census Bureau's NEW American FactFinder Website

http://factfinder2.census.gov

or at the Kentucky State Data Center

http://ksdc.louisville.edu/

Kentucky: By The Numbers is a program in the Department of Community and Leadership Development and the Kentucky Cooperative Extension Service at the University of Kentucky. For more information contact your local Cooperative Extension office or Dr. Julie N. Zimmerman. Associate Professor, Rural Sociology. Department of Community and Leadership Development, 500 Garrigus Building, University of Kentucky, Lexington, KY 40546-0215. email: jzimm@email.uky.edu.

Perry County



Department of Community and Leadership Development University of Kentucky

By The Number

Kentucky

Julie N. Zimmerman September, 2011

Living arrangements and families come in all shapes and sizes. Because of this, counting them can be complicated. To help in understanding the differences, it is important to know what is being counted and what is not being counted.

A Household includes all people "who occupy a housing unit as their usual place of residence."

Nonfamily households are those households where either someone is living alone or they live with people to whom they are not related. Some examples include: roommates, same sex couples without children (even if they are legally married in their state of residence), unmarried couples without children, a single householder with unrelated children such as a foster child, etc.

Family households have 2 or more people who are related by birth, marriage, or adoption. While we think of family households as having children, a married couple without children still meets the definition of a family household.

Children under 18 years old can also be counted in different ways. This issue of Kentucky: By The Numbers provides the number of family households with their **<u>own</u> children** – those who are related to the householder by birth, marriage (stepchild), or adoption.

For more information on data from the 2010 Decennial Census, see the publication: *The 2010 Census: New Decade, New Data* on the Kentucky: By The Numbers website.

The Kentucky: By the Numbers Data Series provides county profiles developed to support local decision making. The entire series is available at http://www.ca.uky.edu/snarl.

| | County | <u>State</u> |
|---|----------------|------------------|
| Total Number of Households | 11,319 | 1,719,965 |
| Total Number of Households with Individuals under 18 years old Percent of all Households that have Individuals under 18 years old | 3,677 32.5% | 560,330 32.6% |
| Total Number of Nonfamily Households | 3,462 | 570,060 |
| Householder Lives Alone | 2,979 | 473,447 |
| Total Number of Family Households | 7,857 | 1,149,905 |
| Family Households with own children under 18 years old | 2,980 | 492,953 |
| Husband-Wife with own children under 18 years old | 2,028 | 329,086 |
| Percent of Family Households with own children that are Husband-Wife with own children under 18 years old | 68.1% | 66.8% |
| Single Householder (no spouse present) with own children under 18 years old | 952 | 163,867 |
| Percent of Family Households with own children that are Single Householder (no spouse present) with own children under 18 years old | 31.9% | 33.2% |

These data are from the **2010 Census**.

Additional data are available at the U.S. Census Bureau's <u>NEW</u> American FactFinder Website

http://factfinder2.census.gov

or at the Kentucky State Data Center

http://ksdc.louisville.edu/

Kentucky: By The Numbers is a program in the Department of Community and Leadership Development and the Kentucky Cooperative Extension Service at the University of Kentucky. For more information contact your local Cooperative Extension office or Dr. Julie N. Zimmerman. Associate Professor, Rural Sociology. Department of Community and Leadership Development, 500 Garrigus Building, University of Kentucky, Lexington, KY 40546-0215. email: jzimm@email.uky.edu.

Pike County

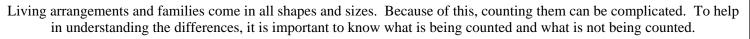
COOPERATIVE EXTENSION SERVICE UNIVERSITY OF KENTUCKY College of Agriculture



By The Number

Kentucky

Julie N. Zimmerman September, 2011



A Household includes all people "who occupy a housing unit as their usual place of residence."

Nonfamily households are those households where either someone is living alone or they live with people to whom they are not related. Some examples include: roommates, same sex couples without children (even if they are legally married in their state of residence), unmarried couples without children, a single householder with unrelated children such as a foster child, etc.

Family households have 2 or more people who are related by birth, marriage, or adoption. While we think of family households as having children, a married couple without children still meets the definition of a family household.

Children under 18 years old can also be counted in different ways. This issue of Kentucky: By The Numbers provides the number of family households with their **<u>own</u> children** – those who are related to the householder by birth, marriage (stepchild), or adoption.

For more information on data from the 2010 Decennial Census, see the publication: *The 2010 Census: New Decade, New Data* on the Kentucky: By The Numbers website.

The Kentucky: By the Numbers Data Series provides county profiles developed to support local decision making. The entire series is available at http://www.ca.uky.edu/snarl.

| | <u>County</u> | <u>State</u> |
|---|----------------|------------------|
| Total Number of Households | 26,728 | 1,719,965 |
| Total Number of Households with Individuals under 18 years old Percent of all Households that have Individuals under 18 years old | 8,505 31.8% | 560,330 32.6% |
| Total Number of Nonfamily Households | 8,178 | 570,060 |
| Householder Lives Alone | 7,282 | 473,447 |
| Total Number of Family Households | 18,550 | 1,149,905 |
| Family Households with own children under 18 years old | 7,246 | 492,953 |
| Husband-Wife with own children under 18 years old | 5,109 | 329,086 |
| Percent of Family Households with own children that are Husband-Wife with own children under 18 years old | 70.5% | 66.8% |
| Single Householder (no spouse present) with own children under 18 years old | 2,137 | 163,867 |
| Percent of Family Households with own children that are Single Householder (no spouse present) with own children under 18 years old | 29.5% | 33.2% |

These data are from the **2010 Census**.

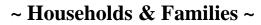
Additional data are available at the U.S. Census Bureau's <u>NEW</u> American FactFinder Website

http://factfinder2.census.gov

or at the Kentucky State Data Center

http://ksdc.louisville.edu/

Kentucky: By The Numbers is a program in the Department of Community and Leadership Development and the Kentucky Cooperative Extension Service at the University of Kentucky. For more information contact your local Cooperative Extension office or Dr. Julie N. Zimmerman. Associate Professor, Rural Sociology. Department of Community and Leadership Development, 500 Garrigus Building, University of Kentucky, Lexington, KY 40546-0215. email: jzimm@email.uky.edu.



Powell County

By The Numbers Department of Community and Leadership Development University of Kentucky

Kentucky

Julie N. Zimmerman September, 2011



Living arrangements and families come in all shapes and sizes. Because of this, counting them can be complicated. To help in understanding the differences, it is important to know what is being counted and what is not being counted.

A Household includes all people "who occupy a housing unit as their usual place of residence."

Nonfamily households are those households where either someone is living alone or they live with people to whom they are not related. Some examples include: roommates, same sex couples without children (even if they are legally married in their state of residence), unmarried couples without children, a single householder with unrelated children such as a foster child, etc.

Family households have 2 or more people who are related by birth, marriage, or adoption. While we think of family households as having children, a married couple without children still meets the definition of a family household.

Children under 18 years old can also be counted in different ways. This issue of Kentucky: By The Numbers provides the number of family households with their **own children** – those who are related to the householder by birth, marriage (stepchild), or adoption.

For more information on data from the 2010 Decennial Census, see the publication: *The 2010 Census: New Decade, New Data* on the Kentucky: By The Numbers website.

The Kentucky: By the Numbers Data Series provides county profiles developed to support local decision making. The entire series is available at http://www.ca.uky.edu/snarl.

| | County | <u>State</u> |
|---|----------------|------------------|
| Total Number of Households | 4,834 | 1,719,965 |
| Total Number of Households with Individuals under 18 years old Percent of all Households that have Individuals under 18 years old | 1,721 35.6% | 560,330 32.6% |
| Total Number of Nonfamily Households | 1,431 | 570,060 |
| Householder Lives Alone | 1,199 | 473,447 |
| Total Number of Family Households | 3,403 | 1,149,905 |
| Family Households with own children under 18 years old | 1,410 | 492,953 |
| Husband-Wife with own children under 18 years old | 925 | 329,086 |
| Percent of Family Households with own children that are Husband-Wife with own children under 18 years old | 65.6% | 66.8% |
| Single Householder (no spouse present) with own children under 18 years old | 485 | 163,867 |
| Percent of Family Households with own children that are Single Householder (no spouse present) with own children under 18 years old | 34.4% | 33.2% |

These data are from the **2010 Census**.

Additional data are available at the U.S. Census Bureau's NEW American FactFinder Website

http://factfinder2.census.gov

or at the Kentucky State Data Center

http://ksdc.louisville.edu/

Kentucky: By The Numbers is a program in the Department of Community and Leadership Development and the Kentucky Cooperative Extension Service at the University of Kentucky. For more information contact your local Cooperative Extension office or Dr. Julie N. Zimmerman. Associate Professor, Rural Sociology. Department of Community and Leadership Development, 500 Garrigus Building, University of Kentucky, Lexington, KY 40546-0215. email: jzimm@email.uky.edu.



Pulaski County

Department of Community and Leadership Development University of Kentucky

By The Number

Kentucky

Julie N. Zimmerman September, 2011



Living arrangements and families come in all shapes and sizes. Because of this, counting them can be complicated. To help in understanding the differences, it is important to know what is being counted and what is not being counted.

A Household includes all people "who occupy a housing unit as their usual place of residence."

Nonfamily households are those households where either someone is living alone or they live with people to whom they are not related. Some examples include: roommates, same sex couples without children (even if they are legally married in their state of residence), unmarried couples without children, a single householder with unrelated children such as a foster child, etc.

Family households have 2 or more people who are related by birth, marriage, or adoption. While we think of family households as having children, a married couple without children still meets the definition of a family household.

Children under 18 years old can also be counted in different ways. This issue of Kentucky: By The Numbers provides the number of family households with their **<u>own</u> children** – those who are related to the householder by birth, marriage (stepchild), or adoption.

For more information on data from the 2010 Decennial Census, see the publication: *The 2010 Census: New Decade, New Data* on the Kentucky: By The Numbers website.

The Kentucky: By the Numbers Data Series provides county profiles developed to support local decision making. The entire series is available at http://www.ca.uky.edu/snarl.

| | <u>County</u> | <u>State</u> |
|---|----------------|------------------|
| Total Number of Households | 25,722 | 1,719,965 |
| Total Number of Households with Individuals under 18 years old Percent of all Households that have Individuals under 18 years old | 8,084 31.4% | 560,330 32.6% |
| Total Number of Nonfamily Households | 8,017 | 570,060 |
| Householder Lives Alone | 6,855 | 473,447 |
| Total Number of Family Households | 17,705 | 1,149,905 |
| Family Households with own children under 18 years old | 7,049 | 492,953 |
| Husband-Wife with own children under 18 years old | 4,738 | 329,086 |
| Percent of Family Households with own children that are Husband-Wife with own children under 18 years old | 67.2% | 66.8% |
| Single Householder (no spouse present) with own children under 18 years old | 2,311 | 163,867 |
| Percent of Family Households with own children that are Single Householder (no spouse present) with own children under 18 years old | 32.8% | 33.2% |

These data are from the **2010 Census**.

Additional data are available at the U.S. Census Bureau's NEW American FactFinder Website

http://factfinder2.census.gov

or at the Kentucky State Data Center

http://ksdc.louisville.edu/

Kentucky: By The Numbers is a program in the Department of Community and Leadership Development and the Kentucky Cooperative Extension Service at the University of Kentucky. For more information contact your local Cooperative Extension office or Dr. Julie N. Zimmerman. Associate Professor, Rural Sociology. Department of Community and Leadership Development, 500 Garrigus Building, University of Kentucky, Lexington, KY 40546-0215. email: jzimm@email.uky.edu.